

# Global Band Saw Blades Market Growth 2020-2025

https://marketpublishers.com/r/G95A4F0F4B89EN.html

Date: January 2020

Pages: 162

Price: US\$ 3,660.00 (Single User License)

ID: G95A4F0F4B89EN

### **Abstracts**

The report requires updating with new data and is sent in 48 hours after order is placed.

According to this study, over the next five years the Band Saw Blades market will register a 3.8% CAGR in terms of revenue, the global market size will reach \$ 2154.7 million by 2025, from \$ 1853.3 million in 2019. In particular, this report presents the global market share (sales and revenue) of key companies in Band Saw Blades business, shared in Chapter 3.

This report presents a comprehensive overview, market shares, and growth opportunities of Band Saw Blades market by type, application, key manufacturers and key regions and countries.

This study considers the Band Saw Blades value and volume generated from the sales of the following segments:

Segmentation by type: breakdown data from 2015 to 2020, in Section 2.3; and forecast to 2025 in section 11.7.

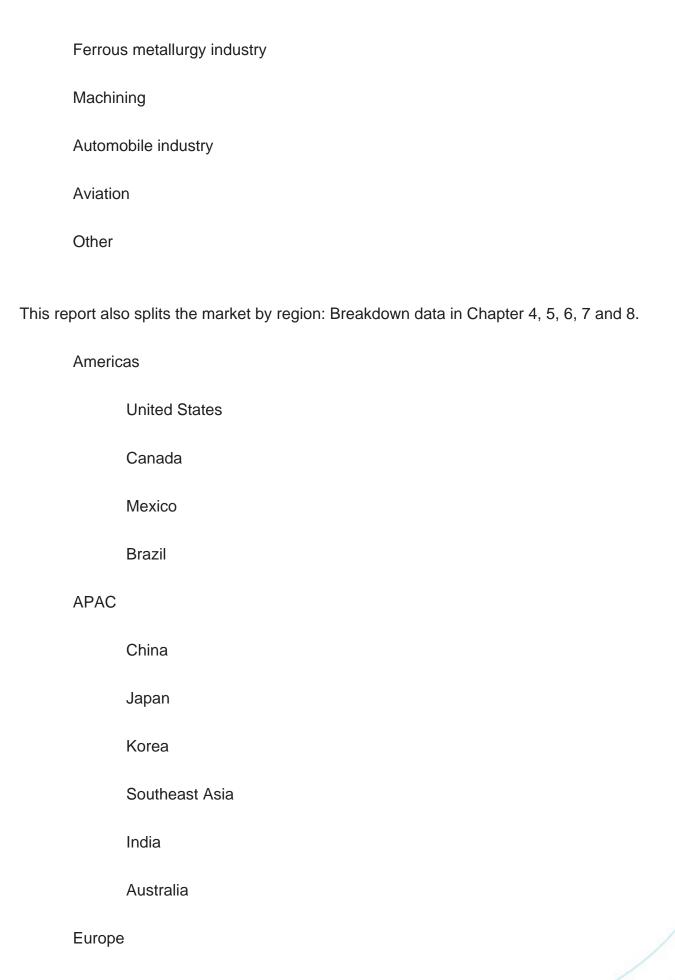
High speed steel band saw blades

Carbide tipped band saw blades

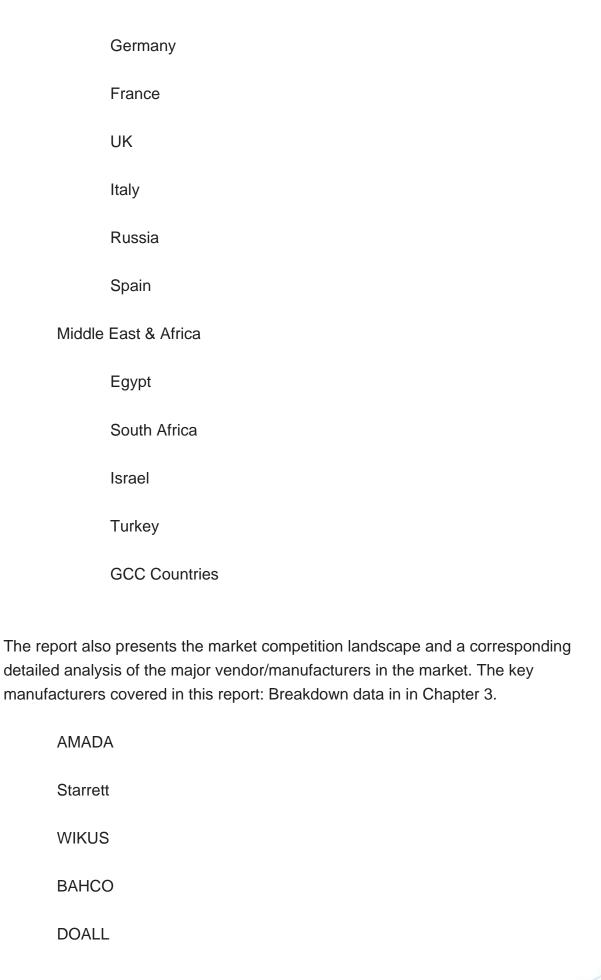
Other

Segmentation by application: breakdown data from 2015 to 2020, in Section 2.4; and forecast to 2024 in section 11.8.

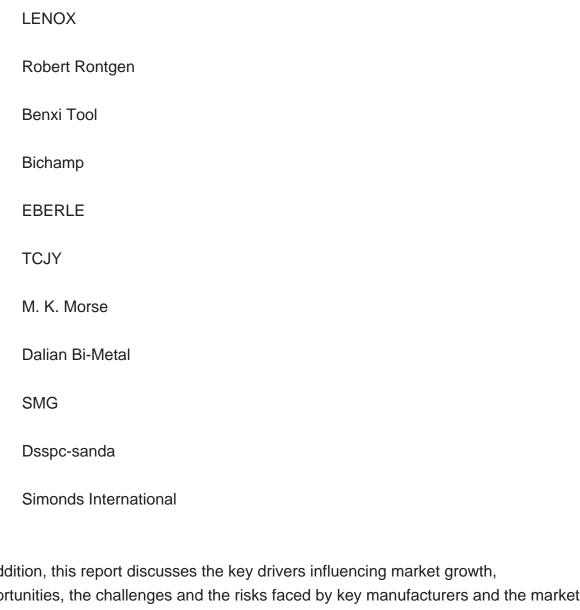












In addition, this report discusses the key drivers influencing market growth, opportunities, the challenges and the risks faced by key manufacturers and the market as a whole. It also analyzes key emerging trends and their impact on present and future development.

### Research objectives

To study and analyze the global Band Saw Blades consumption (value & volume) by key regions/countries, type and application, history data from 2015 to 2019, and forecast to 2025.

To understand the structure of Band Saw Blades market by identifying its various subsegments.

Focuses on the key global Band Saw Blades manufacturers, to define, describe and analyze the sales volume, value, market share, market competition



landscape, SWOT analysis and development plans in next few years.

To analyze the Band Saw Blades with respect to individual growth trends, future prospects, and their contribution to the total market.

To share detailed information about the key factors influencing the growth of the market (growth potential, opportunities, drivers, industry-specific challenges and risks).

To project the consumption of Band Saw Blades submarkets, with respect to key regions (along with their respective key countries).

To analyze competitive developments such as expansions, agreements, new product launches, and acquisitions in the market.

To strategically profile the key players and comprehensively analyze their growth strategies.



### **Contents**

#### 1 SCOPE OF THE REPORT

- 1.1 Market Introduction
- 1.2 Research Objectives
- 1.3 Years Considered
- 1.4 Market Research Methodology
- 1.5 Data Source
- 1.6 Economic Indicators
- 1.7 Currency Considered

#### **2 EXECUTIVE SUMMARY**

- 2.1 World Market Overview
  - 2.1.1 Global Band Saw Blades Consumption 2015-2025
  - 2.1.2 Band Saw Blades Consumption CAGR by Region
- 2.2 Band Saw Blades Segment by Type
  - 2.2.1 High speed steel band saw blades
  - 2.2.2 Carbide tipped band saw blades
  - 2.2.3 Other
- 2.3 Band Saw Blades Consumption by Type
  - 2.3.1 Global Band Saw Blades Consumption Market Share by Type (2015-2020)
  - 2.3.2 Global Band Saw Blades Revenue and Market Share by Type (2015-2020)
  - 2.3.3 Global Band Saw Blades Sale Price by Type (2015-2020)
- 2.4 Band Saw Blades Segment by Application
  - 2.4.1 Ferrous metallurgy industry
  - 2.4.2 Machining
  - 2.4.3 Automobile industry
  - 2.4.4 Aviation
  - 2.4.5 Other
- 2.5 Band Saw Blades Consumption by Application
  - 2.5.1 Global Band Saw Blades Consumption Market Share by Type (2015-2020)
  - 2.5.2 Global Band Saw Blades Value and Market Share by Type (2015-2020)
  - 2.5.3 Global Band Saw Blades Sale Price by Type (2015-2020)

### **3 GLOBAL BAND SAW BLADES BY COMPANY**

3.1 Global Band Saw Blades Sales Market Share by Company



- 3.1.1 Global Band Saw Blades Sales by Company (2018-2020)
- 3.1.2 Global Band Saw Blades Sales Market Share by Company (2018-2020)
- 3.2 Global Band Saw Blades Revenue Market Share by Company
- 3.2.1 Global Band Saw Blades Revenue by Company (2018-2020)
- 3.2.2 Global Band Saw Blades Revenue Market Share by Company (2018-2020)
- 3.3 Global Band Saw Blades Sale Price by Company
- 3.4 Global Band Saw Blades Manufacturing Base Distribution, Sales Area, Type by Company
- 3.4.1 Global Band Saw Blades Manufacturing Base Distribution and Sales Area by Company
  - 3.4.2 Players Band Saw Blades Products Offered
- 3.5 Market Concentration Rate Analysis
- 3.5.1 Competition Landscape Analysis
- 3.5.2 Concentration Ratio (CR3, CR5 and CR10) (2018-2020)
- 3.6 New Products and Potential Entrants
- 3.7 Mergers & Acquisitions, Expansion

#### **4 BAND SAW BLADES BY REGIONS**

- 4.1 Band Saw Blades by Regions
- 4.2 Americas Band Saw Blades Consumption Growth
- 4.3 APAC Band Saw Blades Consumption Growth
- 4.4 Europe Band Saw Blades Consumption Growth
- 4.5 Middle East & Africa Band Saw Blades Consumption Growth

#### **5 AMERICAS**

- 5.1 Americas Band Saw Blades Consumption by Countries
  - 5.1.1 Americas Band Saw Blades Consumption by Countries (2015-2020)
  - 5.1.2 Americas Band Saw Blades Value by Countries (2015-2020)
- 5.2 Americas Band Saw Blades Consumption by Type
- 5.3 Americas Band Saw Blades Consumption by Application
- 5.4 United States
- 5.5 Canada
- 5.6 Mexico
- 5.7 Brazil
- 5.8 Key Economic Indicators of Few Americas Countries

### 6 APAC



- 6.1 APAC Band Saw Blades Consumption by Regions
  - 6.1.1 APAC Band Saw Blades Consumption by Regions (2015-2020)
  - 6.1.2 APAC Band Saw Blades Value by Regions (2015-2020)
- 6.2 APAC Band Saw Blades Consumption by Type
- 6.3 APAC Band Saw Blades Consumption by Application
- 6.4 China
- 6.5 Japan
- 6.6 Korea
- 6.7 Southeast Asia
- 6.8 India
- 6.9 Australia
- 6.10 Key Economic Indicators of Few APAC Regions

#### **7 EUROPE**

- 7.1 Europe Band Saw Blades by Countries
  - 7.1.1 Europe Band Saw Blades Consumption by Countries (2015-2020)
  - 7.1.2 Europe Band Saw Blades Value by Countries (2015-2020)
- 7.2 Europe Band Saw Blades Consumption by Type
- 7.3 Europe Band Saw Blades Consumption by Application
- 7.4 Germany
- 7.5 France
- 7.6 UK
- 7.7 Italy
- 7.8 Russia
- 7.9 Spain
- 7.10 Key Economic Indicators of Few Europe Countries

#### **8 MIDDLE EAST & AFRICA**

- 8.1 Middle East & Africa Band Saw Blades by Countries
  - 8.1.1 Middle East & Africa Band Saw Blades Consumption by Countries (2015-2020)
  - 8.1.2 Middle East & Africa Band Saw Blades Value by Countries (2015-2020)
- 8.2 Middle East & Africa Band Saw Blades Consumption by Type
- 8.3 Middle East & Africa Band Saw Blades Consumption by Application
- 8.4 Egypt
- 8.5 South Africa
- 8.6 Israel



- 8.7 Turkey
- 8.8 GCC Countries

### 9 MARKET DRIVERS, CHALLENGES AND TRENDS

- 9.1 Market Drivers and Impact
  - 9.1.1 Growing Demand from Key Regions
- 9.1.2 Growing Demand from Key Applications and Potential Industries
- 9.2 Market Challenges and Impact
- 9.3 Market Trends

### 10 MARKETING, DISTRIBUTORS AND CUSTOMER

- 10.1 Sales Channel
  - 10.1.1 Direct Channels
  - 10.1.2 Indirect Channels
- 10.2 Band Saw Blades Distributors
- 10.3 Band Saw Blades Customer

### 11 GLOBAL BAND SAW BLADES MARKET FORECAST

- 11.1 Global Band Saw Blades Consumption Forecast (2021-2025)
- 11.2 Global Band Saw Blades Forecast by Regions
- 11.2.1 Global Band Saw Blades Forecast by Regions (2021-2025)
- 11.2.2 Global Band Saw Blades Value Forecast by Regions (2021-2025)
- 11.2.3 Americas Consumption Forecast
- 11.2.4 APAC Consumption Forecast
- 11.2.5 Europe Consumption Forecast
- 11.2.6 Middle East & Africa Consumption Forecast
- 11.3 Americas Forecast by Countries
  - 11.3.1 United States Market Forecast
  - 11.3.2 Canada Market Forecast
  - 11.3.3 Mexico Market Forecast
  - 11.3.4 Brazil Market Forecast
- 11.4 APAC Forecast by Countries
  - 11.4.1 China Market Forecast
  - 11.4.2 Japan Market Forecast
  - 11.4.3 Korea Market Forecast
  - 11.4.4 Southeast Asia Market Forecast



- 11.4.5 India Market Forecast
- 11.4.6 Australia Market Forecast
- 11.5 Europe Forecast by Countries
  - 11.5.1 Germany Market Forecast
  - 11.5.2 France Market Forecast
  - 11.5.3 UK Market Forecast
  - 11.5.4 Italy Market Forecast
  - 11.5.5 Russia Market Forecast
  - 11.5.6 Spain Market Forecast
- 11.6 Middle East & Africa Forecast by Countries
  - 11.6.1 Egypt Market Forecast
  - 11.6.2 South Africa Market Forecast
  - 11.6.3 Israel Market Forecast
  - 11.6.4 Turkey Market Forecast
- 11.6.5 GCC Countries Market Forecast
- 11.7 Global Band Saw Blades Forecast by Type
- 11.8 Global Band Saw Blades Forecast by Application

#### 12 KEY PLAYERS ANALYSIS

- **12.1 AMADA** 
  - 12.1.1 Company Information
  - 12.1.2 Band Saw Blades Product Offered
- 12.1.3 AMADA Band Saw Blades Sales, Revenue, Price and Gross Margin (2018-2020)
  - 12.1.4 Main Business Overview
  - 12.1.5 AMADA Latest Developments
- 12.2 Starrett
  - 12.2.1 Company Information
  - 12.2.2 Band Saw Blades Product Offered
- 12.2.3 Starrett Band Saw Blades Sales, Revenue, Price and Gross Margin (2018-2020)
  - 12.2.4 Main Business Overview
  - 12.2.5 Starrett Latest Developments
- **12.3 WIKUS** 
  - 12.3.1 Company Information
  - 12.3.2 Band Saw Blades Product Offered
- 12.3.3 WIKUS Band Saw Blades Sales, Revenue, Price and Gross Margin (2018-2020)



- 12.3.4 Main Business Overview
- 12.3.5 WIKUS Latest Developments
- **12.4 BAHCO** 
  - 12.4.1 Company Information
  - 12.4.2 Band Saw Blades Product Offered
  - 12.4.3 BAHCO Band Saw Blades Sales, Revenue, Price and Gross Margin
- (2018-2020)
  - 12.4.4 Main Business Overview
  - 12.4.5 BAHCO Latest Developments
- **12.5 DOALL** 
  - 12.5.1 Company Information
  - 12.5.2 Band Saw Blades Product Offered
  - 12.5.3 DOALL Band Saw Blades Sales, Revenue, Price and Gross Margin
- (2018-2020)
  - 12.5.4 Main Business Overview
  - 12.5.5 DOALL Latest Developments
- **12.6 LENOX** 
  - 12.6.1 Company Information
  - 12.6.2 Band Saw Blades Product Offered
  - 12.6.3 LENOX Band Saw Blades Sales, Revenue, Price and Gross Margin
- (2018-2020)
  - 12.6.4 Main Business Overview
  - 12.6.5 LENOX Latest Developments
- 12.7 Robert Rontgen
  - 12.7.1 Company Information
  - 12.7.2 Band Saw Blades Product Offered
- 12.7.3 Robert Rontgen Band Saw Blades Sales, Revenue, Price and Gross Margin (2018-2020)
  - 12.7.4 Main Business Overview
  - 12.7.5 Robert Rontgen Latest Developments
- 12.8 Benxi Tool
  - 12.8.1 Company Information
  - 12.8.2 Band Saw Blades Product Offered
  - 12.8.3 Benxi Tool Band Saw Blades Sales, Revenue, Price and Gross Margin
- (2018-2020)
  - 12.8.4 Main Business Overview
  - 12.8.5 Benxi Tool Latest Developments
- 12.9 Bichamp
  - 12.9.1 Company Information



- 12.9.2 Band Saw Blades Product Offered
- 12.9.3 Bichamp Band Saw Blades Sales, Revenue, Price and Gross Margin

(2018-2020)

- 12.9.4 Main Business Overview
- 12.9.5 Bichamp Latest Developments
- **12.10 EBERLE** 
  - 12.10.1 Company Information
  - 12.10.2 Band Saw Blades Product Offered
  - 12.10.3 EBERLE Band Saw Blades Sales, Revenue, Price and Gross Margin

(2018-2020)

- 12.10.4 Main Business Overview
- 12.10.5 EBERLE Latest Developments
- 12.11 TCJY
  - 12.11.1 Company Information
  - 12.11.2 Band Saw Blades Product Offered
  - 12.11.3 TCJY Band Saw Blades Sales, Revenue, Price and Gross Margin (2018-2020)
  - 12.11.4 Main Business Overview
  - 12.11.5 TCJY Latest Developments
- 12.12 M. K. Morse
  - 12.12.1 Company Information
- 12.12.2 Band Saw Blades Product Offered
- 12.12.3 M. K. Morse Band Saw Blades Sales, Revenue, Price and Gross Margin (2018-2020)
  - 12.12.4 Main Business Overview
  - 12.12.5 M. K. Morse Latest Developments
- 12.13 Dalian Bi-Metal
  - 12.13.1 Company Information
- 12.13.2 Band Saw Blades Product Offered
- 12.13.3 Dalian Bi-Metal Band Saw Blades Sales, Revenue, Price and Gross Margin (2018-2020)
  - 12.13.4 Main Business Overview
  - 12.13.5 Dalian Bi-Metal Latest Developments
- 12.14 SMG
  - 12.14.1 Company Information
  - 12.14.2 Band Saw Blades Product Offered
  - 12.14.3 SMG Band Saw Blades Sales, Revenue, Price and Gross Margin (2018-2020)
  - 12.14.4 Main Business Overview
  - 12.14.5 SMG Latest Developments
- 12.15 Dsspc-sanda



- 12.15.1 Company Information
- 12.15.2 Band Saw Blades Product Offered
- 12.15.3 Dsspc-sanda Band Saw Blades Sales, Revenue, Price and Gross Margin (2018-2020)
  - 12.15.4 Main Business Overview
  - 12.15.5 Dsspc-sanda Latest Developments
- 12.16 Simonds International
  - 12.16.1 Company Information
  - 12.16.2 Band Saw Blades Product Offered
- 12.16.3 Simonds International Band Saw Blades Sales, Revenue, Price and Gross Margin (2018-2020)
  - 12.16.4 Main Business Overview
  - 12.16.5 Simonds International Latest Developments

### 13 RESEARCH FINDINGS AND CONCLUSION



### **List Of Tables**

### **LIST OF TABLES**

- Table 1. Research Methodology
- Table 2. Data Source
- Table 3. Band Saw Blades Consumption CAGR by Region 2015-2025 (\$ Millions)
- Table 4. Major Players of High speed steel band saw blades
- Table 5. Major Players of Carbide tipped band saw blades
- Table 6. Major Players of Other
- Table 7. Global Consumption Sales by Type (2015-2020)
- Table 8. Global Band Saw Blades Consumption Market Share by Type (2015-2020)
- Table 9. Global Band Saw Blades Revenue by Type (2015-2020) (\$ million)
- Table 10. Global Band Saw Blades Value Market Share by Type (2015-2020) (\$ Millions)
- Table 11. Global Band Saw Blades Sale Price by Type (2015-2020)
- Table 12. Global Consumption Sales by Application (2015-2020)
- Table 13. Global Band Saw Blades Consumption Market Share by Application (2015-2020)
- Table 14. Global Band Saw Blades Value by Application (2015-2020)
- Table 15. Global Band Saw Blades Value Market Share by Application (2015-2020)
- Table 16. Global Band Saw Blades Sale Price by Application (2015-2020)
- Table 17. Global Band Saw Blades Sales by Company (2017-2019) (Km)
- Table 18. Global Band Saw Blades Sales Market Share by Company (2017-2019)
- Table 19. Global Band Saw Blades Revenue by Company (2017-2019) (\$ Millions)
- Table 20. Global Band Saw Blades Revenue Market Share by Company (2017-2019)
- Table 21. Global Band Saw Blades Sale Price by Company (2017-2019)
- Table 22. Global Band Saw Blades Manufacturing Base Distribution and Sales Area by Manufacturers
- Table 23. Players Band Saw Blades Products Offered
- Table 24. Band Saw Blades Concentration Ratio (CR3, CR5 and CR10) (2017-2019)
- Table 25. Global Band Saw Blades Consumption by Regions 2015-2020 (Km)
- Table 26. Global Band Saw Blades Consumption Market Share by Regions 2015-2020
- Table 27. Global Band Saw Blades Value by Regions 2015-2020 (\$ Millions)
- Table 28. Global Band Saw Blades Value Market Share by Regions 2015-2020
- Table 29. Americas Band Saw Blades Consumption by Countries (2015-2020) (Km)
- Table 30. Americas Band Saw Blades Consumption Market Share by Countries (2015-2020)
- Table 31. Americas Band Saw Blades Value by Countries (2015-2020) (\$ Millions)



- Table 32. Americas Band Saw Blades Value Market Share by Countries (2015-2020)
- Table 33. Americas Band Saw Blades Consumption by Type (2015-2020) (Km)
- Table 34. Americas Band Saw Blades Consumption Market Share by Type (2015-2020)
- Table 35. Americas Band Saw Blades Consumption by Application (2015-2020) (Km)
- Table 36. Americas Band Saw Blades Consumption Market Share by Application (2015-2020)
- Table 37. APAC Band Saw Blades Consumption by Countries (2015-2020) (Km)
- Table 38. APAC Band Saw Blades Consumption Market Share by Countries (2015-2020)
- Table 39. APAC Band Saw Blades Value by Regions (2015-2020) (\$ Millions)
- Table 40. APAC Band Saw Blades Value Market Share by Regions (2015-2020)
- Table 41. APAC Band Saw Blades Consumption by Type (2015-2020) (Km)
- Table 42. APAC Band Saw Blades Consumption Market Share by Type (2015-2020)
- Table 43. APAC Band Saw Blades Consumption by Application (2015-2020) (Km)
- Table 44. APAC Band Saw Blades Consumption Market Share by Application (2015-2020)
- Table 45. Europe Band Saw Blades Consumption by Countries (2015-2020) (Km)
- Table 46. Europe Band Saw Blades Consumption Market Share by Countries (2015-2020)
- Table 47. Europe Band Saw Blades Value by Countries (2015-2020) (\$ Millions)
- Table 48. Europe Band Saw Blades Value Market Share by Countries (2015-2020)
- Table 49. Europe Band Saw Blades Consumption by Type (2015-2020) (Km)
- Table 50. Europe Band Saw Blades Consumption Market Share by Type (2015-2020)
- Table 51. Europe Band Saw Blades Consumption by Application (2015-2020) (Km)
- Table 52. Europe Band Saw Blades Consumption Market Share by Application (2015-2020)
- Table 53. Middle East & Africa Band Saw Blades Consumption by Countries (2015-2020) (Km)
- Table 54. Middle East & Africa Band Saw Blades Consumption Market Share by Countries (2015-2020)
- Table 55. Middle East & Africa Band Saw Blades Value by Countries (2015-2020) (\$ Millions)
- Table 56. Middle East & Africa Band Saw Blades Value Market Share by Countries (2015-2020)
- Table 57. Middle East & Africa Band Saw Blades Consumption by Type (2015-2020) (Km)
- Table 58. Middle East & Africa Band Saw Blades Consumption Market Share by Type (2015-2020)
- Table 59. Middle East & Africa Band Saw Blades Consumption by Application



(2015-2020) (Km)

Table 60. Middle East & Africa Band Saw Blades Consumption Market Share by Application (2015-2020)

Table 61. Band Saw Blades Distributors List

Table 62. Band Saw Blades Customer List

Table 63. Global Band Saw Blades Consumption Forecast by Countries (2021-2025) (Km)

Table 64. Global Band Saw Blades Consumption Market Forecast by Regions

Table 65. Global Band Saw Blades Value Forecast by Countries (2021-2025) (\$ Millions)

Table 66. Global Band Saw Blades Value Market Share Forecast by Regions

Table 67. Global Band Saw Blades Consumption Forecast by Type (2021-2025) (Km)

Table 68. Global Band Saw Blades Consumption Market Share Forecast by Type (2021-2025)

Table 69. Global Band Saw Blades Value Forecast by Type (2021-2025) (\$ Millions)

Table 70. Global Band Saw Blades Value Market Share Forecast by Type (2021-2025)

Table 71. Global Band Saw Blades Consumption Forecast by Application (2021-2025) (Km)

Table 72. Global Band Saw Blades Consumption Market Share Forecast by Application (2021-2025)

Table 73. Global Band Saw Blades Value Forecast by Application (2021-2025) (\$ Millions)

Table 74. Global Band Saw Blades Value Market Share Forecast by Application (2021-2025)

Table 75. AMADA Product Offered

Table 76. AMADA Band Saw Blades Sales (Km), Revenue (\$ Million), Price (USD/Km) and Gross Margin (2018-2020E)

Table 77. AMADA Main Business

Table 78. AMADA Latest Developments

Table 79. AMADA Basic Information, Company Total Revenue (in \$ million), Band Saw Blades Manufacturing Base, Sales Area and Its Competitors

Table 80. Starrett Product Offered

Table 81. Starrett Band Saw Blades Sales (Km), Revenue (\$ Million), Price (USD/Km) and Gross Margin (2018-2020E)

Table 82. Starrett Main Business

Table 83. Starrett Latest Developments

Table 84. Starrett Basic Information, Company Total Revenue (in \$ million), Band Saw Blades Manufacturing Base, Sales Area and Its Competitors

Table 85. WIKUS Product Offered



Table 86. WIKUS Band Saw Blades Sales (Km), Revenue (\$ Million), Price (USD/Km) and Gross Margin (2018-2020E)

Table 87. WIKUS Main Business

Table 88. WIKUS Latest Developments

Table 89. WIKUS Basic Information, Company Total Revenue (in \$ million), Band Saw Blades Manufacturing Base, Sales Area and Its Competitors

Table 90. BAHCO Product Offered

Table 91. BAHCO Band Saw Blades Sales (Km), Revenue (\$ Million), Price (USD/Km) and Gross Margin (2018-2020E)

Table 92. BAHCO Main Business

Table 93. BAHCO Latest Developments

Table 94. BAHCO Basic Information, Company Total Revenue (in \$ million), Band Saw Blades Manufacturing Base, Sales Area and Its Competitors

Table 95. DOALL Product Offered

Table 96. DOALL Band Saw Blades Sales (Km), Revenue (\$ Million), Price (USD/Km) and Gross Margin (2018-2020E)

Table 97. DOALL Main Business

Table 98. DOALL Latest Developments

Table 99. DOALL Basic Information, Company Total Revenue (in \$ million), Band Saw Blades Manufacturing Base, Sales Area and Its Competitors

Table 100. LENOX Product Offered

Table 101. LENOX Band Saw Blades Sales (Km), Revenue (\$ Million), Price (USD/Km) and Gross Margin (2018-2020E)

Table 102. LENOX Main Business

Table 103. LENOX Latest Developments

Table 104. LENOX Basic Information, Company Total Revenue (in \$ million), Band Saw Blades Manufacturing Base, Sales Area and Its Competitors

Table 105. Robert Rontgen Product Offered

Table 106. Robert Rontgen Basic Information, Company Total Revenue (in \$ million),

Band Saw Blades Manufacturing Base, Sales Area and Its Competitors

Table 107. Robert Rontgen Main Business

Table 108. Robert Rontgen Latest Developments

Table 109. Robert Rontgen Band Saw Blades Sales (Km), Revenue (\$ Million), Price (USD/Km) and Gross Margin (2018-2020E)

Table 110. Benxi Tool Product Offered

Table 111. Benxi Tool Band Saw Blades Sales (Km), Revenue (\$ Million), Price

(USD/Km) and Gross Margin (2018-2020E)

Table 112. Benxi Tool Main Business

Table 113. Benxi Tool Latest Developments



Table 114. Benxi Tool Basic Information, Company Total Revenue (in \$ million), Band Saw Blades Manufacturing Base, Sales Area and Its Competitors

Table 115. Bichamp Product Offered

Table 116. Bichamp Band Saw Blades Sales (Km), Revenue (\$ Million), Price

(USD/Km) and Gross Margin (2018-2020E)

Table 117. Bichamp Main Business

Table 118. Bichamp Latest Developments

Table 119. Bichamp Basic Information, Company Total Revenue (in \$ million), Band

Saw Blades Manufacturing Base, Sales Area and Its Competitors

Table 120. EBERLE Product Offered

Table 121. EBERLE Band Saw Blades Sales (Km), Revenue (\$ Million), Price

(USD/Km) and Gross Margin (2018-2020E)

Table 122. EBERLE Main Business

Table 123. EBERLE Latest Developments

Table 124. EBERLE Basic Information, Company Total Revenue (in \$ million), Band

Saw Blades Manufacturing Base, Sales Area and Its Competitors

Table 125. TCJY Product Offered

Table 126. TCJY Band Saw Blades Sales (Km), Revenue (\$ Million), Price (USD/Km)

and Gross Margin (2018-2020E)

Table 127. TCJY Main Business

Table 128. TCJY Basic Information, Manufacturing Base, Sales Area and Its

Competitors

Table 129. TCJY Latest Developments

Table 130. M. K. Morse Product Offered

Table 131. M. K. Morse Band Saw Blades Sales (Km), Revenue (\$ Million), Price

(USD/Km) and Gross Margin (2018-2020E)

Table 132. M. K. Morse Main Business

Table 133. M. K. Morse Basic Information, Manufacturing Base, Sales Area and Its

Competitors

Table 134. M. K. Morse Latest Developments

Table 135. Dalian Bi-Metal Product Offered

Table 136. Dalian Bi-Metal Band Saw Blades Sales (Km), Revenue (\$ Million), Price

(USD/Km) and Gross Margin (2018-2020E)

Table 137. Dalian Bi-Metal Main Business

Table 138. Dalian Bi-Metal Latest Developments

Table 139. Dalian Bi-Metal Basic Information, Manufacturing Base, Sales Area and Its

Competitors

Table 140. SMG Product Offered

Table 141. SMG Band Saw Blades Sales (Km), Revenue (\$ Million), Price (USD/Km)



and Gross Margin (2018-2020E)

Table 142. SMG Main Business

Table 143. SMG Latest Developments

Table 144. SMG Basic Information, Manufacturing Base, Sales Area and Its Competitors

Table 145. Dsspc-sanda Product Offered

Table 146. Dsspc-sanda Band Saw Blades Sales (Km), Revenue (\$ Million), Price

(USD/Km) and Gross Margin (2018-2020E)

Table 147. Dsspc-sanda Main Business

Table 148. Dsspc-sanda Latest Developments

Table 149. Dsspc-sanda Basic Information, Manufacturing Base, Sales Area and Its Competitors

Table 150. Simonds International Product Offered

Table 151. Simonds International Band Saw Blades Sales (Km), Revenue (\$ Million),

Price (USD/Km) and Gross Margin (2018-2020E)

Table 152. Simonds International Main Business

Table 153. Simonds International Latest Developments

Table 154. Simonds International Basic Information, Manufacturing Base, Sales Area and Its Competitors



# **List Of Figures**

#### LIST OF FIGURES

- Figure 1. Picture of Band Saw Blades
- Figure 2. Band Saw Blades Report Years Considered
- Figure 3. Market Research Methodology
- Figure 4. Global Band Saw Blades Consumption Growth Rate 2015-2025 (Km)
- Figure 5. Global Band Saw Blades Value Growth Rate 2015-2025 (\$ Millions)
- Figure 6. Product Picture of High speed steel band saw blades
- Figure 7. Product Picture of Carbide tipped band saw blades
- Figure 8. Product Picture of Other
- Figure 9. Global Band Saw Blades Consumption Market Share by Type (2015-2020)
- Figure 10. Global Band Saw Blades Value Market Share by Type (2015-2020)
- Figure 11. Band Saw Blades Consumed in Ferrous metallurgy industry
- Figure 12. Global Band Saw Blades Market: Ferrous metallurgy industry (2015-2020) (Km)
- Figure 13. Global Band Saw Blades Market: Ferrous metallurgy industry (2015-2020) (\$ Millions)
- Figure 14. Band Saw Blades Consumed in Machining
- Figure 15. Global Band Saw Blades Market: Machining (2015-2020) (Km)
- Figure 16. Global Band Saw Blades Market: Machining (2015-2020) (\$ Millions)
- Figure 17. Band Saw Blades Consumed in Automobile industry
- Figure 18. Global Band Saw Blades Market: Automobile industry (2015-2020) (Km)
- Figure 19. Global Band Saw Blades Market: Automobile industry (2015-2020) (\$ Millions)
- Figure 20. Band Saw Blades Consumed in Aviation
- Figure 21. Global Band Saw Blades Market: Aviation (2015-2020) (Km)
- Figure 22. Global Band Saw Blades Market: Aviation (2015-2020) (\$ Millions)
- Figure 23. Band Saw Blades Consumed in Other
- Figure 24. Global Band Saw Blades Market: Other (2015-2020) (Km)
- Figure 25. Global Band Saw Blades Market: Other (2015-2020) (\$ Millions)
- Figure 26. Global Band Saw Blades Consumption Market Share by Application (2015-2020)
- Figure 27. Global Band Saw Blades Value Market Share by Application (2015-2020)
- Figure 28. Global Band Saw Blades Sales Market Share by Company in 2017
- Figure 29. Global Band Saw Blades Sales Market Share by Company in 2019
- Figure 30. Global Band Saw Blades Revenue Market Share by Company in 2017
- Figure 31. Global Band Saw Blades Revenue Market Share by Company in 2019



- Figure 32. Global Band Saw Blades Sale Price by Company in 2019
- Figure 33. Global Band Saw Blades Consumption Market Share by Regions 2015-2020
- Figure 34. Global Band Saw Blades Value Market Share by Regions 2015-2020
- Figure 35. Americas Band Saw Blades Consumption 2015-2020 (Km)
- Figure 36. Americas Band Saw Blades Value 2015-2020 (\$ Millions)
- Figure 37. APAC Band Saw Blades Consumption 2015-2020 (Km)
- Figure 38. APAC Band Saw Blades Value 2015-2020 (\$ Millions)
- Figure 39. Europe Band Saw Blades Consumption 2015-2020 (Km)
- Figure 40. Europe Band Saw Blades Value 2015-2020 (\$ Millions)
- Figure 41. Middle East & Africa Band Saw Blades Consumption 2015-2020 (Km)
- Figure 42. Middle East & Africa Band Saw Blades Value 2015-2020 (\$ Millions)
- Figure 43. Americas Band Saw Blades Consumption Market Share by Countries in 2019
- Figure 44. Americas Band Saw Blades Value Market Share by Countries in 2019
- Figure 45. Americas Band Saw Blades Consumption Market Share by Type in 2019
- Figure 46. Americas Band Saw Blades Consumption Market Share by Application in 2019
- Figure 47. United States Band Saw Blades Consumption Growth 2015-2020 (Km)
- Figure 48. United States Band Saw Blades Value Growth 2015-2020 (\$ Millions)
- Figure 49. Canada Band Saw Blades Consumption Growth 2015-2020 (Km)
- Figure 50. Canada Band Saw Blades Value Growth 2015-2020 (\$ Millions)
- Figure 51. Mexico Band Saw Blades Consumption Growth 2015-2020 (Km)
- Figure 52. Mexico Band Saw Blades Value Growth 2015-2020 (\$ Millions)
- Figure 53. APAC Band Saw Blades Consumption Market Share by Countries in 2019
- Figure 54. APAC Band Saw Blades Value Market Share by Regions in 2019
- Figure 55. APAC Band Saw Blades Consumption Market Share by Type in 2019
- Figure 56. APAC Band Saw Blades Consumption Market Share by Application in 2019
- Figure 57. China Band Saw Blades Consumption Growth 2015-2020 (Km)
- Figure 58. China Band Saw Blades Value Growth 2015-2020 (\$ Millions)
- Figure 59. Japan Band Saw Blades Consumption Growth 2015-2020 (Km)
- Figure 60. Japan Band Saw Blades Value Growth 2015-2020 (\$ Millions)
- Figure 61. Korea Band Saw Blades Consumption Growth 2015-2020 (Km)
- Figure 62. Korea Band Saw Blades Value Growth 2015-2020 (\$ Millions)
- Figure 63. Southeast Asia Band Saw Blades Consumption Growth 2015-2020 (Km)
- Figure 64. Southeast Asia Band Saw Blades Value Growth 2015-2020 (\$ Millions)
- Figure 65. India Band Saw Blades Consumption Growth 2015-2020 (Km)
- Figure 66. India Band Saw Blades Value Growth 2015-2020 (\$ Millions)
- Figure 67. Australia Band Saw Blades Consumption Growth 2015-2020 (Km)
- Figure 68. Australia Band Saw Blades Value Growth 2015-2020 (\$ Millions)



- Figure 69. Europe Band Saw Blades Consumption Market Share by Countries in 2019
- Figure 70. Europe Band Saw Blades Value Market Share by Countries in 2019
- Figure 71. Europe Band Saw Blades Consumption Market Share by Type in 2019
- Figure 72. Europe Band Saw Blades Consumption Market Share by Application in 2019
- Figure 73. Germany Band Saw Blades Consumption Growth 2015-2020 (Km)
- Figure 74. Germany Band Saw Blades Value Growth 2015-2020 (\$ Millions)
- Figure 75. France Band Saw Blades Consumption Growth 2015-2020 (Km)
- Figure 76. France Band Saw Blades Value Growth 2015-2020 (\$ Millions)
- Figure 77. UK Band Saw Blades Consumption Growth 2015-2020 (Km)
- Figure 78. UK Band Saw Blades Value Growth 2015-2020 (\$ Millions)
- Figure 79. Italy Band Saw Blades Consumption Growth 2015-2020 (Km)
- Figure 80. Italy Band Saw Blades Value Growth 2015-2020 (\$ Millions)
- Figure 81. Russia Band Saw Blades Consumption Growth 2015-2020 (Km)
- Figure 82. Russia Band Saw Blades Value Growth 2015-2020 (\$ Millions)
- Figure 83. Spain Band Saw Blades Consumption Growth 2015-2020 (Km)
- Figure 84. Spain Band Saw Blades Value Growth 2015-2020 (\$ Millions)
- Figure 85. Middle East & Africa Band Saw Blades Consumption Market Share by Countries in 2019
- Figure 86. Middle East & Africa Band Saw Blades Value Market Share by Countries in 2019
- Figure 87. Middle East & Africa Band Saw Blades Consumption Market Share by Type in 2019
- Figure 88. Middle East & Africa Band Saw Blades Consumption Market Share by Application in 2019
- Figure 89. Egypt Band Saw Blades Consumption Growth 2015-2020 (Km)
- Figure 90. Egypt Band Saw Blades Value Growth 2015-2020 (\$ Millions)
- Figure 91. South Africa Band Saw Blades Consumption Growth 2015-2020 (Km)
- Figure 92. South Africa Band Saw Blades Value Growth 2015-2020 (\$ Millions)
- Figure 93. Israel Band Saw Blades Consumption Growth 2015-2020 (Km)
- Figure 94. Israel Band Saw Blades Value Growth 2015-2020 (\$ Millions)
- Figure 95. Turkey Band Saw Blades Consumption Growth 2015-2020 (Km)
- Figure 96. Turkey Band Saw Blades Value Growth 2015-2020 (\$ Millions)
- Figure 97. GCC Countries Band Saw Blades Consumption Growth 2015-2020 (Km)
- Figure 98. GCC Countries Band Saw Blades Value Growth 2015-2020 (\$ Millions)
- Figure 99. Global Band Saw Blades Consumption Growth Rate Forecast (2021-2025) (Km)
- Figure 100. Global Band Saw Blades Value Growth Rate Forecast (2021-2025) (\$ Millions)
- Figure 101. Americas Band Saw Blades Consumption 2021-2025 (Km)



- Figure 102. Americas Band Saw Blades Value 2021-2025 (\$ Millions)
- Figure 103. APAC Band Saw Blades Consumption 2021-2025 (Km)
- Figure 104. APAC Band Saw Blades Value 2021-2025 (\$ Millions)
- Figure 105. Europe Band Saw Blades Consumption 2021-2025 (Km)
- Figure 106. Europe Band Saw Blades Value 2021-2025 (\$ Millions)
- Figure 107. Middle East & Africa Band Saw Blades Consumption 2021-2025 (Km)
- Figure 108. Middle East & Africa Band Saw Blades Value 2021-2025 (\$ Millions)
- Figure 109. United States Band Saw Blades Consumption 2021-2025 (Km)
- Figure 110. United States Band Saw Blades Value 2021-2025 (\$ Millions)
- Figure 111. Canada Band Saw Blades Consumption 2021-2025 (Km)
- Figure 112. Canada Band Saw Blades Value 2021-2025 (\$ Millions)
- Figure 113. Mexico Band Saw Blades Consumption 2021-2025 (Km)
- Figure 114. Mexico Band Saw Blades Value 2021-2025 (\$ Millions)
- Figure 115. Brazil Band Saw Blades Consumption 2021-2025 (Km)
- Figure 116. Brazil Band Saw Blades Value 2021-2025 (\$ Millions)
- Figure 117. China Band Saw Blades Consumption 2021-2025 (Km)
- Figure 118. China Band Saw Blades Value 2021-2025 (\$ Millions)
- Figure 119. Japan Band Saw Blades Consumption 2021-2025 (Km)
- Figure 120. Japan Band Saw Blades Value 2021-2025 (\$ Millions)
- Figure 121. Korea Band Saw Blades Consumption 2021-2025 (Km)
- Figure 122. Korea Band Saw Blades Value 2021-2025 (\$ Millions)
- Figure 123. Southeast Asia Band Saw Blades Consumption 2021-2025 (Km)
- Figure 124. Southeast Asia Band Saw Blades Value 2021-2025 (\$ Millions)
- Figure 125. India Band Saw Blades Consumption 2021-2025 (Km)
- Figure 126. India Band Saw Blades Value 2021-2025 (\$ Millions)
- Figure 127. Australia Band Saw Blades Consumption 2021-2025 (Km)
- Figure 128. Australia Band Saw Blades Value 2021-2025 (\$ Millions)
- Figure 129. Germany Band Saw Blades Consumption 2021-2025 (Km)
- Figure 130. Germany Band Saw Blades Value 2021-2025 (\$ Millions)
- Figure 131. France Band Saw Blades Consumption 2021-2025 (Km)
- Figure 132. France Band Saw Blades Value 2021-2025 (\$ Millions)
- Figure 133. UK Band Saw Blades Consumption 2021-2025 (Km)
- Figure 134. UK Band Saw Blades Value 2021-2025 (\$ Millions)
- Figure 135. Italy Band Saw Blades Consumption 2021-2025 (Km)
- Figure 136. Italy Band Saw Blades Value 2021-2025 (\$ Millions)
- Figure 137. Russia Band Saw Blades Consumption 2021-2025 (Km)
- Figure 138. Russia Band Saw Blades Value 2021-2025 (\$ Millions)
- Figure 139. Spain Band Saw Blades Consumption 2021-2025 (Km)
- Figure 140. Spain Band Saw Blades Value 2021-2025 (\$ Millions)



- Figure 141. Egypt Band Saw Blades Consumption 2021-2025 (Km)
- Figure 142. Egypt Band Saw Blades Value 2021-2025 (\$ Millions)
- Figure 143. South Africa Band Saw Blades Consumption 2021-2025 (Km)
- Figure 144. South Africa Band Saw Blades Value 2021-2025 (\$ Millions)
- Figure 145. Israel Band Saw Blades Consumption 2021-2025 (Km)
- Figure 146. Israel Band Saw Blades Value 2021-2025 (\$ Millions)
- Figure 147. Turkey Band Saw Blades Consumption 2021-2025 (Km)
- Figure 148. Turkey Band Saw Blades Value 2021-2025 (\$ Millions)
- Figure 149. GCC Countries Band Saw Blades Consumption 2021-2025 (Km)
- Figure 150. GCC Countries Band Saw Blades Value 2021-2025 (\$ Millions)
- Figure 151. AMADA Band Saw Blades Market Share (2018-2020)
- Figure 152. Starrett Band Saw Blades Market Share (2018-2020)
- Figure 153. WIKUS Band Saw Blades Market Share (2018-2020)
- Figure 154. BAHCO Band Saw Blades Market Share (2018-2020)
- Figure 155. DOALL Band Saw Blades Market Share (2018-2020)
- Figure 156. LENOX Band Saw Blades Market Share (2018-2020)
- Figure 157. Robert Rontgen Band Saw Blades Market Share (2018-2020)
- Figure 158. Benxi Tool Band Saw Blades Market Share (2018-2020)
- Figure 159. Bichamp Band Saw Blades Market Share (2018-2020)
- Figure 160. EBERLE Band Saw Blades Market Share (2018-2020)
- Figure 161. TCJY Band Saw Blades Market Share (2018-2020)
- Figure 162. M. K. Morse Band Saw Blades Market Share (2018-2020)
- Figure 163. Dalian Bi-Metal Band Saw Blades Market Share (2018-2020)
- Figure 164. SMG Band Saw Blades Market Share (2018-2020)
- Figure 165. Dsspc-sanda Band Saw Blades Market Share (2018-2020)
- Figure 166. Simonds International Band Saw Blades Market Share (2018-2020)



### I would like to order

Product name: Global Band Saw Blades Market Growth 2020-2025

Product link: https://marketpublishers.com/r/G95A4F0F4B89EN.html

Price: US\$ 3,660.00 (Single User License / Electronic Delivery)

If you want to order Corporate License or Hard Copy, please, contact our Customer

Service:

info@marketpublishers.com

## **Payment**

To pay by Credit Card (Visa, MasterCard, American Express, PayPal), please, click button on product page <a href="https://marketpublishers.com/r/G95A4F0F4B89EN.html">https://marketpublishers.com/r/G95A4F0F4B89EN.html</a>

To pay by Wire Transfer, please, fill in your contact details in the form below:

First name:		
Last name:		
Email:		
Company:		
Address:		
City:		
Zip code:		
Country:		
Tel:		
Fax:		
Your message:		
	**All fields are required	
	Custumer signature	

Please, note that by ordering from marketpublishers.com you are agreeing to our Terms & Conditions at <a href="https://marketpublishers.com/docs/terms.html">https://marketpublishers.com/docs/terms.html</a>

To place an order via fax simply print this form, fill in the information below and fax the completed form to +44 20 7900 3970