

Global Balcony Waterproof Coating Market Growth 2023-2029

https://marketpublishers.com/r/GA57C57DB84CEN.html

Date: November 2023

Pages: 94

Price: US\$ 3,660.00 (Single User License)

ID: GA57C57DB84CEN

Abstracts

The report requires updating with new data and is sent in 48 hours after order is placed.

According to our LPI (LP Information) latest study, the global Balcony Waterproof Coating market size was valued at US\$ million in 2022. With growing demand in downstream market, the Balcony Waterproof Coating is forecast to a readjusted size of US\$ million by 2029 with a CAGR of % during review period.

The research report highlights the growth potential of the global Balcony Waterproof Coating market. Balcony Waterproof Coating are expected to show stable growth in the future market. However, product differentiation, reducing costs, and supply chain optimization remain crucial for the widespread adoption of Balcony Waterproof Coating. Market players need to invest in research and development, forge strategic partnerships, and align their offerings with evolving consumer preferences to capitalize on the immense opportunities presented by the Balcony Waterproof Coating market.

Key Features:

The report on Balcony Waterproof Coating market reflects various aspects and provide valuable insights into the industry.

Market Size and Growth: The research report provide an overview of the current size and growth of the Balcony Waterproof Coating market. It may include historical data, market segmentation by Type (e.g., Cement Waterproof Coating, Polyurethane Waterproof Coating), and regional breakdowns.

Market Drivers and Challenges: The report can identify and analyse the factors driving



the growth of the Balcony Waterproof Coating market, such as government regulations, environmental concerns, technological advancements, and changing consumer preferences. It can also highlight the challenges faced by the industry, including infrastructure limitations, range anxiety, and high upfront costs.

Competitive Landscape: The research report provides analysis of the competitive landscape within the Balcony Waterproof Coating market. It includes profiles of key players, their market share, strategies, and product offerings. The report can also highlight emerging players and their potential impact on the market.

Technological Developments: The research report can delve into the latest technological developments in the Balcony Waterproof Coating industry. This include advancements in Balcony Waterproof Coating technology, Balcony Waterproof Coating new entrants, Balcony Waterproof Coating new investment, and other innovations that are shaping the future of Balcony Waterproof Coating.

Downstream Procumbent Preference: The report can shed light on customer procumbent behaviour and adoption trends in the Balcony Waterproof Coating market. It includes factors influencing customer 'purchasing decisions, preferences for Balcony Waterproof Coating product.

Government Policies and Incentives: The research report analyse the impact of government policies and incentives on the Balcony Waterproof Coating market. This may include an assessment of regulatory frameworks, subsidies, tax incentives, and other measures aimed at promoting Balcony Waterproof Coating market. The report also evaluates the effectiveness of these policies in driving market growth.

Environmental Impact and Sustainability: The research report assess the environmental impact and sustainability aspects of the Balcony Waterproof Coating market.

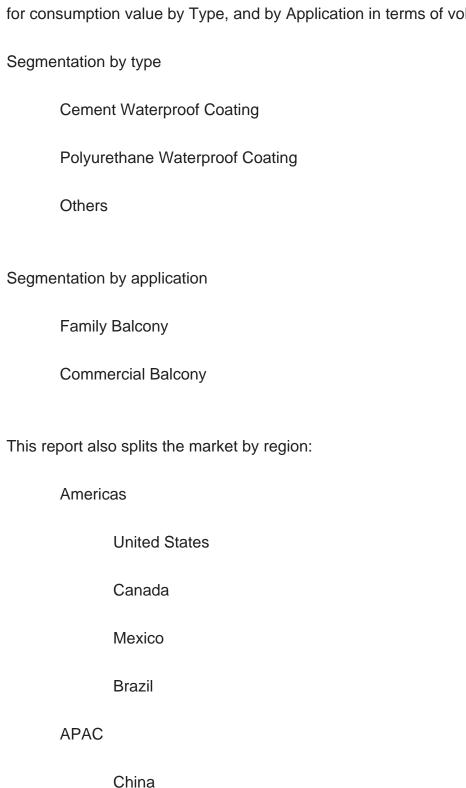
Market Forecasts and Future Outlook: Based on the analysis conducted, the research report provide market forecasts and outlook for the Balcony Waterproof Coating industry. This includes projections of market size, growth rates, regional trends, and predictions on technological advancements and policy developments.

Recommendations and Opportunities: The report conclude with recommendations for industry stakeholders, policymakers, and investors. It highlights potential opportunities for market players to capitalize on emerging trends, overcome challenges, and contribute to the growth and development of the Balcony Waterproof Coating market.

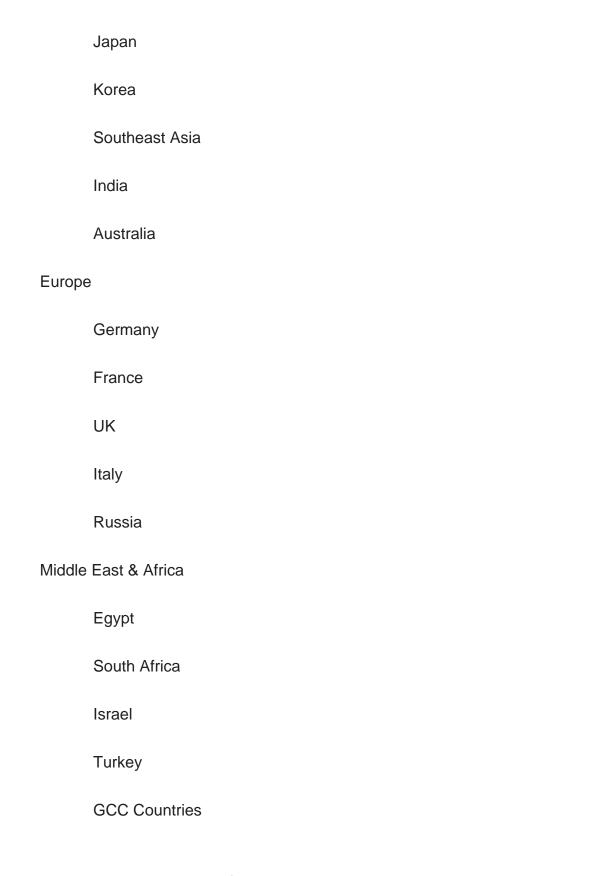


Market Segmentation:

Balcony Waterproof Coating market is split by Type and by Application. For the period 2018-2029, the growth among segments provides accurate calculations and forecasts for consumption value by Type, and by Application in terms of volume and value.







The below companies that are profiled have been selected based on inputs gathered from primary experts and analyzing the company's coverage, product portfolio, its market penetration.



Triflex GmbH & Co. KG

MARIS POLYMERS	
Promain	
Polyguard	
Watco UK	
Baumerk	
Polycoat Products	
Life Deck	
Key Questions Addressed in this Report	
What is the 10-year outlook for the global Balcony Waterproof Coating market?)
What factors are driving Balcony Waterproof Coating market growth, globally a region?	nd by
Which technologies are poised for the fastest growth by market and region?	
How do Balcony Waterproof Coating market opportunities vary by end market	size?
How does Balcony Waterproof Coating break out type, application?	



Contents

The report requires updating with new data and is sent in 48 hours after order is placed.

According to our LPI (LP Information) latest study, the global Balcony Waterproof Coating market size was valued at US\$ million in 2022. With growing demand in downstream market, the Balcony Waterproof Coating is forecast to a readjusted size of US\$ million by 2029 with a CAGR of % during review period.

The research report highlights the growth potential of the global Balcony Waterproof Coating market. Balcony Waterproof Coating are expected to show stable growth in the future market. However, product differentiation, reducing costs, and supply chain optimization remain crucial for the widespread adoption of Balcony Waterproof Coating. Market players need to invest in research and development, forge strategic partnerships, and align their offerings with evolving consumer preferences to capitalize on the immense opportunities presented by the Balcony Waterproof Coating market.

Key Features:

The report on Balcony Waterproof Coating market reflects various aspects and provide valuable insights into the industry.

Market Size and Growth: The research report provide an overview of the current size and growth of the Balcony Waterproof Coating market. It may include historical data, market segmentation by Type (e.g., Cement Waterproof Coating, Polyurethane Waterproof Coating), and regional breakdowns.

Market Drivers and Challenges: The report can identify and analyse the factors driving the growth of the Balcony Waterproof Coating market, such as government regulations, environmental concerns, technological advancements, and changing consumer preferences. It can also highlight the challenges faced by the industry, including infrastructure limitations, range anxiety, and high upfront costs.

Competitive Landscape: The research report provides analysis of the competitive landscape within the Balcony Waterproof Coating market. It includes profiles of key players, their market share, strategies, and product offerings. The report can also highlight emerging players and their potential impact on the market.



Technological Developments: The research report can delve into the latest technological developments in the Balcony Waterproof Coating industry. This include advancements in Balcony Waterproof Coating technology, Balcony Waterproof Coating new entrants, Balcony Waterproof Coating new investment, and other innovations that are shaping the future of Balcony Waterproof Coating.

Downstream Procumbent Preference: The report can shed light on customer procumbent behaviour and adoption trends in the Balcony Waterproof Coating market. It includes factors influencing customer 'purchasing decisions, preferences for Balcony Waterproof Coating product.

Government Policies and Incentives: The research report analyse the impact of government policies and incentives on the Balcony Waterproof Coating market. This may include an assessment of regulatory frameworks, subsidies, tax incentives, and other measures aimed at promoting Balcony Waterproof Coating market. The report also evaluates the effectiveness of these policies in driving market growth.

Environmental Impact and Sustainability: The research report assess the environmental impact and sustainability aspects of the Balcony Waterproof Coating market.

Market Forecasts and Future Outlook: Based on the analysis conducted, the research report provide market forecasts and outlook for the Balcony Waterproof Coating industry. This includes projections of market size, growth rates, regional trends, and predictions on technological advancements and policy developments.

Recommendations and Opportunities: The report conclude with recommendations for industry stakeholders, policymakers, and investors. It highlights potential opportunities for market players to capitalize on emerging trends, overcome challenges, and contribute to the growth and development of the Balcony Waterproof Coating market.

Market Segmentation:

Balcony Waterproof Coating market is split by Type and by Application. For the period 2018-2029, the growth among segments provides accurate calculations and forecasts for consumption value by Type, and by Application in terms of volume and value.

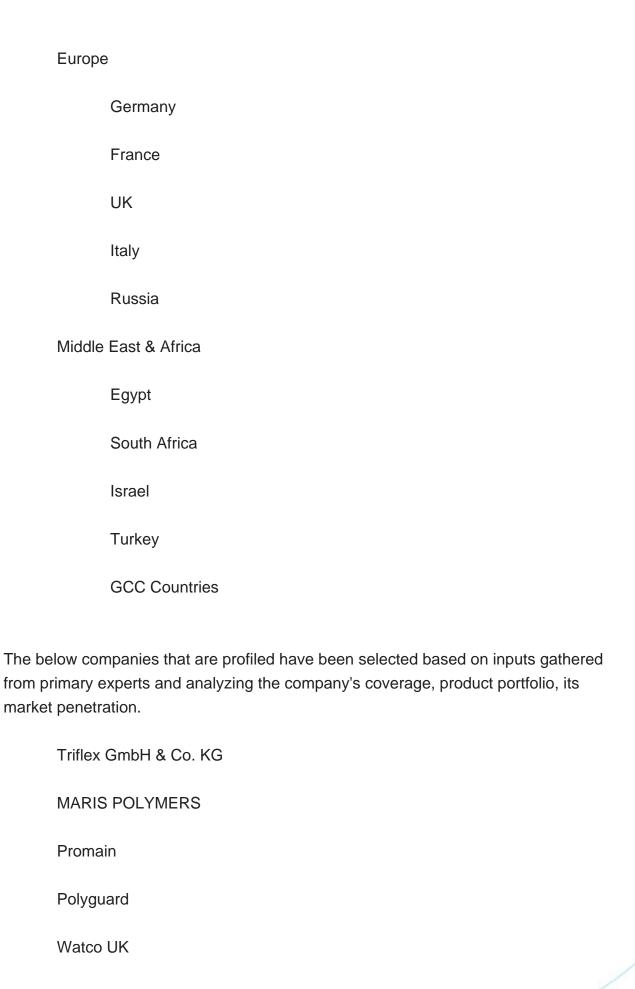
Segmentation by type

Cement Waterproof Coating



Polyur	ethane Waterproof Coating
Others	
Segmentation	by application
Family	Balcony
Comm	ercial Balcony
This report als	o splits the market by region:
Americ	eas
	United States
	Canada
	Mexico
	Brazil
APAC	
	China
	Japan
	Korea
	Southeast Asia
	India
	Australia







Baumerk
Polycoat Products
Life Deck

Key Questions Addressed in this Report

What is the 10-year outlook for the global Balcony Waterproof Coating market?

What factors are driving Balcony Waterproof Coating market growth, globally and by region?

Which technologies are poised for the fastest growth by market and region?

How do Balcony Waterproof Coating market opportunities vary by end market size?

How does Balcony Waterproof Coating break out type, application?



List Of Tables

LIST OF TABLES

- Table 1. Balcony Waterproof Coating Annual Sales CAGR by Geographic Region (2018, 2022 & 2029) & (\$ millions)
- Table 2. Balcony Waterproof Coating Annual Sales CAGR by Country/Region (2018, 2022 & 2029) & (\$ millions)
- Table 3. Major Players of Cement Waterproof Coating
- Table 4. Major Players of Polyurethane Waterproof Coating
- Table 5. Major Players of Others
- Table 6. Global Balcony Waterproof Coating Sales by Type (2018-2023) & (Tons)
- Table 7. Global Balcony Waterproof Coating Sales Market Share by Type (2018-2023)
- Table 8. Global Balcony Waterproof Coating Revenue by Type (2018-2023) & (\$ million)
- Table 9. Global Balcony Waterproof Coating Revenue Market Share by Type (2018-2023)
- Table 10. Global Balcony Waterproof Coating Sale Price by Type (2018-2023) & (US\$/Ton)
- Table 11. Global Balcony Waterproof Coating Sales by Application (2018-2023) & (Tons)
- Table 12. Global Balcony Waterproof Coating Sales Market Share by Application (2018-2023)
- Table 13. Global Balcony Waterproof Coating Revenue by Application (2018-2023)
- Table 14. Global Balcony Waterproof Coating Revenue Market Share by Application (2018-2023)
- Table 15. Global Balcony Waterproof Coating Sale Price by Application (2018-2023) & (US\$/Ton)
- Table 16. Global Balcony Waterproof Coating Sales by Company (2018-2023) & (Tons)
- Table 17. Global Balcony Waterproof Coating Sales Market Share by Company (2018-2023)
- Table 18. Global Balcony Waterproof Coating Revenue by Company (2018-2023) (\$ Millions)
- Table 19. Global Balcony Waterproof Coating Revenue Market Share by Company (2018-2023)
- Table 20. Global Balcony Waterproof Coating Sale Price by Company (2018-2023) & (US\$/Ton)
- Table 21. Key Manufacturers Balcony Waterproof Coating Producing Area Distribution and Sales Area
- Table 22. Players Balcony Waterproof Coating Products Offered



- Table 23. Balcony Waterproof Coating Concentration Ratio (CR3, CR5 and CR10) & (2018-2023)
- Table 24. New Products and Potential Entrants
- Table 25. Mergers & Acquisitions, Expansion
- Table 26. Global Balcony Waterproof Coating Sales by Geographic Region (2018-2023) & (Tons)
- Table 27. Global Balcony Waterproof Coating Sales Market Share Geographic Region (2018-2023)
- Table 28. Global Balcony Waterproof Coating Revenue by Geographic Region (2018-2023) & (\$ millions)
- Table 29. Global Balcony Waterproof Coating Revenue Market Share by Geographic Region (2018-2023)
- Table 30. Global Balcony Waterproof Coating Sales by Country/Region (2018-2023) & (Tons)
- Table 31. Global Balcony Waterproof Coating Sales Market Share by Country/Region (2018-2023)
- Table 32. Global Balcony Waterproof Coating Revenue by Country/Region (2018-2023) & (\$ millions)
- Table 33. Global Balcony Waterproof Coating Revenue Market Share by Country/Region (2018-2023)
- Table 34. Americas Balcony Waterproof Coating Sales by Country (2018-2023) & (Tons)
- Table 35. Americas Balcony Waterproof Coating Sales Market Share by Country (2018-2023)
- Table 36. Americas Balcony Waterproof Coating Revenue by Country (2018-2023) & (\$ Millions)
- Table 37. Americas Balcony Waterproof Coating Revenue Market Share by Country (2018-2023)
- Table 38. Americas Balcony Waterproof Coating Sales by Type (2018-2023) & (Tons)
- Table 39. Americas Balcony Waterproof Coating Sales by Application (2018-2023) & (Tons)
- Table 40. APAC Balcony Waterproof Coating Sales by Region (2018-2023) & (Tons)
- Table 41. APAC Balcony Waterproof Coating Sales Market Share by Region (2018-2023)
- Table 42. APAC Balcony Waterproof Coating Revenue by Region (2018-2023) & (\$ Millions)
- Table 43. APAC Balcony Waterproof Coating Revenue Market Share by Region (2018-2023)
- Table 44. APAC Balcony Waterproof Coating Sales by Type (2018-2023) & (Tons)



- Table 45. APAC Balcony Waterproof Coating Sales by Application (2018-2023) & (Tons)
- Table 46. Europe Balcony Waterproof Coating Sales by Country (2018-2023) & (Tons)
- Table 47. Europe Balcony Waterproof Coating Sales Market Share by Country (2018-2023)
- Table 48. Europe Balcony Waterproof Coating Revenue by Country (2018-2023) & (\$ Millions)
- Table 49. Europe Balcony Waterproof Coating Revenue Market Share by Country (2018-2023)
- Table 50. Europe Balcony Waterproof Coating Sales by Type (2018-2023) & (Tons)
- Table 51. Europe Balcony Waterproof Coating Sales by Application (2018-2023) & (Tons)
- Table 52. Middle East & Africa Balcony Waterproof Coating Sales by Country (2018-2023) & (Tons)
- Table 53. Middle East & Africa Balcony Waterproof Coating Sales Market Share by Country (2018-2023)
- Table 54. Middle East & Africa Balcony Waterproof Coating Revenue by Country (2018-2023) & (\$ Millions)
- Table 55. Middle East & Africa Balcony Waterproof Coating Revenue Market Share by Country (2018-2023)
- Table 56. Middle East & Africa Balcony Waterproof Coating Sales by Type (2018-2023) & (Tons)
- Table 57. Middle East & Africa Balcony Waterproof Coating Sales by Application (2018-2023) & (Tons)
- Table 58. Key Market Drivers & Growth Opportunities of Balcony Waterproof Coating
- Table 59. Key Market Challenges & Risks of Balcony Waterproof Coating
- Table 60. Key Industry Trends of Balcony Waterproof Coating
- Table 61. Balcony Waterproof Coating Raw Material
- Table 62. Key Suppliers of Raw Materials
- Table 63. Balcony Waterproof Coating Distributors List
- Table 64. Balcony Waterproof Coating Customer List
- Table 65. Global Balcony Waterproof Coating Sales Forecast by Region (2024-2029) & (Tons)
- Table 66. Global Balcony Waterproof Coating Revenue Forecast by Region (2024-2029) & (\$ millions)
- Table 67. Americas Balcony Waterproof Coating Sales Forecast by Country (2024-2029) & (Tons)
- Table 68. Americas Balcony Waterproof Coating Revenue Forecast by Country (2024-2029) & (\$ millions)



Table 69. APAC Balcony Waterproof Coating Sales Forecast by Region (2024-2029) & (Tons)

Table 70. APAC Balcony Waterproof Coating Revenue Forecast by Region (2024-2029) & (\$ millions)

Table 71. Europe Balcony Waterproof Coating Sales Forecast by Country (2024-2029) & (Tons)

Table 72. Europe Balcony Waterproof Coating Revenue Forecast by Country (2024-2029) & (\$ millions)

Table 73. Middle East & Africa Balcony Waterproof Coating Sales Forecast by Country (2024-2029) & (Tons)

Table 74. Middle East & Africa Balcony Waterproof Coating Revenue Forecast by Country (2024-2029) & (\$ millions)

Table 75. Global Balcony Waterproof Coating Sales Forecast by Type (2024-2029) & (Tons)

Table 76. Global Balcony Waterproof Coating Revenue Forecast by Type (2024-2029) & (\$ Millions)

Table 77. Global Balcony Waterproof Coating Sales Forecast by Application (2024-2029) & (Tons)

Table 78. Global Balcony Waterproof Coating Revenue Forecast by Application (2024-2029) & (\$ Millions)

Table 79. Triflex GmbH & Co. KG Basic Information, Balcony Waterproof Coating Manufacturing Base, Sales Area and Its Competitors

Table 80. Triflex GmbH & Co. KG Balcony Waterproof Coating Product Portfolios and Specifications

Table 81. Triflex GmbH & Co. KG Balcony Waterproof Coating Sales (Tons), Revenue (\$ Million), Price (US\$/Ton) and Gross Margin (2018-2023)

Table 82. Triflex GmbH & Co. KG Main Business

Table 83. Triflex GmbH & Co. KG Latest Developments

Table 84. MARIS POLYMERS Basic Information, Balcony Waterproof Coating Manufacturing Base, Sales Area and Its Competitors

Table 85. MARIS POLYMERS Balcony Waterproof Coating Product Portfolios and Specifications

Table 86. MARIS POLYMERS Balcony Waterproof Coating Sales (Tons), Revenue (\$ Million), Price (US\$/Ton) and Gross Margin (2018-2023)

Table 87. MARIS POLYMERS Main Business

Table 88. MARIS POLYMERS Latest Developments

Table 89. Promain Basic Information, Balcony Waterproof Coating Manufacturing Base, Sales Area and Its Competitors

Table 90. Promain Balcony Waterproof Coating Product Portfolios and Specifications



Table 91. Promain Balcony Waterproof Coating Sales (Tons), Revenue (\$ Million), Price (US\$/Ton) and Gross Margin (2018-2023)

Table 92. Promain Main Business

Table 93. Promain Latest Developments

Table 94. Polyguard Basic Information, Balcony Waterproof Coating Manufacturing

Base, Sales Area and Its Competitors

Table 95. Polyguard Balcony Waterproof Coating Product Portfolios and Specifications

Table 96. Polyguard Balcony Waterproof Coating Sales (Tons), Revenue (\$ Million),

Price (US\$/Ton) and Gross Margin (2018-2023)

Table 97. Polyguard Main Business

Table 98. Polyguard Latest Developments

Table 99. Watco UK Basic Information, Balcony Waterproof Coating Manufacturing

Base, Sales Area and Its Competitors

Table 100. Watco UK Balcony Waterproof Coating Product Portfolios and Specifications

Table 101. Watco UK Balcony Waterproof Coating Sales (Tons), Revenue (\$ Million),

Price (US\$/Ton) and Gross Margin (2018-2023)

Table 102. Watco UK Main Business

Table 103. Watco UK Latest Developments

Table 104. Baumerk Basic Information, Balcony Waterproof Coating Manufacturing

Base, Sales Area and Its Competitors

Table 105. Baumerk Balcony Waterproof Coating Product Portfolios and Specifications

Table 106. Baumerk Balcony Waterproof Coating Sales (Tons), Revenue (\$ Million),

Price (US\$/Ton) and Gross Margin (2018-2023)

Table 107. Baumerk Main Business

Table 108. Baumerk Latest Developments

Table 109. Polycoat Products Basic Information, Balcony Waterproof Coating

Manufacturing Base, Sales Area and Its Competitors

Table 110. Polycoat Products Balcony Waterproof Coating Product Portfolios and Specifications

Table 111. Polycoat Products Balcony Waterproof Coating Sales (Tons), Revenue (\$

Million), Price (US\$/Ton) and Gross Margin (2018-2023)

Table 112. Polycoat Products Main Business

Table 113. Polycoat Products Latest Developments

Table 114. Life Deck Basic Information, Balcony Waterproof Coating Manufacturing

Base, Sales Area and Its Competitors

Table 115. Life Deck Balcony Waterproof Coating Product Portfolios and Specifications

Table 116. Life Deck Balcony Waterproof Coating Sales (Tons), Revenue (\$ Million),

Price (US\$/Ton) and Gross Margin (2018-2023)

Table 117. Life Deck Main Business



Table 118. Life Deck Latest Developments



List Of Figures

LIST OF FIGURES

- Figure 1. Picture of Balcony Waterproof Coating
- Figure 2. Balcony Waterproof Coating Report Years Considered
- Figure 3. Research Objectives
- Figure 4. Research Methodology
- Figure 5. Research Process and Data Source
- Figure 6. Global Balcony Waterproof Coating Sales Growth Rate 2018-2029 (Tons)
- Figure 7. Global Balcony Waterproof Coating Revenue Growth Rate 2018-2029 (\$ Millions)
- Figure 8. Balcony Waterproof Coating Sales by Region (2018, 2022 & 2029) & (\$ Millions)
- Figure 9. Product Picture of Cement Waterproof Coating
- Figure 10. Product Picture of Polyurethane Waterproof Coating
- Figure 11. Product Picture of Others
- Figure 12. Global Balcony Waterproof Coating Sales Market Share by Type in 2022
- Figure 13. Global Balcony Waterproof Coating Revenue Market Share by Type (2018-2023)
- Figure 14. Balcony Waterproof Coating Consumed in Family Balcony
- Figure 15. Global Balcony Waterproof Coating Market: Family Balcony (2018-2023) & (Tons)
- Figure 16. Balcony Waterproof Coating Consumed in Commercial Balcony
- Figure 17. Global Balcony Waterproof Coating Market: Commercial Balcony (2018-2023) & (Tons)
- Figure 18. Global Balcony Waterproof Coating Sales Market Share by Application (2022)
- Figure 19. Global Balcony Waterproof Coating Revenue Market Share by Application in 2022
- Figure 20. Balcony Waterproof Coating Sales Market by Company in 2022 (Tons)
- Figure 21. Global Balcony Waterproof Coating Sales Market Share by Company in 2022
- Figure 22. Balcony Waterproof Coating Revenue Market by Company in 2022 (\$ Million)
- Figure 23. Global Balcony Waterproof Coating Revenue Market Share by Company in 2022
- Figure 24. Global Balcony Waterproof Coating Sales Market Share by Geographic Region (2018-2023)
- Figure 25. Global Balcony Waterproof Coating Revenue Market Share by Geographic Region in 2022



- Figure 26. Americas Balcony Waterproof Coating Sales 2018-2023 (Tons)
- Figure 27. Americas Balcony Waterproof Coating Revenue 2018-2023 (\$ Millions)
- Figure 28. APAC Balcony Waterproof Coating Sales 2018-2023 (Tons)
- Figure 29. APAC Balcony Waterproof Coating Revenue 2018-2023 (\$ Millions)
- Figure 30. Europe Balcony Waterproof Coating Sales 2018-2023 (Tons)
- Figure 31. Europe Balcony Waterproof Coating Revenue 2018-2023 (\$ Millions)
- Figure 32. Middle East & Africa Balcony Waterproof Coating Sales 2018-2023 (Tons)
- Figure 33. Middle East & Africa Balcony Waterproof Coating Revenue 2018-2023 (\$ Millions)
- Figure 34. Americas Balcony Waterproof Coating Sales Market Share by Country in 2022
- Figure 35. Americas Balcony Waterproof Coating Revenue Market Share by Country in 2022
- Figure 36. Americas Balcony Waterproof Coating Sales Market Share by Type (2018-2023)
- Figure 37. Americas Balcony Waterproof Coating Sales Market Share by Application (2018-2023)
- Figure 38. United States Balcony Waterproof Coating Revenue Growth 2018-2023 (\$ Millions)
- Figure 39. Canada Balcony Waterproof Coating Revenue Growth 2018-2023 (\$ Millions)
- Figure 40. Mexico Balcony Waterproof Coating Revenue Growth 2018-2023 (\$ Millions)
- Figure 41. Brazil Balcony Waterproof Coating Revenue Growth 2018-2023 (\$ Millions)
- Figure 42. APAC Balcony Waterproof Coating Sales Market Share by Region in 2022
- Figure 43. APAC Balcony Waterproof Coating Revenue Market Share by Regions in 2022
- Figure 44. APAC Balcony Waterproof Coating Sales Market Share by Type (2018-2023)
- Figure 45. APAC Balcony Waterproof Coating Sales Market Share by Application (2018-2023)
- Figure 46. China Balcony Waterproof Coating Revenue Growth 2018-2023 (\$ Millions)
- Figure 47. Japan Balcony Waterproof Coating Revenue Growth 2018-2023 (\$ Millions)
- Figure 48. South Korea Balcony Waterproof Coating Revenue Growth 2018-2023 (\$ Millions)
- Figure 49. Southeast Asia Balcony Waterproof Coating Revenue Growth 2018-2023 (\$ Millions)
- Figure 50. India Balcony Waterproof Coating Revenue Growth 2018-2023 (\$ Millions)
- Figure 51. Australia Balcony Waterproof Coating Revenue Growth 2018-2023 (\$ Millions)
- Figure 52. China Taiwan Balcony Waterproof Coating Revenue Growth 2018-2023 (\$



Millions)

- Figure 53. Europe Balcony Waterproof Coating Sales Market Share by Country in 2022
- Figure 54. Europe Balcony Waterproof Coating Revenue Market Share by Country in 2022
- Figure 55. Europe Balcony Waterproof Coating Sales Market Share by Type (2018-2023)
- Figure 56. Europe Balcony Waterproof Coating Sales Market Share by Application (2018-2023)
- Figure 57. Germany Balcony Waterproof Coating Revenue Growth 2018-2023 (\$ Millions)
- Figure 58. France Balcony Waterproof Coating Revenue Growth 2018-2023 (\$ Millions)
- Figure 59. UK Balcony Waterproof Coating Revenue Growth 2018-2023 (\$ Millions)
- Figure 60. Italy Balcony Waterproof Coating Revenue Growth 2018-2023 (\$ Millions)
- Figure 61. Russia Balcony Waterproof Coating Revenue Growth 2018-2023 (\$ Millions)
- Figure 62. Middle East & Africa Balcony Waterproof Coating Sales Market Share by Country in 2022
- Figure 63. Middle East & Africa Balcony Waterproof Coating Revenue Market Share by Country in 2022
- Figure 64. Middle East & Africa Balcony Waterproof Coating Sales Market Share by Type (2018-2023)
- Figure 65. Middle East & Africa Balcony Waterproof Coating Sales Market Share by Application (2018-2023)
- Figure 66. Egypt Balcony Waterproof Coating Revenue Growth 2018-2023 (\$ Millions)
- Figure 67. South Africa Balcony Waterproof Coating Revenue Growth 2018-2023 (\$ Millions)
- Figure 68. Israel Balcony Waterproof Coating Revenue Growth 2018-2023 (\$ Millions)
- Figure 69. Turkey Balcony Waterproof Coating Revenue Growth 2018-2023 (\$ Millions)
- Figure 70. GCC Country Balcony Waterproof Coating Revenue Growth 2018-2023 (\$ Millions)
- Figure 71. Manufacturing Cost Structure Analysis of Balcony Waterproof Coating in 2022
- Figure 72. Manufacturing Process Analysis of Balcony Waterproof Coating
- Figure 73. Industry Chain Structure of Balcony Waterproof Coating
- Figure 74. Channels of Distribution
- Figure 75. Global Balcony Waterproof Coating Sales Market Forecast by Region (2024-2029)
- Figure 76. Global Balcony Waterproof Coating Revenue Market Share Forecast by Region (2024-2029)
- Figure 77. Global Balcony Waterproof Coating Sales Market Share Forecast by Type



(2024-2029)

Figure 78. Global Balcony Waterproof Coating Revenue Market Share Forecast by Type (2024-2029)

Figure 79. Global Balcony Waterproof Coating Sales Market Share Forecast by Application (2024-2029)

Figure 80. Global Balcony Waterproof Coating Revenue Market Share Forecast by Application (2024-2029)



I would like to order

Product name: Global Balcony Waterproof Coating Market Growth 2023-2029

Product link: https://marketpublishers.com/r/GA57C57DB84CEN.html

Price: US\$ 3,660.00 (Single User License / Electronic Delivery)

If you want to order Corporate License or Hard Copy, please, contact our Customer

Service:

info@marketpublishers.com

Payment

To pay by Credit Card (Visa, MasterCard, American Express, PayPal), please, click button on product page https://marketpublishers.com/r/GA57C57DB84CEN.html

To pay by Wire Transfer, please, fill in your contact details in the form below:

First name:		
Last name:		
Email:		
Company:		
Address:		
City:		
Zip code:		
Country:		
Tel:		
Fax:		
Your message:		
	**All fields are required	
	Custumer signature	

Please, note that by ordering from marketpublishers.com you are agreeing to our Terms & Conditions at https://marketpublishers.com/docs/terms.html

To place an order via fax simply print this form, fill in the information below and fax the completed form to +44 20 7900 3970