

# Global Baby Pajamas and Sleepwears Market Growth 2024-2030

https://marketpublishers.com/r/G837188F1AA8EN.html

Date: May 2024

Pages: 117

Price: US\$ 3,660.00 (Single User License)

ID: G837188F1AA8EN

### **Abstracts**

The report requires updating with new data and is sent in 48 hours after order is placed.

Baby Pajamas and Sleepwears are baby clothes designed to be worn while sleeping. Cotton is the most used material of baby clothing due to its characters like sweat-absorbent, soft and comfortable. Wool, fur, linen and silk are also the major fabric materials.

The global Baby Pajamas and Sleepwears market size is projected to grow from US\$ million in 2023 to US\$ million in 2030; it is expected to grow at a CAGR of % from 2024 to 2030.

LP Information, Inc. (LPI) 'newest research report, the "Baby Pajamas and Sleepwears Industry Forecast" looks at past sales and reviews total world Baby Pajamas and Sleepwears sales in 2023, providing a comprehensive analysis by region and market sector of projected Baby Pajamas and Sleepwears sales for 2024 through 2030. With Baby Pajamas and Sleepwears sales broken down by region, market sector and subsector, this report provides a detailed analysis in US\$ millions of the world Baby Pajamas and Sleepwears industry.

This Insight Report provides a comprehensive analysis of the global Baby Pajamas and Sleepwears landscape and highlights key trends related to product segmentation, company formation, revenue, and market share, latest development, and M&A activity. This report also analyzes the strategies of leading global companies with a focus on Baby Pajamas and Sleepwears portfolios and capabilities, market entry strategies, market positions, and geographic footprints, to better understand these firms' unique position in an accelerating global Baby Pajamas and Sleepwears market.

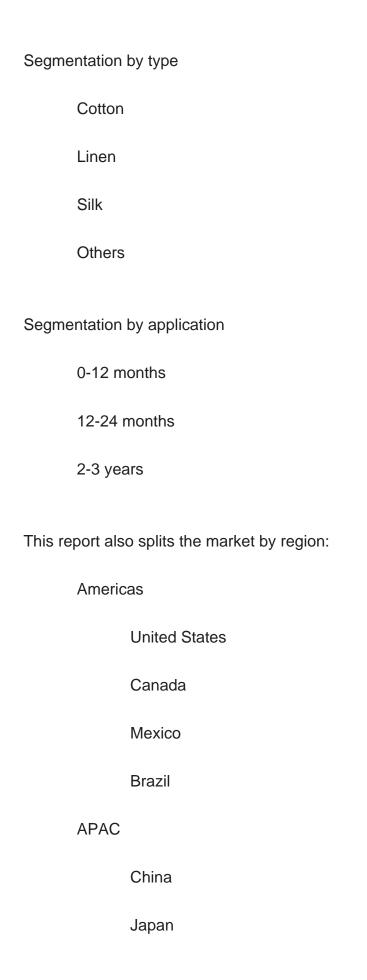


This Insight Report evaluates the key market trends, drivers, and affecting factors shaping the global outlook for Baby Pajamas and Sleepwears and breaks down the forecast by Type, by Application, geography, and market size to highlight emerging pockets of opportunity. With a transparent methodology based on hundreds of bottom-up qualitative and quantitative market inputs, this study forecast offers a highly nuanced view of the current state and future trajectory in the global Baby Pajamas and Sleepwears.

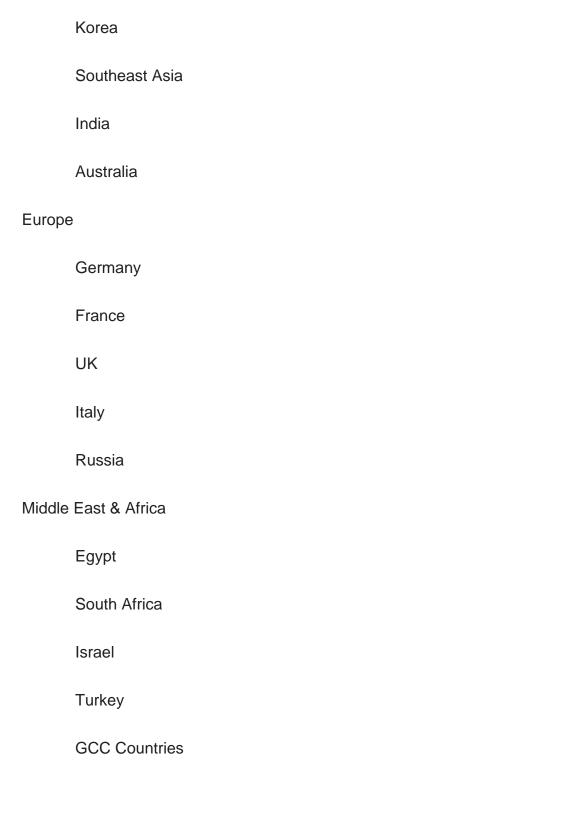
According to World Bank statistics, the global birth rate in 2021 was about 1.7%. Although the population growth rate had slowed down, with the development of the world economy and the increase of per capita disposable income of residents, the spending power is growing. Therefore, there is still a large room for development in the baby products industry. Improving product quality and tapping the value of a single customer will become the drivers for the growth of the infant and child industry. Refinement and diversification are the core characteristics of the consumer demand. China has a large population base, and even if the population growth rate slows down, there will still be a demographic dividend. The State Council in 2022 proposes to 'Guide market players to produce safer and healthier domestic infant products'. According to the National Bureau of Statistics, China's birth rate in 2022 was 6.77%, and the birth population was 9.56 million. According to the results of the seventh national census in 2021, the number of infants and young children aged 0-6 in China reached 140 million, of which the number of infants and young children aged 3-6 exceeded 70 million. The huge population size has brewed a market demand with huge potential, and the children's consumption market has risen rapidly. Chinese families spend a lot on childcare, with the average cost of childcare ranking second in the world. The survey data released by China Research Center for Children's Industry shows that in 80% of families in China, children's expenditures account for 30% to 50% of household expenditures, and the average annual consumption of children in families is ?17,000 to 25,500. According to data from the Yuwa Population Research, the national average cost of raising a child (the cost of raising a child to the age of 18) is ?485,218. From the perspective of specific stages, the largest proportion is the cost of raising children aged 6-14, accounting for about 45%. The cost during pregnancy, the cost of childbirth and confinement, and the cost of raising babies aged 0-2 accounted for 2.06%, 2.09% and 13.33% separately.

This report presents a comprehensive overview, market shares, and growth opportunities of Baby Pajamas and Sleepwears market by product type, application, key manufacturers and key regions and countries.





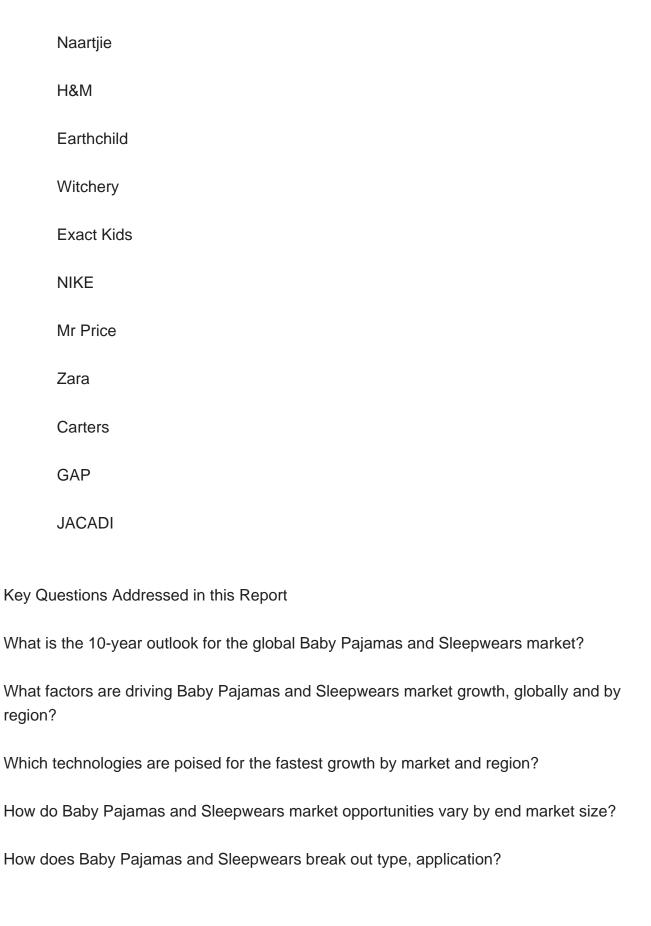




The below companies that are profiled have been selected based on inputs gathered from primary experts and analyzing the company's coverage, product portfolio, its market penetration.

Cotton On







### **Contents**

### 1 SCOPE OF THE REPORT

- 1.1 Market Introduction
- 1.2 Years Considered
- 1.3 Research Objectives
- 1.4 Market Research Methodology
- 1.5 Research Process and Data Source
- 1.6 Economic Indicators
- 1.7 Currency Considered
- 1.8 Market Estimation Caveats

### **2 EXECUTIVE SUMMARY**

- 2.1 World Market Overview
  - 2.1.1 Global Baby Pajamas and Sleepwears Annual Sales 2019-2030
- 2.1.2 World Current & Future Analysis for Baby Pajamas and Sleepwears by Geographic Region, 2019, 2023 & 2030
- 2.1.3 World Current & Future Analysis for Baby Pajamas and Sleepwears by Country/Region, 2019, 2023 & 2030
- 2.2 Baby Pajamas and Sleepwears Segment by Type
  - 2.2.1 Cotton
  - 2.2.2 Linen
  - 2.2.3 Silk
  - 2.2.4 Others
- 2.3 Baby Pajamas and Sleepwears Sales by Type
- 2.3.1 Global Baby Pajamas and Sleepwears Sales Market Share by Type (2019-2024)
- 2.3.2 Global Baby Pajamas and Sleepwears Revenue and Market Share by Type (2019-2024)
  - 2.3.3 Global Baby Pajamas and Sleepwears Sale Price by Type (2019-2024)
- 2.4 Baby Pajamas and Sleepwears Segment by Application
  - 2.4.1 0-12 months
  - 2.4.2 12-24 months
  - 2.4.3 2-3 years
- 2.5 Baby Pajamas and Sleepwears Sales by Application
- 2.5.1 Global Baby Pajamas and Sleepwears Sale Market Share by Application (2019-2024)
- 2.5.2 Global Baby Pajamas and Sleepwears Revenue and Market Share by



Application (2019-2024)

2.5.3 Global Baby Pajamas and Sleepwears Sale Price by Application (2019-2024)

### **3 GLOBAL BABY PAJAMAS AND SLEEPWEARS BY COMPANY**

- 3.1 Global Baby Pajamas and Sleepwears Breakdown Data by Company
  - 3.1.1 Global Baby Pajamas and Sleepwears Annual Sales by Company (2019-2024)
- 3.1.2 Global Baby Pajamas and Sleepwears Sales Market Share by Company (2019-2024)
- 3.2 Global Baby Pajamas and Sleepwears Annual Revenue by Company (2019-2024)
- 3.2.1 Global Baby Pajamas and Sleepwears Revenue by Company (2019-2024)
- 3.2.2 Global Baby Pajamas and Sleepwears Revenue Market Share by Company (2019-2024)
- 3.3 Global Baby Pajamas and Sleepwears Sale Price by Company
- 3.4 Key Manufacturers Baby Pajamas and Sleepwears Producing Area Distribution, Sales Area, Product Type
  - 3.4.1 Key Manufacturers Baby Pajamas and Sleepwears Product Location Distribution
  - 3.4.2 Players Baby Pajamas and Sleepwears Products Offered
- 3.5 Market Concentration Rate Analysis
  - 3.5.1 Competition Landscape Analysis
  - 3.5.2 Concentration Ratio (CR3, CR5 and CR10) & (2019-2024)
- 3.6 New Products and Potential Entrants
- 3.7 Mergers & Acquisitions, Expansion

# 4 WORLD HISTORIC REVIEW FOR BABY PAJAMAS AND SLEEPWEARS BY GEOGRAPHIC REGION

- 4.1 World Historic Baby Pajamas and Sleepwears Market Size by Geographic Region (2019-2024)
- 4.1.1 Global Baby Pajamas and Sleepwears Annual Sales by Geographic Region (2019-2024)
- 4.1.2 Global Baby Pajamas and Sleepwears Annual Revenue by Geographic Region (2019-2024)
- 4.2 World Historic Baby Pajamas and Sleepwears Market Size by Country/Region (2019-2024)
- 4.2.1 Global Baby Pajamas and Sleepwears Annual Sales by Country/Region (2019-2024)
- 4.2.2 Global Baby Pajamas and Sleepwears Annual Revenue by Country/Region (2019-2024)



- 4.3 Americas Baby Pajamas and Sleepwears Sales Growth
- 4.4 APAC Baby Pajamas and Sleepwears Sales Growth
- 4.5 Europe Baby Pajamas and Sleepwears Sales Growth
- 4.6 Middle East & Africa Baby Pajamas and Sleepwears Sales Growth

### **5 AMERICAS**

- 5.1 Americas Baby Pajamas and Sleepwears Sales by Country
  - 5.1.1 Americas Baby Pajamas and Sleepwears Sales by Country (2019-2024)
  - 5.1.2 Americas Baby Pajamas and Sleepwears Revenue by Country (2019-2024)
- 5.2 Americas Baby Pajamas and Sleepwears Sales by Type
- 5.3 Americas Baby Pajamas and Sleepwears Sales by Application
- 5.4 United States
- 5.5 Canada
- 5.6 Mexico
- 5.7 Brazil

### 6 APAC

- 6.1 APAC Baby Pajamas and Sleepwears Sales by Region
  - 6.1.1 APAC Baby Pajamas and Sleepwears Sales by Region (2019-2024)
  - 6.1.2 APAC Baby Pajamas and Sleepwears Revenue by Region (2019-2024)
- 6.2 APAC Baby Pajamas and Sleepwears Sales by Type
- 6.3 APAC Baby Pajamas and Sleepwears Sales by Application
- 6.4 China
- 6.5 Japan
- 6.6 South Korea
- 6.7 Southeast Asia
- 6.8 India
- 6.9 Australia
- 6.10 China Taiwan

### **7 EUROPE**

- 7.1 Europe Baby Pajamas and Sleepwears by Country
  - 7.1.1 Europe Baby Pajamas and Sleepwears Sales by Country (2019-2024)
  - 7.1.2 Europe Baby Pajamas and Sleepwears Revenue by Country (2019-2024)
- 7.2 Europe Baby Pajamas and Sleepwears Sales by Type
- 7.3 Europe Baby Pajamas and Sleepwears Sales by Application



- 7.4 Germany
- 7.5 France
- 7.6 UK
- 7.7 Italy
- 7.8 Russia

### **8 MIDDLE EAST & AFRICA**

- 8.1 Middle East & Africa Baby Pajamas and Sleepwears by Country
- 8.1.1 Middle East & Africa Baby Pajamas and Sleepwears Sales by Country (2019-2024)
- 8.1.2 Middle East & Africa Baby Pajamas and Sleepwears Revenue by Country (2019-2024)
- 8.2 Middle East & Africa Baby Pajamas and Sleepwears Sales by Type
- 8.3 Middle East & Africa Baby Pajamas and Sleepwears Sales by Application
- 8.4 Egypt
- 8.5 South Africa
- 8.6 Israel
- 8.7 Turkey
- 8.8 GCC Countries

### 9 MARKET DRIVERS, CHALLENGES AND TRENDS

- 9.1 Market Drivers & Growth Opportunities
- 9.2 Market Challenges & Risks
- 9.3 Industry Trends

### 10 MANUFACTURING COST STRUCTURE ANALYSIS

- 10.1 Raw Material and Suppliers
- 10.2 Manufacturing Cost Structure Analysis of Baby Pajamas and Sleepwears
- 10.3 Manufacturing Process Analysis of Baby Pajamas and Sleepwears
- 10.4 Industry Chain Structure of Baby Pajamas and Sleepwears

### 11 MARKETING, DISTRIBUTORS AND CUSTOMER

- 11.1 Sales Channel
- 11.1.1 Direct Channels
- 11.1.2 Indirect Channels



- 11.2 Baby Pajamas and Sleepwears Distributors
- 11.3 Baby Pajamas and Sleepwears Customer

## 12 WORLD FORECAST REVIEW FOR BABY PAJAMAS AND SLEEPWEARS BY GEOGRAPHIC REGION

- 12.1 Global Baby Pajamas and Sleepwears Market Size Forecast by Region
  - 12.1.1 Global Baby Pajamas and Sleepwears Forecast by Region (2025-2030)
- 12.1.2 Global Baby Pajamas and Sleepwears Annual Revenue Forecast by Region (2025-2030)
- 12.2 Americas Forecast by Country
- 12.3 APAC Forecast by Region
- 12.4 Europe Forecast by Country
- 12.5 Middle East & Africa Forecast by Country
- 12.6 Global Baby Pajamas and Sleepwears Forecast by Type
- 12.7 Global Baby Pajamas and Sleepwears Forecast by Application

### 13 KEY PLAYERS ANALYSIS

- 13.1 Cotton On
  - 13.1.1 Cotton On Company Information
  - 13.1.2 Cotton On Baby Pajamas and Sleepwears Product Portfolios and Specifications
- 13.1.3 Cotton On Baby Pajamas and Sleepwears Sales, Revenue, Price and Gross Margin (2019-2024)
  - 13.1.4 Cotton On Main Business Overview
  - 13.1.5 Cotton On Latest Developments
- 13.2 Naartjie
  - 13.2.1 Naartjie Company Information
  - 13.2.2 Naartjie Baby Pajamas and Sleepwears Product Portfolios and Specifications
- 13.2.3 Naartjie Baby Pajamas and Sleepwears Sales, Revenue, Price and Gross Margin (2019-2024)
  - 13.2.4 Naartjie Main Business Overview
  - 13.2.5 Naartjie Latest Developments
- 13.3 H&M
- 13.3.1 H&M Company Information
- 13.3.2 H&M Baby Pajamas and Sleepwears Product Portfolios and Specifications
- 13.3.3 H&M Baby Pajamas and Sleepwears Sales, Revenue, Price and Gross Margin (2019-2024)
  - 13.3.4 H&M Main Business Overview



- 13.3.5 H&M Latest Developments
- 13.4 Earthchild
  - 13.4.1 Earthchild Company Information
  - 13.4.2 Earthchild Baby Pajamas and Sleepwears Product Portfolios and Specifications
- 13.4.3 Earthchild Baby Pajamas and Sleepwears Sales, Revenue, Price and Gross Margin (2019-2024)
  - 13.4.4 Earthchild Main Business Overview
  - 13.4.5 Earthchild Latest Developments
- 13.5 Witchery
  - 13.5.1 Witchery Company Information
  - 13.5.2 Witchery Baby Pajamas and Sleepwears Product Portfolios and Specifications
- 13.5.3 Witchery Baby Pajamas and Sleepwears Sales, Revenue, Price and Gross Margin (2019-2024)
  - 13.5.4 Witchery Main Business Overview
  - 13.5.5 Witchery Latest Developments
- 13.6 Exact Kids
  - 13.6.1 Exact Kids Company Information
- 13.6.2 Exact Kids Baby Pajamas and Sleepwears Product Portfolios and

### Specifications

- 13.6.3 Exact Kids Baby Pajamas and Sleepwears Sales, Revenue, Price and Gross Margin (2019-2024)
  - 13.6.4 Exact Kids Main Business Overview
  - 13.6.5 Exact Kids Latest Developments
- 13.7 NIKE
  - 13.7.1 NIKE Company Information
  - 13.7.2 NIKE Baby Pajamas and Sleepwears Product Portfolios and Specifications
- 13.7.3 NIKE Baby Pajamas and Sleepwears Sales, Revenue, Price and Gross Margin (2019-2024)
- 13.7.4 NIKE Main Business Overview
- 13.7.5 NIKE Latest Developments
- 13.8 Mr Price
  - 13.8.1 Mr Price Company Information
  - 13.8.2 Mr Price Baby Pajamas and Sleepwears Product Portfolios and Specifications
  - 13.8.3 Mr Price Baby Pajamas and Sleepwears Sales, Revenue, Price and Gross
- Margin (2019-2024)
  - 13.8.4 Mr Price Main Business Overview
  - 13.8.5 Mr Price Latest Developments
- 13.9 Zara
- 13.9.1 Zara Company Information



- 13.9.2 Zara Baby Pajamas and Sleepwears Product Portfolios and Specifications
- 13.9.3 Zara Baby Pajamas and Sleepwears Sales, Revenue, Price and Gross Margin (2019-2024)
  - 13.9.4 Zara Main Business Overview
  - 13.9.5 Zara Latest Developments
- 13.10 Carters
  - 13.10.1 Carters Company Information
  - 13.10.2 Carters Baby Pajamas and Sleepwears Product Portfolios and Specifications
- 13.10.3 Carters Baby Pajamas and Sleepwears Sales, Revenue, Price and Gross Margin (2019-2024)
  - 13.10.4 Carters Main Business Overview
  - 13.10.5 Carters Latest Developments
- 13.11 GAP
  - 13.11.1 GAP Company Information
  - 13.11.2 GAP Baby Pajamas and Sleepwears Product Portfolios and Specifications
- 13.11.3 GAP Baby Pajamas and Sleepwears Sales, Revenue, Price and Gross Margin (2019-2024)
  - 13.11.4 GAP Main Business Overview
- 13.11.5 GAP Latest Developments
- 13.12 JACADI
  - 13.12.1 JACADI Company Information
  - 13.12.2 JACADI Baby Pajamas and Sleepwears Product Portfolios and Specifications
- 13.12.3 JACADI Baby Pajamas and Sleepwears Sales, Revenue, Price and Gross Margin (2019-2024)
  - 13.12.4 JACADI Main Business Overview
  - 13.12.5 JACADI Latest Developments

### 14 RESEARCH FINDINGS AND CONCLUSION



### **List Of Tables**

### LIST OF TABLES

Table 1. Baby Pajamas and Sleepwears Annual Sales CAGR by Geographic Region (2019, 2023 & 2030) & (\$ millions)

Table 2. Baby Pajamas and Sleepwears Annual Sales CAGR by Country/Region (2019, 2023 & 2030) & (\$ millions)

Table 3. Major Players of Cotton

Table 4. Major Players of Linen

Table 5. Major Players of Silk

Table 6. Major Players of Others

Table 7. Global Baby Pajamas and Sleepwears Sales by Type (2019-2024) & (K Units)

Table 8. Global Baby Pajamas and Sleepwears Sales Market Share by Type (2019-2024)

Table 9. Global Baby Pajamas and Sleepwears Revenue by Type (2019-2024) & (\$ million)

Table 10. Global Baby Pajamas and Sleepwears Revenue Market Share by Type (2019-2024)

Table 11. Global Baby Pajamas and Sleepwears Sale Price by Type (2019-2024) & (USD/Unit)

Table 12. Global Baby Pajamas and Sleepwears Sales by Application (2019-2024) & (K Units)

Table 13. Global Baby Pajamas and Sleepwears Sales Market Share by Application (2019-2024)

Table 14. Global Baby Pajamas and Sleepwears Revenue by Application (2019-2024)

Table 15. Global Baby Pajamas and Sleepwears Revenue Market Share by Application (2019-2024)

Table 16. Global Baby Pajamas and Sleepwears Sale Price by Application (2019-2024) & (USD/Unit)

Table 17. Global Baby Pajamas and Sleepwears Sales by Company (2019-2024) & (K Units)

Table 18. Global Baby Pajamas and Sleepwears Sales Market Share by Company (2019-2024)

Table 19. Global Baby Pajamas and Sleepwears Revenue by Company (2019-2024) (\$ Millions)

Table 20. Global Baby Pajamas and Sleepwears Revenue Market Share by Company (2019-2024)

Table 21. Global Baby Pajamas and Sleepwears Sale Price by Company (2019-2024) &



### (USD/Unit)

Table 22. Key Manufacturers Baby Pajamas and Sleepwears Producing Area Distribution and Sales Area

Table 23. Players Baby Pajamas and Sleepwears Products Offered

Table 24. Baby Pajamas and Sleepwears Concentration Ratio (CR3, CR5 and CR10) & (2019-2024)

Table 25. New Products and Potential Entrants

Table 26. Mergers & Acquisitions, Expansion

Table 27. Global Baby Pajamas and Sleepwears Sales by Geographic Region (2019-2024) & (K Units)

Table 28. Global Baby Pajamas and Sleepwears Sales Market Share Geographic Region (2019-2024)

Table 29. Global Baby Pajamas and Sleepwears Revenue by Geographic Region (2019-2024) & (\$ millions)

Table 30. Global Baby Pajamas and Sleepwears Revenue Market Share by Geographic Region (2019-2024)

Table 31. Global Baby Pajamas and Sleepwears Sales by Country/Region (2019-2024) & (K Units)

Table 32. Global Baby Pajamas and Sleepwears Sales Market Share by Country/Region (2019-2024)

Table 33. Global Baby Pajamas and Sleepwears Revenue by Country/Region (2019-2024) & (\$ millions)

Table 34. Global Baby Pajamas and Sleepwears Revenue Market Share by Country/Region (2019-2024)

Table 35. Americas Baby Pajamas and Sleepwears Sales by Country (2019-2024) & (K Units)

Table 36. Americas Baby Pajamas and Sleepwears Sales Market Share by Country (2019-2024)

Table 37. Americas Baby Pajamas and Sleepwears Revenue by Country (2019-2024) & (\$ Millions)

Table 38. Americas Baby Pajamas and Sleepwears Revenue Market Share by Country (2019-2024)

Table 39. Americas Baby Pajamas and Sleepwears Sales by Type (2019-2024) & (K Units)

Table 40. Americas Baby Pajamas and Sleepwears Sales by Application (2019-2024) & (K Units)

Table 41. APAC Baby Pajamas and Sleepwears Sales by Region (2019-2024) & (K Units)

Table 42. APAC Baby Pajamas and Sleepwears Sales Market Share by Region



(2019-2024)

Table 43. APAC Baby Pajamas and Sleepwears Revenue by Region (2019-2024) & (\$ Millions)

Table 44. APAC Baby Pajamas and Sleepwears Revenue Market Share by Region (2019-2024)

Table 45. APAC Baby Pajamas and Sleepwears Sales by Type (2019-2024) & (K Units)

Table 46. APAC Baby Pajamas and Sleepwears Sales by Application (2019-2024) & (K Units)

Table 47. Europe Baby Pajamas and Sleepwears Sales by Country (2019-2024) & (K Units)

Table 48. Europe Baby Pajamas and Sleepwears Sales Market Share by Country (2019-2024)

Table 49. Europe Baby Pajamas and Sleepwears Revenue by Country (2019-2024) & (\$ Millions)

Table 50. Europe Baby Pajamas and Sleepwears Revenue Market Share by Country (2019-2024)

Table 51. Europe Baby Pajamas and Sleepwears Sales by Type (2019-2024) & (K Units)

Table 52. Europe Baby Pajamas and Sleepwears Sales by Application (2019-2024) & (K Units)

Table 53. Middle East & Africa Baby Pajamas and Sleepwears Sales by Country (2019-2024) & (K Units)

Table 54. Middle East & Africa Baby Pajamas and Sleepwears Sales Market Share by Country (2019-2024)

Table 55. Middle East & Africa Baby Pajamas and Sleepwears Revenue by Country (2019-2024) & (\$ Millions)

Table 56. Middle East & Africa Baby Pajamas and Sleepwears Revenue Market Share by Country (2019-2024)

Table 57. Middle East & Africa Baby Pajamas and Sleepwears Sales by Type (2019-2024) & (K Units)

Table 58. Middle East & Africa Baby Pajamas and Sleepwears Sales by Application (2019-2024) & (K Units)

Table 59. Key Market Drivers & Growth Opportunities of Baby Pajamas and Sleepwears

Table 60. Key Market Challenges & Risks of Baby Pajamas and Sleepwears

Table 61. Key Industry Trends of Baby Pajamas and Sleepwears

Table 62. Baby Pajamas and Sleepwears Raw Material

Table 63. Key Suppliers of Raw Materials

Table 64. Baby Pajamas and Sleepwears Distributors List

Table 65. Baby Pajamas and Sleepwears Customer List



Table 66. Global Baby Pajamas and Sleepwears Sales Forecast by Region (2025-2030) & (K Units)

Table 67. Global Baby Pajamas and Sleepwears Revenue Forecast by Region (2025-2030) & (\$ millions)

Table 68. Americas Baby Pajamas and Sleepwears Sales Forecast by Country (2025-2030) & (K Units)

Table 69. Americas Baby Pajamas and Sleepwears Revenue Forecast by Country (2025-2030) & (\$ millions)

Table 70. APAC Baby Pajamas and Sleepwears Sales Forecast by Region (2025-2030) & (K Units)

Table 71. APAC Baby Pajamas and Sleepwears Revenue Forecast by Region (2025-2030) & (\$ millions)

Table 72. Europe Baby Pajamas and Sleepwears Sales Forecast by Country (2025-2030) & (K Units)

Table 73. Europe Baby Pajamas and Sleepwears Revenue Forecast by Country (2025-2030) & (\$ millions)

Table 74. Middle East & Africa Baby Pajamas and Sleepwears Sales Forecast by Country (2025-2030) & (K Units)

Table 75. Middle East & Africa Baby Pajamas and Sleepwears Revenue Forecast by Country (2025-2030) & (\$ millions)

Table 76. Global Baby Pajamas and Sleepwears Sales Forecast by Type (2025-2030) & (K Units)

Table 77. Global Baby Pajamas and Sleepwears Revenue Forecast by Type (2025-2030) & (\$ Millions)

Table 78. Global Baby Pajamas and Sleepwears Sales Forecast by Application (2025-2030) & (K Units)

Table 79. Global Baby Pajamas and Sleepwears Revenue Forecast by Application (2025-2030) & (\$ Millions)

Table 80. Cotton On Basic Information, Baby Pajamas and Sleepwears Manufacturing Base, Sales Area and Its Competitors

Table 81. Cotton On Baby Pajamas and Sleepwears Product Portfolios and Specifications

Table 82. Cotton On Baby Pajamas and Sleepwears Sales (K Units), Revenue (\$ Million), Price (USD/Unit) and Gross Margin (2019-2024)

Table 83. Cotton On Main Business

Table 84. Cotton On Latest Developments

Table 85. Naartjie Basic Information, Baby Pajamas and Sleepwears Manufacturing Base, Sales Area and Its Competitors

Table 86. Naartjie Baby Pajamas and Sleepwears Product Portfolios and Specifications



Table 87. Naartjie Baby Pajamas and Sleepwears Sales (K Units), Revenue (\$ Million),

Price (USD/Unit) and Gross Margin (2019-2024)

Table 88. Naartjie Main Business

Table 89. Naartjie Latest Developments

Table 90. H&M Basic Information, Baby Pajamas and Sleepwears Manufacturing Base,

Sales Area and Its Competitors

Table 91. H&M Baby Pajamas and Sleepwears Product Portfolios and Specifications

Table 92. H&M Baby Pajamas and Sleepwears Sales (K Units), Revenue (\$ Million),

Price (USD/Unit) and Gross Margin (2019-2024)

Table 93. H&M Main Business

Table 94. H&M Latest Developments

Table 95. Earthchild Basic Information, Baby Pajamas and Sleepwears Manufacturing

Base, Sales Area and Its Competitors

Table 96. Earthchild Baby Pajamas and Sleepwears Product Portfolios and

**Specifications** 

Table 97. Earthchild Baby Pajamas and Sleepwears Sales (K Units), Revenue (\$

Million), Price (USD/Unit) and Gross Margin (2019-2024)

Table 98. Earthchild Main Business

Table 99. Earthchild Latest Developments

Table 100. Witchery Basic Information, Baby Pajamas and Sleepwears Manufacturing

Base, Sales Area and Its Competitors

Table 101. Witchery Baby Pajamas and Sleepwears Product Portfolios and

Specifications

Table 102. Witchery Baby Pajamas and Sleepwears Sales (K Units), Revenue (\$

Million), Price (USD/Unit) and Gross Margin (2019-2024)

Table 103. Witchery Main Business

Table 104. Witchery Latest Developments

Table 105. Exact Kids Basic Information, Baby Pajamas and Sleepwears Manufacturing

Base, Sales Area and Its Competitors

Table 106. Exact Kids Baby Pajamas and Sleepwears Product Portfolios and

**Specifications** 

Table 107. Exact Kids Baby Pajamas and Sleepwears Sales (K Units), Revenue (\$

Million), Price (USD/Unit) and Gross Margin (2019-2024)

Table 108. Exact Kids Main Business

Table 109. Exact Kids Latest Developments

Table 110. NIKE Basic Information, Baby Pajamas and Sleepwears Manufacturing

Base, Sales Area and Its Competitors

Table 111. NIKE Baby Pajamas and Sleepwears Product Portfolios and Specifications

Table 112. NIKE Baby Pajamas and Sleepwears Sales (K Units), Revenue (\$ Million),



Price (USD/Unit) and Gross Margin (2019-2024)

Table 113. NIKE Main Business

Table 114. NIKE Latest Developments

Table 115. Mr Price Basic Information, Baby Pajamas and Sleepwears Manufacturing

Base, Sales Area and Its Competitors

Table 116. Mr Price Baby Pajamas and Sleepwears Product Portfolios and

Specifications

Table 117. Mr Price Baby Pajamas and Sleepwears Sales (K Units), Revenue (\$

Million), Price (USD/Unit) and Gross Margin (2019-2024)

Table 118. Mr Price Main Business

Table 119. Mr Price Latest Developments

Table 120. Zara Basic Information, Baby Pajamas and Sleepwears Manufacturing Base,

Sales Area and Its Competitors

Table 121. Zara Baby Pajamas and Sleepwears Product Portfolios and Specifications

Table 122. Zara Baby Pajamas and Sleepwears Sales (K Units), Revenue (\$ Million),

Price (USD/Unit) and Gross Margin (2019-2024)

Table 123. Zara Main Business

Table 124. Zara Latest Developments

Table 125. Carters Basic Information, Baby Pajamas and Sleepwears Manufacturing

Base, Sales Area and Its Competitors

Table 126. Carters Baby Pajamas and Sleepwears Product Portfolios and

Specifications

Table 127. Carters Baby Pajamas and Sleepwears Sales (K Units), Revenue (\$ Million),

Price (USD/Unit) and Gross Margin (2019-2024)

Table 128. Carters Main Business

Table 129. Carters Latest Developments

Table 130. GAP Basic Information, Baby Pajamas and Sleepwears Manufacturing

Base, Sales Area and Its Competitors

Table 131. GAP Baby Pajamas and Sleepwears Product Portfolios and Specifications

Table 132. GAP Baby Pajamas and Sleepwears Sales (K Units), Revenue (\$ Million),

Price (USD/Unit) and Gross Margin (2019-2024)

Table 133. GAP Main Business

Table 134. GAP Latest Developments

Table 135. JACADI Basic Information, Baby Pajamas and Sleepwears Manufacturing

Base, Sales Area and Its Competitors

Table 136. JACADI Baby Pajamas and Sleepwears Product Portfolios and

**Specifications** 

Table 137. JACADI Baby Pajamas and Sleepwears Sales (K Units), Revenue (\$

Million), Price (USD/Unit) and Gross Margin (2019-2024)



Table 138. JACADI Main Business
Table 139. JACADI Latest Developments



### **List Of Figures**

### LIST OF FIGURES

- Figure 1. Picture of Baby Pajamas and Sleepwears
- Figure 2. Baby Pajamas and Sleepwears Report Years Considered
- Figure 3. Research Objectives
- Figure 4. Research Methodology
- Figure 5. Research Process and Data Source
- Figure 6. Global Baby Pajamas and Sleepwears Sales Growth Rate 2019-2030 (K Units)
- Figure 7. Global Baby Pajamas and Sleepwears Revenue Growth Rate 2019-2030 (\$ Millions)
- Figure 8. Baby Pajamas and Sleepwears Sales by Region (2019, 2023 & 2030) & (\$ Millions)
- Figure 9. Product Picture of Cotton
- Figure 10. Product Picture of Linen
- Figure 11. Product Picture of Silk
- Figure 12. Product Picture of Others
- Figure 13. Global Baby Pajamas and Sleepwears Sales Market Share by Type in 2023
- Figure 14. Global Baby Pajamas and Sleepwears Revenue Market Share by Type (2019-2024)
- Figure 15. Baby Pajamas and Sleepwears Consumed in 0-12 months
- Figure 16. Global Baby Pajamas and Sleepwears Market: 0-12 months (2019-2024) & (K Units)
- Figure 17. Baby Pajamas and Sleepwears Consumed in 12-24 months
- Figure 18. Global Baby Pajamas and Sleepwears Market: 12-24 months (2019-2024) & (K Units)
- Figure 19. Baby Pajamas and Sleepwears Consumed in 2-3 years
- Figure 20. Global Baby Pajamas and Sleepwears Market: 2-3 years (2019-2024) & (K Units)
- Figure 21. Global Baby Pajamas and Sleepwears Sales Market Share by Application (2023)
- Figure 22. Global Baby Pajamas and Sleepwears Revenue Market Share by Application in 2023
- Figure 23. Baby Pajamas and Sleepwears Sales Market by Company in 2023 (K Units)
- Figure 24. Global Baby Pajamas and Sleepwears Sales Market Share by Company in 2023
- Figure 25. Baby Pajamas and Sleepwears Revenue Market by Company in 2023 (\$



### Million)

- Figure 26. Global Baby Pajamas and Sleepwears Revenue Market Share by Company in 2023
- Figure 27. Global Baby Pajamas and Sleepwears Sales Market Share by Geographic Region (2019-2024)
- Figure 28. Global Baby Pajamas and Sleepwears Revenue Market Share by Geographic Region in 2023
- Figure 29. Americas Baby Pajamas and Sleepwears Sales 2019-2024 (K Units)
- Figure 30. Americas Baby Pajamas and Sleepwears Revenue 2019-2024 (\$ Millions)
- Figure 31. APAC Baby Pajamas and Sleepwears Sales 2019-2024 (K Units)
- Figure 32. APAC Baby Pajamas and Sleepwears Revenue 2019-2024 (\$ Millions)
- Figure 33. Europe Baby Pajamas and Sleepwears Sales 2019-2024 (K Units)
- Figure 34. Europe Baby Pajamas and Sleepwears Revenue 2019-2024 (\$ Millions)
- Figure 35. Middle East & Africa Baby Pajamas and Sleepwears Sales 2019-2024 (K Units)
- Figure 36. Middle East & Africa Baby Pajamas and Sleepwears Revenue 2019-2024 (\$ Millions)
- Figure 37. Americas Baby Pajamas and Sleepwears Sales Market Share by Country in 2023
- Figure 38. Americas Baby Pajamas and Sleepwears Revenue Market Share by Country in 2023
- Figure 39. Americas Baby Pajamas and Sleepwears Sales Market Share by Type (2019-2024)
- Figure 40. Americas Baby Pajamas and Sleepwears Sales Market Share by Application (2019-2024)
- Figure 41. United States Baby Pajamas and Sleepwears Revenue Growth 2019-2024 (\$ Millions)
- Figure 42. Canada Baby Pajamas and Sleepwears Revenue Growth 2019-2024 (\$ Millions)
- Figure 43. Mexico Baby Pajamas and Sleepwears Revenue Growth 2019-2024 (\$ Millions)
- Figure 44. Brazil Baby Pajamas and Sleepwears Revenue Growth 2019-2024 (\$ Millions)
- Figure 45. APAC Baby Pajamas and Sleepwears Sales Market Share by Region in 2023
- Figure 46. APAC Baby Pajamas and Sleepwears Revenue Market Share by Regions in 2023
- Figure 47. APAC Baby Pajamas and Sleepwears Sales Market Share by Type (2019-2024)



- Figure 48. APAC Baby Pajamas and Sleepwears Sales Market Share by Application (2019-2024)
- Figure 49. China Baby Pajamas and Sleepwears Revenue Growth 2019-2024 (\$ Millions)
- Figure 50. Japan Baby Pajamas and Sleepwears Revenue Growth 2019-2024 (\$ Millions)
- Figure 51. South Korea Baby Pajamas and Sleepwears Revenue Growth 2019-2024 (\$ Millions)
- Figure 52. Southeast Asia Baby Pajamas and Sleepwears Revenue Growth 2019-2024 (\$ Millions)
- Figure 53. India Baby Pajamas and Sleepwears Revenue Growth 2019-2024 (\$ Millions)
- Figure 54. Australia Baby Pajamas and Sleepwears Revenue Growth 2019-2024 (\$ Millions)
- Figure 55. China Taiwan Baby Pajamas and Sleepwears Revenue Growth 2019-2024 (\$ Millions)
- Figure 56. Europe Baby Pajamas and Sleepwears Sales Market Share by Country in 2023
- Figure 57. Europe Baby Pajamas and Sleepwears Revenue Market Share by Country in 2023
- Figure 58. Europe Baby Pajamas and Sleepwears Sales Market Share by Type (2019-2024)
- Figure 59. Europe Baby Pajamas and Sleepwears Sales Market Share by Application (2019-2024)
- Figure 60. Germany Baby Pajamas and Sleepwears Revenue Growth 2019-2024 (\$ Millions)
- Figure 61. France Baby Pajamas and Sleepwears Revenue Growth 2019-2024 (\$ Millions)
- Figure 62. UK Baby Pajamas and Sleepwears Revenue Growth 2019-2024 (\$ Millions)
- Figure 63. Italy Baby Pajamas and Sleepwears Revenue Growth 2019-2024 (\$ Millions)
- Figure 64. Russia Baby Pajamas and Sleepwears Revenue Growth 2019-2024 (\$ Millions)
- Figure 65. Middle East & Africa Baby Pajamas and Sleepwears Sales Market Share by Country in 2023
- Figure 66. Middle East & Africa Baby Pajamas and Sleepwears Revenue Market Share by Country in 2023
- Figure 67. Middle East & Africa Baby Pajamas and Sleepwears Sales Market Share by Type (2019-2024)
- Figure 68. Middle East & Africa Baby Pajamas and Sleepwears Sales Market Share by



Application (2019-2024)

Figure 69. Egypt Baby Pajamas and Sleepwears Revenue Growth 2019-2024 (\$ Millions)

Figure 70. South Africa Baby Pajamas and Sleepwears Revenue Growth 2019-2024 (\$ Millions)

Figure 71. Israel Baby Pajamas and Sleepwears Revenue Growth 2019-2024 (\$ Millions)

Figure 72. Turkey Baby Pajamas and Sleepwears Revenue Growth 2019-2024 (\$ Millions)

Figure 73. GCC Country Baby Pajamas and Sleepwears Revenue Growth 2019-2024 (\$ Millions)

Figure 74. Manufacturing Cost Structure Analysis of Baby Pajamas and Sleepwears in 2023

Figure 75. Manufacturing Process Analysis of Baby Pajamas and Sleepwears

Figure 76. Industry Chain Structure of Baby Pajamas and Sleepwears

Figure 77. Channels of Distribution

Figure 78. Global Baby Pajamas and Sleepwears Sales Market Forecast by Region (2025-2030)

Figure 79. Global Baby Pajamas and Sleepwears Revenue Market Share Forecast by Region (2025-2030)

Figure 80. Global Baby Pajamas and Sleepwears Sales Market Share Forecast by Type (2025-2030)

Figure 81. Global Baby Pajamas and Sleepwears Revenue Market Share Forecast by Type (2025-2030)

Figure 82. Global Baby Pajamas and Sleepwears Sales Market Share Forecast by Application (2025-2030)

Figure 83. Global Baby Pajamas and Sleepwears Revenue Market Share Forecast by Application (2025-2030)



### I would like to order

Product name: Global Baby Pajamas and Sleepwears Market Growth 2024-2030

Product link: https://marketpublishers.com/r/G837188F1AA8EN.html

Price: US\$ 3,660.00 (Single User License / Electronic Delivery)

If you want to order Corporate License or Hard Copy, please, contact our Customer

Service:

info@marketpublishers.com

### **Payment**

First name: Last name:

To pay by Credit Card (Visa, MasterCard, American Express, PayPal), please, click button on product page <a href="https://marketpublishers.com/r/G837188F1AA8EN.html">https://marketpublishers.com/r/G837188F1AA8EN.html</a>

To pay by Wire Transfer, please, fill in your contact details in the form below:

Email:	
Company:	
Address:	
City:	
Zip code:	
Country:	
Tel:	
Fax:	
Your message:	
	**All fields are required
	Custumer signature

Please, note that by ordering from marketpublishers.com you are agreeing to our Terms & Conditions at <a href="https://marketpublishers.com/docs/terms.html">https://marketpublishers.com/docs/terms.html</a>

To place an order via fax simply print this form, fill in the information below and fax the completed form to +44 20 7900 3970