

Global Baby Hand & Mouth Wet Tissues Market Growth 2024-2030

https://marketpublishers.com/r/G2585D980FD8EN.html

Date: March 2024

Pages: 137

Price: US\$ 3,660.00 (Single User License)

ID: G2585D980FD8EN

Abstracts

The report requires updating with new data and is sent in 48 hours after order is placed.

According to our LPI (LP Information) latest study, the global Baby Hand & Mouth Wet Tissues market size was valued at US\$ million in 2023. With growing demand in downstream market, the Baby Hand & Mouth Wet Tissues is forecast to a readjusted size of US\$ million by 2030 with a CAGR of % during review period.

The research report highlights the growth potential of the global Baby Hand & Mouth Wet Tissues market. Baby Hand & Mouth Wet Tissues are expected to show stable growth in the future market. However, product differentiation, reducing costs, and supply chain optimization remain crucial for the widespread adoption of Baby Hand & Mouth Wet Tissues. Market players need to invest in research and development, forge strategic partnerships, and align their offerings with evolving consumer preferences to capitalize on the immense opportunities presented by the Baby Hand & Mouth Wet Tissues market.

According to World Bank statistics, the global birth rate in 2021 was about 1.7%. Although the population growth rate had slowed down, with the development of the world economy and the increase of per capita disposable income of residents, the spending power is growing. Therefore, there is still a large room for development in the baby products industry. Improving product quality and tapping the value of a single customer will become the drivers for the growth of the infant and child industry. Refinement and diversification are the core characteristics of the consumer demand. China has a large population base, and even if the population growth rate slows down, there will still be a demographic dividend. The State Council in 2022 proposes to 'Guide market players to produce safer and healthier domestic infant products'. According to



the National Bureau of Statistics, China's birth rate in 2022 was 6.77%, and the birth population was 9.56 million. According to the results of the seventh national census in 2021, the number of infants and young children aged 0-6 in China reached 140 million, of which the number of infants and young children aged 3-6 exceeded 70 million. The huge population size has brewed a market demand with huge potential, and the children's consumption market has risen rapidly. Chinese families spend a lot on childcare, with the average cost of childcare ranking second in the world. The survey data released by China Research Center for Children's Industry shows that in 80% of families in China, children's expenditures account for 30% to 50% of household expenditures, and the average annual consumption of children in families is ?17,000 to 25,500. According to data from the Yuwa Population Research, the national average cost of raising a child (the cost of raising a child to the age of 18) is ?485,218. From the perspective of specific stages, the largest proportion is the cost of raising children aged 6-14, accounting for about 45%. The cost during pregnancy, the cost of childbirth and confinement, and the cost of raising babies aged 0-2 accounted for 2.06%, 2.09% and 13.33% separately.

Key Features:

The report on Baby Hand & Mouth Wet Tissues market reflects various aspects and provide valuable insights into the industry.

Market Size and Growth: The research report provide an overview of the current size and growth of the Baby Hand & Mouth Wet Tissues market. It may include historical data, market segmentation by Type (e.g., Common Type, Sanitary Type), and regional breakdowns.

Market Drivers and Challenges: The report can identify and analyse the factors driving the growth of the Baby Hand & Mouth Wet Tissues market, such as government regulations, environmental concerns, technological advancements, and changing consumer preferences. It can also highlight the challenges faced by the industry, including infrastructure limitations, range anxiety, and high upfront costs.

Competitive Landscape: The research report provides analysis of the competitive landscape within the Baby Hand & Mouth Wet Tissues market. It includes profiles of key players, their market share, strategies, and product offerings. The report can also highlight emerging players and their potential impact on the market.

Technological Developments: The research report can delve into the latest



technological developments in the Baby Hand & Mouth Wet Tissues industry. This include advancements in Baby Hand & Mouth Wet Tissues technology, Baby Hand & Mouth Wet Tissues new investment, and other innovations that are shaping the future of Baby Hand & Mouth Wet Tissues.

Downstream Procumbent Preference: The report can shed light on customer procumbent behaviour and adoption trends in the Baby Hand & Mouth Wet Tissues market. It includes factors influencing customer ' purchasing decisions, preferences for Baby Hand & Mouth Wet Tissues product.

Government Policies and Incentives: The research report analyse the impact of government policies and incentives on the Baby Hand & Mouth Wet Tissues market. This may include an assessment of regulatory frameworks, subsidies, tax incentives, and other measures aimed at promoting Baby Hand & Mouth Wet Tissues market. The report also evaluates the effectiveness of these policies in driving market growth.

Environmental Impact and Sustainability: The research report assess the environmental impact and sustainability aspects of the Baby Hand & Mouth Wet Tissues market.

Market Forecasts and Future Outlook: Based on the analysis conducted, the research report provide market forecasts and outlook for the Baby Hand & Mouth Wet Tissues industry. This includes projections of market size, growth rates, regional trends, and predictions on technological advancements and policy developments.

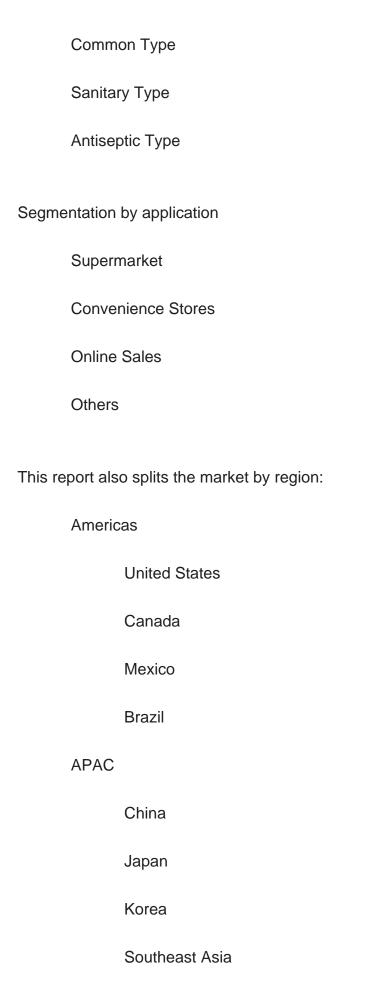
Recommendations and Opportunities: The report conclude with recommendations for industry stakeholders, policymakers, and investors. It highlights potential opportunities for market players to capitalize on emerging trends, overcome challenges, and contribute to the growth and development of the Baby Hand & Mouth Wet Tissues market.

Market Segmentation:

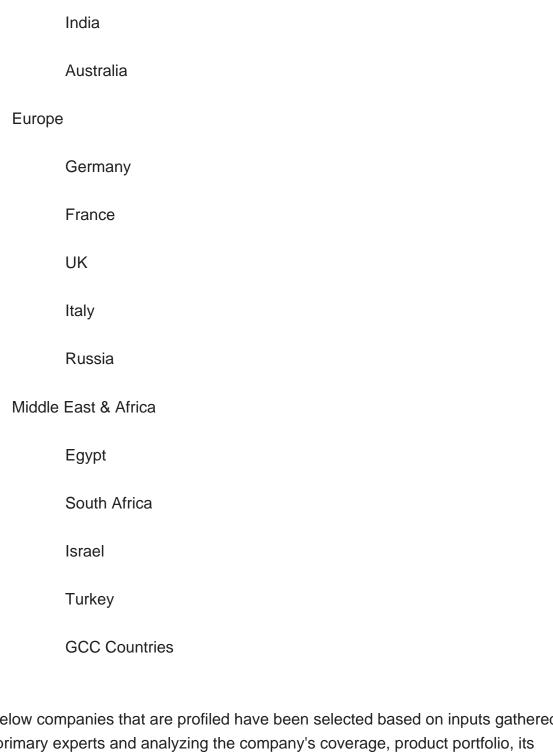
Baby Hand & Mouth Wet Tissues market is split by Type and by Application. For the period 2019-2030, the growth among segments provides accurate calculations and forecasts for consumption value by Type, and by Application in terms of volume and value.

Segmentation by type









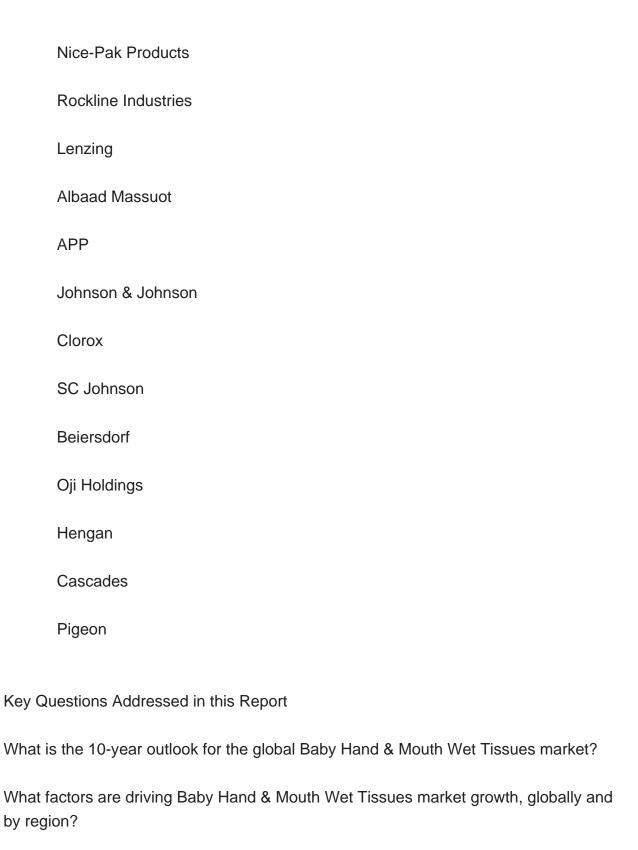
The below companies that are profiled have been selected based on inputs gathered from primary experts and analyzing the company's coverage, product portfolio, its market penetration.

Kimberly-Clark

Procter & Gamble

SCA





How do Baby Hand & Mouth Wet Tissues market opportunities vary by end market size?

Which technologies are poised for the fastest growth by market and region?



How does Baby Hand & Mouth Wet Tissues break out type, application?



Contents

1 SCOPE OF THE REPORT

- 1.1 Market Introduction
- 1.2 Years Considered
- 1.3 Research Objectives
- 1.4 Market Research Methodology
- 1.5 Research Process and Data Source
- 1.6 Economic Indicators
- 1.7 Currency Considered
- 1.8 Market Estimation Caveats

2 EXECUTIVE SUMMARY

- 2.1 World Market Overview
 - 2.1.1 Global Baby Hand & Mouth Wet Tissues Annual Sales 2019-2030
- 2.1.2 World Current & Future Analysis for Baby Hand & Mouth Wet Tissues by Geographic Region, 2019, 2023 & 2030
- 2.1.3 World Current & Future Analysis for Baby Hand & Mouth Wet Tissues by Country/Region, 2019, 2023 & 2030
- 2.2 Baby Hand & Mouth Wet Tissues Segment by Type
 - 2.2.1 Common Type
 - 2.2.2 Sanitary Type
 - 2.2.3 Antiseptic Type
- 2.3 Baby Hand & Mouth Wet Tissues Sales by Type
- 2.3.1 Global Baby Hand & Mouth Wet Tissues Sales Market Share by Type (2019-2024)
- 2.3.2 Global Baby Hand & Mouth Wet Tissues Revenue and Market Share by Type (2019-2024)
- 2.3.3 Global Baby Hand & Mouth Wet Tissues Sale Price by Type (2019-2024)
- 2.4 Baby Hand & Mouth Wet Tissues Segment by Application
 - 2.4.1 Supermarket
 - 2.4.2 Convenience Stores
 - 2.4.3 Online Sales
 - 2.4.4 Others
- 2.5 Baby Hand & Mouth Wet Tissues Sales by Application
- 2.5.1 Global Baby Hand & Mouth Wet Tissues Sale Market Share by Application (2019-2024)



- 2.5.2 Global Baby Hand & Mouth Wet Tissues Revenue and Market Share by Application (2019-2024)
- 2.5.3 Global Baby Hand & Mouth Wet Tissues Sale Price by Application (2019-2024)

3 GLOBAL BABY HAND & MOUTH WET TISSUES BY COMPANY

- 3.1 Global Baby Hand & Mouth Wet Tissues Breakdown Data by Company
- 3.1.1 Global Baby Hand & Mouth Wet Tissues Annual Sales by Company (2019-2024)
- 3.1.2 Global Baby Hand & Mouth Wet Tissues Sales Market Share by Company (2019-2024)
- 3.2 Global Baby Hand & Mouth Wet Tissues Annual Revenue by Company (2019-2024)
- 3.2.1 Global Baby Hand & Mouth Wet Tissues Revenue by Company (2019-2024)
- 3.2.2 Global Baby Hand & Mouth Wet Tissues Revenue Market Share by Company (2019-2024)
- 3.3 Global Baby Hand & Mouth Wet Tissues Sale Price by Company
- 3.4 Key Manufacturers Baby Hand & Mouth Wet Tissues Producing Area Distribution, Sales Area, Product Type
- 3.4.1 Key Manufacturers Baby Hand & Mouth Wet Tissues Product Location Distribution
- 3.4.2 Players Baby Hand & Mouth Wet Tissues Products Offered
- 3.5 Market Concentration Rate Analysis
 - 3.5.1 Competition Landscape Analysis
 - 3.5.2 Concentration Ratio (CR3, CR5 and CR10) & (2019-2024)
- 3.6 New Products and Potential Entrants
- 3.7 Mergers & Acquisitions, Expansion

4 WORLD HISTORIC REVIEW FOR BABY HAND & MOUTH WET TISSUES BY GEOGRAPHIC REGION

- 4.1 World Historic Baby Hand & Mouth Wet Tissues Market Size by Geographic Region (2019-2024)
- 4.1.1 Global Baby Hand & Mouth Wet Tissues Annual Sales by Geographic Region (2019-2024)
- 4.1.2 Global Baby Hand & Mouth Wet Tissues Annual Revenue by Geographic Region (2019-2024)
- 4.2 World Historic Baby Hand & Mouth Wet Tissues Market Size by Country/Region (2019-2024)
- 4.2.1 Global Baby Hand & Mouth Wet Tissues Annual Sales by Country/Region (2019-2024)



- 4.2.2 Global Baby Hand & Mouth Wet Tissues Annual Revenue by Country/Region (2019-2024)
- 4.3 Americas Baby Hand & Mouth Wet Tissues Sales Growth
- 4.4 APAC Baby Hand & Mouth Wet Tissues Sales Growth
- 4.5 Europe Baby Hand & Mouth Wet Tissues Sales Growth
- 4.6 Middle East & Africa Baby Hand & Mouth Wet Tissues Sales Growth

5 AMERICAS

- 5.1 Americas Baby Hand & Mouth Wet Tissues Sales by Country
 - 5.1.1 Americas Baby Hand & Mouth Wet Tissues Sales by Country (2019-2024)
- 5.1.2 Americas Baby Hand & Mouth Wet Tissues Revenue by Country (2019-2024)
- 5.2 Americas Baby Hand & Mouth Wet Tissues Sales by Type
- 5.3 Americas Baby Hand & Mouth Wet Tissues Sales by Application
- 5.4 United States
- 5.5 Canada
- 5.6 Mexico
- 5.7 Brazil

6 APAC

- 6.1 APAC Baby Hand & Mouth Wet Tissues Sales by Region
 - 6.1.1 APAC Baby Hand & Mouth Wet Tissues Sales by Region (2019-2024)
- 6.1.2 APAC Baby Hand & Mouth Wet Tissues Revenue by Region (2019-2024)
- 6.2 APAC Baby Hand & Mouth Wet Tissues Sales by Type
- 6.3 APAC Baby Hand & Mouth Wet Tissues Sales by Application
- 6.4 China
- 6.5 Japan
- 6.6 South Korea
- 6.7 Southeast Asia
- 6.8 India
- 6.9 Australia
- 6.10 China Taiwan

7 EUROPE

- 7.1 Europe Baby Hand & Mouth Wet Tissues by Country
- 7.1.1 Europe Baby Hand & Mouth Wet Tissues Sales by Country (2019-2024)
- 7.1.2 Europe Baby Hand & Mouth Wet Tissues Revenue by Country (2019-2024)



- 7.2 Europe Baby Hand & Mouth Wet Tissues Sales by Type
- 7.3 Europe Baby Hand & Mouth Wet Tissues Sales by Application
- 7.4 Germany
- 7.5 France
- 7.6 UK
- 7.7 Italy
- 7.8 Russia

8 MIDDLE EAST & AFRICA

- 8.1 Middle East & Africa Baby Hand & Mouth Wet Tissues by Country
- 8.1.1 Middle East & Africa Baby Hand & Mouth Wet Tissues Sales by Country (2019-2024)
- 8.1.2 Middle East & Africa Baby Hand & Mouth Wet Tissues Revenue by Country (2019-2024)
- 8.2 Middle East & Africa Baby Hand & Mouth Wet Tissues Sales by Type
- 8.3 Middle East & Africa Baby Hand & Mouth Wet Tissues Sales by Application
- 8.4 Egypt
- 8.5 South Africa
- 8.6 Israel
- 8.7 Turkey
- 8.8 GCC Countries

9 MARKET DRIVERS, CHALLENGES AND TRENDS

- 9.1 Market Drivers & Growth Opportunities
- 9.2 Market Challenges & Risks
- 9.3 Industry Trends

10 MANUFACTURING COST STRUCTURE ANALYSIS

- 10.1 Raw Material and Suppliers
- 10.2 Manufacturing Cost Structure Analysis of Baby Hand & Mouth Wet Tissues
- 10.3 Manufacturing Process Analysis of Baby Hand & Mouth Wet Tissues
- 10.4 Industry Chain Structure of Baby Hand & Mouth Wet Tissues

11 MARKETING, DISTRIBUTORS AND CUSTOMER

11.1 Sales Channel



- 11.1.1 Direct Channels
- 11.1.2 Indirect Channels
- 11.2 Baby Hand & Mouth Wet Tissues Distributors
- 11.3 Baby Hand & Mouth Wet Tissues Customer

12 WORLD FORECAST REVIEW FOR BABY HAND & MOUTH WET TISSUES BY GEOGRAPHIC REGION

- 12.1 Global Baby Hand & Mouth Wet Tissues Market Size Forecast by Region
 - 12.1.1 Global Baby Hand & Mouth Wet Tissues Forecast by Region (2025-2030)
- 12.1.2 Global Baby Hand & Mouth Wet Tissues Annual Revenue Forecast by Region (2025-2030)
- 12.2 Americas Forecast by Country
- 12.3 APAC Forecast by Region
- 12.4 Europe Forecast by Country
- 12.5 Middle East & Africa Forecast by Country
- 12.6 Global Baby Hand & Mouth Wet Tissues Forecast by Type
- 12.7 Global Baby Hand & Mouth Wet Tissues Forecast by Application

13 KEY PLAYERS ANALYSIS

- 13.1 Kimberly-Clark
 - 13.1.1 Kimberly-Clark Company Information
- 13.1.2 Kimberly-Clark Baby Hand & Mouth Wet Tissues Product Portfolios and Specifications
- 13.1.3 Kimberly-Clark Baby Hand & Mouth Wet Tissues Sales, Revenue, Price and Gross Margin (2019-2024)
 - 13.1.4 Kimberly-Clark Main Business Overview
 - 13.1.5 Kimberly-Clark Latest Developments
- 13.2 Procter & Gamble
 - 13.2.1 Procter & Gamble Company Information
- 13.2.2 Procter & Gamble Baby Hand & Mouth Wet Tissues Product Portfolios and Specifications
- 13.2.3 Procter & Gamble Baby Hand & Mouth Wet Tissues Sales, Revenue, Price and Gross Margin (2019-2024)
 - 13.2.4 Procter & Gamble Main Business Overview
 - 13.2.5 Procter & Gamble Latest Developments
- 13.3 SCA
 - 13.3.1 SCA Company Information



- 13.3.2 SCA Baby Hand & Mouth Wet Tissues Product Portfolios and Specifications
- 13.3.3 SCA Baby Hand & Mouth Wet Tissues Sales, Revenue, Price and Gross Margin (2019-2024)
 - 13.3.4 SCA Main Business Overview
 - 13.3.5 SCA Latest Developments
- 13.4 Nice-Pak Products
 - 13.4.1 Nice-Pak Products Company Information
- 13.4.2 Nice-Pak Products Baby Hand & Mouth Wet Tissues Product Portfolios and Specifications
- 13.4.3 Nice-Pak Products Baby Hand & Mouth Wet Tissues Sales, Revenue, Price and Gross Margin (2019-2024)
 - 13.4.4 Nice-Pak Products Main Business Overview
 - 13.4.5 Nice-Pak Products Latest Developments
- 13.5 Rockline Industries
 - 13.5.1 Rockline Industries Company Information
- 13.5.2 Rockline Industries Baby Hand & Mouth Wet Tissues Product Portfolios and Specifications
- 13.5.3 Rockline Industries Baby Hand & Mouth Wet Tissues Sales, Revenue, Price and Gross Margin (2019-2024)
 - 13.5.4 Rockline Industries Main Business Overview
 - 13.5.5 Rockline Industries Latest Developments
- 13.6 Lenzing
 - 13.6.1 Lenzing Company Information
- 13.6.2 Lenzing Baby Hand & Mouth Wet Tissues Product Portfolios and Specifications
- 13.6.3 Lenzing Baby Hand & Mouth Wet Tissues Sales, Revenue, Price and Gross Margin (2019-2024)
 - 13.6.4 Lenzing Main Business Overview
 - 13.6.5 Lenzing Latest Developments
- 13.7 Albaad Massuot
 - 13.7.1 Albaad Massuot Company Information
- 13.7.2 Albaad Massuot Baby Hand & Mouth Wet Tissues Product Portfolios and Specifications
- 13.7.3 Albaad Massuot Baby Hand & Mouth Wet Tissues Sales, Revenue, Price and Gross Margin (2019-2024)
 - 13.7.4 Albaad Massuot Main Business Overview
 - 13.7.5 Albaad Massuot Latest Developments
- 13.8 APP
 - 13.8.1 APP Company Information
 - 13.8.2 APP Baby Hand & Mouth Wet Tissues Product Portfolios and Specifications



- 13.8.3 APP Baby Hand & Mouth Wet Tissues Sales, Revenue, Price and Gross Margin (2019-2024)
 - 13.8.4 APP Main Business Overview
 - 13.8.5 APP Latest Developments
- 13.9 Johnson & Johnson
 - 13.9.1 Johnson & Johnson Company Information
- 13.9.2 Johnson & Johnson Baby Hand & Mouth Wet Tissues Product Portfolios and Specifications
- 13.9.3 Johnson & Johnson Baby Hand & Mouth Wet Tissues Sales, Revenue, Price and Gross Margin (2019-2024)
 - 13.9.4 Johnson & Johnson Main Business Overview
 - 13.9.5 Johnson & Johnson Latest Developments
- 13.10 Clorox
 - 13.10.1 Clorox Company Information
 - 13.10.2 Clorox Baby Hand & Mouth Wet Tissues Product Portfolios and Specifications
- 13.10.3 Clorox Baby Hand & Mouth Wet Tissues Sales, Revenue, Price and Gross Margin (2019-2024)
 - 13.10.4 Clorox Main Business Overview
 - 13.10.5 Clorox Latest Developments
- 13.11 SC Johnson
- 13.11.1 SC Johnson Company Information
- 13.11.2 SC Johnson Baby Hand & Mouth Wet Tissues Product Portfolios and Specifications
- 13.11.3 SC Johnson Baby Hand & Mouth Wet Tissues Sales, Revenue, Price and Gross Margin (2019-2024)
 - 13.11.4 SC Johnson Main Business Overview
 - 13.11.5 SC Johnson Latest Developments
- 13.12 Beiersdorf
 - 13.12.1 Beiersdorf Company Information
- 13.12.2 Beiersdorf Baby Hand & Mouth Wet Tissues Product Portfolios and Specifications
- 13.12.3 Beiersdorf Baby Hand & Mouth Wet Tissues Sales, Revenue, Price and Gross Margin (2019-2024)
 - 13.12.4 Beiersdorf Main Business Overview
 - 13.12.5 Beiersdorf Latest Developments
- 13.13 Oji Holdings
 - 13.13.1 Oji Holdings Company Information
- 13.13.2 Oji Holdings Baby Hand & Mouth Wet Tissues Product Portfolios and Specifications



- 13.13.3 Oji Holdings Baby Hand & Mouth Wet Tissues Sales, Revenue, Price and Gross Margin (2019-2024)
 - 13.13.4 Oji Holdings Main Business Overview
 - 13.13.5 Oji Holdings Latest Developments
- 13.14 Hengan
 - 13.14.1 Hengan Company Information
- 13.14.2 Hengan Baby Hand & Mouth Wet Tissues Product Portfolios and Specifications
- 13.14.3 Hengan Baby Hand & Mouth Wet Tissues Sales, Revenue, Price and Gross Margin (2019-2024)
 - 13.14.4 Hengan Main Business Overview
 - 13.14.5 Hengan Latest Developments
- 13.15 Cascades
 - 13.15.1 Cascades Company Information
- 13.15.2 Cascades Baby Hand & Mouth Wet Tissues Product Portfolios and Specifications
- 13.15.3 Cascades Baby Hand & Mouth Wet Tissues Sales, Revenue, Price and Gross Margin (2019-2024)
 - 13.15.4 Cascades Main Business Overview
 - 13.15.5 Cascades Latest Developments
- 13.16 Pigeon
 - 13.16.1 Pigeon Company Information
 - 13.16.2 Pigeon Baby Hand & Mouth Wet Tissues Product Portfolios and Specifications
- 13.16.3 Pigeon Baby Hand & Mouth Wet Tissues Sales, Revenue, Price and Gross Margin (2019-2024)
 - 13.16.4 Pigeon Main Business Overview
 - 13.16.5 Pigeon Latest Developments

14 RESEARCH FINDINGS AND CONCLUSION



List Of Tables

LIST OF TABLES

Table 1. Baby Hand & Mouth Wet Tissues Annual Sales CAGR by Geographic Region (2019, 2023 & 2030) & (\$ millions)

Table 2. Baby Hand & Mouth Wet Tissues Annual Sales CAGR by Country/Region (2019, 2023 & 2030) & (\$ millions)

Table 3. Major Players of Common Type

Table 4. Major Players of Sanitary Type

Table 5. Major Players of Antiseptic Type

Table 6. Global Baby Hand & Mouth Wet Tissues Sales by Type (2019-2024) & (Kiloton)

Table 7. Global Baby Hand & Mouth Wet Tissues Sales Market Share by Type (2019-2024)

Table 8. Global Baby Hand & Mouth Wet Tissues Revenue by Type (2019-2024) & (\$ million)

Table 9. Global Baby Hand & Mouth Wet Tissues Revenue Market Share by Type (2019-2024)

Table 10. Global Baby Hand & Mouth Wet Tissues Sale Price by Type (2019-2024) & (US\$/Ton)

Table 11. Global Baby Hand & Mouth Wet Tissues Sales by Application (2019-2024) & (Kiloton)

Table 12. Global Baby Hand & Mouth Wet Tissues Sales Market Share by Application (2019-2024)

Table 13. Global Baby Hand & Mouth Wet Tissues Revenue by Application (2019-2024)

Table 14. Global Baby Hand & Mouth Wet Tissues Revenue Market Share by Application (2019-2024)

Table 15. Global Baby Hand & Mouth Wet Tissues Sale Price by Application (2019-2024) & (US\$/Ton)

Table 16. Global Baby Hand & Mouth Wet Tissues Sales by Company (2019-2024) & (Kiloton)

Table 17. Global Baby Hand & Mouth Wet Tissues Sales Market Share by Company (2019-2024)

Table 18. Global Baby Hand & Mouth Wet Tissues Revenue by Company (2019-2024) (\$ Millions)

Table 19. Global Baby Hand & Mouth Wet Tissues Revenue Market Share by Company (2019-2024)

Table 20. Global Baby Hand & Mouth Wet Tissues Sale Price by Company (2019-2024)



& (US\$/Ton)

Table 21. Key Manufacturers Baby Hand & Mouth Wet Tissues Producing Area Distribution and Sales Area

Table 22. Players Baby Hand & Mouth Wet Tissues Products Offered

Table 23. Baby Hand & Mouth Wet Tissues Concentration Ratio (CR3, CR5 and CR10) & (2019-2024)

Table 24. New Products and Potential Entrants

Table 25. Mergers & Acquisitions, Expansion

Table 26. Global Baby Hand & Mouth Wet Tissues Sales by Geographic Region (2019-2024) & (Kiloton)

Table 27. Global Baby Hand & Mouth Wet Tissues Sales Market Share Geographic Region (2019-2024)

Table 28. Global Baby Hand & Mouth Wet Tissues Revenue by Geographic Region (2019-2024) & (\$ millions)

Table 29. Global Baby Hand & Mouth Wet Tissues Revenue Market Share by Geographic Region (2019-2024)

Table 30. Global Baby Hand & Mouth Wet Tissues Sales by Country/Region (2019-2024) & (Kiloton)

Table 31. Global Baby Hand & Mouth Wet Tissues Sales Market Share by Country/Region (2019-2024)

Table 32. Global Baby Hand & Mouth Wet Tissues Revenue by Country/Region (2019-2024) & (\$ millions)

Table 33. Global Baby Hand & Mouth Wet Tissues Revenue Market Share by Country/Region (2019-2024)

Table 34. Americas Baby Hand & Mouth Wet Tissues Sales by Country (2019-2024) & (Kiloton)

Table 35. Americas Baby Hand & Mouth Wet Tissues Sales Market Share by Country (2019-2024)

Table 36. Americas Baby Hand & Mouth Wet Tissues Revenue by Country (2019-2024) & (\$ Millions)

Table 37. Americas Baby Hand & Mouth Wet Tissues Revenue Market Share by Country (2019-2024)

Table 38. Americas Baby Hand & Mouth Wet Tissues Sales by Type (2019-2024) & (Kiloton)

Table 39. Americas Baby Hand & Mouth Wet Tissues Sales by Application (2019-2024) & (Kiloton)

Table 40. APAC Baby Hand & Mouth Wet Tissues Sales by Region (2019-2024) & (Kiloton)

Table 41. APAC Baby Hand & Mouth Wet Tissues Sales Market Share by Region



(2019-2024)

Table 42. APAC Baby Hand & Mouth Wet Tissues Revenue by Region (2019-2024) & (\$ Millions)

Table 43. APAC Baby Hand & Mouth Wet Tissues Revenue Market Share by Region (2019-2024)

Table 44. APAC Baby Hand & Mouth Wet Tissues Sales by Type (2019-2024) & (Kiloton)

Table 45. APAC Baby Hand & Mouth Wet Tissues Sales by Application (2019-2024) & (Kiloton)

Table 46. Europe Baby Hand & Mouth Wet Tissues Sales by Country (2019-2024) & (Kiloton)

Table 47. Europe Baby Hand & Mouth Wet Tissues Sales Market Share by Country (2019-2024)

Table 48. Europe Baby Hand & Mouth Wet Tissues Revenue by Country (2019-2024) & (\$ Millions)

Table 49. Europe Baby Hand & Mouth Wet Tissues Revenue Market Share by Country (2019-2024)

Table 50. Europe Baby Hand & Mouth Wet Tissues Sales by Type (2019-2024) & (Kiloton)

Table 51. Europe Baby Hand & Mouth Wet Tissues Sales by Application (2019-2024) & (Kiloton)

Table 52. Middle East & Africa Baby Hand & Mouth Wet Tissues Sales by Country (2019-2024) & (Kiloton)

Table 53. Middle East & Africa Baby Hand & Mouth Wet Tissues Sales Market Share by Country (2019-2024)

Table 54. Middle East & Africa Baby Hand & Mouth Wet Tissues Revenue by Country (2019-2024) & (\$ Millions)

Table 55. Middle East & Africa Baby Hand & Mouth Wet Tissues Revenue Market Share by Country (2019-2024)

Table 56. Middle East & Africa Baby Hand & Mouth Wet Tissues Sales by Type (2019-2024) & (Kiloton)

Table 57. Middle East & Africa Baby Hand & Mouth Wet Tissues Sales by Application (2019-2024) & (Kiloton)

Table 58. Key Market Drivers & Growth Opportunities of Baby Hand & Mouth Wet Tissues

Table 59. Key Market Challenges & Risks of Baby Hand & Mouth Wet Tissues

Table 60. Key Industry Trends of Baby Hand & Mouth Wet Tissues

Table 61. Baby Hand & Mouth Wet Tissues Raw Material

Table 62. Key Suppliers of Raw Materials



- Table 63. Baby Hand & Mouth Wet Tissues Distributors List
- Table 64. Baby Hand & Mouth Wet Tissues Customer List
- Table 65. Global Baby Hand & Mouth Wet Tissues Sales Forecast by Region (2025-2030) & (Kiloton)
- Table 66. Global Baby Hand & Mouth Wet Tissues Revenue Forecast by Region (2025-2030) & (\$ millions)
- Table 67. Americas Baby Hand & Mouth Wet Tissues Sales Forecast by Country (2025-2030) & (Kiloton)
- Table 68. Americas Baby Hand & Mouth Wet Tissues Revenue Forecast by Country (2025-2030) & (\$ millions)
- Table 69. APAC Baby Hand & Mouth Wet Tissues Sales Forecast by Region (2025-2030) & (Kiloton)
- Table 70. APAC Baby Hand & Mouth Wet Tissues Revenue Forecast by Region (2025-2030) & (\$ millions)
- Table 71. Europe Baby Hand & Mouth Wet Tissues Sales Forecast by Country (2025-2030) & (Kiloton)
- Table 72. Europe Baby Hand & Mouth Wet Tissues Revenue Forecast by Country (2025-2030) & (\$ millions)
- Table 73. Middle East & Africa Baby Hand & Mouth Wet Tissues Sales Forecast by Country (2025-2030) & (Kiloton)
- Table 74. Middle East & Africa Baby Hand & Mouth Wet Tissues Revenue Forecast by Country (2025-2030) & (\$ millions)
- Table 75. Global Baby Hand & Mouth Wet Tissues Sales Forecast by Type (2025-2030) & (Kiloton)
- Table 76. Global Baby Hand & Mouth Wet Tissues Revenue Forecast by Type (2025-2030) & (\$ Millions)
- Table 77. Global Baby Hand & Mouth Wet Tissues Sales Forecast by Application (2025-2030) & (Kiloton)
- Table 78. Global Baby Hand & Mouth Wet Tissues Revenue Forecast by Application (2025-2030) & (\$ Millions)
- Table 79. Kimberly-Clark Basic Information, Baby Hand & Mouth Wet Tissues Manufacturing Base, Sales Area and Its Competitors
- Table 80. Kimberly-Clark Baby Hand & Mouth Wet Tissues Product Portfolios and Specifications
- Table 81. Kimberly-Clark Baby Hand & Mouth Wet Tissues Sales (Kiloton), Revenue (\$ Million), Price (US\$/Ton) and Gross Margin (2019-2024)
- Table 82. Kimberly-Clark Main Business
- Table 83. Kimberly-Clark Latest Developments
- Table 84. Procter & Gamble Basic Information, Baby Hand & Mouth Wet Tissues



Manufacturing Base, Sales Area and Its Competitors

Table 85. Procter & Gamble Baby Hand & Mouth Wet Tissues Product Portfolios and Specifications

Table 86. Procter & Gamble Baby Hand & Mouth Wet Tissues Sales (Kiloton), Revenue (\$ Million), Price (US\$/Ton) and Gross Margin (2019-2024)

Table 87. Procter & Gamble Main Business

Table 88. Procter & Gamble Latest Developments

Table 89. SCA Basic Information, Baby Hand & Mouth Wet Tissues Manufacturing

Base, Sales Area and Its Competitors

Table 90. SCA Baby Hand & Mouth Wet Tissues Product Portfolios and Specifications

Table 91. SCA Baby Hand & Mouth Wet Tissues Sales (Kiloton), Revenue (\$ Million),

Price (US\$/Ton) and Gross Margin (2019-2024)

Table 92. SCA Main Business

Table 93. SCA Latest Developments

Table 94. Nice-Pak Products Basic Information, Baby Hand & Mouth Wet Tissues

Manufacturing Base, Sales Area and Its Competitors

Table 95. Nice-Pak Products Baby Hand & Mouth Wet Tissues Product Portfolios and Specifications

Table 96. Nice-Pak Products Baby Hand & Mouth Wet Tissues Sales (Kiloton),

Revenue (\$ Million), Price (US\$/Ton) and Gross Margin (2019-2024)

Table 97. Nice-Pak Products Main Business

Table 98. Nice-Pak Products Latest Developments

Table 99. Rockline Industries Basic Information, Baby Hand & Mouth Wet Tissues

Manufacturing Base, Sales Area and Its Competitors

Table 100. Rockline Industries Baby Hand & Mouth Wet Tissues Product Portfolios and Specifications

Table 101. Rockline Industries Baby Hand & Mouth Wet Tissues Sales (Kiloton),

Revenue (\$ Million), Price (US\$/Ton) and Gross Margin (2019-2024)

Table 102. Rockline Industries Main Business

Table 103. Rockline Industries Latest Developments

Table 104. Lenzing Basic Information, Baby Hand & Mouth Wet Tissues Manufacturing

Base, Sales Area and Its Competitors

Table 105. Lenzing Baby Hand & Mouth Wet Tissues Product Portfolios and Specifications

Table 106. Lenzing Baby Hand & Mouth Wet Tissues Sales (Kiloton), Revenue (\$

Million), Price (US\$/Ton) and Gross Margin (2019-2024)

Table 107. Lenzing Main Business

Table 108. Lenzing Latest Developments

Table 109. Albaad Massuot Basic Information, Baby Hand & Mouth Wet Tissues



Manufacturing Base, Sales Area and Its Competitors

Table 110. Albaad Massuot Baby Hand & Mouth Wet Tissues Product Portfolios and Specifications

Table 111. Albaad Massuot Baby Hand & Mouth Wet Tissues Sales (Kiloton), Revenue (\$ Million), Price (US\$/Ton) and Gross Margin (2019-2024)

Table 112. Albaad Massuot Main Business

Table 113. Albaad Massuot Latest Developments

Table 114. APP Basic Information, Baby Hand & Mouth Wet Tissues Manufacturing

Base, Sales Area and Its Competitors

Table 115. APP Baby Hand & Mouth Wet Tissues Product Portfolios and Specifications

Table 116. APP Baby Hand & Mouth Wet Tissues Sales (Kiloton), Revenue (\$ Million),

Price (US\$/Ton) and Gross Margin (2019-2024)

Table 117. APP Main Business

Table 118. APP Latest Developments

Table 119. Johnson & Johnson Basic Information, Baby Hand & Mouth Wet Tissues Manufacturing Base, Sales Area and Its Competitors

Table 120. Johnson & Johnson Baby Hand & Mouth Wet Tissues Product Portfolios and Specifications

Table 121. Johnson & Johnson Baby Hand & Mouth Wet Tissues Sales (Kiloton),

Revenue (\$ Million), Price (US\$/Ton) and Gross Margin (2019-2024)

Table 122. Johnson & Johnson Main Business

Table 123. Johnson & Johnson Latest Developments

Table 124. Clorox Basic Information, Baby Hand & Mouth Wet Tissues Manufacturing

Base, Sales Area and Its Competitors

Table 125. Clorox Baby Hand & Mouth Wet Tissues Product Portfolios and Specifications

Table 126. Clorox Baby Hand & Mouth Wet Tissues Sales (Kiloton), Revenue (\$

Million), Price (US\$/Ton) and Gross Margin (2019-2024)

Table 127. Clorox Main Business

Table 128. Clorox Latest Developments

Table 129. SC Johnson Basic Information, Baby Hand & Mouth Wet Tissues

Manufacturing Base, Sales Area and Its Competitors

Table 130. SC Johnson Baby Hand & Mouth Wet Tissues Product Portfolios and Specifications

Table 131. SC Johnson Baby Hand & Mouth Wet Tissues Sales (Kiloton), Revenue (\$

Million), Price (US\$/Ton) and Gross Margin (2019-2024)

Table 132. SC Johnson Main Business

Table 133. SC Johnson Latest Developments

Table 134. Beiersdorf Basic Information, Baby Hand & Mouth Wet Tissues



Manufacturing Base, Sales Area and Its Competitors

Table 135. Beiersdorf Baby Hand & Mouth Wet Tissues Product Portfolios and Specifications

Table 136. Beiersdorf Baby Hand & Mouth Wet Tissues Sales (Kiloton), Revenue (\$ Million), Price (US\$/Ton) and Gross Margin (2019-2024)

Table 137. Beiersdorf Main Business

Table 138. Beiersdorf Latest Developments

Table 139. Oji Holdings Basic Information, Baby Hand & Mouth Wet Tissues

Manufacturing Base, Sales Area and Its Competitors

Table 140. Oji Holdings Baby Hand & Mouth Wet Tissues Product Portfolios and Specifications

Table 141. Oji Holdings Baby Hand & Mouth Wet Tissues Sales (Kiloton), Revenue (\$ Million), Price (US\$/Ton) and Gross Margin (2019-2024)

Table 142. Oji Holdings Main Business

Table 143. Oji Holdings Latest Developments

Table 144. Hengan Basic Information, Baby Hand & Mouth Wet Tissues Manufacturing Base, Sales Area and Its Competitors

Table 145. Hengan Baby Hand & Mouth Wet Tissues Product Portfolios and Specifications

Table 146. Hengan Baby Hand & Mouth Wet Tissues Sales (Kiloton), Revenue (\$ Million), Price (US\$/Ton) and Gross Margin (2019-2024)

Table 147. Hengan Main Business

Table 148. Hengan Latest Developments

Table 149. Cascades Basic Information, Baby Hand & Mouth Wet Tissues

Manufacturing Base, Sales Area and Its Competitors

Table 150. Cascades Baby Hand & Mouth Wet Tissues Product Portfolios and Specifications

Table 151. Cascades Baby Hand & Mouth Wet Tissues Sales (Kiloton), Revenue (\$ Million), Price (US\$/Ton) and Gross Margin (2019-2024)

Table 152. Cascades Main Business

Table 153. Cascades Latest Developments

Table 154. Pigeon Basic Information, Baby Hand & Mouth Wet Tissues Manufacturing Base, Sales Area and Its Competitors

Table 155. Pigeon Baby Hand & Mouth Wet Tissues Product Portfolios and Specifications

Table 156. Pigeon Baby Hand & Mouth Wet Tissues Sales (Kiloton), Revenue (\$ Million), Price (US\$/Ton) and Gross Margin (2019-2024)

Table 157. Pigeon Main Business

Table 158. Pigeon Latest Developments







List Of Figures

LIST OF FIGURES

- Figure 1. Picture of Baby Hand & Mouth Wet Tissues
- Figure 2. Baby Hand & Mouth Wet Tissues Report Years Considered
- Figure 3. Research Objectives
- Figure 4. Research Methodology
- Figure 5. Research Process and Data Source
- Figure 6. Global Baby Hand & Mouth Wet Tissues Sales Growth Rate 2019-2030 (Kiloton)
- Figure 7. Global Baby Hand & Mouth Wet Tissues Revenue Growth Rate 2019-2030 (\$ Millions)
- Figure 8. Baby Hand & Mouth Wet Tissues Sales by Region (2019, 2023 & 2030) & (\$ Millions)
- Figure 9. Product Picture of Common Type
- Figure 10. Product Picture of Sanitary Type
- Figure 11. Product Picture of Antiseptic Type
- Figure 12. Global Baby Hand & Mouth Wet Tissues Sales Market Share by Type in 2023
- Figure 13. Global Baby Hand & Mouth Wet Tissues Revenue Market Share by Type (2019-2024)
- Figure 14. Baby Hand & Mouth Wet Tissues Consumed in Supermarket
- Figure 15. Global Baby Hand & Mouth Wet Tissues Market: Supermarket (2019-2024) & (Kiloton)
- Figure 16. Baby Hand & Mouth Wet Tissues Consumed in Convenience Stores
- Figure 17. Global Baby Hand & Mouth Wet Tissues Market: Convenience Stores (2019-2024) & (Kiloton)
- Figure 18. Baby Hand & Mouth Wet Tissues Consumed in Online Sales
- Figure 19. Global Baby Hand & Mouth Wet Tissues Market: Online Sales (2019-2024) & (Kiloton)
- Figure 20. Baby Hand & Mouth Wet Tissues Consumed in Others
- Figure 21. Global Baby Hand & Mouth Wet Tissues Market: Others (2019-2024) & (Kiloton)
- Figure 22. Global Baby Hand & Mouth Wet Tissues Sales Market Share by Application (2023)
- Figure 23. Global Baby Hand & Mouth Wet Tissues Revenue Market Share by Application in 2023
- Figure 24. Baby Hand & Mouth Wet Tissues Sales Market by Company in 2023



(Kiloton)

Figure 25. Global Baby Hand & Mouth Wet Tissues Sales Market Share by Company in 2023

Figure 26. Baby Hand & Mouth Wet Tissues Revenue Market by Company in 2023 (\$ Million)

Figure 27. Global Baby Hand & Mouth Wet Tissues Revenue Market Share by Company in 2023

Figure 28. Global Baby Hand & Mouth Wet Tissues Sales Market Share by Geographic Region (2019-2024)

Figure 29. Global Baby Hand & Mouth Wet Tissues Revenue Market Share by Geographic Region in 2023

Figure 30. Americas Baby Hand & Mouth Wet Tissues Sales 2019-2024 (Kiloton)

Figure 31. Americas Baby Hand & Mouth Wet Tissues Revenue 2019-2024 (\$ Millions)

Figure 32. APAC Baby Hand & Mouth Wet Tissues Sales 2019-2024 (Kiloton)

Figure 33. APAC Baby Hand & Mouth Wet Tissues Revenue 2019-2024 (\$ Millions)

Figure 34. Europe Baby Hand & Mouth Wet Tissues Sales 2019-2024 (Kiloton)

Figure 35. Europe Baby Hand & Mouth Wet Tissues Revenue 2019-2024 (\$ Millions)

Figure 36. Middle East & Africa Baby Hand & Mouth Wet Tissues Sales 2019-2024 (Kiloton)

Figure 37. Middle East & Africa Baby Hand & Mouth Wet Tissues Revenue 2019-2024 (\$ Millions)

Figure 38. Americas Baby Hand & Mouth Wet Tissues Sales Market Share by Country in 2023

Figure 39. Americas Baby Hand & Mouth Wet Tissues Revenue Market Share by Country in 2023

Figure 40. Americas Baby Hand & Mouth Wet Tissues Sales Market Share by Type (2019-2024)

Figure 41. Americas Baby Hand & Mouth Wet Tissues Sales Market Share by Application (2019-2024)

Figure 42. United States Baby Hand & Mouth Wet Tissues Revenue Growth 2019-2024 (\$ Millions)

Figure 43. Canada Baby Hand & Mouth Wet Tissues Revenue Growth 2019-2024 (\$ Millions)

Figure 44. Mexico Baby Hand & Mouth Wet Tissues Revenue Growth 2019-2024 (\$ Millions)

Figure 45. Brazil Baby Hand & Mouth Wet Tissues Revenue Growth 2019-2024 (\$ Millions)

Figure 46. APAC Baby Hand & Mouth Wet Tissues Sales Market Share by Region in 2023



- Figure 47. APAC Baby Hand & Mouth Wet Tissues Revenue Market Share by Regions in 2023
- Figure 48. APAC Baby Hand & Mouth Wet Tissues Sales Market Share by Type (2019-2024)
- Figure 49. APAC Baby Hand & Mouth Wet Tissues Sales Market Share by Application (2019-2024)
- Figure 50. China Baby Hand & Mouth Wet Tissues Revenue Growth 2019-2024 (\$ Millions)
- Figure 51. Japan Baby Hand & Mouth Wet Tissues Revenue Growth 2019-2024 (\$ Millions)
- Figure 52. South Korea Baby Hand & Mouth Wet Tissues Revenue Growth 2019-2024 (\$ Millions)
- Figure 53. Southeast Asia Baby Hand & Mouth Wet Tissues Revenue Growth 2019-2024 (\$ Millions)
- Figure 54. India Baby Hand & Mouth Wet Tissues Revenue Growth 2019-2024 (\$ Millions)
- Figure 55. Australia Baby Hand & Mouth Wet Tissues Revenue Growth 2019-2024 (\$ Millions)
- Figure 56. China Taiwan Baby Hand & Mouth Wet Tissues Revenue Growth 2019-2024 (\$ Millions)
- Figure 57. Europe Baby Hand & Mouth Wet Tissues Sales Market Share by Country in 2023
- Figure 58. Europe Baby Hand & Mouth Wet Tissues Revenue Market Share by Country in 2023
- Figure 59. Europe Baby Hand & Mouth Wet Tissues Sales Market Share by Type (2019-2024)
- Figure 60. Europe Baby Hand & Mouth Wet Tissues Sales Market Share by Application (2019-2024)
- Figure 61. Germany Baby Hand & Mouth Wet Tissues Revenue Growth 2019-2024 (\$ Millions)
- Figure 62. France Baby Hand & Mouth Wet Tissues Revenue Growth 2019-2024 (\$ Millions)
- Figure 63. UK Baby Hand & Mouth Wet Tissues Revenue Growth 2019-2024 (\$ Millions)
- Figure 64. Italy Baby Hand & Mouth Wet Tissues Revenue Growth 2019-2024 (\$ Millions)
- Figure 65. Russia Baby Hand & Mouth Wet Tissues Revenue Growth 2019-2024 (\$ Millions)
- Figure 66. Middle East & Africa Baby Hand & Mouth Wet Tissues Sales Market Share



by Country in 2023

Figure 67. Middle East & Africa Baby Hand & Mouth Wet Tissues Revenue Market Share by Country in 2023

Figure 68. Middle East & Africa Baby Hand & Mouth Wet Tissues Sales Market Share by Type (2019-2024)

Figure 69. Middle East & Africa Baby Hand & Mouth Wet Tissues Sales Market Share by Application (2019-2024)

Figure 70. Egypt Baby Hand & Mouth Wet Tissues Revenue Growth 2019-2024 (\$ Millions)

Figure 71. South Africa Baby Hand & Mouth Wet Tissues Revenue Growth 2019-2024 (\$ Millions)

Figure 72. Israel Baby Hand & Mouth Wet Tissues Revenue Growth 2019-2024 (\$ Millions)

Figure 73. Turkey Baby Hand & Mouth Wet Tissues Revenue Growth 2019-2024 (\$ Millions)

Figure 74. GCC Country Baby Hand & Mouth Wet Tissues Revenue Growth 2019-2024 (\$ Millions)

Figure 75. Manufacturing Cost Structure Analysis of Baby Hand & Mouth Wet Tissues in 2023

Figure 76. Manufacturing Process Analysis of Baby Hand & Mouth Wet Tissues

Figure 77. Industry Chain Structure of Baby Hand & Mouth Wet Tissues

Figure 78. Channels of Distribution

Figure 79. Global Baby Hand & Mouth Wet Tissues Sales Market Forecast by Region (2025-2030)

Figure 80. Global Baby Hand & Mouth Wet Tissues Revenue Market Share Forecast by Region (2025-2030)

Figure 81. Global Baby Hand & Mouth Wet Tissues Sales Market Share Forecast by Type (2025-2030)

Figure 82. Global Baby Hand & Mouth Wet Tissues Revenue Market Share Forecast by Type (2025-2030)

Figure 83. Global Baby Hand & Mouth Wet Tissues Sales Market Share Forecast by Application (2025-2030)

Figure 84. Global Baby Hand & Mouth Wet Tissues Revenue Market Share Forecast by Application (2025-2030)



I would like to order

Product name: Global Baby Hand & Mouth Wet Tissues Market Growth 2024-2030

Product link: https://marketpublishers.com/r/G2585D980FD8EN.html

Price: US\$ 3,660.00 (Single User License / Electronic Delivery)

If you want to order Corporate License or Hard Copy, please, contact our Customer

Service:

info@marketpublishers.com

Payment

To pay by Credit Card (Visa, MasterCard, American Express, PayPal), please, click button on product page https://marketpublishers.com/r/G2585D980FD8EN.html

To pay by Wire Transfer, please, fill in your contact details in the form below:

First name:	
Last name:	
Email:	
Company:	
Address:	
City:	
Zip code:	
Country:	
Tel:	
Fax:	
Your message:	
	**All fields are required
	Custumer signature

Please, note that by ordering from marketpublishers.com you are agreeing to our Terms & Conditions at https://marketpublishers.com/docs/terms.html

To place an order via fax simply print this form, fill in the information below and fax the completed form to +44 20 7900 3970