

Global Baby Fruit Puree Market Growth 2024-2030

https://marketpublishers.com/r/GE1E80DBDF57EN.html

Date: May 2024

Pages: 123

Price: US\$ 3,660.00 (Single User License)

ID: GE1E80DBDF57EN

Abstracts

The report requires updating with new data and is sent in 48 hours after order is placed.

The global Baby Fruit Puree market size is projected to grow from US\$ million in 2023 to US\$ million in 2030; it is expected to grow at a CAGR of % from 2024 to 2030.

LP Information, Inc. (LPI) 'newest research report, the "Baby Fruit Puree Industry Forecast" looks at past sales and reviews total world Baby Fruit Puree sales in 2023, providing a comprehensive analysis by region and market sector of projected Baby Fruit Puree sales for 2024 through 2030. With Baby Fruit Puree sales broken down by region, market sector and sub-sector, this report provides a detailed analysis in US\$ millions of the world Baby Fruit Puree industry.

This Insight Report provides a comprehensive analysis of the global Baby Fruit Puree landscape and highlights key trends related to product segmentation, company formation, revenue, and market share, latest development, and M&A activity. This report also analyzes the strategies of leading global companies with a focus on Baby Fruit Puree portfolios and capabilities, market entry strategies, market positions, and geographic footprints, to better understand these firms' unique position in an accelerating global Baby Fruit Puree market.

This Insight Report evaluates the key market trends, drivers, and affecting factors shaping the global outlook for Baby Fruit Puree and breaks down the forecast by Type, by Application, geography, and market size to highlight emerging pockets of opportunity. With a transparent methodology based on hundreds of bottom-up qualitative and quantitative market inputs, this study forecast offers a highly nuanced view of the current state and future trajectory in the global Baby Fruit Puree.

According to World Bank statistics, the global birth rate in 2021 was about 1.7%.



Although the population growth rate had slowed down, with the development of the world economy and the increase of per capita disposable income of residents, the spending power is growing. Therefore, there is still a large room for development in the baby products industry. Improving product quality and tapping the value of a single customer will become the drivers for the growth of the infant and child industry. Refinement and diversification are the core characteristics of the consumer demand. China has a large population base, and even if the population growth rate slows down, there will still be a demographic dividend. The State Council in 2022 proposes to 'Guide market players to produce safer and healthier domestic infant products'. According to the National Bureau of Statistics, China's birth rate in 2022 was 6.77%, and the birth population was 9.56 million. According to the results of the seventh national census in 2021, the number of infants and young children aged 0-6 in China reached 140 million, of which the number of infants and young children aged 3-6 exceeded 70 million. The huge population size has brewed a market demand with huge potential, and the children's consumption market has risen rapidly. Chinese families spend a lot on childcare, with the average cost of childcare ranking second in the world. The survey data released by China Research Center for Children's Industry shows that in 80% of families in China, children's expenditures account for 30% to 50% of household expenditures, and the average annual consumption of children in families is ?17,000 to 25,500. According to data from the Yuwa Population Research, the national average cost of raising a child (the cost of raising a child to the age of 18) is ?485,218. From the perspective of specific stages, the largest proportion is the cost of raising children aged 6-14, accounting for about 45%. The cost during pregnancy, the cost of childbirth and confinement, and the cost of raising babies aged 0-2 accounted for 2.06%, 2.09% and 13.33% separately.

This report presents a comprehensive overview, market shares, and growth opportunities of Baby Fruit Puree market by product type, application, key manufacturers and key regions and countries.

Segmentation	by	ty	pe

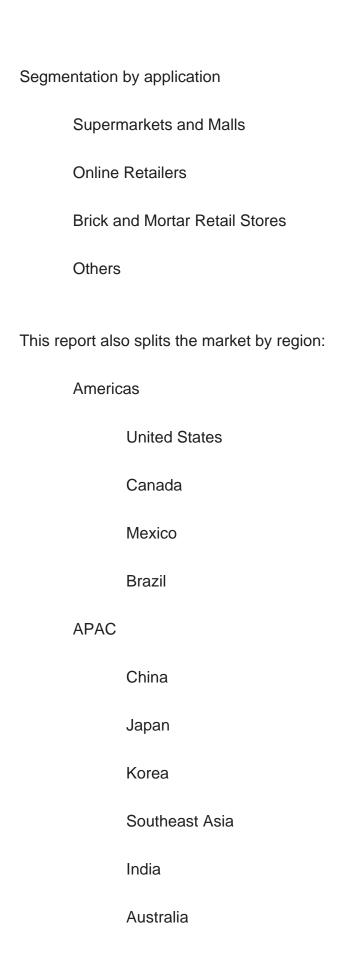
Stage 1

Stage 2

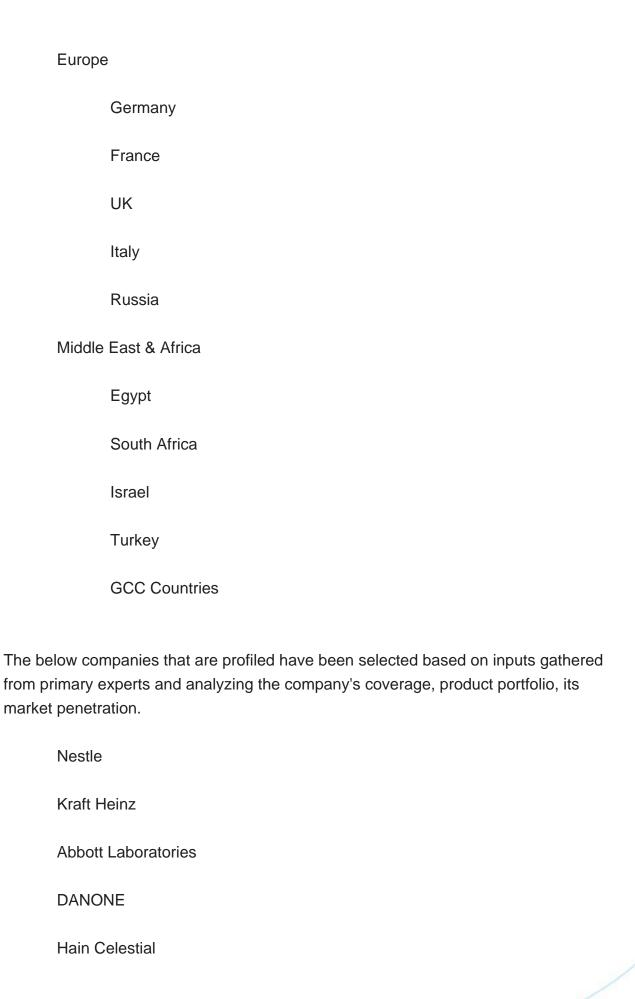
Stage 3

Others

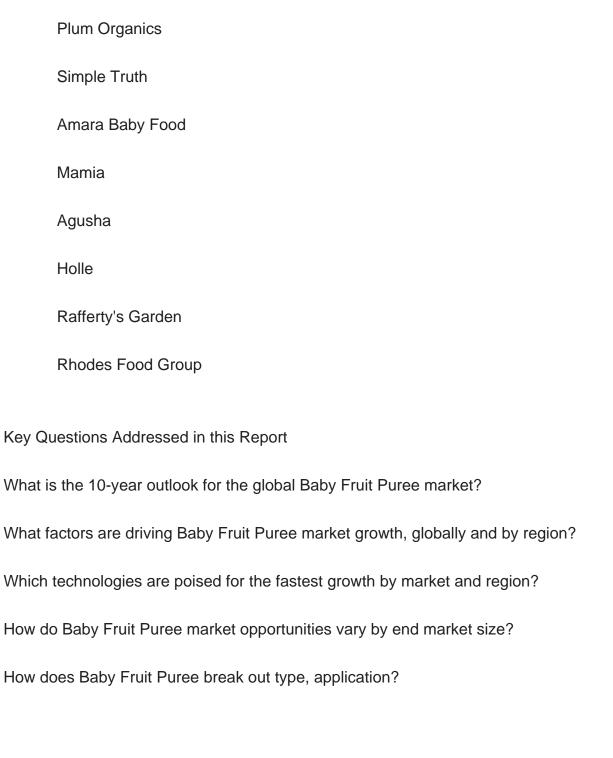














Contents

1 SCOPE OF THE REPORT

- 1.1 Market Introduction
- 1.2 Years Considered
- 1.3 Research Objectives
- 1.4 Market Research Methodology
- 1.5 Research Process and Data Source
- 1.6 Economic Indicators
- 1.7 Currency Considered
- 1.8 Market Estimation Caveats

2 EXECUTIVE SUMMARY

- 2.1 World Market Overview
 - 2.1.1 Global Baby Fruit Puree Annual Sales 2019-2030
- 2.1.2 World Current & Future Analysis for Baby Fruit Puree by Geographic Region, 2019, 2023 & 2030
- 2.1.3 World Current & Future Analysis for Baby Fruit Puree by Country/Region, 2019, 2023 & 2030
- 2.2 Baby Fruit Puree Segment by Type
 - 2.2.1 Stage
 - 2.2.2 Stage
 - 2.2.3 Stage
 - 2.2.4 Others
- 2.3 Baby Fruit Puree Sales by Type
 - 2.3.1 Global Baby Fruit Puree Sales Market Share by Type (2019-2024)
 - 2.3.2 Global Baby Fruit Puree Revenue and Market Share by Type (2019-2024)
 - 2.3.3 Global Baby Fruit Puree Sale Price by Type (2019-2024)
- 2.4 Baby Fruit Puree Segment by Application
 - 2.4.1 Supermarkets and Malls
 - 2.4.2 Online Retailers
 - 2.4.3 Brick and Mortar Retail Stores
 - 2.4.4 Others
- 2.5 Baby Fruit Puree Sales by Application
 - 2.5.1 Global Baby Fruit Puree Sale Market Share by Application (2019-2024)
 - 2.5.2 Global Baby Fruit Puree Revenue and Market Share by Application (2019-2024)
 - 2.5.3 Global Baby Fruit Puree Sale Price by Application (2019-2024)



3 GLOBAL BABY FRUIT PUREE BY COMPANY

- 3.1 Global Baby Fruit Puree Breakdown Data by Company
 - 3.1.1 Global Baby Fruit Puree Annual Sales by Company (2019-2024)
 - 3.1.2 Global Baby Fruit Puree Sales Market Share by Company (2019-2024)
- 3.2 Global Baby Fruit Puree Annual Revenue by Company (2019-2024)
- 3.2.1 Global Baby Fruit Puree Revenue by Company (2019-2024)
- 3.2.2 Global Baby Fruit Puree Revenue Market Share by Company (2019-2024)
- 3.3 Global Baby Fruit Puree Sale Price by Company
- 3.4 Key Manufacturers Baby Fruit Puree Producing Area Distribution, Sales Area, Product Type
- 3.4.1 Key Manufacturers Baby Fruit Puree Product Location Distribution
- 3.4.2 Players Baby Fruit Puree Products Offered
- 3.5 Market Concentration Rate Analysis
 - 3.5.1 Competition Landscape Analysis
 - 3.5.2 Concentration Ratio (CR3, CR5 and CR10) & (2019-2024)
- 3.6 New Products and Potential Entrants
- 3.7 Mergers & Acquisitions, Expansion

4 WORLD HISTORIC REVIEW FOR BABY FRUIT PUREE BY GEOGRAPHIC REGION

- 4.1 World Historic Baby Fruit Puree Market Size by Geographic Region (2019-2024)
- 4.1.1 Global Baby Fruit Puree Annual Sales by Geographic Region (2019-2024)
- 4.1.2 Global Baby Fruit Puree Annual Revenue by Geographic Region (2019-2024)
- 4.2 World Historic Baby Fruit Puree Market Size by Country/Region (2019-2024)
 - 4.2.1 Global Baby Fruit Puree Annual Sales by Country/Region (2019-2024)
 - 4.2.2 Global Baby Fruit Puree Annual Revenue by Country/Region (2019-2024)
- 4.3 Americas Baby Fruit Puree Sales Growth
- 4.4 APAC Baby Fruit Puree Sales Growth
- 4.5 Europe Baby Fruit Puree Sales Growth
- 4.6 Middle East & Africa Baby Fruit Puree Sales Growth

5 AMERICAS

- 5.1 Americas Baby Fruit Puree Sales by Country
- 5.1.1 Americas Baby Fruit Puree Sales by Country (2019-2024)
- 5.1.2 Americas Baby Fruit Puree Revenue by Country (2019-2024)



- 5.2 Americas Baby Fruit Puree Sales by Type
- 5.3 Americas Baby Fruit Puree Sales by Application
- 5.4 United States
- 5.5 Canada
- 5.6 Mexico
- 5.7 Brazil

6 APAC

- 6.1 APAC Baby Fruit Puree Sales by Region
 - 6.1.1 APAC Baby Fruit Puree Sales by Region (2019-2024)
 - 6.1.2 APAC Baby Fruit Puree Revenue by Region (2019-2024)
- 6.2 APAC Baby Fruit Puree Sales by Type
- 6.3 APAC Baby Fruit Puree Sales by Application
- 6.4 China
- 6.5 Japan
- 6.6 South Korea
- 6.7 Southeast Asia
- 6.8 India
- 6.9 Australia
- 6.10 China Taiwan

7 EUROPE

- 7.1 Europe Baby Fruit Puree by Country
- 7.1.1 Europe Baby Fruit Puree Sales by Country (2019-2024)
- 7.1.2 Europe Baby Fruit Puree Revenue by Country (2019-2024)
- 7.2 Europe Baby Fruit Puree Sales by Type
- 7.3 Europe Baby Fruit Puree Sales by Application
- 7.4 Germany
- 7.5 France
- 7.6 UK
- 7.7 Italy
- 7.8 Russia

8 MIDDLE EAST & AFRICA

- 8.1 Middle East & Africa Baby Fruit Puree by Country
 - 8.1.1 Middle East & Africa Baby Fruit Puree Sales by Country (2019-2024)



- 8.1.2 Middle East & Africa Baby Fruit Puree Revenue by Country (2019-2024)
- 8.2 Middle East & Africa Baby Fruit Puree Sales by Type
- 8.3 Middle East & Africa Baby Fruit Puree Sales by Application
- 8.4 Egypt
- 8.5 South Africa
- 8.6 Israel
- 8.7 Turkey
- 8.8 GCC Countries

9 MARKET DRIVERS, CHALLENGES AND TRENDS

- 9.1 Market Drivers & Growth Opportunities
- 9.2 Market Challenges & Risks
- 9.3 Industry Trends

10 MANUFACTURING COST STRUCTURE ANALYSIS

- 10.1 Raw Material and Suppliers
- 10.2 Manufacturing Cost Structure Analysis of Baby Fruit Puree
- 10.3 Manufacturing Process Analysis of Baby Fruit Puree
- 10.4 Industry Chain Structure of Baby Fruit Puree

11 MARKETING, DISTRIBUTORS AND CUSTOMER

- 11.1 Sales Channel
 - 11.1.1 Direct Channels
 - 11.1.2 Indirect Channels
- 11.2 Baby Fruit Puree Distributors
- 11.3 Baby Fruit Puree Customer

12 WORLD FORECAST REVIEW FOR BABY FRUIT PUREE BY GEOGRAPHIC REGION

- 12.1 Global Baby Fruit Puree Market Size Forecast by Region
 - 12.1.1 Global Baby Fruit Puree Forecast by Region (2025-2030)
 - 12.1.2 Global Baby Fruit Puree Annual Revenue Forecast by Region (2025-2030)
- 12.2 Americas Forecast by Country
- 12.3 APAC Forecast by Region
- 12.4 Europe Forecast by Country



- 12.5 Middle East & Africa Forecast by Country
- 12.6 Global Baby Fruit Puree Forecast by Type
- 12.7 Global Baby Fruit Puree Forecast by Application

13 KEY PLAYERS ANALYSIS

- 13.1 Nestle
 - 13.1.1 Nestle Company Information
 - 13.1.2 Nestle Baby Fruit Puree Product Portfolios and Specifications
 - 13.1.3 Nestle Baby Fruit Puree Sales, Revenue, Price and Gross Margin (2019-2024)
 - 13.1.4 Nestle Main Business Overview
 - 13.1.5 Nestle Latest Developments
- 13.2 Kraft Heinz
- 13.2.1 Kraft Heinz Company Information
- 13.2.2 Kraft Heinz Baby Fruit Puree Product Portfolios and Specifications
- 13.2.3 Kraft Heinz Baby Fruit Puree Sales, Revenue, Price and Gross Margin (2019-2024)
 - 13.2.4 Kraft Heinz Main Business Overview
 - 13.2.5 Kraft Heinz Latest Developments
- 13.3 Abbott Laboratories
 - 13.3.1 Abbott Laboratories Company Information
 - 13.3.2 Abbott Laboratories Baby Fruit Puree Product Portfolios and Specifications
- 13.3.3 Abbott Laboratories Baby Fruit Puree Sales, Revenue, Price and Gross Margin (2019-2024)
 - 13.3.4 Abbott Laboratories Main Business Overview
 - 13.3.5 Abbott Laboratories Latest Developments
- 13.4 DANONE
 - 13.4.1 DANONE Company Information
 - 13.4.2 DANONE Baby Fruit Puree Product Portfolios and Specifications
- 13.4.3 DANONE Baby Fruit Puree Sales, Revenue, Price and Gross Margin (2019-2024)
 - 13.4.4 DANONE Main Business Overview
 - 13.4.5 DANONE Latest Developments
- 13.5 Hain Celestial
 - 13.5.1 Hain Celestial Company Information
 - 13.5.2 Hain Celestial Baby Fruit Puree Product Portfolios and Specifications
- 13.5.3 Hain Celestial Baby Fruit Puree Sales, Revenue, Price and Gross Margin (2019-2024)
 - 13.5.4 Hain Celestial Main Business Overview



- 13.5.5 Hain Celestial Latest Developments
- 13.6 Plum Organics
- 13.6.1 Plum Organics Company Information
- 13.6.2 Plum Organics Baby Fruit Puree Product Portfolios and Specifications
- 13.6.3 Plum Organics Baby Fruit Puree Sales, Revenue, Price and Gross Margin (2019-2024)
 - 13.6.4 Plum Organics Main Business Overview
 - 13.6.5 Plum Organics Latest Developments
- 13.7 Simple Truth
 - 13.7.1 Simple Truth Company Information
 - 13.7.2 Simple Truth Baby Fruit Puree Product Portfolios and Specifications
- 13.7.3 Simple Truth Baby Fruit Puree Sales, Revenue, Price and Gross Margin (2019-2024)
 - 13.7.4 Simple Truth Main Business Overview
 - 13.7.5 Simple Truth Latest Developments
- 13.8 Amara Baby Food
 - 13.8.1 Amara Baby Food Company Information
 - 13.8.2 Amara Baby Food Baby Fruit Puree Product Portfolios and Specifications
- 13.8.3 Amara Baby Food Baby Fruit Puree Sales, Revenue, Price and Gross Margin (2019-2024)
 - 13.8.4 Amara Baby Food Main Business Overview
 - 13.8.5 Amara Baby Food Latest Developments
- 13.9 Mamia
 - 13.9.1 Mamia Company Information
 - 13.9.2 Mamia Baby Fruit Puree Product Portfolios and Specifications
 - 13.9.3 Mamia Baby Fruit Puree Sales, Revenue, Price and Gross Margin (2019-2024)
 - 13.9.4 Mamia Main Business Overview
 - 13.9.5 Mamia Latest Developments
- 13.10 Agusha
- 13.10.1 Agusha Company Information
- 13.10.2 Agusha Baby Fruit Puree Product Portfolios and Specifications
- 13.10.3 Agusha Baby Fruit Puree Sales, Revenue, Price and Gross Margin (2019-2024)
 - 13.10.4 Agusha Main Business Overview
 - 13.10.5 Agusha Latest Developments
- 13.11 Holle
 - 13.11.1 Holle Company Information
- 13.11.2 Holle Baby Fruit Puree Product Portfolios and Specifications
- 13.11.3 Holle Baby Fruit Puree Sales, Revenue, Price and Gross Margin (2019-2024)



- 13.11.4 Holle Main Business Overview
- 13.11.5 Holle Latest Developments
- 13.12 Rafferty's Garden
 - 13.12.1 Rafferty's Garden Company Information
 - 13.12.2 Rafferty's Garden Baby Fruit Puree Product Portfolios and Specifications
- 13.12.3 Rafferty's Garden Baby Fruit Puree Sales, Revenue, Price and Gross Margin (2019-2024)
 - 13.12.4 Rafferty's Garden Main Business Overview
 - 13.12.5 Rafferty's Garden Latest Developments
- 13.13 Rhodes Food Group
 - 13.13.1 Rhodes Food Group Company Information
 - 13.13.2 Rhodes Food Group Baby Fruit Puree Product Portfolios and Specifications
- 13.13.3 Rhodes Food Group Baby Fruit Puree Sales, Revenue, Price and Gross Margin (2019-2024)
 - 13.13.4 Rhodes Food Group Main Business Overview
 - 13.13.5 Rhodes Food Group Latest Developments

14 RESEARCH FINDINGS AND CONCLUSION



List Of Tables

LIST OF TABLES

- Table 1. Baby Fruit Puree Annual Sales CAGR by Geographic Region (2019, 2023 &
- 2030) & (\$ millions)
- Table 2. Baby Fruit Puree Annual Sales CAGR by Country/Region (2019, 2023 & 2030)
- & (\$ millions)
- Table 3. Major Players of Stage 1
- Table 4. Major Players of Stage 2
- Table 5. Major Players of Stage 3
- Table 6. Major Players of Others
- Table 7. Global Baby Fruit Puree Sales by Type (2019-2024) & (Tons)
- Table 8. Global Baby Fruit Puree Sales Market Share by Type (2019-2024)
- Table 9. Global Baby Fruit Puree Revenue by Type (2019-2024) & (\$ million)
- Table 10. Global Baby Fruit Puree Revenue Market Share by Type (2019-2024)
- Table 11. Global Baby Fruit Puree Sale Price by Type (2019-2024) & (US\$/Ton)
- Table 12. Global Baby Fruit Puree Sales by Application (2019-2024) & (Tons)
- Table 13. Global Baby Fruit Puree Sales Market Share by Application (2019-2024)
- Table 14. Global Baby Fruit Puree Revenue by Application (2019-2024)
- Table 15. Global Baby Fruit Puree Revenue Market Share by Application (2019-2024)
- Table 16. Global Baby Fruit Puree Sale Price by Application (2019-2024) & (US\$/Ton)
- Table 17. Global Baby Fruit Puree Sales by Company (2019-2024) & (Tons)
- Table 18. Global Baby Fruit Puree Sales Market Share by Company (2019-2024)
- Table 19. Global Baby Fruit Puree Revenue by Company (2019-2024) (\$ Millions)
- Table 20. Global Baby Fruit Puree Revenue Market Share by Company (2019-2024)
- Table 21. Global Baby Fruit Puree Sale Price by Company (2019-2024) & (US\$/Ton)
- Table 22. Key Manufacturers Baby Fruit Puree Producing Area Distribution and Sales Area
- Table 23. Players Baby Fruit Puree Products Offered
- Table 24. Baby Fruit Puree Concentration Ratio (CR3, CR5 and CR10) & (2019-2024)
- Table 25. New Products and Potential Entrants
- Table 26. Mergers & Acquisitions, Expansion
- Table 27. Global Baby Fruit Puree Sales by Geographic Region (2019-2024) & (Tons)
- Table 28. Global Baby Fruit Puree Sales Market Share Geographic Region (2019-2024)
- Table 29. Global Baby Fruit Puree Revenue by Geographic Region (2019-2024) & (\$ millions)
- Table 30. Global Baby Fruit Puree Revenue Market Share by Geographic Region (2019-2024)



- Table 31. Global Baby Fruit Puree Sales by Country/Region (2019-2024) & (Tons)
- Table 32. Global Baby Fruit Puree Sales Market Share by Country/Region (2019-2024)
- Table 33. Global Baby Fruit Puree Revenue by Country/Region (2019-2024) & (\$ millions)
- Table 34. Global Baby Fruit Puree Revenue Market Share by Country/Region (2019-2024)
- Table 35. Americas Baby Fruit Puree Sales by Country (2019-2024) & (Tons)
- Table 36. Americas Baby Fruit Puree Sales Market Share by Country (2019-2024)
- Table 37. Americas Baby Fruit Puree Revenue by Country (2019-2024) & (\$ Millions)
- Table 38. Americas Baby Fruit Puree Revenue Market Share by Country (2019-2024)
- Table 39. Americas Baby Fruit Puree Sales by Type (2019-2024) & (Tons)
- Table 40. Americas Baby Fruit Puree Sales by Application (2019-2024) & (Tons)
- Table 41. APAC Baby Fruit Puree Sales by Region (2019-2024) & (Tons)
- Table 42. APAC Baby Fruit Puree Sales Market Share by Region (2019-2024)
- Table 43. APAC Baby Fruit Puree Revenue by Region (2019-2024) & (\$ Millions)
- Table 44. APAC Baby Fruit Puree Revenue Market Share by Region (2019-2024)
- Table 45. APAC Baby Fruit Puree Sales by Type (2019-2024) & (Tons)
- Table 46. APAC Baby Fruit Puree Sales by Application (2019-2024) & (Tons)
- Table 47. Europe Baby Fruit Puree Sales by Country (2019-2024) & (Tons)
- Table 48. Europe Baby Fruit Puree Sales Market Share by Country (2019-2024)
- Table 49. Europe Baby Fruit Puree Revenue by Country (2019-2024) & (\$ Millions)
- Table 50. Europe Baby Fruit Puree Revenue Market Share by Country (2019-2024)
- Table 51. Europe Baby Fruit Puree Sales by Type (2019-2024) & (Tons)
- Table 52. Europe Baby Fruit Puree Sales by Application (2019-2024) & (Tons)
- Table 53. Middle East & Africa Baby Fruit Puree Sales by Country (2019-2024) & (Tons)
- Table 54. Middle East & Africa Baby Fruit Puree Sales Market Share by Country (2019-2024)
- Table 55. Middle East & Africa Baby Fruit Puree Revenue by Country (2019-2024) & (\$ Millions)
- Table 56. Middle East & Africa Baby Fruit Puree Revenue Market Share by Country (2019-2024)
- Table 57. Middle East & Africa Baby Fruit Puree Sales by Type (2019-2024) & (Tons)
- Table 58. Middle East & Africa Baby Fruit Puree Sales by Application (2019-2024) & (Tons)
- Table 59. Key Market Drivers & Growth Opportunities of Baby Fruit Puree
- Table 60. Key Market Challenges & Risks of Baby Fruit Puree
- Table 61. Key Industry Trends of Baby Fruit Puree
- Table 62. Baby Fruit Puree Raw Material
- Table 63. Key Suppliers of Raw Materials



- Table 64. Baby Fruit Puree Distributors List
- Table 65. Baby Fruit Puree Customer List
- Table 66. Global Baby Fruit Puree Sales Forecast by Region (2025-2030) & (Tons)
- Table 67. Global Baby Fruit Puree Revenue Forecast by Region (2025-2030) & (\$ millions)
- Table 68. Americas Baby Fruit Puree Sales Forecast by Country (2025-2030) & (Tons)
- Table 69. Americas Baby Fruit Puree Revenue Forecast by Country (2025-2030) & (\$ millions)
- Table 70. APAC Baby Fruit Puree Sales Forecast by Region (2025-2030) & (Tons)
- Table 71. APAC Baby Fruit Puree Revenue Forecast by Region (2025-2030) & (\$ millions)
- Table 72. Europe Baby Fruit Puree Sales Forecast by Country (2025-2030) & (Tons)
- Table 73. Europe Baby Fruit Puree Revenue Forecast by Country (2025-2030) & (\$ millions)
- Table 74. Middle East & Africa Baby Fruit Puree Sales Forecast by Country (2025-2030) & (Tons)
- Table 75. Middle East & Africa Baby Fruit Puree Revenue Forecast by Country (2025-2030) & (\$ millions)
- Table 76. Global Baby Fruit Puree Sales Forecast by Type (2025-2030) & (Tons)
- Table 77. Global Baby Fruit Puree Revenue Forecast by Type (2025-2030) & (\$ Millions)
- Table 78. Global Baby Fruit Puree Sales Forecast by Application (2025-2030) & (Tons)
- Table 79. Global Baby Fruit Puree Revenue Forecast by Application (2025-2030) & (\$ Millions)
- Table 80. Nestle Basic Information, Baby Fruit Puree Manufacturing Base, Sales Area and Its Competitors
- Table 81. Nestle Baby Fruit Puree Product Portfolios and Specifications
- Table 82. Nestle Baby Fruit Puree Sales (Tons), Revenue (\$ Million), Price (US\$/Ton) and Gross Margin (2019-2024)
- Table 83. Nestle Main Business
- Table 84. Nestle Latest Developments
- Table 85. Kraft Heinz Basic Information, Baby Fruit Puree Manufacturing Base, Sales Area and Its Competitors
- Table 86. Kraft Heinz Baby Fruit Puree Product Portfolios and Specifications
- Table 87. Kraft Heinz Baby Fruit Puree Sales (Tons), Revenue (\$ Million), Price (US\$/Ton) and Gross Margin (2019-2024)
- Table 88. Kraft Heinz Main Business
- Table 89. Kraft Heinz Latest Developments
- Table 90. Abbott Laboratories Basic Information, Baby Fruit Puree Manufacturing Base,



Sales Area and Its Competitors

Table 91. Abbott Laboratories Baby Fruit Puree Product Portfolios and Specifications

Table 92. Abbott Laboratories Baby Fruit Puree Sales (Tons), Revenue (\$ Million), Price (US\$/Ton) and Gross Margin (2019-2024)

Table 93. Abbott Laboratories Main Business

Table 94. Abbott Laboratories Latest Developments

Table 95. DANONE Basic Information, Baby Fruit Puree Manufacturing Base, Sales

Area and Its Competitors

Table 96. DANONE Baby Fruit Puree Product Portfolios and Specifications

Table 97. DANONE Baby Fruit Puree Sales (Tons), Revenue (\$ Million), Price

(US\$/Ton) and Gross Margin (2019-2024)

Table 98. DANONE Main Business

Table 99. DANONE Latest Developments

Table 100. Hain Celestial Basic Information, Baby Fruit Puree Manufacturing Base,

Sales Area and Its Competitors

Table 101. Hain Celestial Baby Fruit Puree Product Portfolios and Specifications

Table 102. Hain Celestial Baby Fruit Puree Sales (Tons), Revenue (\$ Million), Price

(US\$/Ton) and Gross Margin (2019-2024)

Table 103. Hain Celestial Main Business

Table 104. Hain Celestial Latest Developments

Table 105. Plum Organics Basic Information, Baby Fruit Puree Manufacturing Base,

Sales Area and Its Competitors

Table 106. Plum Organics Baby Fruit Puree Product Portfolios and Specifications

Table 107. Plum Organics Baby Fruit Puree Sales (Tons), Revenue (\$ Million), Price

(US\$/Ton) and Gross Margin (2019-2024)

Table 108. Plum Organics Main Business

Table 109. Plum Organics Latest Developments

Table 110. Simple Truth Basic Information, Baby Fruit Puree Manufacturing Base, Sales

Area and Its Competitors

Table 111. Simple Truth Baby Fruit Puree Product Portfolios and Specifications

Table 112. Simple Truth Baby Fruit Puree Sales (Tons), Revenue (\$ Million), Price

(US\$/Ton) and Gross Margin (2019-2024)

Table 113. Simple Truth Main Business

Table 114. Simple Truth Latest Developments

Table 115. Amara Baby Food Basic Information, Baby Fruit Puree Manufacturing Base,

Sales Area and Its Competitors

Table 116. Amara Baby Food Baby Fruit Puree Product Portfolios and Specifications

Table 117. Amara Baby Food Baby Fruit Puree Sales (Tons), Revenue (\$ Million), Price

(US\$/Ton) and Gross Margin (2019-2024)



- Table 118. Amara Baby Food Main Business
- Table 119. Amara Baby Food Latest Developments
- Table 120. Mamia Basic Information, Baby Fruit Puree Manufacturing Base, Sales Area and Its Competitors
- Table 121. Mamia Baby Fruit Puree Product Portfolios and Specifications
- Table 122. Mamia Baby Fruit Puree Sales (Tons), Revenue (\$ Million), Price (US\$/Ton) and Gross Margin (2019-2024)
- Table 123. Mamia Main Business
- Table 124. Mamia Latest Developments
- Table 125. Agusha Basic Information, Baby Fruit Puree Manufacturing Base, Sales Area and Its Competitors
- Table 126. Agusha Baby Fruit Puree Product Portfolios and Specifications
- Table 127. Agusha Baby Fruit Puree Sales (Tons), Revenue (\$ Million), Price
- (US\$/Ton) and Gross Margin (2019-2024)
- Table 128. Agusha Main Business
- Table 129. Agusha Latest Developments
- Table 130. Holle Basic Information, Baby Fruit Puree Manufacturing Base, Sales Area and Its Competitors
- Table 131. Holle Baby Fruit Puree Product Portfolios and Specifications
- Table 132. Holle Baby Fruit Puree Sales (Tons), Revenue (\$ Million), Price (US\$/Ton) and Gross Margin (2019-2024)
- Table 133. Holle Main Business
- Table 134. Holle Latest Developments
- Table 135. Rafferty's Garden Basic Information, Baby Fruit Puree Manufacturing Base,
- Sales Area and Its Competitors
- Table 136. Rafferty's Garden Baby Fruit Puree Product Portfolios and Specifications
- Table 137. Rafferty's Garden Baby Fruit Puree Sales (Tons), Revenue (\$ Million), Price
- (US\$/Ton) and Gross Margin (2019-2024)
- Table 138. Rafferty's Garden Main Business
- Table 139. Rafferty's Garden Latest Developments
- Table 140. Rhodes Food Group Basic Information, Baby Fruit Puree Manufacturing
- Base, Sales Area and Its Competitors
- Table 141. Rhodes Food Group Baby Fruit Puree Product Portfolios and Specifications
- Table 142. Rhodes Food Group Baby Fruit Puree Sales (Tons), Revenue (\$ Million),
- Price (US\$/Ton) and Gross Margin (2019-2024)
- Table 143. Rhodes Food Group Main Business
- Table 144. Rhodes Food Group Latest Developments



List Of Figures

LIST OF FIGURES

- Figure 1. Picture of Baby Fruit Puree
- Figure 2. Baby Fruit Puree Report Years Considered
- Figure 3. Research Objectives
- Figure 4. Research Methodology
- Figure 5. Research Process and Data Source
- Figure 6. Global Baby Fruit Puree Sales Growth Rate 2019-2030 (Tons)
- Figure 7. Global Baby Fruit Puree Revenue Growth Rate 2019-2030 (\$ Millions)
- Figure 8. Baby Fruit Puree Sales by Region (2019, 2023 & 2030) & (\$ Millions)
- Figure 9. Product Picture of Stage 1
- Figure 10. Product Picture of Stage 2
- Figure 11. Product Picture of Stage 3
- Figure 12. Product Picture of Others
- Figure 13. Global Baby Fruit Puree Sales Market Share by Type in 2023
- Figure 14. Global Baby Fruit Puree Revenue Market Share by Type (2019-2024)
- Figure 15. Baby Fruit Puree Consumed in Supermarkets and Malls
- Figure 16. Global Baby Fruit Puree Market: Supermarkets and Malls (2019-2024) & (Tons)
- Figure 17. Baby Fruit Puree Consumed in Online Retailers
- Figure 18. Global Baby Fruit Puree Market: Online Retailers (2019-2024) & (Tons)
- Figure 19. Baby Fruit Puree Consumed in Brick and Mortar Retail Stores
- Figure 20. Global Baby Fruit Puree Market: Brick and Mortar Retail Stores (2019-2024) & (Tons)
- Figure 21. Baby Fruit Puree Consumed in Others
- Figure 22. Global Baby Fruit Puree Market: Others (2019-2024) & (Tons)
- Figure 23. Global Baby Fruit Puree Sales Market Share by Application (2023)
- Figure 24. Global Baby Fruit Puree Revenue Market Share by Application in 2023
- Figure 25. Baby Fruit Puree Sales Market by Company in 2023 (Tons)
- Figure 26. Global Baby Fruit Puree Sales Market Share by Company in 2023
- Figure 27. Baby Fruit Puree Revenue Market by Company in 2023 (\$ Million)
- Figure 28. Global Baby Fruit Puree Revenue Market Share by Company in 2023
- Figure 29. Global Baby Fruit Puree Sales Market Share by Geographic Region (2019-2024)
- Figure 30. Global Baby Fruit Puree Revenue Market Share by Geographic Region in 2023
- Figure 31. Americas Baby Fruit Puree Sales 2019-2024 (Tons)



- Figure 32. Americas Baby Fruit Puree Revenue 2019-2024 (\$ Millions)
- Figure 33. APAC Baby Fruit Puree Sales 2019-2024 (Tons)
- Figure 34. APAC Baby Fruit Puree Revenue 2019-2024 (\$ Millions)
- Figure 35. Europe Baby Fruit Puree Sales 2019-2024 (Tons)
- Figure 36. Europe Baby Fruit Puree Revenue 2019-2024 (\$ Millions)
- Figure 37. Middle East & Africa Baby Fruit Puree Sales 2019-2024 (Tons)
- Figure 38. Middle East & Africa Baby Fruit Puree Revenue 2019-2024 (\$ Millions)
- Figure 39. Americas Baby Fruit Puree Sales Market Share by Country in 2023
- Figure 40. Americas Baby Fruit Puree Revenue Market Share by Country in 2023
- Figure 41. Americas Baby Fruit Puree Sales Market Share by Type (2019-2024)
- Figure 42. Americas Baby Fruit Puree Sales Market Share by Application (2019-2024)
- Figure 43. United States Baby Fruit Puree Revenue Growth 2019-2024 (\$ Millions)
- Figure 44. Canada Baby Fruit Puree Revenue Growth 2019-2024 (\$ Millions)
- Figure 45. Mexico Baby Fruit Puree Revenue Growth 2019-2024 (\$ Millions)
- Figure 46. Brazil Baby Fruit Puree Revenue Growth 2019-2024 (\$ Millions)
- Figure 47. APAC Baby Fruit Puree Sales Market Share by Region in 2023
- Figure 48. APAC Baby Fruit Puree Revenue Market Share by Regions in 2023
- Figure 49. APAC Baby Fruit Puree Sales Market Share by Type (2019-2024)
- Figure 50. APAC Baby Fruit Puree Sales Market Share by Application (2019-2024)
- Figure 51. China Baby Fruit Puree Revenue Growth 2019-2024 (\$ Millions)
- Figure 52. Japan Baby Fruit Puree Revenue Growth 2019-2024 (\$ Millions)
- Figure 53. South Korea Baby Fruit Puree Revenue Growth 2019-2024 (\$ Millions)
- Figure 54. Southeast Asia Baby Fruit Puree Revenue Growth 2019-2024 (\$ Millions)
- Figure 55. India Baby Fruit Puree Revenue Growth 2019-2024 (\$ Millions)
- Figure 56. Australia Baby Fruit Puree Revenue Growth 2019-2024 (\$ Millions)
- Figure 57. China Taiwan Baby Fruit Puree Revenue Growth 2019-2024 (\$ Millions)
- Figure 58. Europe Baby Fruit Puree Sales Market Share by Country in 2023
- Figure 59. Europe Baby Fruit Puree Revenue Market Share by Country in 2023
- Figure 60. Europe Baby Fruit Puree Sales Market Share by Type (2019-2024)
- Figure 61. Europe Baby Fruit Puree Sales Market Share by Application (2019-2024)
- Figure 62. Germany Baby Fruit Puree Revenue Growth 2019-2024 (\$ Millions)
- Figure 63. France Baby Fruit Puree Revenue Growth 2019-2024 (\$ Millions)
- Figure 64. UK Baby Fruit Puree Revenue Growth 2019-2024 (\$ Millions)
- Figure 65. Italy Baby Fruit Puree Revenue Growth 2019-2024 (\$ Millions)
- Figure 66. Russia Baby Fruit Puree Revenue Growth 2019-2024 (\$ Millions)
- Figure 67. Middle East & Africa Baby Fruit Puree Sales Market Share by Country in 2023
- Figure 68. Middle East & Africa Baby Fruit Puree Revenue Market Share by Country in 2023



Figure 69. Middle East & Africa Baby Fruit Puree Sales Market Share by Type (2019-2024)

Figure 70. Middle East & Africa Baby Fruit Puree Sales Market Share by Application (2019-2024)

Figure 71. Egypt Baby Fruit Puree Revenue Growth 2019-2024 (\$ Millions)

Figure 72. South Africa Baby Fruit Puree Revenue Growth 2019-2024 (\$ Millions)

Figure 73. Israel Baby Fruit Puree Revenue Growth 2019-2024 (\$ Millions)

Figure 74. Turkey Baby Fruit Puree Revenue Growth 2019-2024 (\$ Millions)

Figure 75. GCC Country Baby Fruit Puree Revenue Growth 2019-2024 (\$ Millions)

Figure 76. Manufacturing Cost Structure Analysis of Baby Fruit Puree in 2023

Figure 77. Manufacturing Process Analysis of Baby Fruit Puree

Figure 78. Industry Chain Structure of Baby Fruit Puree

Figure 79. Channels of Distribution

Figure 80. Global Baby Fruit Puree Sales Market Forecast by Region (2025-2030)

Figure 81. Global Baby Fruit Puree Revenue Market Share Forecast by Region (2025-2030)

Figure 82. Global Baby Fruit Puree Sales Market Share Forecast by Type (2025-2030)

Figure 83. Global Baby Fruit Puree Revenue Market Share Forecast by Type (2025-2030)

Figure 84. Global Baby Fruit Puree Sales Market Share Forecast by Application (2025-2030)

Figure 85. Global Baby Fruit Puree Revenue Market Share Forecast by Application (2025-2030)



I would like to order

Product name: Global Baby Fruit Puree Market Growth 2024-2030

Product link: https://marketpublishers.com/r/GE1E80DBDF57EN.html

Price: US\$ 3,660.00 (Single User License / Electronic Delivery)

If you want to order Corporate License or Hard Copy, please, contact our Customer

Service:

info@marketpublishers.com

Payment

First name: Last name:

To pay by Credit Card (Visa, MasterCard, American Express, PayPal), please, click button on product page https://marketpublishers.com/r/GE1E80DBDF57EN.html

To pay by Wire Transfer, please, fill in your contact details in the form below:

Email:	
Company:	
Address:	
City:	
Zip code:	
Country:	
Tel:	
Fax:	
Your message:	
	**All fields are required
	Custumer signature

To place an order via fax simply print this form, fill in the information below and fax the completed form to $+44\ 20\ 7900\ 3970$

& Conditions at https://marketpublishers.com/docs/terms.html

Please, note that by ordering from marketpublishers.com you are agreeing to our Terms