

Global Baby Doll Market Growth 2023-2029

https://marketpublishers.com/r/GF3491A4D9EFEN.html

Date: October 2023

Pages: 115

Price: US\$ 3,660.00 (Single User License)

ID: GF3491A4D9EFEN

Abstracts

The report requires updating with new data and is sent in 48 hours after order is placed.

According to our LPI (LP Information) latest study, the global Baby Doll market size was valued at US\$ million in 2022. With growing demand in downstream market, the Baby Doll is forecast to a readjusted size of US\$ million by 2029 with a CAGR of % during review period.

The research report highlights the growth potential of the global Baby Doll market. Baby Doll are expected to show stable growth in the future market. However, product differentiation, reducing costs, and supply chain optimization remain crucial for the widespread adoption of Baby Doll. Market players need to invest in research and development, forge strategic partnerships, and align their offerings with evolving consumer preferences to capitalize on the immense opportunities presented by the Baby Doll market.

Baby Doll is a toy that simulates the appearance and characteristics of a baby. They often feature the baby's size, appearance, and body mobility and are designed to mimic a real baby. Baby dolls can provide children with opportunities to interact and role-play to promote the development of emotional expression, responsibility and caring skills

Key Features:

The report on Baby Doll market reflects various aspects and provide valuable insights into the industry.

Market Size and Growth: The research report provide an overview of the current size and growth of the Baby Doll market. It may include historical data, market segmentation by Type (e.g., Soft Body Doll, Hard Body Doll), and regional breakdowns.



Market Drivers and Challenges: The report can identify and analyse the factors driving the growth of the Baby Doll market, such as government regulations, environmental concerns, technological advancements, and changing consumer preferences. It can also highlight the challenges faced by the industry, including infrastructure limitations, range anxiety, and high upfront costs.

Competitive Landscape: The research report provides analysis of the competitive landscape within the Baby Doll market. It includes profiles of key players, their market share, strategies, and product offerings. The report can also highlight emerging players and their potential impact on the market.

Technological Developments: The research report can delve into the latest technological developments in the Baby Doll industry. This include advancements in Baby Doll technology, Baby Doll new entrants, Baby Doll new investment, and other innovations that are shaping the future of Baby Doll.

Downstream Procumbent Preference: The report can shed light on customer procumbent behaviour and adoption trends in the Baby Doll market. It includes factors influencing customer ' purchasing decisions, preferences for Baby Doll product.

Government Policies and Incentives: The research report analyse the impact of government policies and incentives on the Baby Doll market. This may include an assessment of regulatory frameworks, subsidies, tax incentives, and other measures aimed at promoting Baby Doll market. The report also evaluates the effectiveness of these policies in driving market growth.

Environmental Impact and Sustainability: The research report assess the environmental impact and sustainability aspects of the Baby Doll market.

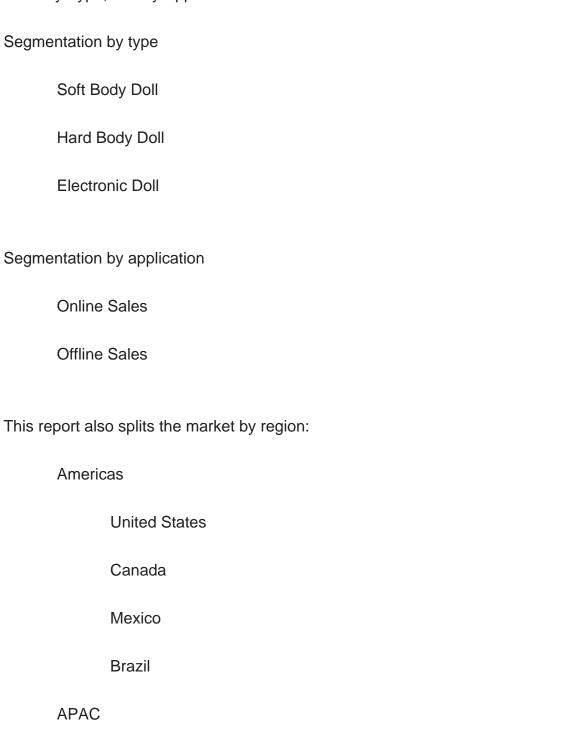
Market Forecasts and Future Outlook: Based on the analysis conducted, the research report provide market forecasts and outlook for the Baby Doll industry. This includes projections of market size, growth rates, regional trends, and predictions on technological advancements and policy developments.

Recommendations and Opportunities: The report conclude with recommendations for industry stakeholders, policymakers, and investors. It highlights potential opportunities for market players to capitalize on emerging trends, overcome challenges, and contribute to the growth and development of the Baby Doll market.



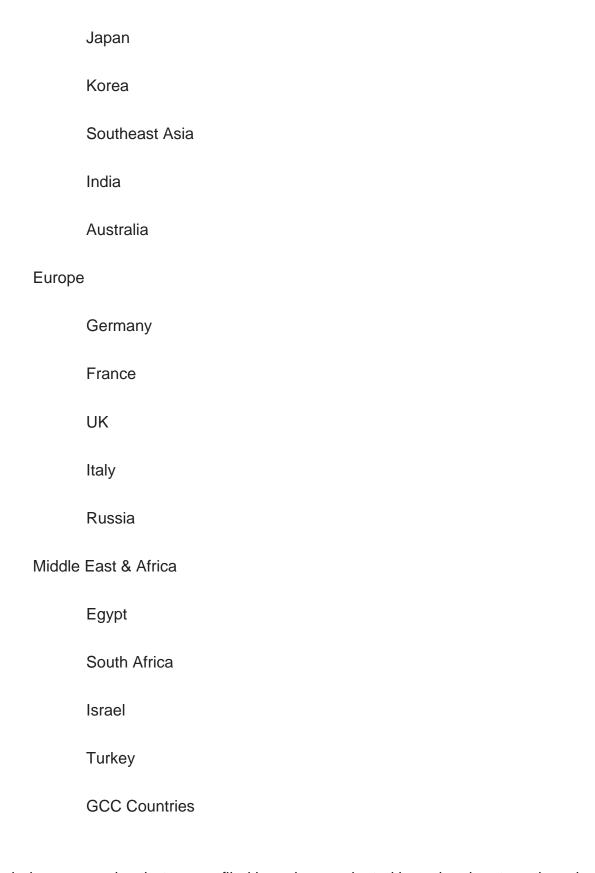
Market Segmentation:

Baby Doll market is split by Type and by Application. For the period 2018-2029, the growth among segments provides accurate calculations and forecasts for consumption value by Type, and by Application in terms of volume and value.



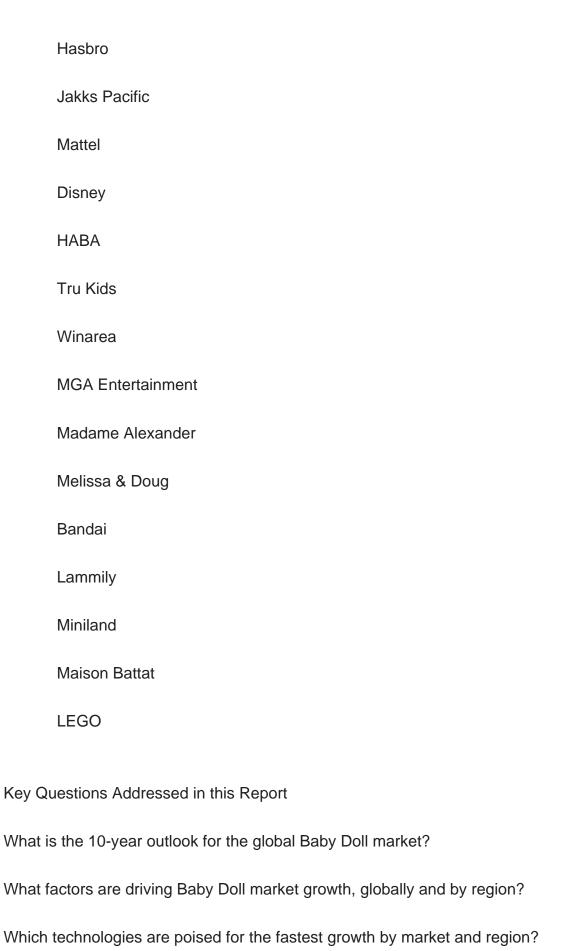
China





The below companies that are profiled have been selected based on inputs gathered from primary experts and analyzing the company's coverage, product portfolio, its market penetration.







How do Baby Doll market opportunities vary by end market size?

How does Baby Doll break out type, application?



Contents

1 SCOPE OF THE REPORT

- 1.1 Market Introduction
- 1.2 Years Considered
- 1.3 Research Objectives
- 1.4 Market Research Methodology
- 1.5 Research Process and Data Source
- 1.6 Economic Indicators
- 1.7 Currency Considered
- 1.8 Market Estimation Caveats

2 EXECUTIVE SUMMARY

- 2.1 World Market Overview
 - 2.1.1 Global Baby Doll Annual Sales 2018-2029
- 2.1.2 World Current & Future Analysis for Baby Doll by Geographic Region, 2018, 2022 & 2029
- 2.1.3 World Current & Future Analysis for Baby Doll by Country/Region, 2018, 2022 & 2029
- 2.2 Baby Doll Segment by Type
 - 2.2.1 Soft Body Doll
 - 2.2.2 Hard Body Doll
 - 2.2.3 Electronic Doll
- 2.3 Baby Doll Sales by Type
- 2.3.1 Global Baby Doll Sales Market Share by Type (2018-2023)
- 2.3.2 Global Baby Doll Revenue and Market Share by Type (2018-2023)
- 2.3.3 Global Baby Doll Sale Price by Type (2018-2023)
- 2.4 Baby Doll Segment by Application
 - 2.4.1 Online Sales
 - 2.4.2 Offline Sales
- 2.5 Baby Doll Sales by Application
 - 2.5.1 Global Baby Doll Sale Market Share by Application (2018-2023)
 - 2.5.2 Global Baby Doll Revenue and Market Share by Application (2018-2023)
 - 2.5.3 Global Baby Doll Sale Price by Application (2018-2023)

3 GLOBAL BABY DOLL BY COMPANY



- 3.1 Global Baby Doll Breakdown Data by Company
 - 3.1.1 Global Baby Doll Annual Sales by Company (2018-2023)
 - 3.1.2 Global Baby Doll Sales Market Share by Company (2018-2023)
- 3.2 Global Baby Doll Annual Revenue by Company (2018-2023)
 - 3.2.1 Global Baby Doll Revenue by Company (2018-2023)
 - 3.2.2 Global Baby Doll Revenue Market Share by Company (2018-2023)
- 3.3 Global Baby Doll Sale Price by Company
- 3.4 Key Manufacturers Baby Doll Producing Area Distribution, Sales Area, Product Type
 - 3.4.1 Key Manufacturers Baby Doll Product Location Distribution
 - 3.4.2 Players Baby Doll Products Offered
- 3.5 Market Concentration Rate Analysis
 - 3.5.1 Competition Landscape Analysis
 - 3.5.2 Concentration Ratio (CR3, CR5 and CR10) & (2018-2023)
- 3.6 New Products and Potential Entrants
- 3.7 Mergers & Acquisitions, Expansion

4 WORLD HISTORIC REVIEW FOR BABY DOLL BY GEOGRAPHIC REGION

- 4.1 World Historic Baby Doll Market Size by Geographic Region (2018-2023)
- 4.1.1 Global Baby Doll Annual Sales by Geographic Region (2018-2023)
- 4.1.2 Global Baby Doll Annual Revenue by Geographic Region (2018-2023)
- 4.2 World Historic Baby Doll Market Size by Country/Region (2018-2023)
 - 4.2.1 Global Baby Doll Annual Sales by Country/Region (2018-2023)
 - 4.2.2 Global Baby Doll Annual Revenue by Country/Region (2018-2023)
- 4.3 Americas Baby Doll Sales Growth
- 4.4 APAC Baby Doll Sales Growth
- 4.5 Europe Baby Doll Sales Growth
- 4.6 Middle East & Africa Baby Doll Sales Growth

5 AMERICAS

- 5.1 Americas Baby Doll Sales by Country
 - 5.1.1 Americas Baby Doll Sales by Country (2018-2023)
 - 5.1.2 Americas Baby Doll Revenue by Country (2018-2023)
- 5.2 Americas Baby Doll Sales by Type
- 5.3 Americas Baby Doll Sales by Application
- 5.4 United States
- 5.5 Canada



- 5.6 Mexico
- 5.7 Brazil

6 APAC

- 6.1 APAC Baby Doll Sales by Region
 - 6.1.1 APAC Baby Doll Sales by Region (2018-2023)
 - 6.1.2 APAC Baby Doll Revenue by Region (2018-2023)
- 6.2 APAC Baby Doll Sales by Type
- 6.3 APAC Baby Doll Sales by Application
- 6.4 China
- 6.5 Japan
- 6.6 South Korea
- 6.7 Southeast Asia
- 6.8 India
- 6.9 Australia
- 6.10 China Taiwan

7 EUROPE

- 7.1 Europe Baby Doll by Country
 - 7.1.1 Europe Baby Doll Sales by Country (2018-2023)
- 7.1.2 Europe Baby Doll Revenue by Country (2018-2023)
- 7.2 Europe Baby Doll Sales by Type
- 7.3 Europe Baby Doll Sales by Application
- 7.4 Germany
- 7.5 France
- 7.6 UK
- 7.7 Italy
- 7.8 Russia

8 MIDDLE EAST & AFRICA

- 8.1 Middle East & Africa Baby Doll by Country
 - 8.1.1 Middle East & Africa Baby Doll Sales by Country (2018-2023)
 - 8.1.2 Middle East & Africa Baby Doll Revenue by Country (2018-2023)
- 8.2 Middle East & Africa Baby Doll Sales by Type
- 8.3 Middle East & Africa Baby Doll Sales by Application
- 8.4 Egypt



- 8.5 South Africa
- 8.6 Israel
- 8.7 Turkey
- 8.8 GCC Countries

9 MARKET DRIVERS, CHALLENGES AND TRENDS

- 9.1 Market Drivers & Growth Opportunities
- 9.2 Market Challenges & Risks
- 9.3 Industry Trends

10 MANUFACTURING COST STRUCTURE ANALYSIS

- 10.1 Raw Material and Suppliers
- 10.2 Manufacturing Cost Structure Analysis of Baby Doll
- 10.3 Manufacturing Process Analysis of Baby Doll
- 10.4 Industry Chain Structure of Baby Doll

11 MARKETING, DISTRIBUTORS AND CUSTOMER

- 11.1 Sales Channel
 - 11.1.1 Direct Channels
 - 11.1.2 Indirect Channels
- 11.2 Baby Doll Distributors
- 11.3 Baby Doll Customer

12 WORLD FORECAST REVIEW FOR BABY DOLL BY GEOGRAPHIC REGION

- 12.1 Global Baby Doll Market Size Forecast by Region
 - 12.1.1 Global Baby Doll Forecast by Region (2024-2029)
- 12.1.2 Global Baby Doll Annual Revenue Forecast by Region (2024-2029)
- 12.2 Americas Forecast by Country
- 12.3 APAC Forecast by Region
- 12.4 Europe Forecast by Country
- 12.5 Middle East & Africa Forecast by Country
- 12.6 Global Baby Doll Forecast by Type
- 12.7 Global Baby Doll Forecast by Application

13 KEY PLAYERS ANALYSIS



13.1 Hasbro

- 13.1.1 Hasbro Company Information
- 13.1.2 Hasbro Baby Doll Product Portfolios and Specifications
- 13.1.3 Hasbro Baby Doll Sales, Revenue, Price and Gross Margin (2018-2023)
- 13.1.4 Hasbro Main Business Overview
- 13.1.5 Hasbro Latest Developments
- 13.2 Jakks Pacific
 - 13.2.1 Jakks Pacific Company Information
 - 13.2.2 Jakks Pacific Baby Doll Product Portfolios and Specifications
 - 13.2.3 Jakks Pacific Baby Doll Sales, Revenue, Price and Gross Margin (2018-2023)
 - 13.2.4 Jakks Pacific Main Business Overview
 - 13.2.5 Jakks Pacific Latest Developments
- 13.3 Mattel
 - 13.3.1 Mattel Company Information
 - 13.3.2 Mattel Baby Doll Product Portfolios and Specifications
 - 13.3.3 Mattel Baby Doll Sales, Revenue, Price and Gross Margin (2018-2023)
 - 13.3.4 Mattel Main Business Overview
 - 13.3.5 Mattel Latest Developments
- 13.4 Disney
 - 13.4.1 Disney Company Information
 - 13.4.2 Disney Baby Doll Product Portfolios and Specifications
 - 13.4.3 Disney Baby Doll Sales, Revenue, Price and Gross Margin (2018-2023)
 - 13.4.4 Disney Main Business Overview
 - 13.4.5 Disney Latest Developments
- 13.5 HABA
 - 13.5.1 HABA Company Information
 - 13.5.2 HABA Baby Doll Product Portfolios and Specifications
 - 13.5.3 HABA Baby Doll Sales, Revenue, Price and Gross Margin (2018-2023)
 - 13.5.4 HABA Main Business Overview
 - 13.5.5 HABA Latest Developments
- 13.6 Tru Kids
- 13.6.1 Tru Kids Company Information
- 13.6.2 Tru Kids Baby Doll Product Portfolios and Specifications
- 13.6.3 Tru Kids Baby Doll Sales, Revenue, Price and Gross Margin (2018-2023)
- 13.6.4 Tru Kids Main Business Overview
- 13.6.5 Tru Kids Latest Developments
- 13.7 Winarea
- 13.7.1 Winarea Company Information



- 13.7.2 Winarea Baby Doll Product Portfolios and Specifications
- 13.7.3 Winarea Baby Doll Sales, Revenue, Price and Gross Margin (2018-2023)
- 13.7.4 Winarea Main Business Overview
- 13.7.5 Winarea Latest Developments
- 13.8 MGA Entertainment
 - 13.8.1 MGA Entertainment Company Information
 - 13.8.2 MGA Entertainment Baby Doll Product Portfolios and Specifications
- 13.8.3 MGA Entertainment Baby Doll Sales, Revenue, Price and Gross Margin (2018-2023)
- 13.8.4 MGA Entertainment Main Business Overview
- 13.8.5 MGA Entertainment Latest Developments
- 13.9 Madame Alexander
 - 13.9.1 Madame Alexander Company Information
 - 13.9.2 Madame Alexander Baby Doll Product Portfolios and Specifications
- 13.9.3 Madame Alexander Baby Doll Sales, Revenue, Price and Gross Margin (2018-2023)
 - 13.9.4 Madame Alexander Main Business Overview
 - 13.9.5 Madame Alexander Latest Developments
- 13.10 Melissa & Doug
- 13.10.1 Melissa & Doug Company Information
- 13.10.2 Melissa & Doug Baby Doll Product Portfolios and Specifications
- 13.10.3 Melissa & Doug Baby Doll Sales, Revenue, Price and Gross Margin (2018-2023)
 - 13.10.4 Melissa & Doug Main Business Overview
 - 13.10.5 Melissa & Doug Latest Developments
- 13.11 Bandai
 - 13.11.1 Bandai Company Information
 - 13.11.2 Bandai Baby Doll Product Portfolios and Specifications
 - 13.11.3 Bandai Baby Doll Sales, Revenue, Price and Gross Margin (2018-2023)
 - 13.11.4 Bandai Main Business Overview
 - 13.11.5 Bandai Latest Developments
- 13.12 Lammily
 - 13.12.1 Lammily Company Information
 - 13.12.2 Lammily Baby Doll Product Portfolios and Specifications
 - 13.12.3 Lammily Baby Doll Sales, Revenue, Price and Gross Margin (2018-2023)
 - 13.12.4 Lammily Main Business Overview
- 13.12.5 Lammily Latest Developments
- 13.13 Miniland
- 13.13.1 Miniland Company Information



- 13.13.2 Miniland Baby Doll Product Portfolios and Specifications
- 13.13.3 Miniland Baby Doll Sales, Revenue, Price and Gross Margin (2018-2023)
- 13.13.4 Miniland Main Business Overview
- 13.13.5 Miniland Latest Developments
- 13.14 Maison Battat
 - 13.14.1 Maison Battat Company Information
 - 13.14.2 Maison Battat Baby Doll Product Portfolios and Specifications
 - 13.14.3 Maison Battat Baby Doll Sales, Revenue, Price and Gross Margin (2018-2023)
 - 13.14.4 Maison Battat Main Business Overview
- 13.14.5 Maison Battat Latest Developments
- 13.15 LEGO
 - 13.15.1 LEGO Company Information
 - 13.15.2 LEGO Baby Doll Product Portfolios and Specifications
 - 13.15.3 LEGO Baby Doll Sales, Revenue, Price and Gross Margin (2018-2023)
 - 13.15.4 LEGO Main Business Overview
 - 13.15.5 LEGO Latest Developments

14 RESEARCH FINDINGS AND CONCLUSION



List Of Tables

LIST OF TABLES

- Table 1. Baby Doll Annual Sales CAGR by Geographic Region (2018, 2022 & 2029) & (\$ millions)
- Table 2. Baby Doll Annual Sales CAGR by Country/Region (2018, 2022 & 2029) & (\$ millions)
- Table 3. Major Players of Soft Body Doll
- Table 4. Major Players of Hard Body Doll
- Table 5. Major Players of Electronic Doll
- Table 6. Global Baby Doll Sales by Type (2018-2023) & (K Units)
- Table 7. Global Baby Doll Sales Market Share by Type (2018-2023)
- Table 8. Global Baby Doll Revenue by Type (2018-2023) & (\$ million)
- Table 9. Global Baby Doll Revenue Market Share by Type (2018-2023)
- Table 10. Global Baby Doll Sale Price by Type (2018-2023) & (US\$/Unit)
- Table 11. Global Baby Doll Sales by Application (2018-2023) & (K Units)
- Table 12. Global Baby Doll Sales Market Share by Application (2018-2023)
- Table 13. Global Baby Doll Revenue by Application (2018-2023)
- Table 14. Global Baby Doll Revenue Market Share by Application (2018-2023)
- Table 15. Global Baby Doll Sale Price by Application (2018-2023) & (US\$/Unit)
- Table 16. Global Baby Doll Sales by Company (2018-2023) & (K Units)
- Table 17. Global Baby Doll Sales Market Share by Company (2018-2023)
- Table 18. Global Baby Doll Revenue by Company (2018-2023) (\$ Millions)
- Table 19. Global Baby Doll Revenue Market Share by Company (2018-2023)
- Table 20. Global Baby Doll Sale Price by Company (2018-2023) & (US\$/Unit)
- Table 21. Key Manufacturers Baby Doll Producing Area Distribution and Sales Area
- Table 22. Players Baby Doll Products Offered
- Table 23. Baby Doll Concentration Ratio (CR3, CR5 and CR10) & (2018-2023)
- Table 24. New Products and Potential Entrants
- Table 25. Mergers & Acquisitions, Expansion
- Table 26. Global Baby Doll Sales by Geographic Region (2018-2023) & (K Units)
- Table 27. Global Baby Doll Sales Market Share Geographic Region (2018-2023)
- Table 28. Global Baby Doll Revenue by Geographic Region (2018-2023) & (\$ millions)
- Table 29. Global Baby Doll Revenue Market Share by Geographic Region (2018-2023)
- Table 30. Global Baby Doll Sales by Country/Region (2018-2023) & (K Units)
- Table 31. Global Baby Doll Sales Market Share by Country/Region (2018-2023)
- Table 32. Global Baby Doll Revenue by Country/Region (2018-2023) & (\$ millions)
- Table 33. Global Baby Doll Revenue Market Share by Country/Region (2018-2023)



- Table 34. Americas Baby Doll Sales by Country (2018-2023) & (K Units)
- Table 35. Americas Baby Doll Sales Market Share by Country (2018-2023)
- Table 36. Americas Baby Doll Revenue by Country (2018-2023) & (\$ Millions)
- Table 37. Americas Baby Doll Revenue Market Share by Country (2018-2023)
- Table 38. Americas Baby Doll Sales by Type (2018-2023) & (K Units)
- Table 39. Americas Baby Doll Sales by Application (2018-2023) & (K Units)
- Table 40. APAC Baby Doll Sales by Region (2018-2023) & (K Units)
- Table 41. APAC Baby Doll Sales Market Share by Region (2018-2023)
- Table 42. APAC Baby Doll Revenue by Region (2018-2023) & (\$ Millions)
- Table 43. APAC Baby Doll Revenue Market Share by Region (2018-2023)
- Table 44. APAC Baby Doll Sales by Type (2018-2023) & (K Units)
- Table 45. APAC Baby Doll Sales by Application (2018-2023) & (K Units)
- Table 46. Europe Baby Doll Sales by Country (2018-2023) & (K Units)
- Table 47. Europe Baby Doll Sales Market Share by Country (2018-2023)
- Table 48. Europe Baby Doll Revenue by Country (2018-2023) & (\$ Millions)
- Table 49. Europe Baby Doll Revenue Market Share by Country (2018-2023)
- Table 50. Europe Baby Doll Sales by Type (2018-2023) & (K Units)
- Table 51. Europe Baby Doll Sales by Application (2018-2023) & (K Units)
- Table 52. Middle East & Africa Baby Doll Sales by Country (2018-2023) & (K Units)
- Table 53. Middle East & Africa Baby Doll Sales Market Share by Country (2018-2023)
- Table 54. Middle East & Africa Baby Doll Revenue by Country (2018-2023) & (\$ Millions)
- Table 55. Middle East & Africa Baby Doll Revenue Market Share by Country (2018-2023)
- Table 56. Middle East & Africa Baby Doll Sales by Type (2018-2023) & (K Units)
- Table 57. Middle East & Africa Baby Doll Sales by Application (2018-2023) & (K Units)
- Table 58. Key Market Drivers & Growth Opportunities of Baby Doll
- Table 59. Key Market Challenges & Risks of Baby Doll
- Table 60. Key Industry Trends of Baby Doll
- Table 61. Baby Doll Raw Material
- Table 62. Key Suppliers of Raw Materials
- Table 63. Baby Doll Distributors List
- Table 64. Baby Doll Customer List
- Table 65. Global Baby Doll Sales Forecast by Region (2024-2029) & (K Units)
- Table 66. Global Baby Doll Revenue Forecast by Region (2024-2029) & (\$ millions)
- Table 67. Americas Baby Doll Sales Forecast by Country (2024-2029) & (K Units)
- Table 68. Americas Baby Doll Revenue Forecast by Country (2024-2029) & (\$ millions)
- Table 69. APAC Baby Doll Sales Forecast by Region (2024-2029) & (K Units)
- Table 70. APAC Baby Doll Revenue Forecast by Region (2024-2029) & (\$ millions)



- Table 71. Europe Baby Doll Sales Forecast by Country (2024-2029) & (K Units)
- Table 72. Europe Baby Doll Revenue Forecast by Country (2024-2029) & (\$ millions)
- Table 73. Middle East & Africa Baby Doll Sales Forecast by Country (2024-2029) & (K Units)
- Table 74. Middle East & Africa Baby Doll Revenue Forecast by Country (2024-2029) & (\$ millions)
- Table 75. Global Baby Doll Sales Forecast by Type (2024-2029) & (K Units)
- Table 76. Global Baby Doll Revenue Forecast by Type (2024-2029) & (\$ Millions)
- Table 77. Global Baby Doll Sales Forecast by Application (2024-2029) & (K Units)
- Table 78. Global Baby Doll Revenue Forecast by Application (2024-2029) & (\$ Millions)
- Table 79. Hasbro Basic Information, Baby Doll Manufacturing Base, Sales Area and Its Competitors
- Table 80. Hasbro Baby Doll Product Portfolios and Specifications
- Table 81. Hasbro Baby Doll Sales (K Units), Revenue (\$ Million), Price (US\$/Unit) and Gross Margin (2018-2023)
- Table 82. Hasbro Main Business
- Table 83. Hasbro Latest Developments
- Table 84. Jakks Pacific Basic Information, Baby Doll Manufacturing Base, Sales Area and Its Competitors
- Table 85. Jakks Pacific Baby Doll Product Portfolios and Specifications
- Table 86. Jakks Pacific Baby Doll Sales (K Units), Revenue (\$ Million), Price (US\$/Unit) and Gross Margin (2018-2023)
- Table 87. Jakks Pacific Main Business
- Table 88. Jakks Pacific Latest Developments
- Table 89. Mattel Basic Information, Baby Doll Manufacturing Base, Sales Area and Its Competitors
- Table 90. Mattel Baby Doll Product Portfolios and Specifications
- Table 91. Mattel Baby Doll Sales (K Units), Revenue (\$ Million), Price (US\$/Unit) and Gross Margin (2018-2023)
- Table 92. Mattel Main Business
- Table 93. Mattel Latest Developments
- Table 94. Disney Basic Information, Baby Doll Manufacturing Base, Sales Area and Its Competitors
- Table 95. Disney Baby Doll Product Portfolios and Specifications
- Table 96. Disney Baby Doll Sales (K Units), Revenue (\$ Million), Price (US\$/Unit) and Gross Margin (2018-2023)
- Table 97. Disney Main Business
- Table 98. Disney Latest Developments
- Table 99. HABA Basic Information, Baby Doll Manufacturing Base, Sales Area and Its



Competitors

Table 100. HABA Baby Doll Product Portfolios and Specifications

Table 101. HABA Baby Doll Sales (K Units), Revenue (\$ Million), Price (US\$/Unit) and Gross Margin (2018-2023)

Table 102. HABA Main Business

Table 103. HABA Latest Developments

Table 104. Tru Kids Basic Information, Baby Doll Manufacturing Base, Sales Area and Its Competitors

Table 105. Tru Kids Baby Doll Product Portfolios and Specifications

Table 106. Tru Kids Baby Doll Sales (K Units), Revenue (\$ Million), Price (US\$/Unit) and Gross Margin (2018-2023)

Table 107. Tru Kids Main Business

Table 108. Tru Kids Latest Developments

Table 109. Winarea Basic Information, Baby Doll Manufacturing Base, Sales Area and Its Competitors

Table 110. Winarea Baby Doll Product Portfolios and Specifications

Table 111. Winarea Baby Doll Sales (K Units), Revenue (\$ Million), Price (US\$/Unit) and Gross Margin (2018-2023)

Table 112. Winarea Main Business

Table 113. Winarea Latest Developments

Table 114. MGA Entertainment Basic Information, Baby Doll Manufacturing Base, Sales Area and Its Competitors

Table 115. MGA Entertainment Baby Doll Product Portfolios and Specifications

Table 116. MGA Entertainment Baby Doll Sales (K Units), Revenue (\$ Million), Price (US\$/Unit) and Gross Margin (2018-2023)

Table 117. MGA Entertainment Main Business

Table 118. MGA Entertainment Latest Developments

Table 119. Madame Alexander Basic Information, Baby Doll Manufacturing Base, Sales Area and Its Competitors

Table 120. Madame Alexander Baby Doll Product Portfolios and Specifications

Table 121. Madame Alexander Baby Doll Sales (K Units), Revenue (\$ Million), Price (US\$/Unit) and Gross Margin (2018-2023)

Table 122. Madame Alexander Main Business

Table 123. Madame Alexander Latest Developments

Table 124. Melissa & Doug Basic Information, Baby Doll Manufacturing Base, Sales Area and Its Competitors

Table 125. Melissa & Doug Baby Doll Product Portfolios and Specifications

Table 126. Melissa & Doug Baby Doll Sales (K Units), Revenue (\$ Million), Price (US\$/Unit) and Gross Margin (2018-2023)



- Table 127. Melissa & Doug Main Business
- Table 128. Melissa & Doug Latest Developments
- Table 129. Bandai Basic Information, Baby Doll Manufacturing Base, Sales Area and Its Competitors
- Table 130. Bandai Baby Doll Product Portfolios and Specifications
- Table 131. Bandai Baby Doll Sales (K Units), Revenue (\$ Million), Price (US\$/Unit) and Gross Margin (2018-2023)
- Table 132. Bandai Main Business
- Table 133. Bandai Latest Developments
- Table 134. Lammily Basic Information, Baby Doll Manufacturing Base, Sales Area and Its Competitors
- Table 135. Lammily Baby Doll Product Portfolios and Specifications
- Table 136. Lammily Baby Doll Sales (K Units), Revenue (\$ Million), Price (US\$/Unit) and Gross Margin (2018-2023)
- Table 137. Lammily Main Business
- Table 138. Lammily Latest Developments
- Table 139. Miniland Basic Information, Baby Doll Manufacturing Base, Sales Area and Its Competitors
- Table 140. Miniland Baby Doll Product Portfolios and Specifications
- Table 141. Miniland Baby Doll Sales (K Units), Revenue (\$ Million), Price (US\$/Unit) and Gross Margin (2018-2023)
- Table 142. Miniland Main Business
- Table 143. Miniland Latest Developments
- Table 144. Maison Battat Basic Information, Baby Doll Manufacturing Base, Sales Area and Its Competitors
- Table 145. Maison Battat Baby Doll Product Portfolios and Specifications
- Table 146. Maison Battat Baby Doll Sales (K Units), Revenue (\$ Million), Price
- (US\$/Unit) and Gross Margin (2018-2023)
- Table 147. Maison Battat Main Business
- Table 148. Maison Battat Latest Developments
- Table 149. LEGO Basic Information, Baby Doll Manufacturing Base, Sales Area and Its Competitors
- Table 150. LEGO Baby Doll Product Portfolios and Specifications
- Table 151. LEGO Baby Doll Sales (K Units), Revenue (\$ Million), Price (US\$/Unit) and Gross Margin (2018-2023)
- Table 152. LEGO Main Business
- Table 153. LEGO Latest Developments



List Of Figures

LIST OF FIGURES

- Figure 1. Picture of Baby Doll
- Figure 2. Baby Doll Report Years Considered
- Figure 3. Research Objectives
- Figure 4. Research Methodology
- Figure 5. Research Process and Data Source
- Figure 6. Global Baby Doll Sales Growth Rate 2018-2029 (K Units)
- Figure 7. Global Baby Doll Revenue Growth Rate 2018-2029 (\$ Millions)
- Figure 8. Baby Doll Sales by Region (2018, 2022 & 2029) & (\$ Millions)
- Figure 9. Product Picture of Soft Body Doll
- Figure 10. Product Picture of Hard Body Doll
- Figure 11. Product Picture of Electronic Doll
- Figure 12. Global Baby Doll Sales Market Share by Type in 2022
- Figure 13. Global Baby Doll Revenue Market Share by Type (2018-2023)
- Figure 14. Baby Doll Consumed in Online Sales
- Figure 15. Global Baby Doll Market: Online Sales (2018-2023) & (K Units)
- Figure 16. Baby Doll Consumed in Offline Sales
- Figure 17. Global Baby Doll Market: Offline Sales (2018-2023) & (K Units)
- Figure 18. Global Baby Doll Sales Market Share by Application (2022)
- Figure 19. Global Baby Doll Revenue Market Share by Application in 2022
- Figure 20. Baby Doll Sales Market by Company in 2022 (K Units)
- Figure 21. Global Baby Doll Sales Market Share by Company in 2022
- Figure 22. Baby Doll Revenue Market by Company in 2022 (\$ Million)
- Figure 23. Global Baby Doll Revenue Market Share by Company in 2022
- Figure 24. Global Baby Doll Sales Market Share by Geographic Region (2018-2023)
- Figure 25. Global Baby Doll Revenue Market Share by Geographic Region in 2022
- Figure 26. Americas Baby Doll Sales 2018-2023 (K Units)
- Figure 27. Americas Baby Doll Revenue 2018-2023 (\$ Millions)
- Figure 28. APAC Baby Doll Sales 2018-2023 (K Units)
- Figure 29. APAC Baby Doll Revenue 2018-2023 (\$ Millions)
- Figure 30. Europe Baby Doll Sales 2018-2023 (K Units)
- Figure 31. Europe Baby Doll Revenue 2018-2023 (\$ Millions)
- Figure 32. Middle East & Africa Baby Doll Sales 2018-2023 (K Units)
- Figure 33. Middle East & Africa Baby Doll Revenue 2018-2023 (\$ Millions)
- Figure 34. Americas Baby Doll Sales Market Share by Country in 2022
- Figure 35. Americas Baby Doll Revenue Market Share by Country in 2022



- Figure 36. Americas Baby Doll Sales Market Share by Type (2018-2023)
- Figure 37. Americas Baby Doll Sales Market Share by Application (2018-2023)
- Figure 38. United States Baby Doll Revenue Growth 2018-2023 (\$ Millions)
- Figure 39. Canada Baby Doll Revenue Growth 2018-2023 (\$ Millions)
- Figure 40. Mexico Baby Doll Revenue Growth 2018-2023 (\$ Millions)
- Figure 41. Brazil Baby Doll Revenue Growth 2018-2023 (\$ Millions)
- Figure 42. APAC Baby Doll Sales Market Share by Region in 2022
- Figure 43. APAC Baby Doll Revenue Market Share by Regions in 2022
- Figure 44. APAC Baby Doll Sales Market Share by Type (2018-2023)
- Figure 45. APAC Baby Doll Sales Market Share by Application (2018-2023)
- Figure 46. China Baby Doll Revenue Growth 2018-2023 (\$ Millions)
- Figure 47. Japan Baby Doll Revenue Growth 2018-2023 (\$ Millions)
- Figure 48. South Korea Baby Doll Revenue Growth 2018-2023 (\$ Millions)
- Figure 49. Southeast Asia Baby Doll Revenue Growth 2018-2023 (\$ Millions)
- Figure 50. India Baby Doll Revenue Growth 2018-2023 (\$ Millions)
- Figure 51. Australia Baby Doll Revenue Growth 2018-2023 (\$ Millions)
- Figure 52. China Taiwan Baby Doll Revenue Growth 2018-2023 (\$ Millions)
- Figure 53. Europe Baby Doll Sales Market Share by Country in 2022
- Figure 54. Europe Baby Doll Revenue Market Share by Country in 2022
- Figure 55. Europe Baby Doll Sales Market Share by Type (2018-2023)
- Figure 56. Europe Baby Doll Sales Market Share by Application (2018-2023)
- Figure 57. Germany Baby Doll Revenue Growth 2018-2023 (\$ Millions)
- Figure 58. France Baby Doll Revenue Growth 2018-2023 (\$ Millions)
- Figure 59. UK Baby Doll Revenue Growth 2018-2023 (\$ Millions)
- Figure 60. Italy Baby Doll Revenue Growth 2018-2023 (\$ Millions)
- Figure 61. Russia Baby Doll Revenue Growth 2018-2023 (\$ Millions)
- Figure 62. Middle East & Africa Baby Doll Sales Market Share by Country in 2022
- Figure 63. Middle East & Africa Baby Doll Revenue Market Share by Country in 2022
- Figure 64. Middle East & Africa Baby Doll Sales Market Share by Type (2018-2023)
- Figure 65. Middle East & Africa Baby Doll Sales Market Share by Application (2018-2023)
- Figure 66. Egypt Baby Doll Revenue Growth 2018-2023 (\$ Millions)
- Figure 67. South Africa Baby Doll Revenue Growth 2018-2023 (\$ Millions)
- Figure 68. Israel Baby Doll Revenue Growth 2018-2023 (\$ Millions)
- Figure 69. Turkey Baby Doll Revenue Growth 2018-2023 (\$ Millions)
- Figure 70. GCC Country Baby Doll Revenue Growth 2018-2023 (\$ Millions)
- Figure 71. Manufacturing Cost Structure Analysis of Baby Doll in 2022
- Figure 72. Manufacturing Process Analysis of Baby Doll
- Figure 73. Industry Chain Structure of Baby Doll



- Figure 74. Channels of Distribution
- Figure 75. Global Baby Doll Sales Market Forecast by Region (2024-2029)
- Figure 76. Global Baby Doll Revenue Market Share Forecast by Region (2024-2029)
- Figure 77. Global Baby Doll Sales Market Share Forecast by Type (2024-2029)
- Figure 78. Global Baby Doll Revenue Market Share Forecast by Type (2024-2029)
- Figure 79. Global Baby Doll Sales Market Share Forecast by Application (2024-2029)
- Figure 80. Global Baby Doll Revenue Market Share Forecast by Application (2024-2029)



I would like to order

Product name: Global Baby Doll Market Growth 2023-2029

Product link: https://marketpublishers.com/r/GF3491A4D9EFEN.html

Price: US\$ 3,660.00 (Single User License / Electronic Delivery)

If you want to order Corporate License or Hard Copy, please, contact our Customer

Service:

info@marketpublishers.com

Payment

To pay by Credit Card (Visa, MasterCard, American Express, PayPal), please, click button on product page https://marketpublishers.com/r/GF3491A4D9EFEN.html

To pay by Wire Transfer, please, fill in your contact details in the form below:

First name:		
Last name:		
Email:		
Company:		
Address:		
City:		
Zip code:		
Country:		
Tel:		
Fax:		
Your message:		
	**All fields are required	
	Custumer signature	

Please, note that by ordering from marketpublishers.com you are agreeing to our Terms & Conditions at https://marketpublishers.com/docs/terms.html

To place an order via fax simply print this form, fill in the information below and fax the completed form to +44 20 7900 3970