

Global B5 Face Creams Market Growth 2024-2030

https://marketpublishers.com/r/GD799E349309EN.html

Date: June 2024

Pages: 115

Price: US\$ 3,660.00 (Single User License)

ID: GD799E349309EN

Abstracts

The report requires updating with new data and is sent in 48 hours after order is placed.

According to our LPI (LP Information) latest study, the global B5 Face Creams market size was valued at US\$ million in 2023. With growing demand in downstream market, the B5 Face Creams is forecast to a readjusted size of US\$ million by 2030 with a CAGR of % during review period.

The research report highlights the growth potential of the global B5 Face Creams market. B5 Face Creams are expected to show stable growth in the future market. However, product differentiation, reducing costs, and supply chain optimization remain crucial for the widespread adoption of B5 Face Creams. Market players need to invest in research and development, forge strategic partnerships, and align their offerings with evolving consumer preferences to capitalize on the immense opportunities presented by the B5 Face Creams market.

B5 Face Creams

Key Features:

The report on B5 Face Creams market reflects various aspects and provide valuable insights into the industry.

Market Size and Growth: The research report provide an overview of the current size and growth of the B5 Face Creams market. It may include historical data, market segmentation by Type (e.g., B5 Only, Composite Ingredients), and regional breakdowns.

Market Drivers and Challenges: The report can identify and analyse the factors driving



the growth of the B5 Face Creams market, such as government regulations, environmental concerns, technological advancements, and changing consumer preferences. It can also highlight the challenges faced by the industry, including infrastructure limitations, range anxiety, and high upfront costs.

Competitive Landscape: The research report provides analysis of the competitive landscape within the B5 Face Creams market. It includes profiles of key players, their market share, strategies, and product offerings. The report can also highlight emerging players and their potential impact on the market.

Technological Developments: The research report can delve into the latest technological developments in the B5 Face Creams industry. This include advancements in B5 Face Creams technology, B5 Face Creams new entrants, B5 Face Creams new investment, and other innovations that are shaping the future of B5 Face Creams.

Downstream Procumbent Preference: The report can shed light on customer procumbent behaviour and adoption trends in the B5 Face Creams market. It includes factors influencing customer 'purchasing decisions, preferences for B5 Face Creams product.

Government Policies and Incentives: The research report analyse the impact of government policies and incentives on the B5 Face Creams market. This may include an assessment of regulatory frameworks, subsidies, tax incentives, and other measures aimed at promoting B5 Face Creams market. The report also evaluates the effectiveness of these policies in driving market growth.

Environmental Impact and Sustainability: The research report assess the environmental impact and sustainability aspects of the B5 Face Creams market.

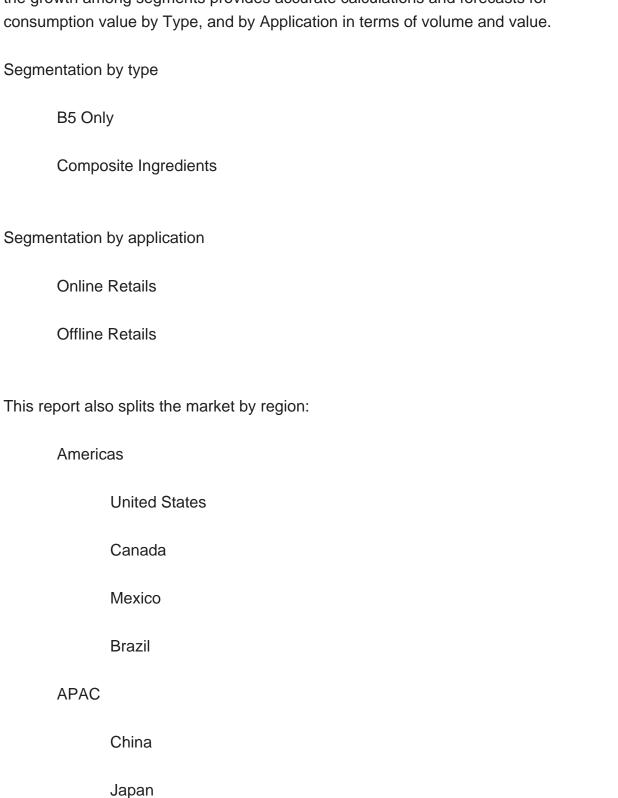
Market Forecasts and Future Outlook: Based on the analysis conducted, the research report provide market forecasts and outlook for the B5 Face Creams industry. This includes projections of market size, growth rates, regional trends, and predictions on technological advancements and policy developments.

Recommendations and Opportunities: The report conclude with recommendations for industry stakeholders, policymakers, and investors. It highlights potential opportunities for market players to capitalize on emerging trends, overcome challenges, and contribute to the growth and development of the B5 Face Creams market.

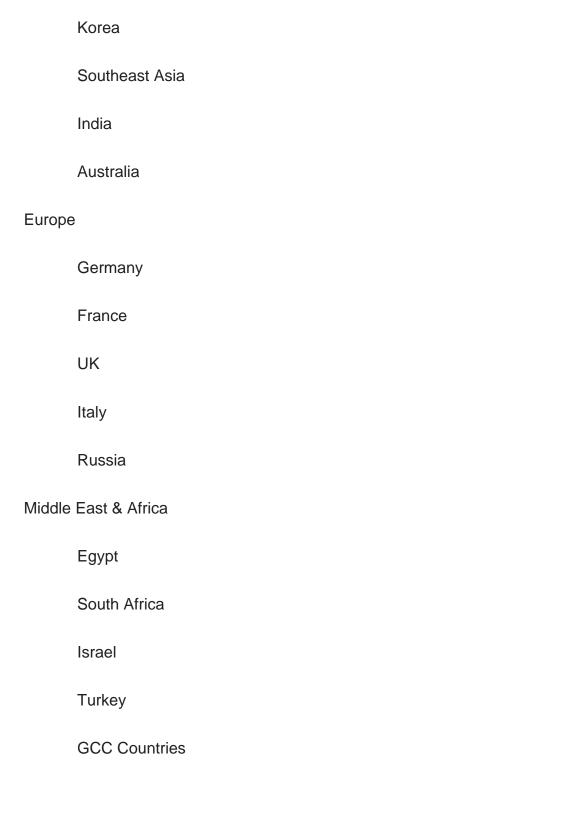


Market Segmentation:

B5 Face Creams market is split by Type and by Application. For the period 2019-2030, the growth among segments provides accurate calculations and forecasts for consumption value by Type, and by Application in terms of volume and value.



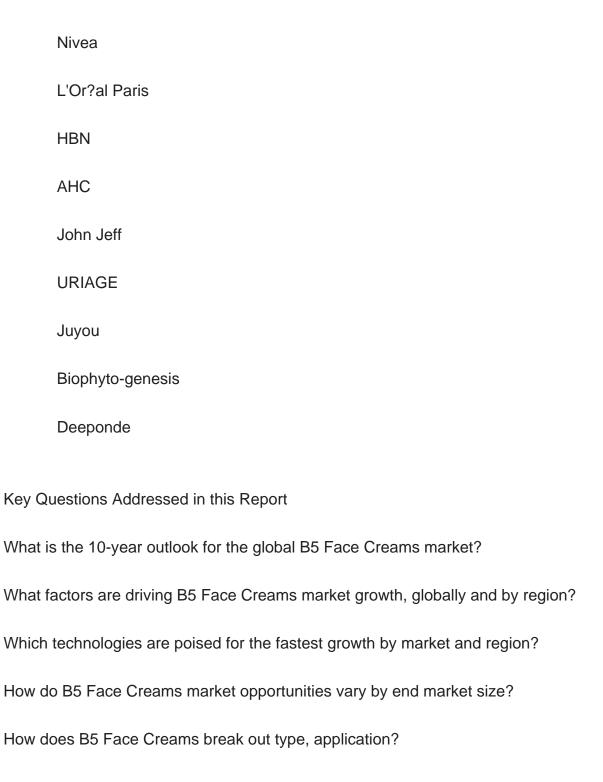




The below companies that are profiled have been selected based on inputs gathered from primary experts and analyzing the company's coverage, product portfolio, its market penetration.

La Roche Posay







Contents

1 SCOPE OF THE REPORT

- 1.1 Market Introduction
- 1.2 Years Considered
- 1.3 Research Objectives
- 1.4 Market Research Methodology
- 1.5 Research Process and Data Source
- 1.6 Economic Indicators
- 1.7 Currency Considered
- 1.8 Market Estimation Caveats

2 EXECUTIVE SUMMARY

- 2.1 World Market Overview
 - 2.1.1 Global B5 Face Creams Annual Sales 2019-2030
- 2.1.2 World Current & Future Analysis for B5 Face Creams by Geographic Region, 2019, 2023 & 2030
- 2.1.3 World Current & Future Analysis for B5 Face Creams by Country/Region, 2019, 2023 & 2030
- 2.2 B5 Face Creams Segment by Type
 - 2.2.1 B5 Only
 - 2.2.2 Composite Ingredients
- 2.3 B5 Face Creams Sales by Type
 - 2.3.1 Global B5 Face Creams Sales Market Share by Type (2019-2024)
 - 2.3.2 Global B5 Face Creams Revenue and Market Share by Type (2019-2024)
 - 2.3.3 Global B5 Face Creams Sale Price by Type (2019-2024)
- 2.4 B5 Face Creams Segment by Application
 - 2.4.1 Online Retails
 - 2.4.2 Offline Retails
- 2.5 B5 Face Creams Sales by Application
 - 2.5.1 Global B5 Face Creams Sale Market Share by Application (2019-2024)
 - 2.5.2 Global B5 Face Creams Revenue and Market Share by Application (2019-2024)
 - 2.5.3 Global B5 Face Creams Sale Price by Application (2019-2024)

3 GLOBAL B5 FACE CREAMS BY COMPANY

3.1 Global B5 Face Creams Breakdown Data by Company



- 3.1.1 Global B5 Face Creams Annual Sales by Company (2019-2024)
- 3.1.2 Global B5 Face Creams Sales Market Share by Company (2019-2024)
- 3.2 Global B5 Face Creams Annual Revenue by Company (2019-2024)
 - 3.2.1 Global B5 Face Creams Revenue by Company (2019-2024)
- 3.2.2 Global B5 Face Creams Revenue Market Share by Company (2019-2024)
- 3.3 Global B5 Face Creams Sale Price by Company
- 3.4 Key Manufacturers B5 Face Creams Producing Area Distribution, Sales Area, Product Type
- 3.4.1 Key Manufacturers B5 Face Creams Product Location Distribution
- 3.4.2 Players B5 Face Creams Products Offered
- 3.5 Market Concentration Rate Analysis
 - 3.5.1 Competition Landscape Analysis
 - 3.5.2 Concentration Ratio (CR3, CR5 and CR10) & (2019-2024)
- 3.6 New Products and Potential Entrants
- 3.7 Mergers & Acquisitions, Expansion

4 WORLD HISTORIC REVIEW FOR B5 FACE CREAMS BY GEOGRAPHIC REGION

- 4.1 World Historic B5 Face Creams Market Size by Geographic Region (2019-2024)
- 4.1.1 Global B5 Face Creams Annual Sales by Geographic Region (2019-2024)
- 4.1.2 Global B5 Face Creams Annual Revenue by Geographic Region (2019-2024)
- 4.2 World Historic B5 Face Creams Market Size by Country/Region (2019-2024)
 - 4.2.1 Global B5 Face Creams Annual Sales by Country/Region (2019-2024)
- 4.2.2 Global B5 Face Creams Annual Revenue by Country/Region (2019-2024)
- 4.3 Americas B5 Face Creams Sales Growth
- 4.4 APAC B5 Face Creams Sales Growth
- 4.5 Europe B5 Face Creams Sales Growth
- 4.6 Middle East & Africa B5 Face Creams Sales Growth

5 AMERICAS

- 5.1 Americas B5 Face Creams Sales by Country
 - 5.1.1 Americas B5 Face Creams Sales by Country (2019-2024)
 - 5.1.2 Americas B5 Face Creams Revenue by Country (2019-2024)
- 5.2 Americas B5 Face Creams Sales by Type
- 5.3 Americas B5 Face Creams Sales by Application
- 5.4 United States
- 5.5 Canada
- 5.6 Mexico



5.7 Brazil

6 APAC

- 6.1 APAC B5 Face Creams Sales by Region
 - 6.1.1 APAC B5 Face Creams Sales by Region (2019-2024)
 - 6.1.2 APAC B5 Face Creams Revenue by Region (2019-2024)
- 6.2 APAC B5 Face Creams Sales by Type
- 6.3 APAC B5 Face Creams Sales by Application
- 6.4 China
- 6.5 Japan
- 6.6 South Korea
- 6.7 Southeast Asia
- 6.8 India
- 6.9 Australia
- 6.10 China Taiwan

7 EUROPE

- 7.1 Europe B5 Face Creams by Country
 - 7.1.1 Europe B5 Face Creams Sales by Country (2019-2024)
 - 7.1.2 Europe B5 Face Creams Revenue by Country (2019-2024)
- 7.2 Europe B5 Face Creams Sales by Type
- 7.3 Europe B5 Face Creams Sales by Application
- 7.4 Germany
- 7.5 France
- 7.6 UK
- 7.7 Italy
- 7.8 Russia

8 MIDDLE EAST & AFRICA

- 8.1 Middle East & Africa B5 Face Creams by Country
 - 8.1.1 Middle East & Africa B5 Face Creams Sales by Country (2019-2024)
 - 8.1.2 Middle East & Africa B5 Face Creams Revenue by Country (2019-2024)
- 8.2 Middle East & Africa B5 Face Creams Sales by Type
- 8.3 Middle East & Africa B5 Face Creams Sales by Application
- 8.4 Egypt
- 8.5 South Africa



- 8.6 Israel
- 8.7 Turkey
- 8.8 GCC Countries

9 MARKET DRIVERS, CHALLENGES AND TRENDS

- 9.1 Market Drivers & Growth Opportunities
- 9.2 Market Challenges & Risks
- 9.3 Industry Trends

10 MANUFACTURING COST STRUCTURE ANALYSIS

- 10.1 Raw Material and Suppliers
- 10.2 Manufacturing Cost Structure Analysis of B5 Face Creams
- 10.3 Manufacturing Process Analysis of B5 Face Creams
- 10.4 Industry Chain Structure of B5 Face Creams

11 MARKETING, DISTRIBUTORS AND CUSTOMER

- 11.1 Sales Channel
 - 11.1.1 Direct Channels
 - 11.1.2 Indirect Channels
- 11.2 B5 Face Creams Distributors
- 11.3 B5 Face Creams Customer

12 WORLD FORECAST REVIEW FOR B5 FACE CREAMS BY GEOGRAPHIC REGION

- 12.1 Global B5 Face Creams Market Size Forecast by Region
 - 12.1.1 Global B5 Face Creams Forecast by Region (2025-2030)
 - 12.1.2 Global B5 Face Creams Annual Revenue Forecast by Region (2025-2030)
- 12.2 Americas Forecast by Country
- 12.3 APAC Forecast by Region
- 12.4 Europe Forecast by Country
- 12.5 Middle East & Africa Forecast by Country
- 12.6 Global B5 Face Creams Forecast by Type
- 12.7 Global B5 Face Creams Forecast by Application

13 KEY PLAYERS ANALYSIS



- 13.1 La Roche Posay
 - 13.1.1 La Roche Posay Company Information
 - 13.1.2 La Roche Posay B5 Face Creams Product Portfolios and Specifications
- 13.1.3 La Roche Posay B5 Face Creams Sales, Revenue, Price and Gross Margin (2019-2024)
 - 13.1.4 La Roche Posay Main Business Overview
 - 13.1.5 La Roche Posay Latest Developments
- 13.2 Nivea
 - 13.2.1 Nivea Company Information
 - 13.2.2 Nivea B5 Face Creams Product Portfolios and Specifications
 - 13.2.3 Nivea B5 Face Creams Sales, Revenue, Price and Gross Margin (2019-2024)
 - 13.2.4 Nivea Main Business Overview
 - 13.2.5 Nivea Latest Developments
- 13.3 L'Or?al Paris
 - 13.3.1 L'Or?al Paris Company Information
 - 13.3.2 L'Or?al Paris B5 Face Creams Product Portfolios and Specifications
- 13.3.3 L'Or?al Paris B5 Face Creams Sales, Revenue, Price and Gross Margin (2019-2024)
 - 13.3.4 L'Or?al Paris Main Business Overview
 - 13.3.5 L'Or?al Paris Latest Developments
- 13.4 HBN
 - 13.4.1 HBN Company Information
 - 13.4.2 HBN B5 Face Creams Product Portfolios and Specifications
 - 13.4.3 HBN B5 Face Creams Sales, Revenue, Price and Gross Margin (2019-2024)
 - 13.4.4 HBN Main Business Overview
 - 13.4.5 HBN Latest Developments
- 13.5 AHC
 - 13.5.1 AHC Company Information
 - 13.5.2 AHC B5 Face Creams Product Portfolios and Specifications
 - 13.5.3 AHC B5 Face Creams Sales, Revenue, Price and Gross Margin (2019-2024)
 - 13.5.4 AHC Main Business Overview
 - 13.5.5 AHC Latest Developments
- 13.6 John Jeff
- 13.6.1 John Jeff Company Information
- 13.6.2 John Jeff B5 Face Creams Product Portfolios and Specifications
- 13.6.3 John Jeff B5 Face Creams Sales, Revenue, Price and Gross Margin
- (2019-2024)
 - 13.6.4 John Jeff Main Business Overview



13.6.5 John Jeff Latest Developments

13.7 URIAGE

- 13.7.1 URIAGE Company Information
- 13.7.2 URIAGE B5 Face Creams Product Portfolios and Specifications
- 13.7.3 URIAGE B5 Face Creams Sales, Revenue, Price and Gross Margin (2019-2024)
 - 13.7.4 URIAGE Main Business Overview
 - 13.7.5 URIAGE Latest Developments
- 13.8 Juyou
 - 13.8.1 Juyou Company Information
 - 13.8.2 Juyou B5 Face Creams Product Portfolios and Specifications
 - 13.8.3 Juyou B5 Face Creams Sales, Revenue, Price and Gross Margin (2019-2024)
 - 13.8.4 Juyou Main Business Overview
 - 13.8.5 Juyou Latest Developments
- 13.9 Biophyto-genesis
 - 13.9.1 Biophyto-genesis Company Information
 - 13.9.2 Biophyto-genesis B5 Face Creams Product Portfolios and Specifications
- 13.9.3 Biophyto-genesis B5 Face Creams Sales, Revenue, Price and Gross Margin (2019-2024)
 - 13.9.4 Biophyto-genesis Main Business Overview
 - 13.9.5 Biophyto-genesis Latest Developments
- 13.10 Deeponde
 - 13.10.1 Deeponde Company Information
 - 13.10.2 Deeponde B5 Face Creams Product Portfolios and Specifications
- 13.10.3 Deeponde B5 Face Creams Sales, Revenue, Price and Gross Margin (2019-2024)
 - 13.10.4 Deeponde Main Business Overview
 - 13.10.5 Deeponde Latest Developments

14 RESEARCH FINDINGS AND CONCLUSION



List Of Tables

LIST OF TABLES

- Table 1. B5 Face Creams Annual Sales CAGR by Geographic Region (2019, 2023 & 2030) & (\$ millions)
- Table 2. B5 Face Creams Annual Sales CAGR by Country/Region (2019, 2023 & 2030) & (\$ millions)
- Table 3. Major Players of B5 Only
- Table 4. Major Players of Composite Ingredients
- Table 5. Global B5 Face Creams Sales by Type (2019-2024) & (K Units)
- Table 6. Global B5 Face Creams Sales Market Share by Type (2019-2024)
- Table 7. Global B5 Face Creams Revenue by Type (2019-2024) & (\$ million)
- Table 8. Global B5 Face Creams Revenue Market Share by Type (2019-2024)
- Table 9. Global B5 Face Creams Sale Price by Type (2019-2024) & (USD/Unit)
- Table 10. Global B5 Face Creams Sales by Application (2019-2024) & (K Units)
- Table 11. Global B5 Face Creams Sales Market Share by Application (2019-2024)
- Table 12. Global B5 Face Creams Revenue by Application (2019-2024)
- Table 13. Global B5 Face Creams Revenue Market Share by Application (2019-2024)
- Table 14. Global B5 Face Creams Sale Price by Application (2019-2024) & (USD/Unit)
- Table 15. Global B5 Face Creams Sales by Company (2019-2024) & (K Units)
- Table 16. Global B5 Face Creams Sales Market Share by Company (2019-2024)
- Table 17. Global B5 Face Creams Revenue by Company (2019-2024) (\$ Millions)
- Table 18. Global B5 Face Creams Revenue Market Share by Company (2019-2024)
- Table 19. Global B5 Face Creams Sale Price by Company (2019-2024) & (USD/Unit)
- Table 20. Key Manufacturers B5 Face Creams Producing Area Distribution and Sales Area
- Table 21. Players B5 Face Creams Products Offered
- Table 22. B5 Face Creams Concentration Ratio (CR3, CR5 and CR10) & (2019-2024)
- Table 23. New Products and Potential Entrants
- Table 24. Mergers & Acquisitions, Expansion
- Table 25. Global B5 Face Creams Sales by Geographic Region (2019-2024) & (K Units)
- Table 26. Global B5 Face Creams Sales Market Share Geographic Region (2019-2024)
- Table 27. Global B5 Face Creams Revenue by Geographic Region (2019-2024) & (\$ millions)
- Table 28. Global B5 Face Creams Revenue Market Share by Geographic Region (2019-2024)
- Table 29. Global B5 Face Creams Sales by Country/Region (2019-2024) & (K Units)
- Table 30. Global B5 Face Creams Sales Market Share by Country/Region (2019-2024)



- Table 31. Global B5 Face Creams Revenue by Country/Region (2019-2024) & (\$ millions)
- Table 32. Global B5 Face Creams Revenue Market Share by Country/Region (2019-2024)
- Table 33. Americas B5 Face Creams Sales by Country (2019-2024) & (K Units)
- Table 34. Americas B5 Face Creams Sales Market Share by Country (2019-2024)
- Table 35. Americas B5 Face Creams Revenue by Country (2019-2024) & (\$ Millions)
- Table 36. Americas B5 Face Creams Revenue Market Share by Country (2019-2024)
- Table 37. Americas B5 Face Creams Sales by Type (2019-2024) & (K Units)
- Table 38. Americas B5 Face Creams Sales by Application (2019-2024) & (K Units)
- Table 39. APAC B5 Face Creams Sales by Region (2019-2024) & (K Units)
- Table 40. APAC B5 Face Creams Sales Market Share by Region (2019-2024)
- Table 41. APAC B5 Face Creams Revenue by Region (2019-2024) & (\$ Millions)
- Table 42. APAC B5 Face Creams Revenue Market Share by Region (2019-2024)
- Table 43. APAC B5 Face Creams Sales by Type (2019-2024) & (K Units)
- Table 44. APAC B5 Face Creams Sales by Application (2019-2024) & (K Units)
- Table 45. Europe B5 Face Creams Sales by Country (2019-2024) & (K Units)
- Table 46. Europe B5 Face Creams Sales Market Share by Country (2019-2024)
- Table 47. Europe B5 Face Creams Revenue by Country (2019-2024) & (\$ Millions)
- Table 48. Europe B5 Face Creams Revenue Market Share by Country (2019-2024)
- Table 49. Europe B5 Face Creams Sales by Type (2019-2024) & (K Units)
- Table 50. Europe B5 Face Creams Sales by Application (2019-2024) & (K Units)
- Table 51. Middle East & Africa B5 Face Creams Sales by Country (2019-2024) & (K Units)
- Table 52. Middle East & Africa B5 Face Creams Sales Market Share by Country (2019-2024)
- Table 53. Middle East & Africa B5 Face Creams Revenue by Country (2019-2024) & (\$ Millions)
- Table 54. Middle East & Africa B5 Face Creams Revenue Market Share by Country (2019-2024)
- Table 55. Middle East & Africa B5 Face Creams Sales by Type (2019-2024) & (K Units)
- Table 56. Middle East & Africa B5 Face Creams Sales by Application (2019-2024) & (K Units)
- Table 57. Key Market Drivers & Growth Opportunities of B5 Face Creams
- Table 58. Key Market Challenges & Risks of B5 Face Creams
- Table 59. Key Industry Trends of B5 Face Creams
- Table 60. B5 Face Creams Raw Material
- Table 61. Key Suppliers of Raw Materials
- Table 62. B5 Face Creams Distributors List



- Table 63. B5 Face Creams Customer List
- Table 64. Global B5 Face Creams Sales Forecast by Region (2025-2030) & (K Units)
- Table 65. Global B5 Face Creams Revenue Forecast by Region (2025-2030) & (\$ millions)
- Table 66. Americas B5 Face Creams Sales Forecast by Country (2025-2030) & (K Units)
- Table 67. Americas B5 Face Creams Revenue Forecast by Country (2025-2030) & (\$ millions)
- Table 68. APAC B5 Face Creams Sales Forecast by Region (2025-2030) & (K Units)
- Table 69. APAC B5 Face Creams Revenue Forecast by Region (2025-2030) & (\$ millions)
- Table 70. Europe B5 Face Creams Sales Forecast by Country (2025-2030) & (K Units)
- Table 71. Europe B5 Face Creams Revenue Forecast by Country (2025-2030) & (\$ millions)
- Table 72. Middle East & Africa B5 Face Creams Sales Forecast by Country (2025-2030) & (K Units)
- Table 73. Middle East & Africa B5 Face Creams Revenue Forecast by Country (2025-2030) & (\$ millions)
- Table 74. Global B5 Face Creams Sales Forecast by Type (2025-2030) & (K Units)
- Table 75. Global B5 Face Creams Revenue Forecast by Type (2025-2030) & (\$ Millions)
- Table 76. Global B5 Face Creams Sales Forecast by Application (2025-2030) & (K Units)
- Table 77. Global B5 Face Creams Revenue Forecast by Application (2025-2030) & (\$ Millions)
- Table 78. La Roche Posay Basic Information, B5 Face Creams Manufacturing Base, Sales Area and Its Competitors
- Table 79. La Roche Posay B5 Face Creams Product Portfolios and Specifications
- Table 80. La Roche Posay B5 Face Creams Sales (K Units), Revenue (\$ Million), Price (USD/Unit) and Gross Margin (2019-2024)
- Table 81. La Roche Posay Main Business
- Table 82. La Roche Posay Latest Developments
- Table 83. Nivea Basic Information, B5 Face Creams Manufacturing Base, Sales Area and Its Competitors
- Table 84. Nivea B5 Face Creams Product Portfolios and Specifications
- Table 85. Nivea B5 Face Creams Sales (K Units), Revenue (\$ Million), Price (USD/Unit) and Gross Margin (2019-2024)
- Table 86. Nivea Main Business
- Table 87. Nivea Latest Developments



Table 88. L'Or?al Paris Basic Information, B5 Face Creams Manufacturing Base, Sales Area and Its Competitors

Table 89. L'Or?al Paris B5 Face Creams Product Portfolios and Specifications

Table 90. L'Or?al Paris B5 Face Creams Sales (K Units), Revenue (\$ Million), Price (USD/Unit) and Gross Margin (2019-2024)

Table 91. L'Or?al Paris Main Business

Table 92. L'Or?al Paris Latest Developments

Table 93. HBN Basic Information, B5 Face Creams Manufacturing Base, Sales Area and Its Competitors

Table 94. HBN B5 Face Creams Product Portfolios and Specifications

Table 95. HBN B5 Face Creams Sales (K Units), Revenue (\$ Million), Price (USD/Unit) and Gross Margin (2019-2024)

Table 96. HBN Main Business

Table 97. HBN Latest Developments

Table 98. AHC Basic Information, B5 Face Creams Manufacturing Base, Sales Area and Its Competitors

Table 99. AHC B5 Face Creams Product Portfolios and Specifications

Table 100. AHC B5 Face Creams Sales (K Units), Revenue (\$ Million), Price (USD/Unit) and Gross Margin (2019-2024)

Table 101. AHC Main Business

Table 102. AHC Latest Developments

Table 103. John Jeff Basic Information, B5 Face Creams Manufacturing Base, Sales Area and Its Competitors

Table 104. John Jeff B5 Face Creams Product Portfolios and Specifications

Table 105. John Jeff B5 Face Creams Sales (K Units), Revenue (\$ Million), Price (USD/Unit) and Gross Margin (2019-2024)

Table 106. John Jeff Main Business

Table 107. John Jeff Latest Developments

Table 108. URIAGE Basic Information, B5 Face Creams Manufacturing Base, Sales Area and Its Competitors

Table 109. URIAGE B5 Face Creams Product Portfolios and Specifications

Table 110. URIAGE B5 Face Creams Sales (K Units), Revenue (\$ Million), Price (USD/Unit) and Gross Margin (2019-2024)

Table 111. URIAGE Main Business

Table 112. URIAGE Latest Developments

Table 113. Juyou Basic Information, B5 Face Creams Manufacturing Base, Sales Area and Its Competitors

Table 114. Juyou B5 Face Creams Product Portfolios and Specifications

Table 115. Juyou B5 Face Creams Sales (K Units), Revenue (\$ Million), Price



(USD/Unit) and Gross Margin (2019-2024)

Table 116. Juyou Main Business

Table 117. Juyou Latest Developments

Table 118. Biophyto-genesis Basic Information, B5 Face Creams Manufacturing Base,

Sales Area and Its Competitors

Table 119. Biophyto-genesis B5 Face Creams Product Portfolios and Specifications

Table 120. Biophyto-genesis B5 Face Creams Sales (K Units), Revenue (\$ Million),

Price (USD/Unit) and Gross Margin (2019-2024)

Table 121. Biophyto-genesis Main Business

Table 122. Biophyto-genesis Latest Developments

Table 123. Deeponde Basic Information, B5 Face Creams Manufacturing Base, Sales

Area and Its Competitors

Table 124. Deeponde B5 Face Creams Product Portfolios and Specifications

Table 125. Deeponde B5 Face Creams Sales (K Units), Revenue (\$ Million), Price

(USD/Unit) and Gross Margin (2019-2024)

Table 126. Deeponde Main Business

Table 127. Deeponde Latest Developments



List Of Figures

LIST OF FIGURES

- Figure 1. Picture of B5 Face Creams
- Figure 2. B5 Face Creams Report Years Considered
- Figure 3. Research Objectives
- Figure 4. Research Methodology
- Figure 5. Research Process and Data Source
- Figure 6. Global B5 Face Creams Sales Growth Rate 2019-2030 (K Units)
- Figure 7. Global B5 Face Creams Revenue Growth Rate 2019-2030 (\$ Millions)
- Figure 8. B5 Face Creams Sales by Region (2019, 2023 & 2030) & (\$ Millions)
- Figure 9. Product Picture of B5 Only
- Figure 10. Product Picture of Composite Ingredients
- Figure 11. Global B5 Face Creams Sales Market Share by Type in 2023
- Figure 12. Global B5 Face Creams Revenue Market Share by Type (2019-2024)
- Figure 13. B5 Face Creams Consumed in Online Retails
- Figure 14. Global B5 Face Creams Market: Online Retails (2019-2024) & (K Units)
- Figure 15. B5 Face Creams Consumed in Offline Retails
- Figure 16. Global B5 Face Creams Market: Offline Retails (2019-2024) & (K Units)
- Figure 17. Global B5 Face Creams Sales Market Share by Application (2023)
- Figure 18. Global B5 Face Creams Revenue Market Share by Application in 2023
- Figure 19. B5 Face Creams Sales Market by Company in 2023 (K Units)
- Figure 20. Global B5 Face Creams Sales Market Share by Company in 2023
- Figure 21. B5 Face Creams Revenue Market by Company in 2023 (\$ Million)
- Figure 22. Global B5 Face Creams Revenue Market Share by Company in 2023
- Figure 23. Global B5 Face Creams Sales Market Share by Geographic Region (2019-2024)
- Figure 24. Global B5 Face Creams Revenue Market Share by Geographic Region in 2023
- Figure 25. Americas B5 Face Creams Sales 2019-2024 (K Units)
- Figure 26. Americas B5 Face Creams Revenue 2019-2024 (\$ Millions)
- Figure 27. APAC B5 Face Creams Sales 2019-2024 (K Units)
- Figure 28. APAC B5 Face Creams Revenue 2019-2024 (\$ Millions)
- Figure 29. Europe B5 Face Creams Sales 2019-2024 (K Units)
- Figure 30. Europe B5 Face Creams Revenue 2019-2024 (\$ Millions)
- Figure 31. Middle East & Africa B5 Face Creams Sales 2019-2024 (K Units)
- Figure 32. Middle East & Africa B5 Face Creams Revenue 2019-2024 (\$ Millions)
- Figure 33. Americas B5 Face Creams Sales Market Share by Country in 2023



- Figure 34. Americas B5 Face Creams Revenue Market Share by Country in 2023
- Figure 35. Americas B5 Face Creams Sales Market Share by Type (2019-2024)
- Figure 36. Americas B5 Face Creams Sales Market Share by Application (2019-2024)
- Figure 37. United States B5 Face Creams Revenue Growth 2019-2024 (\$ Millions)
- Figure 38. Canada B5 Face Creams Revenue Growth 2019-2024 (\$ Millions)
- Figure 39. Mexico B5 Face Creams Revenue Growth 2019-2024 (\$ Millions)
- Figure 40. Brazil B5 Face Creams Revenue Growth 2019-2024 (\$ Millions)
- Figure 41. APAC B5 Face Creams Sales Market Share by Region in 2023
- Figure 42. APAC B5 Face Creams Revenue Market Share by Regions in 2023
- Figure 43. APAC B5 Face Creams Sales Market Share by Type (2019-2024)
- Figure 44. APAC B5 Face Creams Sales Market Share by Application (2019-2024)
- Figure 45. China B5 Face Creams Revenue Growth 2019-2024 (\$ Millions)
- Figure 46. Japan B5 Face Creams Revenue Growth 2019-2024 (\$ Millions)
- Figure 47. South Korea B5 Face Creams Revenue Growth 2019-2024 (\$ Millions)
- Figure 48. Southeast Asia B5 Face Creams Revenue Growth 2019-2024 (\$ Millions)
- Figure 49. India B5 Face Creams Revenue Growth 2019-2024 (\$ Millions)
- Figure 50. Australia B5 Face Creams Revenue Growth 2019-2024 (\$ Millions)
- Figure 51. China Taiwan B5 Face Creams Revenue Growth 2019-2024 (\$ Millions)
- Figure 52. Europe B5 Face Creams Sales Market Share by Country in 2023
- Figure 53. Europe B5 Face Creams Revenue Market Share by Country in 2023
- Figure 54. Europe B5 Face Creams Sales Market Share by Type (2019-2024)
- Figure 55. Europe B5 Face Creams Sales Market Share by Application (2019-2024)
- Figure 56. Germany B5 Face Creams Revenue Growth 2019-2024 (\$ Millions)
- Figure 57. France B5 Face Creams Revenue Growth 2019-2024 (\$ Millions)
- Figure 58. UK B5 Face Creams Revenue Growth 2019-2024 (\$ Millions)
- Figure 59. Italy B5 Face Creams Revenue Growth 2019-2024 (\$ Millions)
- Figure 60. Russia B5 Face Creams Revenue Growth 2019-2024 (\$ Millions)
- Figure 61. Middle East & Africa B5 Face Creams Sales Market Share by Country in 2023
- Figure 62. Middle East & Africa B5 Face Creams Revenue Market Share by Country in 2023
- Figure 63. Middle East & Africa B5 Face Creams Sales Market Share by Type (2019-2024)
- Figure 64. Middle East & Africa B5 Face Creams Sales Market Share by Application (2019-2024)
- Figure 65. Egypt B5 Face Creams Revenue Growth 2019-2024 (\$ Millions)
- Figure 66. South Africa B5 Face Creams Revenue Growth 2019-2024 (\$ Millions)
- Figure 67. Israel B5 Face Creams Revenue Growth 2019-2024 (\$ Millions)
- Figure 68. Turkey B5 Face Creams Revenue Growth 2019-2024 (\$ Millions)



- Figure 69. GCC Country B5 Face Creams Revenue Growth 2019-2024 (\$ Millions)
- Figure 70. Manufacturing Cost Structure Analysis of B5 Face Creams in 2023
- Figure 71. Manufacturing Process Analysis of B5 Face Creams
- Figure 72. Industry Chain Structure of B5 Face Creams
- Figure 73. Channels of Distribution
- Figure 74. Global B5 Face Creams Sales Market Forecast by Region (2025-2030)
- Figure 75. Global B5 Face Creams Revenue Market Share Forecast by Region (2025-2030)
- Figure 76. Global B5 Face Creams Sales Market Share Forecast by Type (2025-2030)
- Figure 77. Global B5 Face Creams Revenue Market Share Forecast by Type (2025-2030)
- Figure 78. Global B5 Face Creams Sales Market Share Forecast by Application (2025-2030)
- Figure 79. Global B5 Face Creams Revenue Market Share Forecast by Application (2025-2030)



I would like to order

Product name: Global B5 Face Creams Market Growth 2024-2030

Product link: https://marketpublishers.com/r/GD799E349309EN.html

Price: US\$ 3,660.00 (Single User License / Electronic Delivery)

If you want to order Corporate License or Hard Copy, please, contact our Customer

Service:

info@marketpublishers.com

Payment

To pay by Credit Card (Visa, MasterCard, American Express, PayPal), please, click button on product page https://marketpublishers.com/r/GD799E349309EN.html

To pay by Wire Transfer, please, fill in your contact details in the form below:

First name:	
Last name:	
Email:	
Company:	
Address:	
City:	
Zip code:	
Country:	
Tel:	
Fax:	
Your message:	
	**All fields are required
	Custumer signature

Please, note that by ordering from marketpublishers.com you are agreeing to our Terms & Conditions at https://marketpublishers.com/docs/terms.html

To place an order via fax simply print this form, fill in the information below and fax the completed form to +44 20 7900 3970