

Global Axle Housing Market Growth 2024-2030

https://marketpublishers.com/r/G6CBB3D29FD0EN.html

Date: June 2024

Pages: 117

Price: US\$ 3,660.00 (Single User License)

ID: G6CBB3D29FD0EN

Abstracts

The report requires updating with new data and is sent in 48 hours after order is placed.

According to our LPI (LP Information) latest study, the global Axle Housing market size was valued at US\$ million in 2023. With growing demand in downstream market, the Axle Housing is forecast to a readjusted size of US\$ million by 2030 with a CAGR of % during review period.

The research report highlights the growth potential of the global Axle Housing market. Axle Housing are expected to show stable growth in the future market. However, product differentiation, reducing costs, and supply chain optimization remain crucial for the widespread adoption of Axle Housing. Market players need to invest in research and development, forge strategic partnerships, and align their offerings with evolving consumer preferences to capitalize on the immense opportunities presented by the Axle Housing market.

The axle housing is to install the main reducer, differential, half shaft, and wheel assembly base. Its main function is to support and protect the main reducer, differential and half shaft.

Key Features:

The report on Axle Housing market reflects various aspects and provide valuable insights into the industry.

Market Size and Growth: The research report provide an overview of the current size and growth of the Axle Housing market. It may include historical data, market segmentation by Type (e.g., Separable Axle Housing, Integral Axle Housing), and regional breakdowns.



Market Drivers and Challenges: The report can identify and analyse the factors driving the growth of the Axle Housing market, such as government regulations, environmental concerns, technological advancements, and changing consumer preferences. It can also highlight the challenges faced by the industry, including infrastructure limitations, range anxiety, and high upfront costs.

Competitive Landscape: The research report provides analysis of the competitive landscape within the Axle Housing market. It includes profiles of key players, their market share, strategies, and product offerings. The report can also highlight emerging players and their potential impact on the market.

Technological Developments: The research report can delve into the latest technological developments in the Axle Housing industry. This include advancements in Axle Housing technology, Axle Housing new entrants, Axle Housing new investment, and other innovations that are shaping the future of Axle Housing.

Downstream Procumbent Preference: The report can shed light on customer procumbent behaviour and adoption trends in the Axle Housing market. It includes factors influencing customer 'purchasing decisions, preferences for Axle Housing product.

Government Policies and Incentives: The research report analyse the impact of government policies and incentives on the Axle Housing market. This may include an assessment of regulatory frameworks, subsidies, tax incentives, and other measures aimed at promoting Axle Housing market. The report also evaluates the effectiveness of these policies in driving market growth.

Environmental Impact and Sustainability: The research report assess the environmental impact and sustainability aspects of the Axle Housing market.

Market Forecasts and Future Outlook: Based on the analysis conducted, the research report provide market forecasts and outlook for the Axle Housing industry. This includes projections of market size, growth rates, regional trends, and predictions on technological advancements and policy developments.

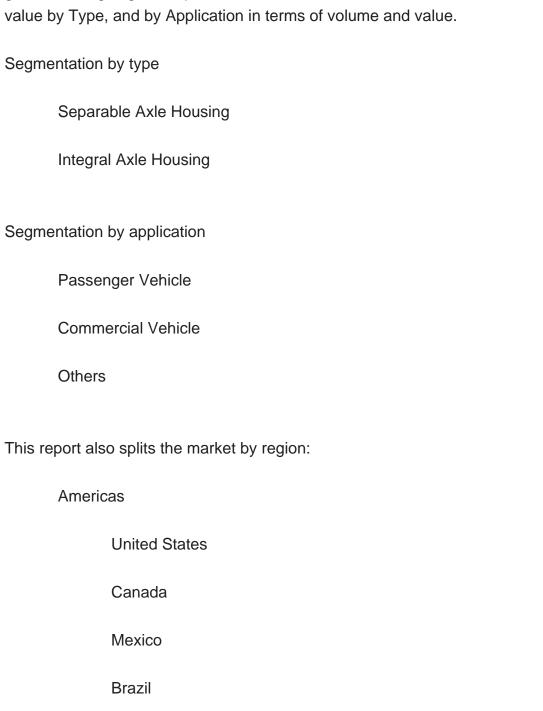
Recommendations and Opportunities: The report conclude with recommendations for industry stakeholders, policymakers, and investors. It highlights potential opportunities for market players to capitalize on emerging trends, overcome challenges, and



contribute to the growth and development of the Axle Housing market.

Market Segmentation:

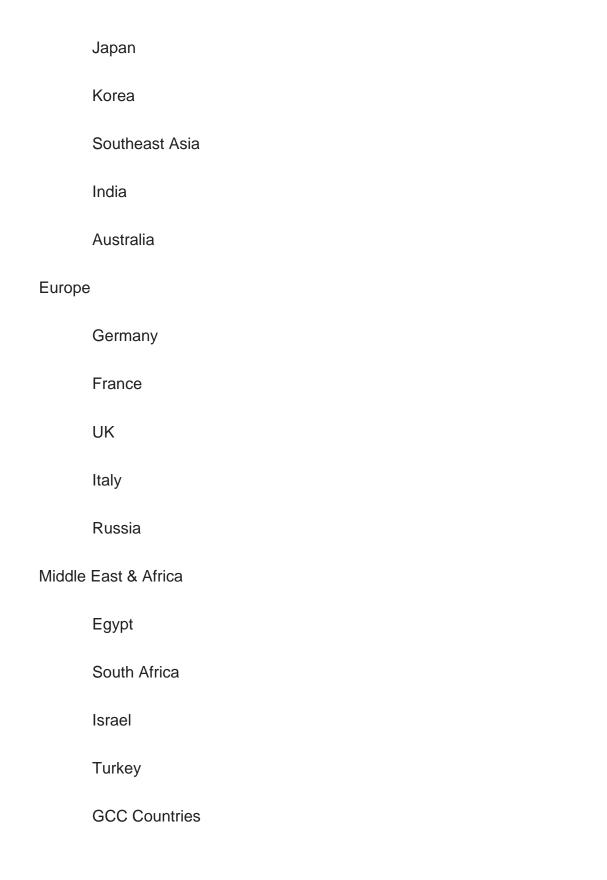
Axle Housing market is split by Type and by Application. For the period 2019-2030, the growth among segments provides accurate calculations and forecasts for consumption value by Type, and by Application in terms of volume and value.



China

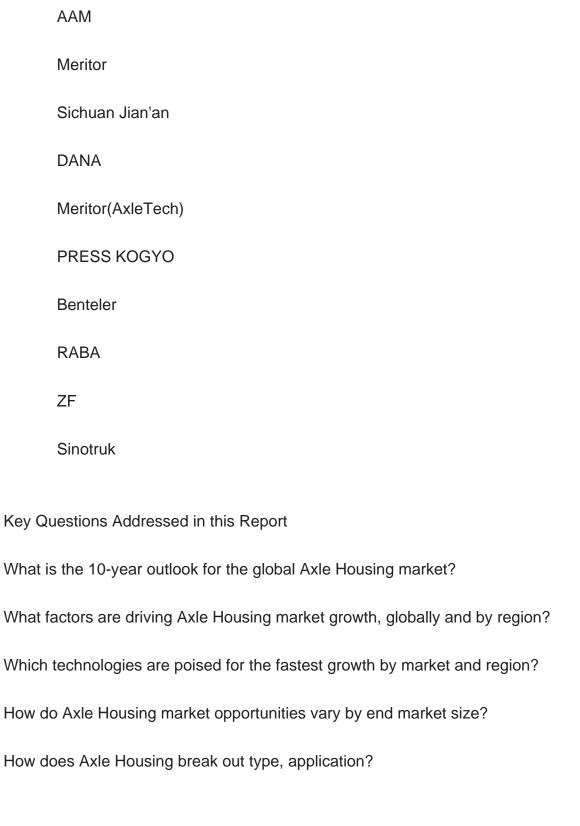
APAC





The below companies that are profiled have been selected based on inputs gathered from primary experts and analyzing the company's coverage, product portfolio, its market penetration.







Contents

1 SCOPE OF THE REPORT

- 1.1 Market Introduction
- 1.2 Years Considered
- 1.3 Research Objectives
- 1.4 Market Research Methodology
- 1.5 Research Process and Data Source
- 1.6 Economic Indicators
- 1.7 Currency Considered
- 1.8 Market Estimation Caveats

2 EXECUTIVE SUMMARY

- 2.1 World Market Overview
 - 2.1.1 Global Axle Housing Annual Sales 2019-2030
- 2.1.2 World Current & Future Analysis for Axle Housing by Geographic Region, 2019, 2023 & 2030
- 2.1.3 World Current & Future Analysis for Axle Housing by Country/Region, 2019, 2023 & 2030
- 2.2 Axle Housing Segment by Type
 - 2.2.1 Separable Axle Housing
 - 2.2.2 Integral Axle Housing
- 2.3 Axle Housing Sales by Type
 - 2.3.1 Global Axle Housing Sales Market Share by Type (2019-2024)
 - 2.3.2 Global Axle Housing Revenue and Market Share by Type (2019-2024)
 - 2.3.3 Global Axle Housing Sale Price by Type (2019-2024)
- 2.4 Axle Housing Segment by Application
 - 2.4.1 Passenger Vehicle
 - 2.4.2 Commercial Vehicle
 - 2.4.3 Others
- 2.5 Axle Housing Sales by Application
 - 2.5.1 Global Axle Housing Sale Market Share by Application (2019-2024)
 - 2.5.2 Global Axle Housing Revenue and Market Share by Application (2019-2024)
 - 2.5.3 Global Axle Housing Sale Price by Application (2019-2024)

3 GLOBAL AXLE HOUSING BY COMPANY



- 3.1 Global Axle Housing Breakdown Data by Company
 - 3.1.1 Global Axle Housing Annual Sales by Company (2019-2024)
 - 3.1.2 Global Axle Housing Sales Market Share by Company (2019-2024)
- 3.2 Global Axle Housing Annual Revenue by Company (2019-2024)
 - 3.2.1 Global Axle Housing Revenue by Company (2019-2024)
 - 3.2.2 Global Axle Housing Revenue Market Share by Company (2019-2024)
- 3.3 Global Axle Housing Sale Price by Company
- 3.4 Key Manufacturers Axle Housing Producing Area Distribution, Sales Area, Product Type
 - 3.4.1 Key Manufacturers Axle Housing Product Location Distribution
 - 3.4.2 Players Axle Housing Products Offered
- 3.5 Market Concentration Rate Analysis
 - 3.5.1 Competition Landscape Analysis
 - 3.5.2 Concentration Ratio (CR3, CR5 and CR10) & (2019-2024)
- 3.6 New Products and Potential Entrants
- 3.7 Mergers & Acquisitions, Expansion

4 WORLD HISTORIC REVIEW FOR AXLE HOUSING BY GEOGRAPHIC REGION

- 4.1 World Historic Axle Housing Market Size by Geographic Region (2019-2024)
- 4.1.1 Global Axle Housing Annual Sales by Geographic Region (2019-2024)
- 4.1.2 Global Axle Housing Annual Revenue by Geographic Region (2019-2024)
- 4.2 World Historic Axle Housing Market Size by Country/Region (2019-2024)
 - 4.2.1 Global Axle Housing Annual Sales by Country/Region (2019-2024)
 - 4.2.2 Global Axle Housing Annual Revenue by Country/Region (2019-2024)
- 4.3 Americas Axle Housing Sales Growth
- 4.4 APAC Axle Housing Sales Growth
- 4.5 Europe Axle Housing Sales Growth
- 4.6 Middle East & Africa Axle Housing Sales Growth

5 AMERICAS

- 5.1 Americas Axle Housing Sales by Country
 - 5.1.1 Americas Axle Housing Sales by Country (2019-2024)
 - 5.1.2 Americas Axle Housing Revenue by Country (2019-2024)
- 5.2 Americas Axle Housing Sales by Type
- 5.3 Americas Axle Housing Sales by Application
- 5.4 United States
- 5.5 Canada



- 5.6 Mexico
- 5.7 Brazil

6 APAC

- 6.1 APAC Axle Housing Sales by Region
 - 6.1.1 APAC Axle Housing Sales by Region (2019-2024)
 - 6.1.2 APAC Axle Housing Revenue by Region (2019-2024)
- 6.2 APAC Axle Housing Sales by Type
- 6.3 APAC Axle Housing Sales by Application
- 6.4 China
- 6.5 Japan
- 6.6 South Korea
- 6.7 Southeast Asia
- 6.8 India
- 6.9 Australia
- 6.10 China Taiwan

7 EUROPE

- 7.1 Europe Axle Housing by Country
 - 7.1.1 Europe Axle Housing Sales by Country (2019-2024)
 - 7.1.2 Europe Axle Housing Revenue by Country (2019-2024)
- 7.2 Europe Axle Housing Sales by Type
- 7.3 Europe Axle Housing Sales by Application
- 7.4 Germany
- 7.5 France
- 7.6 UK
- 7.7 Italy
- 7.8 Russia

8 MIDDLE EAST & AFRICA

- 8.1 Middle East & Africa Axle Housing by Country
 - 8.1.1 Middle East & Africa Axle Housing Sales by Country (2019-2024)
 - 8.1.2 Middle East & Africa Axle Housing Revenue by Country (2019-2024)
- 8.2 Middle East & Africa Axle Housing Sales by Type
- 8.3 Middle East & Africa Axle Housing Sales by Application
- 8.4 Egypt



- 8.5 South Africa
- 8.6 Israel
- 8.7 Turkey
- 8.8 GCC Countries

9 MARKET DRIVERS, CHALLENGES AND TRENDS

- 9.1 Market Drivers & Growth Opportunities
- 9.2 Market Challenges & Risks
- 9.3 Industry Trends

10 MANUFACTURING COST STRUCTURE ANALYSIS

- 10.1 Raw Material and Suppliers
- 10.2 Manufacturing Cost Structure Analysis of Axle Housing
- 10.3 Manufacturing Process Analysis of Axle Housing
- 10.4 Industry Chain Structure of Axle Housing

11 MARKETING, DISTRIBUTORS AND CUSTOMER

- 11.1 Sales Channel
 - 11.1.1 Direct Channels
 - 11.1.2 Indirect Channels
- 11.2 Axle Housing Distributors
- 11.3 Axle Housing Customer

12 WORLD FORECAST REVIEW FOR AXLE HOUSING BY GEOGRAPHIC REGION

- 12.1 Global Axle Housing Market Size Forecast by Region
 - 12.1.1 Global Axle Housing Forecast by Region (2025-2030)
 - 12.1.2 Global Axle Housing Annual Revenue Forecast by Region (2025-2030)
- 12.2 Americas Forecast by Country
- 12.3 APAC Forecast by Region
- 12.4 Europe Forecast by Country
- 12.5 Middle East & Africa Forecast by Country
- 12.6 Global Axle Housing Forecast by Type
- 12.7 Global Axle Housing Forecast by Application

13 KEY PLAYERS ANALYSIS



13.1 AAM

- 13.1.1 AAM Company Information
- 13.1.2 AAM Axle Housing Product Portfolios and Specifications
- 13.1.3 AAM Axle Housing Sales, Revenue, Price and Gross Margin (2019-2024)
- 13.1.4 AAM Main Business Overview
- 13.1.5 AAM Latest Developments
- 13.2 Meritor
 - 13.2.1 Meritor Company Information
 - 13.2.2 Meritor Axle Housing Product Portfolios and Specifications
 - 13.2.3 Meritor Axle Housing Sales, Revenue, Price and Gross Margin (2019-2024)
 - 13.2.4 Meritor Main Business Overview
 - 13.2.5 Meritor Latest Developments
- 13.3 Sichuan Jian'an
 - 13.3.1 Sichuan Jian'an Company Information
- 13.3.2 Sichuan Jian'an Axle Housing Product Portfolios and Specifications
- 13.3.3 Sichuan Jian'an Axle Housing Sales, Revenue, Price and Gross Margin (2019-2024)
 - 13.3.4 Sichuan Jian'an Main Business Overview
 - 13.3.5 Sichuan Jian'an Latest Developments
- 13.4 DANA
 - 13.4.1 DANA Company Information
 - 13.4.2 DANA Axle Housing Product Portfolios and Specifications
 - 13.4.3 DANA Axle Housing Sales, Revenue, Price and Gross Margin (2019-2024)
 - 13.4.4 DANA Main Business Overview
 - 13.4.5 DANA Latest Developments
- 13.5 Meritor(AxleTech)
 - 13.5.1 Meritor(AxleTech) Company Information
 - 13.5.2 Meritor(AxleTech) Axle Housing Product Portfolios and Specifications
- 13.5.3 Meritor(AxleTech) Axle Housing Sales, Revenue, Price and Gross Margin (2019-2024)
 - 13.5.4 Meritor(AxleTech) Main Business Overview
 - 13.5.5 Meritor(AxleTech) Latest Developments
- 13.6 PRESS KOGYO
 - 13.6.1 PRESS KOGYO Company Information
 - 13.6.2 PRESS KOGYO Axle Housing Product Portfolios and Specifications
- 13.6.3 PRESS KOGYO Axle Housing Sales, Revenue, Price and Gross Margin (2019-2024)
 - 13.6.4 PRESS KOGYO Main Business Overview



13.6.5 PRESS KOGYO Latest Developments

13.7 Benteler

- 13.7.1 Benteler Company Information
- 13.7.2 Benteler Axle Housing Product Portfolios and Specifications
- 13.7.3 Benteler Axle Housing Sales, Revenue, Price and Gross Margin (2019-2024)
- 13.7.4 Benteler Main Business Overview
- 13.7.5 Benteler Latest Developments

13.8 RABA

- 13.8.1 RABA Company Information
- 13.8.2 RABA Axle Housing Product Portfolios and Specifications
- 13.8.3 RABA Axle Housing Sales, Revenue, Price and Gross Margin (2019-2024)
- 13.8.4 RABA Main Business Overview
- 13.8.5 RABA Latest Developments

13.9 ZF

- 13.9.1 ZF Company Information
- 13.9.2 ZF Axle Housing Product Portfolios and Specifications
- 13.9.3 ZF Axle Housing Sales, Revenue, Price and Gross Margin (2019-2024)
- 13.9.4 ZF Main Business Overview
- 13.9.5 ZF Latest Developments

13.10 Sinotruk

- 13.10.1 Sinotruk Company Information
- 13.10.2 Sinotruk Axle Housing Product Portfolios and Specifications
- 13.10.3 Sinotruk Axle Housing Sales, Revenue, Price and Gross Margin (2019-2024)
- 13.10.4 Sinotruk Main Business Overview
- 13.10.5 Sinotruk Latest Developments

14 RESEARCH FINDINGS AND CONCLUSION



List Of Tables

LIST OF TABLES

- Table 1. Axle Housing Annual Sales CAGR by Geographic Region (2019, 2023 & 2030) & (\$ millions)
- Table 2. Axle Housing Annual Sales CAGR by Country/Region (2019, 2023 & 2030) & (\$ millions)
- Table 3. Major Players of Separable Axle Housing
- Table 4. Major Players of Integral Axle Housing
- Table 5. Global Axle Housing Sales by Type (2019-2024) & (K Units)
- Table 6. Global Axle Housing Sales Market Share by Type (2019-2024)
- Table 7. Global Axle Housing Revenue by Type (2019-2024) & (\$ million)
- Table 8. Global Axle Housing Revenue Market Share by Type (2019-2024)
- Table 9. Global Axle Housing Sale Price by Type (2019-2024) & (US\$/Unit)
- Table 10. Global Axle Housing Sales by Application (2019-2024) & (K Units)
- Table 11. Global Axle Housing Sales Market Share by Application (2019-2024)
- Table 12. Global Axle Housing Revenue by Application (2019-2024)
- Table 13. Global Axle Housing Revenue Market Share by Application (2019-2024)
- Table 14. Global Axle Housing Sale Price by Application (2019-2024) & (US\$/Unit)
- Table 15. Global Axle Housing Sales by Company (2019-2024) & (K Units)
- Table 16. Global Axle Housing Sales Market Share by Company (2019-2024)
- Table 17. Global Axle Housing Revenue by Company (2019-2024) (\$ Millions)
- Table 18. Global Axle Housing Revenue Market Share by Company (2019-2024)
- Table 19. Global Axle Housing Sale Price by Company (2019-2024) & (US\$/Unit)
- Table 20. Key Manufacturers Axle Housing Producing Area Distribution and Sales Area
- Table 21. Players Axle Housing Products Offered
- Table 22. Axle Housing Concentration Ratio (CR3, CR5 and CR10) & (2019-2024)
- Table 23. New Products and Potential Entrants
- Table 24. Mergers & Acquisitions, Expansion
- Table 25. Global Axle Housing Sales by Geographic Region (2019-2024) & (K Units)
- Table 26. Global Axle Housing Sales Market Share Geographic Region (2019-2024)
- Table 27. Global Axle Housing Revenue by Geographic Region (2019-2024) & (\$ millions)
- Table 28. Global Axle Housing Revenue Market Share by Geographic Region (2019-2024)
- Table 29. Global Axle Housing Sales by Country/Region (2019-2024) & (K Units)
- Table 30. Global Axle Housing Sales Market Share by Country/Region (2019-2024)
- Table 31. Global Axle Housing Revenue by Country/Region (2019-2024) & (\$ millions)



- Table 32. Global Axle Housing Revenue Market Share by Country/Region (2019-2024)
- Table 33. Americas Axle Housing Sales by Country (2019-2024) & (K Units)
- Table 34. Americas Axle Housing Sales Market Share by Country (2019-2024)
- Table 35. Americas Axle Housing Revenue by Country (2019-2024) & (\$ Millions)
- Table 36. Americas Axle Housing Revenue Market Share by Country (2019-2024)
- Table 37. Americas Axle Housing Sales by Type (2019-2024) & (K Units)
- Table 38. Americas Axle Housing Sales by Application (2019-2024) & (K Units)
- Table 39. APAC Axle Housing Sales by Region (2019-2024) & (K Units)
- Table 40. APAC Axle Housing Sales Market Share by Region (2019-2024)
- Table 41. APAC Axle Housing Revenue by Region (2019-2024) & (\$ Millions)
- Table 42. APAC Axle Housing Revenue Market Share by Region (2019-2024)
- Table 43. APAC Axle Housing Sales by Type (2019-2024) & (K Units)
- Table 44. APAC Axle Housing Sales by Application (2019-2024) & (K Units)
- Table 45. Europe Axle Housing Sales by Country (2019-2024) & (K Units)
- Table 46. Europe Axle Housing Sales Market Share by Country (2019-2024)
- Table 47. Europe Axle Housing Revenue by Country (2019-2024) & (\$ Millions)
- Table 48. Europe Axle Housing Revenue Market Share by Country (2019-2024)
- Table 49. Europe Axle Housing Sales by Type (2019-2024) & (K Units)
- Table 50. Europe Axle Housing Sales by Application (2019-2024) & (K Units)
- Table 51. Middle East & Africa Axle Housing Sales by Country (2019-2024) & (K Units)
- Table 52. Middle East & Africa Axle Housing Sales Market Share by Country (2019-2024)
- Table 53. Middle East & Africa Axle Housing Revenue by Country (2019-2024) & (\$ Millions)
- Table 54. Middle East & Africa Axle Housing Revenue Market Share by Country (2019-2024)
- Table 55. Middle East & Africa Axle Housing Sales by Type (2019-2024) & (K Units)
- Table 56. Middle East & Africa Axle Housing Sales by Application (2019-2024) & (K Units)
- Table 57. Key Market Drivers & Growth Opportunities of Axle Housing
- Table 58. Key Market Challenges & Risks of Axle Housing
- Table 59. Key Industry Trends of Axle Housing
- Table 60. Axle Housing Raw Material
- Table 61. Key Suppliers of Raw Materials
- Table 62. Axle Housing Distributors List
- Table 63. Axle Housing Customer List
- Table 64. Global Axle Housing Sales Forecast by Region (2025-2030) & (K Units)
- Table 65. Global Axle Housing Revenue Forecast by Region (2025-2030) & (\$ millions)
- Table 66. Americas Axle Housing Sales Forecast by Country (2025-2030) & (K Units)



- Table 67. Americas Axle Housing Revenue Forecast by Country (2025-2030) & (\$ millions)
- Table 68. APAC Axle Housing Sales Forecast by Region (2025-2030) & (K Units)
- Table 69. APAC Axle Housing Revenue Forecast by Region (2025-2030) & (\$ millions)
- Table 70. Europe Axle Housing Sales Forecast by Country (2025-2030) & (K Units)
- Table 71. Europe Axle Housing Revenue Forecast by Country (2025-2030) & (\$ millions)
- Table 72. Middle East & Africa Axle Housing Sales Forecast by Country (2025-2030) & (K Units)
- Table 73. Middle East & Africa Axle Housing Revenue Forecast by Country (2025-2030) & (\$ millions)
- Table 74. Global Axle Housing Sales Forecast by Type (2025-2030) & (K Units)
- Table 75. Global Axle Housing Revenue Forecast by Type (2025-2030) & (\$ Millions)
- Table 76. Global Axle Housing Sales Forecast by Application (2025-2030) & (K Units)
- Table 77. Global Axle Housing Revenue Forecast by Application (2025-2030) & (\$ Millions)
- Table 78. AAM Basic Information, Axle Housing Manufacturing Base, Sales Area and Its Competitors
- Table 79. AAM Axle Housing Product Portfolios and Specifications
- Table 80. AAM Axle Housing Sales (K Units), Revenue (\$ Million), Price (US\$/Unit) and Gross Margin (2019-2024)
- Table 81. AAM Main Business
- Table 82. AAM Latest Developments
- Table 83. Meritor Basic Information, Axle Housing Manufacturing Base, Sales Area and Its Competitors
- Table 84. Meritor Axle Housing Product Portfolios and Specifications
- Table 85. Meritor Axle Housing Sales (K Units), Revenue (\$ Million), Price (US\$/Unit) and Gross Margin (2019-2024)
- Table 86. Meritor Main Business
- Table 87. Meritor Latest Developments
- Table 88. Sichuan Jian'an Basic Information, Axle Housing Manufacturing Base, Sales Area and Its Competitors
- Table 89. Sichuan Jian'an Axle Housing Product Portfolios and Specifications
- Table 90. Sichuan Jian'an Axle Housing Sales (K Units), Revenue (\$ Million), Price (US\$/Unit) and Gross Margin (2019-2024)
- Table 91. Sichuan Jian'an Main Business
- Table 92. Sichuan Jian'an Latest Developments
- Table 93. DANA Basic Information, Axle Housing Manufacturing Base, Sales Area and Its Competitors



Table 94. DANA Axle Housing Product Portfolios and Specifications

Table 95. DANA Axle Housing Sales (K Units), Revenue (\$ Million), Price (US\$/Unit) and Gross Margin (2019-2024)

Table 96. DANA Main Business

Table 97. DANA Latest Developments

Table 98. Meritor(AxleTech) Basic Information, Axle Housing Manufacturing Base,

Sales Area and Its Competitors

Table 99. Meritor(AxleTech) Axle Housing Product Portfolios and Specifications

Table 100. Meritor(AxleTech) Axle Housing Sales (K Units), Revenue (\$ Million), Price

(US\$/Unit) and Gross Margin (2019-2024)

Table 101. Meritor(AxleTech) Main Business

Table 102. Meritor(AxleTech) Latest Developments

Table 103. PRESS KOGYO Basic Information, Axle Housing Manufacturing Base,

Sales Area and Its Competitors

Table 104. PRESS KOGYO Axle Housing Product Portfolios and Specifications

Table 105. PRESS KOGYO Axle Housing Sales (K Units), Revenue (\$ Million), Price

(US\$/Unit) and Gross Margin (2019-2024)

Table 106. PRESS KOGYO Main Business

Table 107. PRESS KOGYO Latest Developments

Table 108. Benteler Basic Information, Axle Housing Manufacturing Base, Sales Area and Its Competitors

Table 109. Benteler Axle Housing Product Portfolios and Specifications

Table 110. Benteler Axle Housing Sales (K Units), Revenue (\$ Million), Price (US\$/Unit)

and Gross Margin (2019-2024)

Table 111. Benteler Main Business

Table 112. Benteler Latest Developments

Table 113. RABA Basic Information, Axle Housing Manufacturing Base, Sales Area and

Its Competitors

Table 114. RABA Axle Housing Product Portfolios and Specifications

Table 115. RABA Axle Housing Sales (K Units), Revenue (\$ Million), Price (US\$/Unit)

and Gross Margin (2019-2024)

Table 116. RABA Main Business

Table 117. RABA Latest Developments

Table 118. ZF Basic Information, Axle Housing Manufacturing Base, Sales Area and Its

Competitors

Table 119. ZF Axle Housing Product Portfolios and Specifications

Table 120. ZF Axle Housing Sales (K Units), Revenue (\$ Million), Price (US\$/Unit) and

Gross Margin (2019-2024)

Table 121. ZF Main Business



Table 122. ZF Latest Developments

Table 123. Sinotruk Basic Information, Axle Housing Manufacturing Base, Sales Area and Its Competitors

Table 124. Sinotruk Axle Housing Product Portfolios and Specifications

Table 125. Sinotruk Axle Housing Sales (K Units), Revenue (\$ Million), Price (US\$/Unit) and Gross Margin (2019-2024)

Table 126. Sinotruk Main Business

Table 127. Sinotruk Latest Developments



List Of Figures

LIST OF FIGURES

- Figure 1. Picture of Axle Housing
- Figure 2. Axle Housing Report Years Considered
- Figure 3. Research Objectives
- Figure 4. Research Methodology
- Figure 5. Research Process and Data Source
- Figure 6. Global Axle Housing Sales Growth Rate 2019-2030 (K Units)
- Figure 7. Global Axle Housing Revenue Growth Rate 2019-2030 (\$ Millions)
- Figure 8. Axle Housing Sales by Region (2019, 2023 & 2030) & (\$ Millions)
- Figure 9. Product Picture of Separable Axle Housing
- Figure 10. Product Picture of Integral Axle Housing
- Figure 11. Global Axle Housing Sales Market Share by Type in 2023
- Figure 12. Global Axle Housing Revenue Market Share by Type (2019-2024)
- Figure 13. Axle Housing Consumed in Passenger Vehicle
- Figure 14. Global Axle Housing Market: Passenger Vehicle (2019-2024) & (K Units)
- Figure 15. Axle Housing Consumed in Commercial Vehicle
- Figure 16. Global Axle Housing Market: Commercial Vehicle (2019-2024) & (K Units)
- Figure 17. Axle Housing Consumed in Others
- Figure 18. Global Axle Housing Market: Others (2019-2024) & (K Units)
- Figure 19. Global Axle Housing Sales Market Share by Application (2023)
- Figure 20. Global Axle Housing Revenue Market Share by Application in 2023
- Figure 21. Axle Housing Sales Market by Company in 2023 (K Units)
- Figure 22. Global Axle Housing Sales Market Share by Company in 2023
- Figure 23. Axle Housing Revenue Market by Company in 2023 (\$ Million)
- Figure 24. Global Axle Housing Revenue Market Share by Company in 2023
- Figure 25. Global Axle Housing Sales Market Share by Geographic Region (2019-2024)
- Figure 26. Global Axle Housing Revenue Market Share by Geographic Region in 2023
- Figure 27. Americas Axle Housing Sales 2019-2024 (K Units)
- Figure 28. Americas Axle Housing Revenue 2019-2024 (\$ Millions)
- Figure 29. APAC Axle Housing Sales 2019-2024 (K Units)
- Figure 30. APAC Axle Housing Revenue 2019-2024 (\$ Millions)
- Figure 31. Europe Axle Housing Sales 2019-2024 (K Units)
- Figure 32. Europe Axle Housing Revenue 2019-2024 (\$ Millions)
- Figure 33. Middle East & Africa Axle Housing Sales 2019-2024 (K Units)
- Figure 34. Middle East & Africa Axle Housing Revenue 2019-2024 (\$ Millions)
- Figure 35. Americas Axle Housing Sales Market Share by Country in 2023



- Figure 36. Americas Axle Housing Revenue Market Share by Country in 2023
- Figure 37. Americas Axle Housing Sales Market Share by Type (2019-2024)
- Figure 38. Americas Axle Housing Sales Market Share by Application (2019-2024)
- Figure 39. United States Axle Housing Revenue Growth 2019-2024 (\$ Millions)
- Figure 40. Canada Axle Housing Revenue Growth 2019-2024 (\$ Millions)
- Figure 41. Mexico Axle Housing Revenue Growth 2019-2024 (\$ Millions)
- Figure 42. Brazil Axle Housing Revenue Growth 2019-2024 (\$ Millions)
- Figure 43. APAC Axle Housing Sales Market Share by Region in 2023
- Figure 44. APAC Axle Housing Revenue Market Share by Regions in 2023
- Figure 45. APAC Axle Housing Sales Market Share by Type (2019-2024)
- Figure 46. APAC Axle Housing Sales Market Share by Application (2019-2024)
- Figure 47. China Axle Housing Revenue Growth 2019-2024 (\$ Millions)
- Figure 48. Japan Axle Housing Revenue Growth 2019-2024 (\$ Millions)
- Figure 49. South Korea Axle Housing Revenue Growth 2019-2024 (\$ Millions)
- Figure 50. Southeast Asia Axle Housing Revenue Growth 2019-2024 (\$ Millions)
- Figure 51. India Axle Housing Revenue Growth 2019-2024 (\$ Millions)
- Figure 52. Australia Axle Housing Revenue Growth 2019-2024 (\$ Millions)
- Figure 53. China Taiwan Axle Housing Revenue Growth 2019-2024 (\$ Millions)
- Figure 54. Europe Axle Housing Sales Market Share by Country in 2023
- Figure 55. Europe Axle Housing Revenue Market Share by Country in 2023
- Figure 56. Europe Axle Housing Sales Market Share by Type (2019-2024)
- Figure 57. Europe Axle Housing Sales Market Share by Application (2019-2024)
- Figure 58. Germany Axle Housing Revenue Growth 2019-2024 (\$ Millions)
- Figure 59. France Axle Housing Revenue Growth 2019-2024 (\$ Millions)
- Figure 60. UK Axle Housing Revenue Growth 2019-2024 (\$ Millions)
- Figure 61. Italy Axle Housing Revenue Growth 2019-2024 (\$ Millions)
- Figure 62. Russia Axle Housing Revenue Growth 2019-2024 (\$ Millions)
- Figure 63. Middle East & Africa Axle Housing Sales Market Share by Country in 2023
- Figure 64. Middle East & Africa Axle Housing Revenue Market Share by Country in 2023
- Figure 65. Middle East & Africa Axle Housing Sales Market Share by Type (2019-2024)
- Figure 66. Middle East & Africa Axle Housing Sales Market Share by Application (2019-2024)
- Figure 67. Egypt Axle Housing Revenue Growth 2019-2024 (\$ Millions)
- Figure 68. South Africa Axle Housing Revenue Growth 2019-2024 (\$ Millions)
- Figure 69. Israel Axle Housing Revenue Growth 2019-2024 (\$ Millions)
- Figure 70. Turkey Axle Housing Revenue Growth 2019-2024 (\$ Millions)
- Figure 71. GCC Country Axle Housing Revenue Growth 2019-2024 (\$ Millions)
- Figure 72. Manufacturing Cost Structure Analysis of Axle Housing in 2023



- Figure 73. Manufacturing Process Analysis of Axle Housing
- Figure 74. Industry Chain Structure of Axle Housing
- Figure 75. Channels of Distribution
- Figure 76. Global Axle Housing Sales Market Forecast by Region (2025-2030)
- Figure 77. Global Axle Housing Revenue Market Share Forecast by Region (2025-2030)
- Figure 78. Global Axle Housing Sales Market Share Forecast by Type (2025-2030)
- Figure 79. Global Axle Housing Revenue Market Share Forecast by Type (2025-2030)
- Figure 80. Global Axle Housing Sales Market Share Forecast by Application (2025-2030)
- Figure 81. Global Axle Housing Revenue Market Share Forecast by Application (2025-2030)



I would like to order

Product name: Global Axle Housing Market Growth 2024-2030

Product link: https://marketpublishers.com/r/G6CBB3D29FD0EN.html

Price: US\$ 3,660.00 (Single User License / Electronic Delivery)

If you want to order Corporate License or Hard Copy, please, contact our Customer

Service:

info@marketpublishers.com

Payment

To pay by Credit Card (Visa, MasterCard, American Express, PayPal), please, click button on product page https://marketpublishers.com/r/G6CBB3D29FD0EN.html

To pay by Wire Transfer, please, fill in your contact details in the form below:

First name:		
Last name:		
Email:		
Company:		
Address:		
City:		
Zip code:		
Country:		
Tel:		
Fax:		
Your message:		
	**All fields are required	
	Custumer signature	

To place an order via fax simply print this form, fill in the information below and fax the completed form to +44 20 7900 3970

& Conditions at https://marketpublishers.com/docs/terms.html

Please, note that by ordering from marketpublishers.com you are agreeing to our Terms