

Global Auxiliary Contacts Market Growth 2023-2029

https://marketpublishers.com/r/GDE45791A7FFEN.html

Date: January 2023

Pages: 125

Price: US\$ 3,660.00 (Single User License)

ID: GDE45791A7FFEN

Abstracts

The report requires updating with new data and is sent in 48 hours after order is placed.

LPI (LP Information)' newest research report, the "Auxiliary Contacts Industry Forecast" looks at past sales and reviews total world Auxiliary Contacts sales in 2022, providing a comprehensive analysis by region and market sector of projected Auxiliary Contacts sales for 2023 through 2029. With Auxiliary Contacts sales broken down by region, market sector and sub-sector, this report provides a detailed analysis in US\$ millions of the world Auxiliary Contacts industry.

This Insight Report provides a comprehensive analysis of the global Auxiliary Contacts landscape and highlights key trends related to product segmentation, company formation, revenue, and market share, latest development, and M&A activity. This report also analyzes the strategies of leading global companies with a focus on Auxiliary Contacts portfolios and capabilities, market entry strategies, market positions, and geographic footprints, to better understand these firms' unique position in an accelerating global Auxiliary Contacts market.

This Insight Report evaluates the key market trends, drivers, and affecting factors shaping the global outlook for Auxiliary Contacts and breaks down the forecast by type, by application, geography, and market size to highlight emerging pockets of opportunity. With a transparent methodology based on hundreds of bottom-up qualitative and quantitative market inputs, this study forecast offers a highly nuanced view of the current state and future trajectory in the global Auxiliary Contacts.

The global Auxiliary Contacts market size is projected to grow from US\$ million in 2022 to US\$ million in 2029; it is expected to grow at a CAGR of % from 2023 to 2029.

United States market for Auxiliary Contacts is estimated to increase from US\$ million in



Market Segmentation:

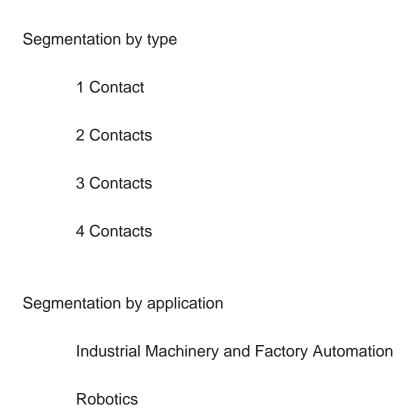
2022 to US\$ million by 2029, at a CAGR of % from 2023 through 2029.

China market for Auxiliary Contacts is estimated to increase from US\$ million in 2022 to US\$ million by 2029, at a CAGR of % from 2023 through 2029.

Europe market for Auxiliary Contacts is estimated to increase from US\$ million in 2022 to US\$ million by 2029, at a CAGR of % from 2023 through 2029.

Global key Auxiliary Contacts players cover ABB, Altech Corp, Carlo Gavazzi, Eaton, Finder, IDEC Corporation, GE, LOVATO Electric and NTE Electronics, etc. In terms of revenue, the global two largest companies occupied for a share nearly % in 2022.

This report presents a comprehensive overview, market shares, and growth opportunities of Auxiliary Contacts market by product type, application, key manufacturers and key regions and countries.



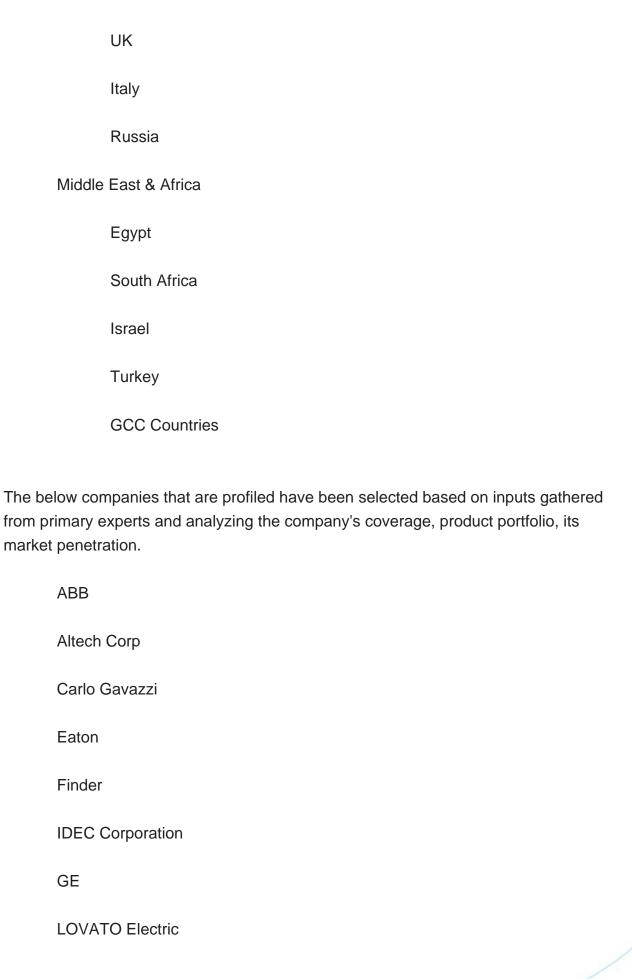
Process Measurement and Control

Automotive

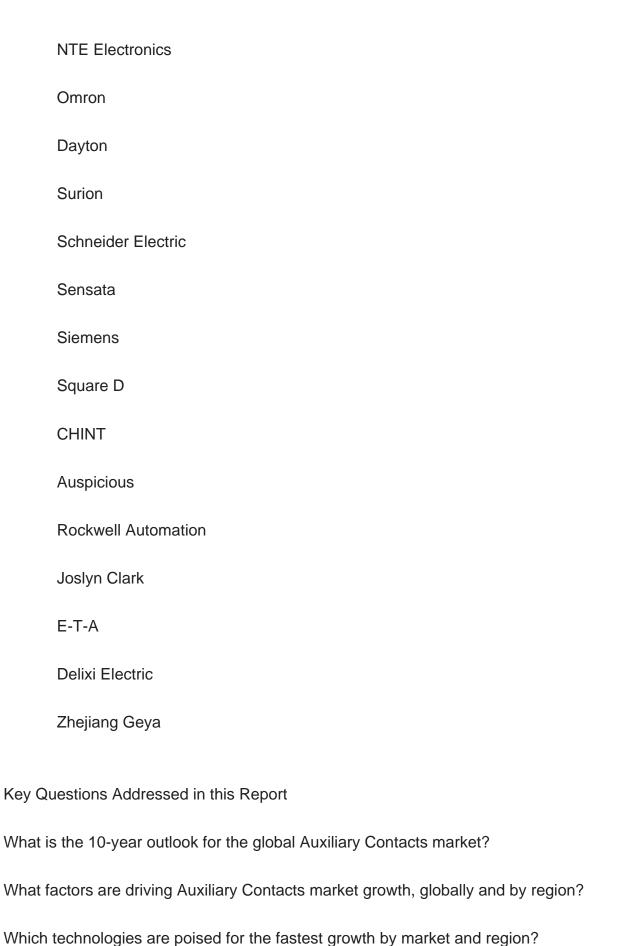


Packaging	
Food And Beverage	
Agricultural Machinery	
This report also splits the market by region:	
Americas	
	United States
	Canada
	Mexico
	Brazil
APAC	
	China
	Japan
	Korea
	Southeast Asia
	India
	Australia
Europe	
	Germany
	France











How do Auxiliary Contacts market opportunities vary by end market size?

How does Auxiliary Contacts break out type, application?

What are the influences of COVID-19 and Russia-Ukraine war?



Contents

1 SCOPE OF THE REPORT

- 1.1 Market Introduction
- 1.2 Years Considered
- 1.3 Research Objectives
- 1.4 Market Research Methodology
- 1.5 Research Process and Data Source
- 1.6 Economic Indicators
- 1.7 Currency Considered
- 1.8 Market Estimation Caveats

2 EXECUTIVE SUMMARY

- 2.1 World Market Overview
 - 2.1.1 Global Auxiliary Contacts Annual Sales 2018-2029
- 2.1.2 World Current & Future Analysis for Auxiliary Contacts by Geographic Region, 2018, 2022 & 2029
- 2.1.3 World Current & Future Analysis for Auxiliary Contacts by Country/Region, 2018, 2022 & 2029
- 2.2 Auxiliary Contacts Segment by Type
 - 2.2.1 1 Contact
 - 2.2.2 2 Contacts
 - 2.2.3 3 Contacts
 - 2.2.4 4 Contacts
- 2.3 Auxiliary Contacts Sales by Type
- 2.3.1 Global Auxiliary Contacts Sales Market Share by Type (2018-2023)
- 2.3.2 Global Auxiliary Contacts Revenue and Market Share by Type (2018-2023)
- 2.3.3 Global Auxiliary Contacts Sale Price by Type (2018-2023)
- 2.4 Auxiliary Contacts Segment by Application
 - 2.4.1 Industrial Machinery and Factory Automation
 - 2.4.2 Robotics
 - 2.4.3 Process Measurement and Control
 - 2.4.4 Automotive
 - 2.4.5 Packaging
 - 2.4.6 Food And Beverage
 - 2.4.7 Agricultural Machinery
- 2.5 Auxiliary Contacts Sales by Application



- 2.5.1 Global Auxiliary Contacts Sale Market Share by Application (2018-2023)
- 2.5.2 Global Auxiliary Contacts Revenue and Market Share by Application (2018-2023)
- 2.5.3 Global Auxiliary Contacts Sale Price by Application (2018-2023)

3 GLOBAL AUXILIARY CONTACTS BY COMPANY

- 3.1 Global Auxiliary Contacts Breakdown Data by Company
 - 3.1.1 Global Auxiliary Contacts Annual Sales by Company (2018-2023)
- 3.1.2 Global Auxiliary Contacts Sales Market Share by Company (2018-2023)
- 3.2 Global Auxiliary Contacts Annual Revenue by Company (2018-2023)
 - 3.2.1 Global Auxiliary Contacts Revenue by Company (2018-2023)
 - 3.2.2 Global Auxiliary Contacts Revenue Market Share by Company (2018-2023)
- 3.3 Global Auxiliary Contacts Sale Price by Company
- 3.4 Key Manufacturers Auxiliary Contacts Producing Area Distribution, Sales Area, Product Type
 - 3.4.1 Key Manufacturers Auxiliary Contacts Product Location Distribution
 - 3.4.2 Players Auxiliary Contacts Products Offered
- 3.5 Market Concentration Rate Analysis
 - 3.5.1 Competition Landscape Analysis
 - 3.5.2 Concentration Ratio (CR3, CR5 and CR10) & (2018-2023)
- 3.6 New Products and Potential Entrants
- 3.7 Mergers & Acquisitions, Expansion

4 WORLD HISTORIC REVIEW FOR AUXILIARY CONTACTS BY GEOGRAPHIC REGION

- 4.1 World Historic Auxiliary Contacts Market Size by Geographic Region (2018-2023)
 - 4.1.1 Global Auxiliary Contacts Annual Sales by Geographic Region (2018-2023)
 - 4.1.2 Global Auxiliary Contacts Annual Revenue by Geographic Region (2018-2023)
- 4.2 World Historic Auxiliary Contacts Market Size by Country/Region (2018-2023)
 - 4.2.1 Global Auxiliary Contacts Annual Sales by Country/Region (2018-2023)
- 4.2.2 Global Auxiliary Contacts Annual Revenue by Country/Region (2018-2023)
- 4.3 Americas Auxiliary Contacts Sales Growth
- 4.4 APAC Auxiliary Contacts Sales Growth
- 4.5 Europe Auxiliary Contacts Sales Growth
- 4.6 Middle East & Africa Auxiliary Contacts Sales Growth

5 AMERICAS



- 5.1 Americas Auxiliary Contacts Sales by Country
 - 5.1.1 Americas Auxiliary Contacts Sales by Country (2018-2023)
 - 5.1.2 Americas Auxiliary Contacts Revenue by Country (2018-2023)
- 5.2 Americas Auxiliary Contacts Sales by Type
- 5.3 Americas Auxiliary Contacts Sales by Application
- 5.4 United States
- 5.5 Canada
- 5.6 Mexico
- 5.7 Brazil

6 APAC

- 6.1 APAC Auxiliary Contacts Sales by Region
 - 6.1.1 APAC Auxiliary Contacts Sales by Region (2018-2023)
- 6.1.2 APAC Auxiliary Contacts Revenue by Region (2018-2023)
- 6.2 APAC Auxiliary Contacts Sales by Type
- 6.3 APAC Auxiliary Contacts Sales by Application
- 6.4 China
- 6.5 Japan
- 6.6 South Korea
- 6.7 Southeast Asia
- 6.8 India
- 6.9 Australia
- 6.10 China Taiwan

7 EUROPE

- 7.1 Europe Auxiliary Contacts by Country
 - 7.1.1 Europe Auxiliary Contacts Sales by Country (2018-2023)
- 7.1.2 Europe Auxiliary Contacts Revenue by Country (2018-2023)
- 7.2 Europe Auxiliary Contacts Sales by Type
- 7.3 Europe Auxiliary Contacts Sales by Application
- 7.4 Germany
- 7.5 France
- 7.6 UK
- 7.7 Italy
- 7.8 Russia

8 MIDDLE EAST & AFRICA



- 8.1 Middle East & Africa Auxiliary Contacts by Country
 - 8.1.1 Middle East & Africa Auxiliary Contacts Sales by Country (2018-2023)
 - 8.1.2 Middle East & Africa Auxiliary Contacts Revenue by Country (2018-2023)
- 8.2 Middle East & Africa Auxiliary Contacts Sales by Type
- 8.3 Middle East & Africa Auxiliary Contacts Sales by Application
- 8.4 Egypt
- 8.5 South Africa
- 8.6 Israel
- 8.7 Turkey
- 8.8 GCC Countries

9 MARKET DRIVERS, CHALLENGES AND TRENDS

- 9.1 Market Drivers & Growth Opportunities
- 9.2 Market Challenges & Risks
- 9.3 Industry Trends

10 MANUFACTURING COST STRUCTURE ANALYSIS

- 10.1 Raw Material and Suppliers
- 10.2 Manufacturing Cost Structure Analysis of Auxiliary Contacts
- 10.3 Manufacturing Process Analysis of Auxiliary Contacts
- 10.4 Industry Chain Structure of Auxiliary Contacts

11 MARKETING, DISTRIBUTORS AND CUSTOMER

- 11.1 Sales Channel
 - 11.1.1 Direct Channels
 - 11.1.2 Indirect Channels
- 11.2 Auxiliary Contacts Distributors
- 11.3 Auxiliary Contacts Customer

12 WORLD FORECAST REVIEW FOR AUXILIARY CONTACTS BY GEOGRAPHIC REGION

- 12.1 Global Auxiliary Contacts Market Size Forecast by Region
 - 12.1.1 Global Auxiliary Contacts Forecast by Region (2024-2029)
 - 12.1.2 Global Auxiliary Contacts Annual Revenue Forecast by Region (2024-2029)



- 12.2 Americas Forecast by Country
- 12.3 APAC Forecast by Region
- 12.4 Europe Forecast by Country
- 12.5 Middle East & Africa Forecast by Country
- 12.6 Global Auxiliary Contacts Forecast by Type
- 12.7 Global Auxiliary Contacts Forecast by Application

13 KEY PLAYERS ANALYSIS

- 13.1 ABB
 - 13.1.1 ABB Company Information
 - 13.1.2 ABB Auxiliary Contacts Product Portfolios and Specifications
- 13.1.3 ABB Auxiliary Contacts Sales, Revenue, Price and Gross Margin (2018-2023)
- 13.1.4 ABB Main Business Overview
- 13.1.5 ABB Latest Developments
- 13.2 Altech Corp
 - 13.2.1 Altech Corp Company Information
 - 13.2.2 Altech Corp Auxiliary Contacts Product Portfolios and Specifications
- 13.2.3 Altech Corp Auxiliary Contacts Sales, Revenue, Price and Gross Margin (2018-2023)
 - 13.2.4 Altech Corp Main Business Overview
 - 13.2.5 Altech Corp Latest Developments
- 13.3 Carlo Gavazzi
 - 13.3.1 Carlo Gavazzi Company Information
 - 13.3.2 Carlo Gavazzi Auxiliary Contacts Product Portfolios and Specifications
- 13.3.3 Carlo Gavazzi Auxiliary Contacts Sales, Revenue, Price and Gross Margin (2018-2023)
 - 13.3.4 Carlo Gavazzi Main Business Overview
 - 13.3.5 Carlo Gavazzi Latest Developments
- 13.4 Eaton
 - 13.4.1 Eaton Company Information
 - 13.4.2 Eaton Auxiliary Contacts Product Portfolios and Specifications
 - 13.4.3 Eaton Auxiliary Contacts Sales, Revenue, Price and Gross Margin (2018-2023)
 - 13.4.4 Eaton Main Business Overview
 - 13.4.5 Eaton Latest Developments
- 13.5 Finder
- 13.5.1 Finder Company Information
- 13.5.2 Finder Auxiliary Contacts Product Portfolios and Specifications
- 13.5.3 Finder Auxiliary Contacts Sales, Revenue, Price and Gross Margin (2018-2023)



- 13.5.4 Finder Main Business Overview
- 13.5.5 Finder Latest Developments
- 13.6 IDEC Corporation
 - 13.6.1 IDEC Corporation Company Information
 - 13.6.2 IDEC Corporation Auxiliary Contacts Product Portfolios and Specifications
- 13.6.3 IDEC Corporation Auxiliary Contacts Sales, Revenue, Price and Gross Margin (2018-2023)
 - 13.6.4 IDEC Corporation Main Business Overview
 - 13.6.5 IDEC Corporation Latest Developments
- 13.7 GE
- 13.7.1 GE Company Information
- 13.7.2 GE Auxiliary Contacts Product Portfolios and Specifications
- 13.7.3 GE Auxiliary Contacts Sales, Revenue, Price and Gross Margin (2018-2023)
- 13.7.4 GE Main Business Overview
- 13.7.5 GE Latest Developments
- 13.8 LOVATO Electric
 - 13.8.1 LOVATO Electric Company Information
 - 13.8.2 LOVATO Electric Auxiliary Contacts Product Portfolios and Specifications
- 13.8.3 LOVATO Electric Auxiliary Contacts Sales, Revenue, Price and Gross Margin (2018-2023)
 - 13.8.4 LOVATO Electric Main Business Overview
 - 13.8.5 LOVATO Electric Latest Developments
- 13.9 NTE Electronics
 - 13.9.1 NTE Electronics Company Information
 - 13.9.2 NTE Electronics Auxiliary Contacts Product Portfolios and Specifications
- 13.9.3 NTE Electronics Auxiliary Contacts Sales, Revenue, Price and Gross Margin (2018-2023)
 - 13.9.4 NTE Electronics Main Business Overview
 - 13.9.5 NTE Electronics Latest Developments
- 13.10 Omron
 - 13.10.1 Omron Company Information
 - 13.10.2 Omron Auxiliary Contacts Product Portfolios and Specifications
- 13.10.3 Omron Auxiliary Contacts Sales, Revenue, Price and Gross Margin (2018-2023)
 - 13.10.4 Omron Main Business Overview
 - 13.10.5 Omron Latest Developments
- 13.11 Dayton
- 13.11.1 Dayton Company Information
- 13.11.2 Dayton Auxiliary Contacts Product Portfolios and Specifications



- 13.11.3 Dayton Auxiliary Contacts Sales, Revenue, Price and Gross Margin (2018-2023)
 - 13.11.4 Dayton Main Business Overview
 - 13.11.5 Dayton Latest Developments
- 13.12 Surion
 - 13.12.1 Surion Company Information
 - 13.12.2 Surion Auxiliary Contacts Product Portfolios and Specifications
- 13.12.3 Surion Auxiliary Contacts Sales, Revenue, Price and Gross Margin (2018-2023)
 - 13.12.4 Surion Main Business Overview
 - 13.12.5 Surion Latest Developments
- 13.13 Schneider Electric
- 13.13.1 Schneider Electric Company Information
- 13.13.2 Schneider Electric Auxiliary Contacts Product Portfolios and Specifications
- 13.13.3 Schneider Electric Auxiliary Contacts Sales, Revenue, Price and Gross Margin (2018-2023)
 - 13.13.4 Schneider Electric Main Business Overview
 - 13.13.5 Schneider Electric Latest Developments
- 13.14 Sensata
 - 13.14.1 Sensata Company Information
 - 13.14.2 Sensata Auxiliary Contacts Product Portfolios and Specifications
- 13.14.3 Sensata Auxiliary Contacts Sales, Revenue, Price and Gross Margin (2018-2023)
 - 13.14.4 Sensata Main Business Overview
 - 13.14.5 Sensata Latest Developments
- 13.15 Siemens
 - 13.15.1 Siemens Company Information
 - 13.15.2 Siemens Auxiliary Contacts Product Portfolios and Specifications
- 13.15.3 Siemens Auxiliary Contacts Sales, Revenue, Price and Gross Margin (2018-2023)
 - 13.15.4 Siemens Main Business Overview
 - 13.15.5 Siemens Latest Developments
- 13.16 Square D
 - 13.16.1 Square D Company Information
 - 13.16.2 Square D Auxiliary Contacts Product Portfolios and Specifications
- 13.16.3 Square D Auxiliary Contacts Sales, Revenue, Price and Gross Margin (2018-2023)
 - 13.16.4 Square D Main Business Overview
 - 13.16.5 Square D Latest Developments



13.17 CHINT

- 13.17.1 CHINT Company Information
- 13.17.2 CHINT Auxiliary Contacts Product Portfolios and Specifications
- 13.17.3 CHINT Auxiliary Contacts Sales, Revenue, Price and Gross Margin (2018-2023)
 - 13.17.4 CHINT Main Business Overview
 - 13.17.5 CHINT Latest Developments
- 13.18 Auspicious
 - 13.18.1 Auspicious Company Information
 - 13.18.2 Auspicious Auxiliary Contacts Product Portfolios and Specifications
- 13.18.3 Auspicious Auxiliary Contacts Sales, Revenue, Price and Gross Margin (2018-2023)
 - 13.18.4 Auspicious Main Business Overview
 - 13.18.5 Auspicious Latest Developments
- 13.19 Rockwell Automation
 - 13.19.1 Rockwell Automation Company Information
 - 13.19.2 Rockwell Automation Auxiliary Contacts Product Portfolios and Specifications
- 13.19.3 Rockwell Automation Auxiliary Contacts Sales, Revenue, Price and Gross Margin (2018-2023)
 - 13.19.4 Rockwell Automation Main Business Overview
 - 13.19.5 Rockwell Automation Latest Developments
- 13.20 Joslyn Clark
 - 13.20.1 Joslyn Clark Company Information
 - 13.20.2 Joslyn Clark Auxiliary Contacts Product Portfolios and Specifications
- 13.20.3 Joslyn Clark Auxiliary Contacts Sales, Revenue, Price and Gross Margin (2018-2023)
 - 13.20.4 Joslyn Clark Main Business Overview
 - 13.20.5 Joslyn Clark Latest Developments
- 13.21 E-T-A
 - 13.21.1 E-T-A Company Information
 - 13.21.2 E-T-A Auxiliary Contacts Product Portfolios and Specifications
- 13.21.3 E-T-A Auxiliary Contacts Sales, Revenue, Price and Gross Margin (2018-2023)
 - 13.21.4 E-T-A Main Business Overview
 - 13.21.5 E-T-A Latest Developments
- 13.22 Delixi Electric
- 13.22.1 Delixi Electric Company Information
- 13.22.2 Delixi Electric Auxiliary Contacts Product Portfolios and Specifications
- 13.22.3 Delixi Electric Auxiliary Contacts Sales, Revenue, Price and Gross Margin



(2018-2023)

- 13.22.4 Delixi Electric Main Business Overview
- 13.22.5 Delixi Electric Latest Developments
- 13.23 Zhejiang Geya
 - 13.23.1 Zhejiang Geya Company Information
 - 13.23.2 Zhejiang Geya Auxiliary Contacts Product Portfolios and Specifications
- 13.23.3 Zhejiang Geya Auxiliary Contacts Sales, Revenue, Price and Gross Margin (2018-2023)
 - 13.23.4 Zhejiang Geya Main Business Overview
 - 13.23.5 Zhejiang Geya Latest Developments

14 RESEARCH FINDINGS AND CONCLUSION



List Of Tables

LIST OF TABLES

- Table 1. Auxiliary Contacts Annual Sales CAGR by Geographic Region (2018, 2022 &
- 2029) & (\$ millions)
- Table 2. Auxiliary Contacts Annual Sales CAGR by Country/Region (2018, 2022 &
- 2029) & (\$ millions)
- Table 3. Major Players of 1 Contact
- Table 4. Major Players of 2 Contacts
- Table 5. Major Players of 3 Contacts
- Table 6. Major Players of 4 Contacts
- Table 7. Global Auxiliary Contacts Sales by Type (2018-2023) & (K Units)
- Table 8. Global Auxiliary Contacts Sales Market Share by Type (2018-2023)
- Table 9. Global Auxiliary Contacts Revenue by Type (2018-2023) & (\$ million)
- Table 10. Global Auxiliary Contacts Revenue Market Share by Type (2018-2023)
- Table 11. Global Auxiliary Contacts Sale Price by Type (2018-2023) & (US\$/Unit)
- Table 12. Global Auxiliary Contacts Sales by Application (2018-2023) & (K Units)
- Table 13. Global Auxiliary Contacts Sales Market Share by Application (2018-2023)
- Table 14. Global Auxiliary Contacts Revenue by Application (2018-2023)
- Table 15. Global Auxiliary Contacts Revenue Market Share by Application (2018-2023)
- Table 16. Global Auxiliary Contacts Sale Price by Application (2018-2023) & (US\$/Unit)
- Table 17. Global Auxiliary Contacts Sales by Company (2018-2023) & (K Units)
- Table 18. Global Auxiliary Contacts Sales Market Share by Company (2018-2023)
- Table 19. Global Auxiliary Contacts Revenue by Company (2018-2023) (\$ Millions)
- Table 20. Global Auxiliary Contacts Revenue Market Share by Company (2018-2023)
- Table 21. Global Auxiliary Contacts Sale Price by Company (2018-2023) & (US\$/Unit)
- Table 22. Key Manufacturers Auxiliary Contacts Producing Area Distribution and Sales Area
- Table 23. Players Auxiliary Contacts Products Offered
- Table 24. Auxiliary Contacts Concentration Ratio (CR3, CR5 and CR10) & (2018-2023)
- Table 25. New Products and Potential Entrants
- Table 26. Mergers & Acquisitions, Expansion
- Table 27. Global Auxiliary Contacts Sales by Geographic Region (2018-2023) & (K Units)
- Table 28. Global Auxiliary Contacts Sales Market Share Geographic Region (2018-2023)
- Table 29. Global Auxiliary Contacts Revenue by Geographic Region (2018-2023) & (\$ millions)



- Table 30. Global Auxiliary Contacts Revenue Market Share by Geographic Region (2018-2023)
- Table 31. Global Auxiliary Contacts Sales by Country/Region (2018-2023) & (K Units)
- Table 32. Global Auxiliary Contacts Sales Market Share by Country/Region (2018-2023)
- Table 33. Global Auxiliary Contacts Revenue by Country/Region (2018-2023) & (\$ millions)
- Table 34. Global Auxiliary Contacts Revenue Market Share by Country/Region (2018-2023)
- Table 35. Americas Auxiliary Contacts Sales by Country (2018-2023) & (K Units)
- Table 36. Americas Auxiliary Contacts Sales Market Share by Country (2018-2023)
- Table 37. Americas Auxiliary Contacts Revenue by Country (2018-2023) & (\$ Millions)
- Table 38. Americas Auxiliary Contacts Revenue Market Share by Country (2018-2023)
- Table 39. Americas Auxiliary Contacts Sales by Type (2018-2023) & (K Units)
- Table 40. Americas Auxiliary Contacts Sales by Application (2018-2023) & (K Units)
- Table 41. APAC Auxiliary Contacts Sales by Region (2018-2023) & (K Units)
- Table 42. APAC Auxiliary Contacts Sales Market Share by Region (2018-2023)
- Table 43. APAC Auxiliary Contacts Revenue by Region (2018-2023) & (\$ Millions)
- Table 44. APAC Auxiliary Contacts Revenue Market Share by Region (2018-2023)
- Table 45. APAC Auxiliary Contacts Sales by Type (2018-2023) & (K Units)
- Table 46. APAC Auxiliary Contacts Sales by Application (2018-2023) & (K Units)
- Table 47. Europe Auxiliary Contacts Sales by Country (2018-2023) & (K Units)
- Table 48. Europe Auxiliary Contacts Sales Market Share by Country (2018-2023)
- Table 49. Europe Auxiliary Contacts Revenue by Country (2018-2023) & (\$ Millions)
- Table 50. Europe Auxiliary Contacts Revenue Market Share by Country (2018-2023)
- Table 51. Europe Auxiliary Contacts Sales by Type (2018-2023) & (K Units)
- Table 52. Europe Auxiliary Contacts Sales by Application (2018-2023) & (K Units)
- Table 53. Middle East & Africa Auxiliary Contacts Sales by Country (2018-2023) & (K Units)
- Table 54. Middle East & Africa Auxiliary Contacts Sales Market Share by Country (2018-2023)
- Table 55. Middle East & Africa Auxiliary Contacts Revenue by Country (2018-2023) & (\$ Millions)
- Table 56. Middle East & Africa Auxiliary Contacts Revenue Market Share by Country (2018-2023)
- Table 57. Middle East & Africa Auxiliary Contacts Sales by Type (2018-2023) & (K Units)
- Table 58. Middle East & Africa Auxiliary Contacts Sales by Application (2018-2023) & (K Units)
- Table 59. Key Market Drivers & Growth Opportunities of Auxiliary Contacts



- Table 60. Key Market Challenges & Risks of Auxiliary Contacts
- Table 61. Key Industry Trends of Auxiliary Contacts
- Table 62. Auxiliary Contacts Raw Material
- Table 63. Key Suppliers of Raw Materials
- Table 64. Auxiliary Contacts Distributors List
- Table 65. Auxiliary Contacts Customer List
- Table 66. Global Auxiliary Contacts Sales Forecast by Region (2024-2029) & (K Units)
- Table 67. Global Auxiliary Contacts Revenue Forecast by Region (2024-2029) & (\$ millions)
- Table 68. Americas Auxiliary Contacts Sales Forecast by Country (2024-2029) & (K Units)
- Table 69. Americas Auxiliary Contacts Revenue Forecast by Country (2024-2029) & (\$ millions)
- Table 70. APAC Auxiliary Contacts Sales Forecast by Region (2024-2029) & (K Units)
- Table 71. APAC Auxiliary Contacts Revenue Forecast by Region (2024-2029) & (\$ millions)
- Table 72. Europe Auxiliary Contacts Sales Forecast by Country (2024-2029) & (K Units)
- Table 73. Europe Auxiliary Contacts Revenue Forecast by Country (2024-2029) & (\$ millions)
- Table 74. Middle East & Africa Auxiliary Contacts Sales Forecast by Country (2024-2029) & (K Units)
- Table 75. Middle East & Africa Auxiliary Contacts Revenue Forecast by Country (2024-2029) & (\$ millions)
- Table 76. Global Auxiliary Contacts Sales Forecast by Type (2024-2029) & (K Units)
- Table 77. Global Auxiliary Contacts Revenue Forecast by Type (2024-2029) & (\$ Millions)
- Table 78. Global Auxiliary Contacts Sales Forecast by Application (2024-2029) & (K Units)
- Table 79. Global Auxiliary Contacts Revenue Forecast by Application (2024-2029) & (\$ Millions)
- Table 80. ABB Basic Information, Auxiliary Contacts Manufacturing Base, Sales Area and Its Competitors
- Table 81. ABB Auxiliary Contacts Product Portfolios and Specifications
- Table 82. ABB Auxiliary Contacts Sales (K Units), Revenue (\$ Million), Price (US\$/Unit) and Gross Margin (2018-2023)
- Table 83. ABB Main Business
- Table 84. ABB Latest Developments
- Table 85. Altech Corp Basic Information, Auxiliary Contacts Manufacturing Base, Sales Area and Its Competitors



Table 86. Altech Corp Auxiliary Contacts Product Portfolios and Specifications

Table 87. Altech Corp Auxiliary Contacts Sales (K Units), Revenue (\$ Million), Price (US\$/Unit) and Gross Margin (2018-2023)

Table 88. Altech Corp Main Business

Table 89. Altech Corp Latest Developments

Table 90. Carlo Gavazzi Basic Information, Auxiliary Contacts Manufacturing Base,

Sales Area and Its Competitors

Table 91. Carlo Gavazzi Auxiliary Contacts Product Portfolios and Specifications

Table 92. Carlo Gavazzi Auxiliary Contacts Sales (K Units), Revenue (\$ Million), Price (US\$/Unit) and Gross Margin (2018-2023)

Table 93. Carlo Gavazzi Main Business

Table 94. Carlo Gavazzi Latest Developments

Table 95. Eaton Basic Information, Auxiliary Contacts Manufacturing Base, Sales Area and Its Competitors

Table 96. Eaton Auxiliary Contacts Product Portfolios and Specifications

Table 97. Eaton Auxiliary Contacts Sales (K Units), Revenue (\$ Million), Price

(US\$/Unit) and Gross Margin (2018-2023)

Table 98. Eaton Main Business

Table 99. Eaton Latest Developments

Table 100. Finder Basic Information, Auxiliary Contacts Manufacturing Base, Sales Area and Its Competitors

Table 101. Finder Auxiliary Contacts Product Portfolios and Specifications

Table 102. Finder Auxiliary Contacts Sales (K Units), Revenue (\$ Million), Price

(US\$/Unit) and Gross Margin (2018-2023)

Table 104. Finder Latest Developments

Table 105. IDEC Corporation Basic Information, Auxiliary Contacts Manufacturing Base,

Sales Area and Its Competitors

Table 103. Finder Main Business

Table 106. IDEC Corporation Auxiliary Contacts Product Portfolios and Specifications

Table 107. IDEC Corporation Auxiliary Contacts Sales (K Units), Revenue (\$ Million),

Price (US\$/Unit) and Gross Margin (2018-2023)

Table 108. IDEC Corporation Main Business

Table 109. IDEC Corporation Latest Developments

Table 110. GE Basic Information, Auxiliary Contacts Manufacturing Base, Sales Area and Its Competitors

Table 111. GE Auxiliary Contacts Product Portfolios and Specifications

Table 112. GE Auxiliary Contacts Sales (K Units), Revenue (\$ Million), Price (US\$/Unit) and Gross Margin (2018-2023)

Table 113. GE Main Business



Table 114. GE Latest Developments

Table 115. LOVATO Electric Basic Information, Auxiliary Contacts Manufacturing Base,

Sales Area and Its Competitors

Table 116. LOVATO Electric Auxiliary Contacts Product Portfolios and Specifications

Table 117. LOVATO Electric Auxiliary Contacts Sales (K Units), Revenue (\$ Million),

Price (US\$/Unit) and Gross Margin (2018-2023)

Table 118. LOVATO Electric Main Business

Table 119. LOVATO Electric Latest Developments

Table 120. NTE Electronics Basic Information, Auxiliary Contacts Manufacturing Base,

Sales Area and Its Competitors

Table 121. NTE Electronics Auxiliary Contacts Product Portfolios and Specifications

Table 122. NTE Electronics Auxiliary Contacts Sales (K Units), Revenue (\$ Million),

Price (US\$/Unit) and Gross Margin (2018-2023)

Table 123. NTE Electronics Main Business

Table 124. NTE Electronics Latest Developments

Table 125. Omron Basic Information, Auxiliary Contacts Manufacturing Base, Sales

Area and Its Competitors

Table 126. Omron Auxiliary Contacts Product Portfolios and Specifications

Table 127. Omron Auxiliary Contacts Sales (K Units), Revenue (\$ Million), Price

(US\$/Unit) and Gross Margin (2018-2023)

Table 128. Omron Main Business

Table 129. Omron Latest Developments

Table 130. Dayton Basic Information, Auxiliary Contacts Manufacturing Base, Sales

Area and Its Competitors

Table 131. Dayton Auxiliary Contacts Product Portfolios and Specifications

Table 132. Dayton Auxiliary Contacts Sales (K Units), Revenue (\$ Million), Price

(US\$/Unit) and Gross Margin (2018-2023)

Table 133. Dayton Main Business

Table 134. Dayton Latest Developments

Table 135. Surion Basic Information, Auxiliary Contacts Manufacturing Base, Sales

Area and Its Competitors

Table 136. Surion Auxiliary Contacts Product Portfolios and Specifications

Table 137. Surion Auxiliary Contacts Sales (K Units), Revenue (\$ Million), Price

(US\$/Unit) and Gross Margin (2018-2023)

Table 138. Surion Main Business

Table 139. Surion Latest Developments

Table 140. Schneider Electric Basic Information, Auxiliary Contacts Manufacturing

Base, Sales Area and Its Competitors

Table 141. Schneider Electric Auxiliary Contacts Product Portfolios and Specifications



Table 142. Schneider Electric Auxiliary Contacts Sales (K Units), Revenue (\$ Million),

Price (US\$/Unit) and Gross Margin (2018-2023)

Table 143. Schneider Electric Main Business

Table 144. Schneider Electric Latest Developments

Table 145. Sensata Basic Information, Auxiliary Contacts Manufacturing Base, Sales Area and Its Competitors

Table 146. Sensata Auxiliary Contacts Product Portfolios and Specifications

Table 147. Sensata Auxiliary Contacts Sales (K Units), Revenue (\$ Million), Price

(US\$/Unit) and Gross Margin (2018-2023)

Table 148. Sensata Main Business

Table 149. Sensata Latest Developments

Table 150. Siemens Basic Information, Auxiliary Contacts Manufacturing Base, Sales Area and Its Competitors

Table 151. Siemens Auxiliary Contacts Product Portfolios and Specifications

Table 152. Siemens Auxiliary Contacts Sales (K Units), Revenue (\$ Million), Price

(US\$/Unit) and Gross Margin (2018-2023)

Table 153. Siemens Main Business

Table 154. Siemens Latest Developments

Table 155. Square D Basic Information, Auxiliary Contacts Manufacturing Base, Sales

Area and Its Competitors

Table 156. Square D Auxiliary Contacts Product Portfolios and Specifications

Table 157. Square D Auxiliary Contacts Sales (K Units), Revenue (\$ Million), Price

(US\$/Unit) and Gross Margin (2018-2023)

Table 158. Square D Main Business

Table 159. Square D Latest Developments

Table 160. CHINT Basic Information, Auxiliary Contacts Manufacturing Base, Sales

Area and Its Competitors

Table 161. CHINT Auxiliary Contacts Product Portfolios and Specifications

Table 162. CHINT Auxiliary Contacts Sales (K Units), Revenue (\$ Million), Price

(US\$/Unit) and Gross Margin (2018-2023)

Table 163. CHINT Main Business

Table 164. CHINT Latest Developments

Table 165. Auspicious Basic Information, Auxiliary Contacts Manufacturing Base, Sales

Area and Its Competitors

Table 166. Auspicious Auxiliary Contacts Product Portfolios and Specifications

Table 167. Auspicious Auxiliary Contacts Sales (K Units), Revenue (\$ Million), Price

(US\$/Unit) and Gross Margin (2018-2023)

Table 168. Auspicious Main Business

Table 169. Auspicious Latest Developments



Table 170. Rockwell Automation Basic Information, Auxiliary Contacts Manufacturing Base, Sales Area and Its Competitors

Table 171. Rockwell Automation Auxiliary Contacts Product Portfolios and Specifications

Table 172. Rockwell Automation Auxiliary Contacts Sales (K Units), Revenue (\$ Million), Price (US\$/Unit) and Gross Margin (2018-2023)

Table 173. Rockwell Automation Main Business

Table 174. Rockwell Automation Latest Developments

Table 175. Joslyn Clark Basic Information, Auxiliary Contacts Manufacturing Base,

Sales Area and Its Competitors

Table 176. Joslyn Clark Auxiliary Contacts Product Portfolios and Specifications

Table 177. Joslyn Clark Auxiliary Contacts Sales (K Units), Revenue (\$ Million), Price (US\$/Unit) and Gross Margin (2018-2023)

Table 178. Joslyn Clark Main Business

Table 179. Joslyn Clark Latest Developments

Table 180. E-T-A Basic Information, Auxiliary Contacts Manufacturing Base, Sales Area and Its Competitors

Table 181. E-T-A Auxiliary Contacts Product Portfolios and Specifications

Table 182. E-T-A Auxiliary Contacts Sales (K Units), Revenue (\$ Million), Price

(US\$/Unit) and Gross Margin (2018-2023)

Table 183. E-T-A Main Business

Table 184. E-T-A Latest Developments

Table 185. Delixi Electric Basic Information, Auxiliary Contacts Manufacturing Base,

Sales Area and Its Competitors

Table 186. Delixi Electric Auxiliary Contacts Product Portfolios and Specifications

Table 187. Delixi Electric Auxiliary Contacts Sales (K Units), Revenue (\$ Million), Price

(US\$/Unit) and Gross Margin (2018-2023)

Table 188. Delixi Electric Main Business

Table 189. Delixi Electric Latest Developments

Table 190. Zhejiang Geya Basic Information, Auxiliary Contacts Manufacturing Base,

Sales Area and Its Competitors

Table 191. Zhejiang Geya Auxiliary Contacts Product Portfolios and Specifications

Table 192. Zhejiang Geya Auxiliary Contacts Sales (K Units), Revenue (\$ Million), Price

(US\$/Unit) and Gross Margin (2018-2023)

Table 193. Zhejiang Geya Main Business

Table 194. Zhejiang Geya Latest Developments



List Of Figures

LIST OF FIGURES

- Figure 1. Picture of Auxiliary Contacts
- Figure 2. Auxiliary Contacts Report Years Considered
- Figure 3. Research Objectives
- Figure 4. Research Methodology
- Figure 5. Research Process and Data Source
- Figure 6. Global Auxiliary Contacts Sales Growth Rate 2018-2029 (K Units)
- Figure 7. Global Auxiliary Contacts Revenue Growth Rate 2018-2029 (\$ Millions)
- Figure 8. Auxiliary Contacts Sales by Region (2018, 2022 & 2029) & (\$ Millions)
- Figure 9. Product Picture of 1 Contact
- Figure 10. Product Picture of 2 Contacts
- Figure 11. Product Picture of 3 Contacts
- Figure 12. Product Picture of 4 Contacts
- Figure 13. Global Auxiliary Contacts Sales Market Share by Type in 2022
- Figure 14. Global Auxiliary Contacts Revenue Market Share by Type (2018-2023)
- Figure 15. Auxiliary Contacts Consumed in Industrial Machinery and Factory Automation
- Figure 16. Global Auxiliary Contacts Market: Industrial Machinery and Factory Automation (2018-2023) & (K Units)
- Figure 17. Auxiliary Contacts Consumed in Robotics
- Figure 18. Global Auxiliary Contacts Market: Robotics (2018-2023) & (K Units)
- Figure 19. Auxiliary Contacts Consumed in Process Measurement and Control
- Figure 20. Global Auxiliary Contacts Market: Process Measurement and Control (2018-2023) & (K Units)
- Figure 21. Auxiliary Contacts Consumed in Automotive
- Figure 22. Global Auxiliary Contacts Market: Automotive (2018-2023) & (K Units)
- Figure 23. Auxiliary Contacts Consumed in Packaging
- Figure 24. Global Auxiliary Contacts Market: Packaging (2018-2023) & (K Units)
- Figure 25. Auxiliary Contacts Consumed in Food And Beverage
- Figure 26. Global Auxiliary Contacts Market: Food And Beverage (2018-2023) & (K Units)
- Figure 27. Auxiliary Contacts Consumed in Agricultural Machinery
- Figure 28. Global Auxiliary Contacts Market: Agricultural Machinery (2018-2023) & (K Units)
- Figure 29. Global Auxiliary Contacts Sales Market Share by Application (2022)
- Figure 30. Global Auxiliary Contacts Revenue Market Share by Application in 2022



- Figure 31. Auxiliary Contacts Sales Market by Company in 2022 (K Units)
- Figure 32. Global Auxiliary Contacts Sales Market Share by Company in 2022
- Figure 33. Auxiliary Contacts Revenue Market by Company in 2022 (\$ Million)
- Figure 34. Global Auxiliary Contacts Revenue Market Share by Company in 2022
- Figure 35. Global Auxiliary Contacts Sales Market Share by Geographic Region (2018-2023)
- Figure 36. Global Auxiliary Contacts Revenue Market Share by Geographic Region in 2022
- Figure 37. Americas Auxiliary Contacts Sales 2018-2023 (K Units)
- Figure 38. Americas Auxiliary Contacts Revenue 2018-2023 (\$ Millions)
- Figure 39. APAC Auxiliary Contacts Sales 2018-2023 (K Units)
- Figure 40. APAC Auxiliary Contacts Revenue 2018-2023 (\$ Millions)
- Figure 41. Europe Auxiliary Contacts Sales 2018-2023 (K Units)
- Figure 42. Europe Auxiliary Contacts Revenue 2018-2023 (\$ Millions)
- Figure 43. Middle East & Africa Auxiliary Contacts Sales 2018-2023 (K Units)
- Figure 44. Middle East & Africa Auxiliary Contacts Revenue 2018-2023 (\$ Millions)
- Figure 45. Americas Auxiliary Contacts Sales Market Share by Country in 2022
- Figure 46. Americas Auxiliary Contacts Revenue Market Share by Country in 2022
- Figure 47. Americas Auxiliary Contacts Sales Market Share by Type (2018-2023)
- Figure 48. Americas Auxiliary Contacts Sales Market Share by Application (2018-2023)
- Figure 49. United States Auxiliary Contacts Revenue Growth 2018-2023 (\$ Millions)
- Figure 50. Canada Auxiliary Contacts Revenue Growth 2018-2023 (\$ Millions)
- Figure 51. Mexico Auxiliary Contacts Revenue Growth 2018-2023 (\$ Millions)
- Figure 52. Brazil Auxiliary Contacts Revenue Growth 2018-2023 (\$ Millions)
- Figure 53. APAC Auxiliary Contacts Sales Market Share by Region in 2022
- Figure 54. APAC Auxiliary Contacts Revenue Market Share by Regions in 2022
- Figure 55. APAC Auxiliary Contacts Sales Market Share by Type (2018-2023)
- Figure 56. APAC Auxiliary Contacts Sales Market Share by Application (2018-2023)
- Figure 57. China Auxiliary Contacts Revenue Growth 2018-2023 (\$ Millions)
- Figure 58. Japan Auxiliary Contacts Revenue Growth 2018-2023 (\$ Millions)
- Figure 59. South Korea Auxiliary Contacts Revenue Growth 2018-2023 (\$ Millions)
- Figure 60. Southeast Asia Auxiliary Contacts Revenue Growth 2018-2023 (\$ Millions)
- Figure 61. India Auxiliary Contacts Revenue Growth 2018-2023 (\$ Millions)
- Figure 62. Australia Auxiliary Contacts Revenue Growth 2018-2023 (\$ Millions)
- Figure 63. China Taiwan Auxiliary Contacts Revenue Growth 2018-2023 (\$ Millions)
- Figure 64. Europe Auxiliary Contacts Sales Market Share by Country in 2022
- Figure 65. Europe Auxiliary Contacts Revenue Market Share by Country in 2022
- Figure 66. Europe Auxiliary Contacts Sales Market Share by Type (2018-2023)
- Figure 67. Europe Auxiliary Contacts Sales Market Share by Application (2018-2023)



- Figure 68. Germany Auxiliary Contacts Revenue Growth 2018-2023 (\$ Millions)
- Figure 69. France Auxiliary Contacts Revenue Growth 2018-2023 (\$ Millions)
- Figure 70. UK Auxiliary Contacts Revenue Growth 2018-2023 (\$ Millions)
- Figure 71. Italy Auxiliary Contacts Revenue Growth 2018-2023 (\$ Millions)
- Figure 72. Russia Auxiliary Contacts Revenue Growth 2018-2023 (\$ Millions)
- Figure 73. Middle East & Africa Auxiliary Contacts Sales Market Share by Country in 2022
- Figure 74. Middle East & Africa Auxiliary Contacts Revenue Market Share by Country in 2022
- Figure 75. Middle East & Africa Auxiliary Contacts Sales Market Share by Type (2018-2023)
- Figure 76. Middle East & Africa Auxiliary Contacts Sales Market Share by Application (2018-2023)
- Figure 77. Egypt Auxiliary Contacts Revenue Growth 2018-2023 (\$ Millions)
- Figure 78. South Africa Auxiliary Contacts Revenue Growth 2018-2023 (\$ Millions)
- Figure 79. Israel Auxiliary Contacts Revenue Growth 2018-2023 (\$ Millions)
- Figure 80. Turkey Auxiliary Contacts Revenue Growth 2018-2023 (\$ Millions)
- Figure 81. GCC Country Auxiliary Contacts Revenue Growth 2018-2023 (\$ Millions)
- Figure 82. Manufacturing Cost Structure Analysis of Auxiliary Contacts in 2022
- Figure 83. Manufacturing Process Analysis of Auxiliary Contacts
- Figure 84. Industry Chain Structure of Auxiliary Contacts
- Figure 85. Channels of Distribution
- Figure 86. Global Auxiliary Contacts Sales Market Forecast by Region (2024-2029)
- Figure 87. Global Auxiliary Contacts Revenue Market Share Forecast by Region (2024-2029)
- Figure 88. Global Auxiliary Contacts Sales Market Share Forecast by Type (2024-2029)
- Figure 89. Global Auxiliary Contacts Revenue Market Share Forecast by Type (2024-2029)
- Figure 90. Global Auxiliary Contacts Sales Market Share Forecast by Application (2024-2029)
- Figure 91. Global Auxiliary Contacts Revenue Market Share Forecast by Application (2024-2029)



I would like to order

Product name: Global Auxiliary Contacts Market Growth 2023-2029

Product link: https://marketpublishers.com/r/GDE45791A7FFEN.html

Price: US\$ 3,660.00 (Single User License / Electronic Delivery)

If you want to order Corporate License or Hard Copy, please, contact our Customer

Service:

info@marketpublishers.com

Payment

To pay by Credit Card (Visa, MasterCard, American Express, PayPal), please, click button on product page https://marketpublishers.com/r/GDE45791A7FFEN.html