

Global Automotive Paint Prep Station Market Growth 2023-2029

https://marketpublishers.com/r/G9BB8932A138EN.html

Date: October 2023

Pages: 115

Price: US\$ 3,660.00 (Single User License)

ID: G9BB8932A138EN

Abstracts

The report requires updating with new data and is sent in 48 hours after order is placed.

According to our LPI (LP Information) latest study, the global Automotive Paint Prep Station market size was valued at US\$ million in 2022. With growing demand in downstream market, the Automotive Paint Prep Station is forecast to a readjusted size of US\$ million by 2029 with a CAGR of % during review period.

The research report highlights the growth potential of the global Automotive Paint Prep Station market. Automotive Paint Prep Station are expected to show stable growth in the future market. However, product differentiation, reducing costs, and supply chain optimization remain crucial for the widespread adoption of Automotive Paint Prep Station. Market players need to invest in research and development, forge strategic partnerships, and align their offerings with evolving consumer preferences to capitalize on the immense opportunities presented by the Automotive Paint Prep Station market.

Key Features:

The report on Automotive Paint Prep Station market reflects various aspects and provide valuable insights into the industry.

Market Size and Growth: The research report provide an overview of the current size and growth of the Automotive Paint Prep Station market. It may include historical data, market segmentation by Type (e.g., Downdraft Prep Stations, Semi-Downdraft Prep Stations), and regional breakdowns.

Market Drivers and Challenges: The report can identify and analyse the factors driving



the growth of the Automotive Paint Prep Station market, such as government regulations, environmental concerns, technological advancements, and changing consumer preferences. It can also highlight the challenges faced by the industry, including infrastructure limitations, range anxiety, and high upfront costs.

Competitive Landscape: The research report provides analysis of the competitive landscape within the Automotive Paint Prep Station market. It includes profiles of key players, their market share, strategies, and product offerings. The report can also highlight emerging players and their potential impact on the market.

Technological Developments: The research report can delve into the latest technological developments in the Automotive Paint Prep Station industry. This include advancements in Automotive Paint Prep Station technology, Automotive Paint Prep Station new entrants, Automotive Paint Prep Station new investment, and other innovations that are shaping the future of Automotive Paint Prep Station.

Downstream Procumbent Preference: The report can shed light on customer procumbent behaviour and adoption trends in the Automotive Paint Prep Station market. It includes factors influencing customer ' purchasing decisions, preferences for Automotive Paint Prep Station product.

Government Policies and Incentives: The research report analyse the impact of government policies and incentives on the Automotive Paint Prep Station market. This may include an assessment of regulatory frameworks, subsidies, tax incentives, and other measures aimed at promoting Automotive Paint Prep Station market. The report also evaluates the effectiveness of these policies in driving market growth.

Environmental Impact and Sustainability: The research report assess the environmental impact and sustainability aspects of the Automotive Paint Prep Station market.

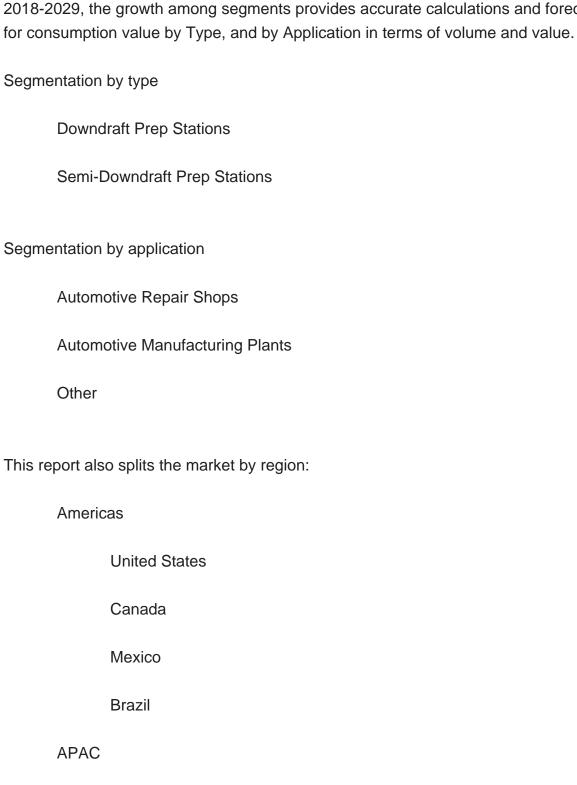
Market Forecasts and Future Outlook: Based on the analysis conducted, the research report provide market forecasts and outlook for the Automotive Paint Prep Station industry. This includes projections of market size, growth rates, regional trends, and predictions on technological advancements and policy developments.

Recommendations and Opportunities: The report conclude with recommendations for industry stakeholders, policymakers, and investors. It highlights potential opportunities for market players to capitalize on emerging trends, overcome challenges, and contribute to the growth and development of the Automotive Paint Prep Station market.



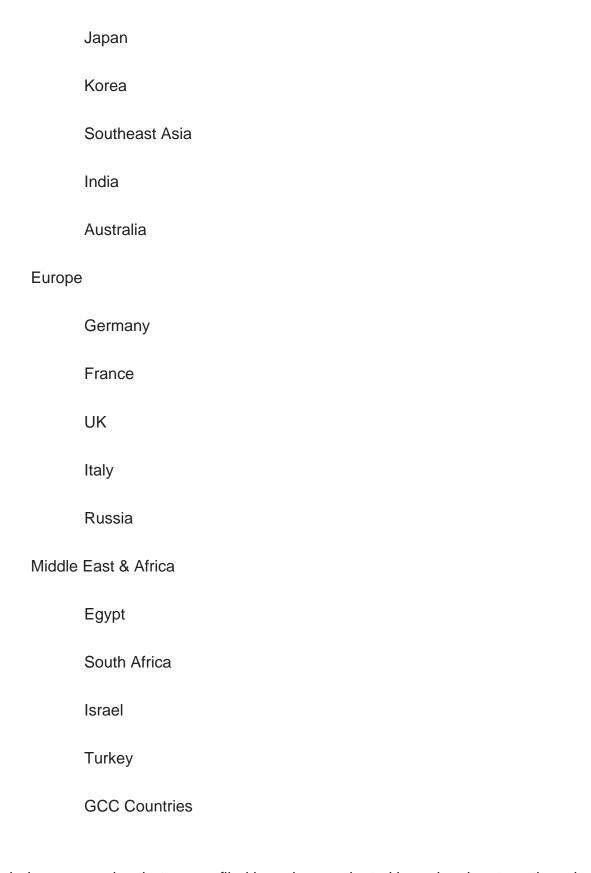
Market Segmentation:

Automotive Paint Prep Station market is split by Type and by Application. For the period 2018-2029, the growth among segments provides accurate calculations and forecasts



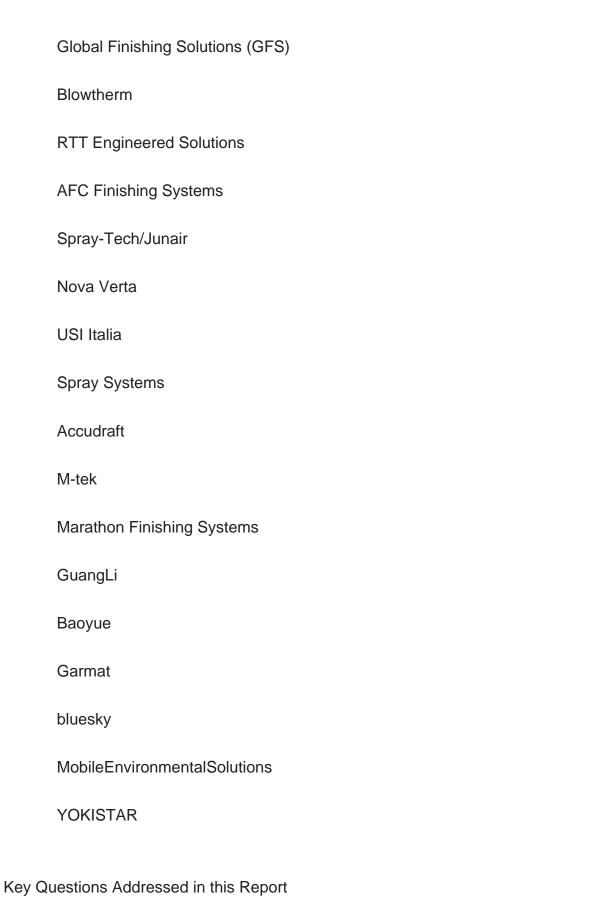
China





The below companies that are profiled have been selected based on inputs gathered from primary experts and analyzing the company's coverage, product portfolio, its market penetration.





What is the 10-year outlook for the global Automotive Paint Prep Station market?

Global Automotive Paint Prep Station Market Growth 2023-2029



What factors are driving Automotive Paint Prep Station market growth, globally and by region?

Which technologies are poised for the fastest growth by market and region?

How do Automotive Paint Prep Station market opportunities vary by end market size?

How does Automotive Paint Prep Station break out type, application?



Contents

1 SCOPE OF THE REPORT

- 1.1 Market Introduction
- 1.2 Years Considered
- 1.3 Research Objectives
- 1.4 Market Research Methodology
- 1.5 Research Process and Data Source
- 1.6 Economic Indicators
- 1.7 Currency Considered
- 1.8 Market Estimation Caveats

2 EXECUTIVE SUMMARY

- 2.1 World Market Overview
- 2.1.1 Global Automotive Paint Prep Station Annual Sales 2018-2029
- 2.1.2 World Current & Future Analysis for Automotive Paint Prep Station by Geographic Region, 2018, 2022 & 2029
- 2.1.3 World Current & Future Analysis for Automotive Paint Prep Station by Country/Region, 2018, 2022 & 2029
- 2.2 Automotive Paint Prep Station Segment by Type
 - 2.2.1 Downdraft Prep Stations
 - 2.2.2 Semi-Downdraft Prep Stations
- 2.3 Automotive Paint Prep Station Sales by Type
 - 2.3.1 Global Automotive Paint Prep Station Sales Market Share by Type (2018-2023)
- 2.3.2 Global Automotive Paint Prep Station Revenue and Market Share by Type (2018-2023)
- 2.3.3 Global Automotive Paint Prep Station Sale Price by Type (2018-2023)
- 2.4 Automotive Paint Prep Station Segment by Application
 - 2.4.1 Automotive Repair Shops
 - 2.4.2 Automotive Manufacturing Plants
 - 2.4.3 Other
- 2.5 Automotive Paint Prep Station Sales by Application
- 2.5.1 Global Automotive Paint Prep Station Sale Market Share by Application (2018-2023)
- 2.5.2 Global Automotive Paint Prep Station Revenue and Market Share by Application (2018-2023)
- 2.5.3 Global Automotive Paint Prep Station Sale Price by Application (2018-2023)



3 GLOBAL AUTOMOTIVE PAINT PREP STATION BY COMPANY

- 3.1 Global Automotive Paint Prep Station Breakdown Data by Company
 - 3.1.1 Global Automotive Paint Prep Station Annual Sales by Company (2018-2023)
- 3.1.2 Global Automotive Paint Prep Station Sales Market Share by Company (2018-2023)
- 3.2 Global Automotive Paint Prep Station Annual Revenue by Company (2018-2023)
 - 3.2.1 Global Automotive Paint Prep Station Revenue by Company (2018-2023)
- 3.2.2 Global Automotive Paint Prep Station Revenue Market Share by Company (2018-2023)
- 3.3 Global Automotive Paint Prep Station Sale Price by Company
- 3.4 Key Manufacturers Automotive Paint Prep Station Producing Area Distribution, Sales Area, Product Type
- 3.4.1 Key Manufacturers Automotive Paint Prep Station Product Location Distribution
- 3.4.2 Players Automotive Paint Prep Station Products Offered
- 3.5 Market Concentration Rate Analysis
 - 3.5.1 Competition Landscape Analysis
 - 3.5.2 Concentration Ratio (CR3, CR5 and CR10) & (2018-2023)
- 3.6 New Products and Potential Entrants
- 3.7 Mergers & Acquisitions, Expansion

4 WORLD HISTORIC REVIEW FOR AUTOMOTIVE PAINT PREP STATION BY GEOGRAPHIC REGION

- 4.1 World Historic Automotive Paint Prep Station Market Size by Geographic Region (2018-2023)
- 4.1.1 Global Automotive Paint Prep Station Annual Sales by Geographic Region (2018-2023)
- 4.1.2 Global Automotive Paint Prep Station Annual Revenue by Geographic Region (2018-2023)
- 4.2 World Historic Automotive Paint Prep Station Market Size by Country/Region (2018-2023)
- 4.2.1 Global Automotive Paint Prep Station Annual Sales by Country/Region (2018-2023)
- 4.2.2 Global Automotive Paint Prep Station Annual Revenue by Country/Region (2018-2023)
- 4.3 Americas Automotive Paint Prep Station Sales Growth
- 4.4 APAC Automotive Paint Prep Station Sales Growth



- 4.5 Europe Automotive Paint Prep Station Sales Growth
- 4.6 Middle East & Africa Automotive Paint Prep Station Sales Growth

5 AMERICAS

- 5.1 Americas Automotive Paint Prep Station Sales by Country
- 5.1.1 Americas Automotive Paint Prep Station Sales by Country (2018-2023)
- 5.1.2 Americas Automotive Paint Prep Station Revenue by Country (2018-2023)
- 5.2 Americas Automotive Paint Prep Station Sales by Type
- 5.3 Americas Automotive Paint Prep Station Sales by Application
- 5.4 United States
- 5.5 Canada
- 5.6 Mexico
- 5.7 Brazil

6 APAC

- 6.1 APAC Automotive Paint Prep Station Sales by Region
 - 6.1.1 APAC Automotive Paint Prep Station Sales by Region (2018-2023)
 - 6.1.2 APAC Automotive Paint Prep Station Revenue by Region (2018-2023)
- 6.2 APAC Automotive Paint Prep Station Sales by Type
- 6.3 APAC Automotive Paint Prep Station Sales by Application
- 6.4 China
- 6.5 Japan
- 6.6 South Korea
- 6.7 Southeast Asia
- 6.8 India
- 6.9 Australia
- 6.10 China Taiwan

7 EUROPE

- 7.1 Europe Automotive Paint Prep Station by Country
- 7.1.1 Europe Automotive Paint Prep Station Sales by Country (2018-2023)
- 7.1.2 Europe Automotive Paint Prep Station Revenue by Country (2018-2023)
- 7.2 Europe Automotive Paint Prep Station Sales by Type
- 7.3 Europe Automotive Paint Prep Station Sales by Application
- 7.4 Germany
- 7.5 France



- 7.6 UK
- 7.7 Italy
- 7.8 Russia

8 MIDDLE EAST & AFRICA

- 8.1 Middle East & Africa Automotive Paint Prep Station by Country
- 8.1.1 Middle East & Africa Automotive Paint Prep Station Sales by Country (2018-2023)
- 8.1.2 Middle East & Africa Automotive Paint Prep Station Revenue by Country (2018-2023)
- 8.2 Middle East & Africa Automotive Paint Prep Station Sales by Type
- 8.3 Middle East & Africa Automotive Paint Prep Station Sales by Application
- 8.4 Egypt
- 8.5 South Africa
- 8.6 Israel
- 8.7 Turkey
- 8.8 GCC Countries

9 MARKET DRIVERS, CHALLENGES AND TRENDS

- 9.1 Market Drivers & Growth Opportunities
- 9.2 Market Challenges & Risks
- 9.3 Industry Trends

10 MANUFACTURING COST STRUCTURE ANALYSIS

- 10.1 Raw Material and Suppliers
- 10.2 Manufacturing Cost Structure Analysis of Automotive Paint Prep Station
- 10.3 Manufacturing Process Analysis of Automotive Paint Prep Station
- 10.4 Industry Chain Structure of Automotive Paint Prep Station

11 MARKETING, DISTRIBUTORS AND CUSTOMER

- 11.1 Sales Channel
 - 11.1.1 Direct Channels
 - 11.1.2 Indirect Channels
- 11.2 Automotive Paint Prep Station Distributors
- 11.3 Automotive Paint Prep Station Customer



12 WORLD FORECAST REVIEW FOR AUTOMOTIVE PAINT PREP STATION BY GEOGRAPHIC REGION

- 12.1 Global Automotive Paint Prep Station Market Size Forecast by Region
 - 12.1.1 Global Automotive Paint Prep Station Forecast by Region (2024-2029)
- 12.1.2 Global Automotive Paint Prep Station Annual Revenue Forecast by Region (2024-2029)
- 12.2 Americas Forecast by Country
- 12.3 APAC Forecast by Region
- 12.4 Europe Forecast by Country
- 12.5 Middle East & Africa Forecast by Country
- 12.6 Global Automotive Paint Prep Station Forecast by Type
- 12.7 Global Automotive Paint Prep Station Forecast by Application

13 KEY PLAYERS ANALYSIS

- 13.1 Global Finishing Solutions (GFS)
 - 13.1.1 Global Finishing Solutions (GFS) Company Information
- 13.1.2 Global Finishing Solutions (GFS) Automotive Paint Prep Station Product Portfolios and Specifications
- 13.1.3 Global Finishing Solutions (GFS) Automotive Paint Prep Station Sales,

Revenue, Price and Gross Margin (2018-2023)

- 13.1.4 Global Finishing Solutions (GFS) Main Business Overview
- 13.1.5 Global Finishing Solutions (GFS) Latest Developments
- 13.2 Blowtherm
 - 13.2.1 Blowtherm Company Information
 - 13.2.2 Blowtherm Automotive Paint Prep Station Product Portfolios and Specifications
- 13.2.3 Blowtherm Automotive Paint Prep Station Sales, Revenue, Price and Gross Margin (2018-2023)
 - 13.2.4 Blowtherm Main Business Overview
 - 13.2.5 Blowtherm Latest Developments
- 13.3 RTT Engineered Solutions
 - 13.3.1 RTT Engineered Solutions Company Information
- 13.3.2 RTT Engineered Solutions Automotive Paint Prep Station Product Portfolios and Specifications
- 13.3.3 RTT Engineered Solutions Automotive Paint Prep Station Sales, Revenue, Price and Gross Margin (2018-2023)
 - 13.3.4 RTT Engineered Solutions Main Business Overview



- 13.3.5 RTT Engineered Solutions Latest Developments
- 13.4 AFC Finishing Systems
- 13.4.1 AFC Finishing Systems Company Information
- 13.4.2 AFC Finishing Systems Automotive Paint Prep Station Product Portfolios and Specifications
- 13.4.3 AFC Finishing Systems Automotive Paint Prep Station Sales, Revenue, Price and Gross Margin (2018-2023)
 - 13.4.4 AFC Finishing Systems Main Business Overview
 - 13.4.5 AFC Finishing Systems Latest Developments
- 13.5 Spray-Tech/Junair
 - 13.5.1 Spray-Tech/Junair Company Information
- 13.5.2 Spray-Tech/Junair Automotive Paint Prep Station Product Portfolios and Specifications
- 13.5.3 Spray-Tech/Junair Automotive Paint Prep Station Sales, Revenue, Price and Gross Margin (2018-2023)
 - 13.5.4 Spray-Tech/Junair Main Business Overview
 - 13.5.5 Spray-Tech/Junair Latest Developments
- 13.6 Nova Verta
 - 13.6.1 Nova Verta Company Information
 - 13.6.2 Nova Verta Automotive Paint Prep Station Product Portfolios and Specifications
- 13.6.3 Nova Verta Automotive Paint Prep Station Sales, Revenue, Price and Gross Margin (2018-2023)
 - 13.6.4 Nova Verta Main Business Overview
 - 13.6.5 Nova Verta Latest Developments
- 13.7 USI Italia
 - 13.7.1 USI Italia Company Information
 - 13.7.2 USI Italia Automotive Paint Prep Station Product Portfolios and Specifications
- 13.7.3 USI Italia Automotive Paint Prep Station Sales, Revenue, Price and Gross Margin (2018-2023)
 - 13.7.4 USI Italia Main Business Overview
 - 13.7.5 USI Italia Latest Developments
- 13.8 Spray Systems
 - 13.8.1 Spray Systems Company Information
- 13.8.2 Spray Systems Automotive Paint Prep Station Product Portfolios and Specifications
- 13.8.3 Spray Systems Automotive Paint Prep Station Sales, Revenue, Price and Gross Margin (2018-2023)
 - 13.8.4 Spray Systems Main Business Overview
 - 13.8.5 Spray Systems Latest Developments



- 13.9 Accudraft
 - 13.9.1 Accudraft Company Information
 - 13.9.2 Accudraft Automotive Paint Prep Station Product Portfolios and Specifications
- 13.9.3 Accudraft Automotive Paint Prep Station Sales, Revenue, Price and Gross Margin (2018-2023)
 - 13.9.4 Accudraft Main Business Overview
 - 13.9.5 Accudraft Latest Developments
- 13.10 M-tek
 - 13.10.1 M-tek Company Information
 - 13.10.2 M-tek Automotive Paint Prep Station Product Portfolios and Specifications
- 13.10.3 M-tek Automotive Paint Prep Station Sales, Revenue, Price and Gross Margin (2018-2023)
 - 13.10.4 M-tek Main Business Overview
- 13.10.5 M-tek Latest Developments
- 13.11 Marathon Finishing Systems
 - 13.11.1 Marathon Finishing Systems Company Information
- 13.11.2 Marathon Finishing Systems Automotive Paint Prep Station Product Portfolios and Specifications
- 13.11.3 Marathon Finishing Systems Automotive Paint Prep Station Sales, Revenue, Price and Gross Margin (2018-2023)
 - 13.11.4 Marathon Finishing Systems Main Business Overview
 - 13.11.5 Marathon Finishing Systems Latest Developments
- 13.12 GuangLi
 - 13.12.1 GuangLi Company Information
 - 13.12.2 GuangLi Automotive Paint Prep Station Product Portfolios and Specifications
- 13.12.3 GuangLi Automotive Paint Prep Station Sales, Revenue, Price and Gross Margin (2018-2023)
 - 13.12.4 GuangLi Main Business Overview
 - 13.12.5 GuangLi Latest Developments
- 13.13 Baoyue
 - 13.13.1 Baoyue Company Information
 - 13.13.2 Baoyue Automotive Paint Prep Station Product Portfolios and Specifications
- 13.13.3 Baoyue Automotive Paint Prep Station Sales, Revenue, Price and Gross Margin (2018-2023)
 - 13.13.4 Baoyue Main Business Overview
 - 13.13.5 Baoyue Latest Developments
- 13.14 Garmat
- 13.14.1 Garmat Company Information
- 13.14.2 Garmat Automotive Paint Prep Station Product Portfolios and Specifications



- 13.14.3 Garmat Automotive Paint Prep Station Sales, Revenue, Price and Gross Margin (2018-2023)
 - 13.14.4 Garmat Main Business Overview
 - 13.14.5 Garmat Latest Developments
- 13.15 bluesky
 - 13.15.1 bluesky Company Information
 - 13.15.2 bluesky Automotive Paint Prep Station Product Portfolios and Specifications
- 13.15.3 bluesky Automotive Paint Prep Station Sales, Revenue, Price and Gross Margin (2018-2023)
 - 13.15.4 bluesky Main Business Overview
 - 13.15.5 bluesky Latest Developments
- 13.16 MobileEnvironmentalSolutions
 - 13.16.1 MobileEnvironmentalSolutions Company Information
- 13.16.2 MobileEnvironmentalSolutions Automotive Paint Prep Station Product

Portfolios and Specifications

- 13.16.3 MobileEnvironmentalSolutions Automotive Paint Prep Station Sales, Revenue, Price and Gross Margin (2018-2023)
 - 13.16.4 MobileEnvironmentalSolutions Main Business Overview
 - 13.16.5 MobileEnvironmentalSolutions Latest Developments
- 13.17 YOKISTAR
 - 13.17.1 YOKISTAR Company Information
- 13.17.2 YOKISTAR Automotive Paint Prep Station Product Portfolios and

Specifications

- 13.17.3 YOKISTAR Automotive Paint Prep Station Sales, Revenue, Price and Gross Margin (2018-2023)
 - 13.17.4 YOKISTAR Main Business Overview
 - 13.17.5 YOKISTAR Latest Developments

14 RESEARCH FINDINGS AND CONCLUSION



List Of Tables

LIST OF TABLES

- Table 1. Automotive Paint Prep Station Annual Sales CAGR by Geographic Region (2018, 2022 & 2029) & (\$ millions)
- Table 2. Automotive Paint Prep Station Annual Sales CAGR by Country/Region (2018, 2022 & 2029) & (\$ millions)
- Table 3. Major Players of Downdraft Prep Stations
- Table 4. Major Players of Semi-Downdraft Prep Stations
- Table 5. Global Automotive Paint Prep Station Sales by Type (2018-2023) & (Units)
- Table 6. Global Automotive Paint Prep Station Sales Market Share by Type (2018-2023)
- Table 7. Global Automotive Paint Prep Station Revenue by Type (2018-2023) & (\$million)
- Table 8. Global Automotive Paint Prep Station Revenue Market Share by Type (2018-2023)
- Table 9. Global Automotive Paint Prep Station Sale Price by Type (2018-2023) & (US\$/Unit)
- Table 10. Global Automotive Paint Prep Station Sales by Application (2018-2023) & (Units)
- Table 11. Global Automotive Paint Prep Station Sales Market Share by Application (2018-2023)
- Table 12. Global Automotive Paint Prep Station Revenue by Application (2018-2023)
- Table 13. Global Automotive Paint Prep Station Revenue Market Share by Application (2018-2023)
- Table 14. Global Automotive Paint Prep Station Sale Price by Application (2018-2023) & (US\$/Unit)
- Table 15. Global Automotive Paint Prep Station Sales by Company (2018-2023) & (Units)
- Table 16. Global Automotive Paint Prep Station Sales Market Share by Company (2018-2023)
- Table 17. Global Automotive Paint Prep Station Revenue by Company (2018-2023) (\$ Millions)
- Table 18. Global Automotive Paint Prep Station Revenue Market Share by Company (2018-2023)
- Table 19. Global Automotive Paint Prep Station Sale Price by Company (2018-2023) & (US\$/Unit)
- Table 20. Key Manufacturers Automotive Paint Prep Station Producing Area Distribution



- and Sales Area
- Table 21. Players Automotive Paint Prep Station Products Offered
- Table 22. Automotive Paint Prep Station Concentration Ratio (CR3, CR5 and CR10) & (2018-2023)
- Table 23. New Products and Potential Entrants
- Table 24. Mergers & Acquisitions, Expansion
- Table 25. Global Automotive Paint Prep Station Sales by Geographic Region (2018-2023) & (Units)
- Table 26. Global Automotive Paint Prep Station Sales Market Share Geographic Region (2018-2023)
- Table 27. Global Automotive Paint Prep Station Revenue by Geographic Region (2018-2023) & (\$ millions)
- Table 28. Global Automotive Paint Prep Station Revenue Market Share by Geographic Region (2018-2023)
- Table 29. Global Automotive Paint Prep Station Sales by Country/Region (2018-2023) & (Units)
- Table 30. Global Automotive Paint Prep Station Sales Market Share by Country/Region (2018-2023)
- Table 31. Global Automotive Paint Prep Station Revenue by Country/Region (2018-2023) & (\$ millions)
- Table 32. Global Automotive Paint Prep Station Revenue Market Share by Country/Region (2018-2023)
- Table 33. Americas Automotive Paint Prep Station Sales by Country (2018-2023) & (Units)
- Table 34. Americas Automotive Paint Prep Station Sales Market Share by Country (2018-2023)
- Table 35. Americas Automotive Paint Prep Station Revenue by Country (2018-2023) & (\$ Millions)
- Table 36. Americas Automotive Paint Prep Station Revenue Market Share by Country (2018-2023)
- Table 37. Americas Automotive Paint Prep Station Sales by Type (2018-2023) & (Units)
- Table 38. Americas Automotive Paint Prep Station Sales by Application (2018-2023) & (Units)
- Table 39. APAC Automotive Paint Prep Station Sales by Region (2018-2023) & (Units)
- Table 40. APAC Automotive Paint Prep Station Sales Market Share by Region (2018-2023)
- Table 41. APAC Automotive Paint Prep Station Revenue by Region (2018-2023) & (\$ Millions)
- Table 42. APAC Automotive Paint Prep Station Revenue Market Share by Region



(2018-2023)

Table 43. APAC Automotive Paint Prep Station Sales by Type (2018-2023) & (Units)

Table 44. APAC Automotive Paint Prep Station Sales by Application (2018-2023) & (Units)

Table 45. Europe Automotive Paint Prep Station Sales by Country (2018-2023) & (Units)

Table 46. Europe Automotive Paint Prep Station Sales Market Share by Country (2018-2023)

Table 47. Europe Automotive Paint Prep Station Revenue by Country (2018-2023) & (\$ Millions)

Table 48. Europe Automotive Paint Prep Station Revenue Market Share by Country (2018-2023)

Table 49. Europe Automotive Paint Prep Station Sales by Type (2018-2023) & (Units)

Table 50. Europe Automotive Paint Prep Station Sales by Application (2018-2023) & (Units)

Table 51. Middle East & Africa Automotive Paint Prep Station Sales by Country (2018-2023) & (Units)

Table 52. Middle East & Africa Automotive Paint Prep Station Sales Market Share by Country (2018-2023)

Table 53. Middle East & Africa Automotive Paint Prep Station Revenue by Country (2018-2023) & (\$ Millions)

Table 54. Middle East & Africa Automotive Paint Prep Station Revenue Market Share by Country (2018-2023)

Table 55. Middle East & Africa Automotive Paint Prep Station Sales by Type (2018-2023) & (Units)

Table 56. Middle East & Africa Automotive Paint Prep Station Sales by Application (2018-2023) & (Units)

Table 57. Key Market Drivers & Growth Opportunities of Automotive Paint Prep Station

Table 58. Key Market Challenges & Risks of Automotive Paint Prep Station

Table 59. Key Industry Trends of Automotive Paint Prep Station

Table 60. Automotive Paint Prep Station Raw Material

Table 61. Key Suppliers of Raw Materials

Table 62. Automotive Paint Prep Station Distributors List

Table 63. Automotive Paint Prep Station Customer List

Table 64. Global Automotive Paint Prep Station Sales Forecast by Region (2024-2029) & (Units)

Table 65. Global Automotive Paint Prep Station Revenue Forecast by Region (2024-2029) & (\$ millions)

Table 66. Americas Automotive Paint Prep Station Sales Forecast by Country



(2024-2029) & (Units)

Table 67. Americas Automotive Paint Prep Station Revenue Forecast by Country (2024-2029) & (\$ millions)

Table 68. APAC Automotive Paint Prep Station Sales Forecast by Region (2024-2029) & (Units)

Table 69. APAC Automotive Paint Prep Station Revenue Forecast by Region (2024-2029) & (\$ millions)

Table 70. Europe Automotive Paint Prep Station Sales Forecast by Country (2024-2029) & (Units)

Table 71. Europe Automotive Paint Prep Station Revenue Forecast by Country (2024-2029) & (\$ millions)

Table 72. Middle East & Africa Automotive Paint Prep Station Sales Forecast by Country (2024-2029) & (Units)

Table 73. Middle East & Africa Automotive Paint Prep Station Revenue Forecast by Country (2024-2029) & (\$ millions)

Table 74. Global Automotive Paint Prep Station Sales Forecast by Type (2024-2029) & (Units)

Table 75. Global Automotive Paint Prep Station Revenue Forecast by Type (2024-2029) & (\$ Millions)

Table 76. Global Automotive Paint Prep Station Sales Forecast by Application (2024-2029) & (Units)

Table 77. Global Automotive Paint Prep Station Revenue Forecast by Application (2024-2029) & (\$ Millions)

Table 78. Global Finishing Solutions (GFS) Basic Information, Automotive Paint Prep Station Manufacturing Base, Sales Area and Its Competitors

Table 79. Global Finishing Solutions (GFS) Automotive Paint Prep Station Product Portfolios and Specifications

Table 80. Global Finishing Solutions (GFS) Automotive Paint Prep Station Sales (Units),

Revenue (\$ Million), Price (US\$/Unit) and Gross Margin (2018-2023)

Table 81. Global Finishing Solutions (GFS) Main Business

Table 82. Global Finishing Solutions (GFS) Latest Developments

Table 83. Blowtherm Basic Information, Automotive Paint Prep Station Manufacturing Base, Sales Area and Its Competitors

Table 84. Blowtherm Automotive Paint Prep Station Product Portfolios and Specifications

Table 85. Blowtherm Automotive Paint Prep Station Sales (Units), Revenue (\$ Million), Price (US\$/Unit) and Gross Margin (2018-2023)

Table 86. Blowtherm Main Business

Table 87. Blowtherm Latest Developments



Table 88. RTT Engineered Solutions Basic Information, Automotive Paint Prep Station Manufacturing Base, Sales Area and Its Competitors

Table 89. RTT Engineered Solutions Automotive Paint Prep Station Product Portfolios and Specifications

Table 90. RTT Engineered Solutions Automotive Paint Prep Station Sales (Units),

Revenue (\$ Million), Price (US\$/Unit) and Gross Margin (2018-2023)

Table 91. RTT Engineered Solutions Main Business

Table 92. RTT Engineered Solutions Latest Developments

Table 93. AFC Finishing Systems Basic Information, Automotive Paint Prep Station

Manufacturing Base, Sales Area and Its Competitors

Table 94. AFC Finishing Systems Automotive Paint Prep Station Product Portfolios and Specifications

Table 95. AFC Finishing Systems Automotive Paint Prep Station Sales (Units),

Revenue (\$ Million), Price (US\$/Unit) and Gross Margin (2018-2023)

Table 96. AFC Finishing Systems Main Business

Table 97. AFC Finishing Systems Latest Developments

Table 98. Spray-Tech/Junair Basic Information, Automotive Paint Prep Station

Manufacturing Base, Sales Area and Its Competitors

Table 99. Spray-Tech/Junair Automotive Paint Prep Station Product Portfolios and Specifications

Table 100. Spray-Tech/Junair Automotive Paint Prep Station Sales (Units), Revenue (\$ Million), Price (US\$/Unit) and Gross Margin (2018-2023)

Table 101. Spray-Tech/Junair Main Business

Table 102. Spray-Tech/Junair Latest Developments

Table 103. Nova Verta Basic Information, Automotive Paint Prep Station Manufacturing Base, Sales Area and Its Competitors

Table 104. Nova Verta Automotive Paint Prep Station Product Portfolios and Specifications

Table 105. Nova Verta Automotive Paint Prep Station Sales (Units), Revenue (\$

Million), Price (US\$/Unit) and Gross Margin (2018-2023)

Table 106. Nova Verta Main Business

Table 107. Nova Verta Latest Developments

Table 108. USI Italia Basic Information, Automotive Paint Prep Station Manufacturing

Base, Sales Area and Its Competitors

Table 109. USI Italia Automotive Paint Prep Station Product Portfolios and Specifications

Table 110. USI Italia Automotive Paint Prep Station Sales (Units), Revenue (\$ Million),

Price (US\$/Unit) and Gross Margin (2018-2023)

Table 111. USI Italia Main Business



Table 112. USI Italia Latest Developments

Table 113. Spray Systems Basic Information, Automotive Paint Prep Station

Manufacturing Base, Sales Area and Its Competitors

Table 114. Spray Systems Automotive Paint Prep Station Product Portfolios and Specifications

Table 115. Spray Systems Automotive Paint Prep Station Sales (Units), Revenue (\$

Million), Price (US\$/Unit) and Gross Margin (2018-2023)

Table 116. Spray Systems Main Business

Table 117. Spray Systems Latest Developments

Table 118. Accudraft Basic Information, Automotive Paint Prep Station Manufacturing

Base, Sales Area and Its Competitors

Table 119. Accudraft Automotive Paint Prep Station Product Portfolios and

Specifications

Table 120. Accudraft Automotive Paint Prep Station Sales (Units), Revenue (\$ Million),

Price (US\$/Unit) and Gross Margin (2018-2023)

Table 121. Accudraft Main Business

Table 122. Accudraft Latest Developments

Table 123. M-tek Basic Information, Automotive Paint Prep Station Manufacturing Base,

Sales Area and Its Competitors

Table 124. M-tek Automotive Paint Prep Station Product Portfolios and Specifications

Table 125. M-tek Automotive Paint Prep Station Sales (Units), Revenue (\$ Million),

Price (US\$/Unit) and Gross Margin (2018-2023)

Table 126. M-tek Main Business

Table 127. M-tek Latest Developments

Table 128. Marathon Finishing Systems Basic Information, Automotive Paint Prep

Station Manufacturing Base, Sales Area and Its Competitors

Table 129. Marathon Finishing Systems Automotive Paint Prep Station Product

Portfolios and Specifications

Table 130. Marathon Finishing Systems Automotive Paint Prep Station Sales (Units),

Revenue (\$ Million), Price (US\$/Unit) and Gross Margin (2018-2023)

Table 131. Marathon Finishing Systems Main Business

Table 132. Marathon Finishing Systems Latest Developments

Table 133. GuangLi Basic Information, Automotive Paint Prep Station Manufacturing

Base, Sales Area and Its Competitors

Table 134. GuangLi Automotive Paint Prep Station Product Portfolios and Specifications

Table 135. GuangLi Automotive Paint Prep Station Sales (Units), Revenue (\$ Million),

Price (US\$/Unit) and Gross Margin (2018-2023)

Table 136. GuangLi Main Business

Table 137. GuangLi Latest Developments



Table 138. Baoyue Basic Information, Automotive Paint Prep Station Manufacturing

Base, Sales Area and Its Competitors

Table 139. Baoyue Automotive Paint Prep Station Product Portfolios and Specifications

Table 140. Baoyue Automotive Paint Prep Station Sales (Units), Revenue (\$ Million),

Price (US\$/Unit) and Gross Margin (2018-2023)

Table 141. Baoyue Main Business

Table 142. Baoyue Latest Developments

Table 143. Garmat Basic Information, Automotive Paint Prep Station Manufacturing

Base, Sales Area and Its Competitors

Table 144. Garmat Automotive Paint Prep Station Product Portfolios and Specifications

Table 145. Garmat Automotive Paint Prep Station Sales (Units), Revenue (\$ Million),

Price (US\$/Unit) and Gross Margin (2018-2023)

Table 146. Garmat Main Business

Table 147. Garmat Latest Developments

Table 148. bluesky Basic Information, Automotive Paint Prep Station Manufacturing

Base, Sales Area and Its Competitors

Table 149. bluesky Automotive Paint Prep Station Product Portfolios and Specifications

Table 150. bluesky Automotive Paint Prep Station Sales (Units), Revenue (\$ Million),

Price (US\$/Unit) and Gross Margin (2018-2023)

Table 151. bluesky Main Business

Table 152. bluesky Latest Developments

Table 153. MobileEnvironmentalSolutions Basic Information, Automotive Paint Prep

Station Manufacturing Base, Sales Area and Its Competitors

Table 154. MobileEnvironmentalSolutions Automotive Paint Prep Station Product

Portfolios and Specifications

Table 155. MobileEnvironmentalSolutions Automotive Paint Prep Station Sales (Units),

Revenue (\$ Million), Price (US\$/Unit) and Gross Margin (2018-2023)

Table 156. MobileEnvironmentalSolutions Main Business

Table 157. MobileEnvironmentalSolutions Latest Developments

Table 158. YOKISTAR Basic Information, Automotive Paint Prep Station Manufacturing

Base, Sales Area and Its Competitors

Table 159. YOKISTAR Automotive Paint Prep Station Product Portfolios and

Specifications

Table 160. YOKISTAR Automotive Paint Prep Station Sales (Units), Revenue (\$

Million), Price (US\$/Unit) and Gross Margin (2018-2023)

Table 161. YOKISTAR Main Business

Table 162. YOKISTAR Latest Developments



List Of Figures

LIST OF FIGURES

- Figure 1. Picture of Automotive Paint Prep Station
- Figure 2. Automotive Paint Prep Station Report Years Considered
- Figure 3. Research Objectives
- Figure 4. Research Methodology
- Figure 5. Research Process and Data Source
- Figure 6. Global Automotive Paint Prep Station Sales Growth Rate 2018-2029 (Units)
- Figure 7. Global Automotive Paint Prep Station Revenue Growth Rate 2018-2029 (\$ Millions)
- Figure 8. Automotive Paint Prep Station Sales by Region (2018, 2022 & 2029) & (\$ Millions)
- Figure 9. Product Picture of Downdraft Prep Stations
- Figure 10. Product Picture of Semi-Downdraft Prep Stations
- Figure 11. Global Automotive Paint Prep Station Sales Market Share by Type in 2022
- Figure 12. Global Automotive Paint Prep Station Revenue Market Share by Type (2018-2023)
- Figure 13. Automotive Paint Prep Station Consumed in Automotive Repair Shops
- Figure 14. Global Automotive Paint Prep Station Market: Automotive Repair Shops (2018-2023) & (Units)
- Figure 15. Automotive Paint Prep Station Consumed in Automotive Manufacturing Plants
- Figure 16. Global Automotive Paint Prep Station Market: Automotive Manufacturing Plants (2018-2023) & (Units)
- Figure 17. Automotive Paint Prep Station Consumed in Other
- Figure 18. Global Automotive Paint Prep Station Market: Other (2018-2023) & (Units)
- Figure 19. Global Automotive Paint Prep Station Sales Market Share by Application (2022)
- Figure 20. Global Automotive Paint Prep Station Revenue Market Share by Application in 2022
- Figure 21. Automotive Paint Prep Station Sales Market by Company in 2022 (Units)
- Figure 22. Global Automotive Paint Prep Station Sales Market Share by Company in 2022
- Figure 23. Automotive Paint Prep Station Revenue Market by Company in 2022 (\$ Million)
- Figure 24. Global Automotive Paint Prep Station Revenue Market Share by Company in 2022



- Figure 25. Global Automotive Paint Prep Station Sales Market Share by Geographic Region (2018-2023)
- Figure 26. Global Automotive Paint Prep Station Revenue Market Share by Geographic Region in 2022
- Figure 27. Americas Automotive Paint Prep Station Sales 2018-2023 (Units)
- Figure 28. Americas Automotive Paint Prep Station Revenue 2018-2023 (\$ Millions)
- Figure 29. APAC Automotive Paint Prep Station Sales 2018-2023 (Units)
- Figure 30. APAC Automotive Paint Prep Station Revenue 2018-2023 (\$ Millions)
- Figure 31. Europe Automotive Paint Prep Station Sales 2018-2023 (Units)
- Figure 32. Europe Automotive Paint Prep Station Revenue 2018-2023 (\$ Millions)
- Figure 33. Middle East & Africa Automotive Paint Prep Station Sales 2018-2023 (Units)
- Figure 34. Middle East & Africa Automotive Paint Prep Station Revenue 2018-2023 (\$ Millions)
- Figure 35. Americas Automotive Paint Prep Station Sales Market Share by Country in 2022
- Figure 36. Americas Automotive Paint Prep Station Revenue Market Share by Country in 2022
- Figure 37. Americas Automotive Paint Prep Station Sales Market Share by Type (2018-2023)
- Figure 38. Americas Automotive Paint Prep Station Sales Market Share by Application (2018-2023)
- Figure 39. United States Automotive Paint Prep Station Revenue Growth 2018-2023 (\$ Millions)
- Figure 40. Canada Automotive Paint Prep Station Revenue Growth 2018-2023 (\$ Millions)
- Figure 41. Mexico Automotive Paint Prep Station Revenue Growth 2018-2023 (\$ Millions)
- Figure 42. Brazil Automotive Paint Prep Station Revenue Growth 2018-2023 (\$ Millions)
- Figure 43. APAC Automotive Paint Prep Station Sales Market Share by Region in 2022
- Figure 44. APAC Automotive Paint Prep Station Revenue Market Share by Regions in 2022
- Figure 45. APAC Automotive Paint Prep Station Sales Market Share by Type (2018-2023)
- Figure 46. APAC Automotive Paint Prep Station Sales Market Share by Application (2018-2023)
- Figure 47. China Automotive Paint Prep Station Revenue Growth 2018-2023 (\$ Millions)
- Figure 48. Japan Automotive Paint Prep Station Revenue Growth 2018-2023 (\$ Millions)
- Figure 49. South Korea Automotive Paint Prep Station Revenue Growth 2018-2023 (\$



Millions)

- Figure 50. Southeast Asia Automotive Paint Prep Station Revenue Growth 2018-2023 (\$ Millions)
- Figure 51. India Automotive Paint Prep Station Revenue Growth 2018-2023 (\$ Millions)
- Figure 52. Australia Automotive Paint Prep Station Revenue Growth 2018-2023 (\$ Millions)
- Figure 53. China Taiwan Automotive Paint Prep Station Revenue Growth 2018-2023 (\$ Millions)
- Figure 54. Europe Automotive Paint Prep Station Sales Market Share by Country in 2022
- Figure 55. Europe Automotive Paint Prep Station Revenue Market Share by Country in 2022
- Figure 56. Europe Automotive Paint Prep Station Sales Market Share by Type (2018-2023)
- Figure 57. Europe Automotive Paint Prep Station Sales Market Share by Application (2018-2023)
- Figure 58. Germany Automotive Paint Prep Station Revenue Growth 2018-2023 (\$ Millions)
- Figure 59. France Automotive Paint Prep Station Revenue Growth 2018-2023 (\$ Millions)
- Figure 60. UK Automotive Paint Prep Station Revenue Growth 2018-2023 (\$ Millions)
- Figure 61. Italy Automotive Paint Prep Station Revenue Growth 2018-2023 (\$ Millions)
- Figure 62. Russia Automotive Paint Prep Station Revenue Growth 2018-2023 (\$ Millions)
- Figure 63. Middle East & Africa Automotive Paint Prep Station Sales Market Share by Country in 2022
- Figure 64. Middle East & Africa Automotive Paint Prep Station Revenue Market Share by Country in 2022
- Figure 65. Middle East & Africa Automotive Paint Prep Station Sales Market Share by Type (2018-2023)
- Figure 66. Middle East & Africa Automotive Paint Prep Station Sales Market Share by Application (2018-2023)
- Figure 67. Egypt Automotive Paint Prep Station Revenue Growth 2018-2023 (\$ Millions)
- Figure 68. South Africa Automotive Paint Prep Station Revenue Growth 2018-2023 (\$ Millions)
- Figure 69. Israel Automotive Paint Prep Station Revenue Growth 2018-2023 (\$ Millions)
- Figure 70. Turkey Automotive Paint Prep Station Revenue Growth 2018-2023 (\$ Millions)
- Figure 71. GCC Country Automotive Paint Prep Station Revenue Growth 2018-2023 (\$



Millions)

- Figure 72. Manufacturing Cost Structure Analysis of Automotive Paint Prep Station in 2022
- Figure 73. Manufacturing Process Analysis of Automotive Paint Prep Station
- Figure 74. Industry Chain Structure of Automotive Paint Prep Station
- Figure 75. Channels of Distribution
- Figure 76. Global Automotive Paint Prep Station Sales Market Forecast by Region (2024-2029)
- Figure 77. Global Automotive Paint Prep Station Revenue Market Share Forecast by Region (2024-2029)
- Figure 78. Global Automotive Paint Prep Station Sales Market Share Forecast by Type (2024-2029)
- Figure 79. Global Automotive Paint Prep Station Revenue Market Share Forecast by Type (2024-2029)
- Figure 80. Global Automotive Paint Prep Station Sales Market Share Forecast by Application (2024-2029)
- Figure 81. Global Automotive Paint Prep Station Revenue Market Share Forecast by Application (2024-2029)



I would like to order

Product name: Global Automotive Paint Prep Station Market Growth 2023-2029

Product link: https://marketpublishers.com/r/G9BB8932A138EN.html

Price: US\$ 3,660.00 (Single User License / Electronic Delivery)

If you want to order Corporate License or Hard Copy, please, contact our Customer

Service:

info@marketpublishers.com

Payment

To pay by Credit Card (Visa, MasterCard, American Express, PayPal), please, click button on product page https://marketpublishers.com/r/G9BB8932A138EN.html

To pay by Wire Transfer, please, fill in your contact details in the form below:

First name:	
Last name:	
Email:	
Company:	
Address:	
City:	
Zip code:	
Country:	
Tel:	
Fax:	
Your message:	
	**All fields are required
	Custumer signature

Please, note that by ordering from marketpublishers.com you are agreeing to our Terms & Conditions at https://marketpublishers.com/docs/terms.html

To place an order via fax simply print this form, fill in the information below and fax the completed form to +44 20 7900 3970