

Global Automotive Multi Core Cable Market Growth 2023-2029

https://marketpublishers.com/r/G42843B39BC1EN.html

Date: December 2023

Pages: 138

Price: US\$ 3,660.00 (Single User License)

ID: G42843B39BC1EN

Abstracts

The report requires updating with new data and is sent in 48 hours after order is placed.

According to our LPI (LP Information) latest study, the global Automotive Multi Core Cable market size was valued at US\$ million in 2022. With growing demand in downstream market, the Automotive Multi Core Cable is forecast to a readjusted size of US\$ million by 2029 with a CAGR of % during review period.

The research report highlights the growth potential of the global Automotive Multi Core Cable market. Automotive Multi Core Cable are expected to show stable growth in the future market. However, product differentiation, reducing costs, and supply chain optimization remain crucial for the widespread adoption of Automotive Multi Core Cable. Market players need to invest in research and development, forge strategic partnerships, and align their offerings with evolving consumer preferences to capitalize on the immense opportunities presented by the Automotive Multi Core Cable market.

Key Features:

The report on Automotive Multi Core Cable market reflects various aspects and provide valuable insights into the industry.

Market Size and Growth: The research report provide an overview of the current size and growth of the Automotive Multi Core Cable market. It may include historical data, market segmentation by Type (e.g., TPE, XLPE), and regional breakdowns.

Market Drivers and Challenges: The report can identify and analyse the factors driving the growth of the Automotive Multi Core Cable market, such as government regulations,



environmental concerns, technological advancements, and changing consumer preferences. It can also highlight the challenges faced by the industry, including infrastructure limitations, range anxiety, and high upfront costs.

Competitive Landscape: The research report provides analysis of the competitive landscape within the Automotive Multi Core Cable market. It includes profiles of key players, their market share, strategies, and product offerings. The report can also highlight emerging players and their potential impact on the market.

Technological Developments: The research report can delve into the latest technological developments in the Automotive Multi Core Cable industry. This include advancements in Automotive Multi Core Cable technology, Automotive Multi Core Cable new entrants, Automotive Multi Core Cable new investment, and other innovations that are shaping the future of Automotive Multi Core Cable.

Downstream Procumbent Preference: The report can shed light on customer procumbent behaviour and adoption trends in the Automotive Multi Core Cable market. It includes factors influencing customer ' purchasing decisions, preferences for Automotive Multi Core Cable product.

Government Policies and Incentives: The research report analyse the impact of government policies and incentives on the Automotive Multi Core Cable market. This may include an assessment of regulatory frameworks, subsidies, tax incentives, and other measures aimed at promoting Automotive Multi Core Cable market. The report also evaluates the effectiveness of these policies in driving market growth.

Environmental Impact and Sustainability: The research report assess the environmental impact and sustainability aspects of the Automotive Multi Core Cable market.

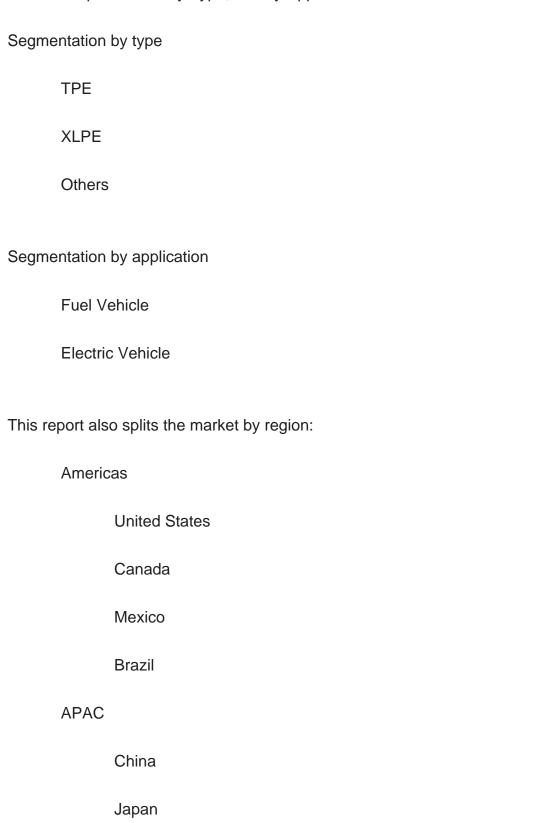
Market Forecasts and Future Outlook: Based on the analysis conducted, the research report provide market forecasts and outlook for the Automotive Multi Core Cable industry. This includes projections of market size, growth rates, regional trends, and predictions on technological advancements and policy developments.

Recommendations and Opportunities: The report conclude with recommendations for industry stakeholders, policymakers, and investors. It highlights potential opportunities for market players to capitalize on emerging trends, overcome challenges, and contribute to the growth and development of the Automotive Multi Core Cable market.

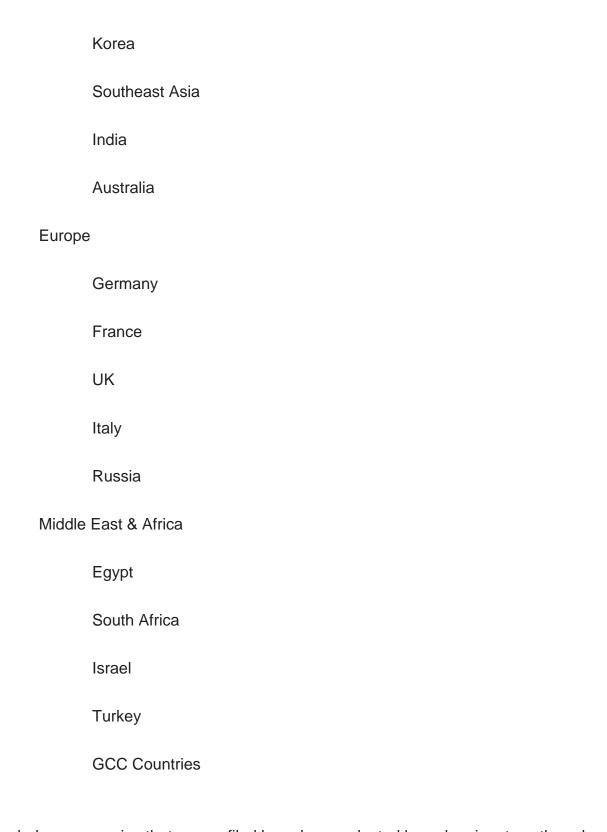


Market Segmentation:

Automotive Multi Core Cable market is split by Type and by Application. For the period 2018-2029, the growth among segments provides accurate calculations and forecasts for consumption value by Type, and by Application in terms of volume and value.



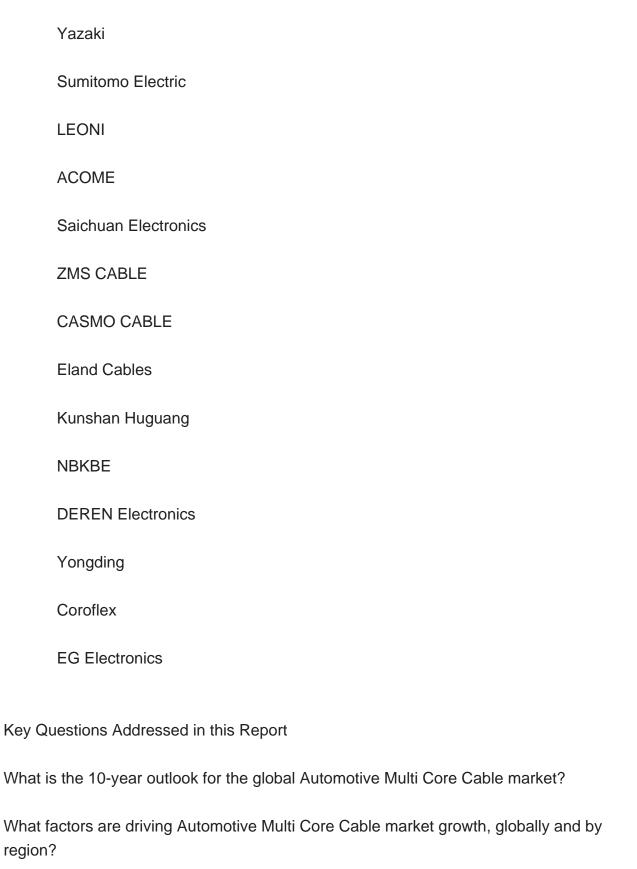




The below companies that are profiled have been selected based on inputs gathered from primary experts and analyzing the company's coverage, product portfolio, its market penetration.

Aptiv





Which technologies are poised for the fastest growth by market and region?



How do Automotive Multi Core Cable market opportunities vary by end market size?

How does Automotive Multi Core Cable break out type, application?



Contents

1 SCOPE OF THE REPORT

- 1.1 Market Introduction
- 1.2 Years Considered
- 1.3 Research Objectives
- 1.4 Market Research Methodology
- 1.5 Research Process and Data Source
- 1.6 Economic Indicators
- 1.7 Currency Considered
- 1.8 Market Estimation Caveats

2 EXECUTIVE SUMMARY

- 2.1 World Market Overview
 - 2.1.1 Global Automotive Multi Core Cable Annual Sales 2018-2029
- 2.1.2 World Current & Future Analysis for Automotive Multi Core Cable by Geographic Region, 2018, 2022 & 2029
- 2.1.3 World Current & Future Analysis for Automotive Multi Core Cable by Country/Region, 2018, 2022 & 2029
- 2.2 Automotive Multi Core Cable Segment by Type
 - 2.2.1 TPE
 - 2.2.2 XLPE
 - 2.2.3 Others
- 2.3 Automotive Multi Core Cable Sales by Type
 - 2.3.1 Global Automotive Multi Core Cable Sales Market Share by Type (2018-2023)
- 2.3.2 Global Automotive Multi Core Cable Revenue and Market Share by Type (2018-2023)
 - 2.3.3 Global Automotive Multi Core Cable Sale Price by Type (2018-2023)
- 2.4 Automotive Multi Core Cable Segment by Application
 - 2.4.1 Fuel Vehicle
 - 2.4.2 Electric Vehicle
- 2.5 Automotive Multi Core Cable Sales by Application
- 2.5.1 Global Automotive Multi Core Cable Sale Market Share by Application (2018-2023)
- 2.5.2 Global Automotive Multi Core Cable Revenue and Market Share by Application (2018-2023)
- 2.5.3 Global Automotive Multi Core Cable Sale Price by Application (2018-2023)



3 GLOBAL AUTOMOTIVE MULTI CORE CABLE BY COMPANY

- 3.1 Global Automotive Multi Core Cable Breakdown Data by Company
 - 3.1.1 Global Automotive Multi Core Cable Annual Sales by Company (2018-2023)
- 3.1.2 Global Automotive Multi Core Cable Sales Market Share by Company (2018-2023)
- 3.2 Global Automotive Multi Core Cable Annual Revenue by Company (2018-2023)
 - 3.2.1 Global Automotive Multi Core Cable Revenue by Company (2018-2023)
- 3.2.2 Global Automotive Multi Core Cable Revenue Market Share by Company (2018-2023)
- 3.3 Global Automotive Multi Core Cable Sale Price by Company
- 3.4 Key Manufacturers Automotive Multi Core Cable Producing Area Distribution, Sales Area, Product Type
 - 3.4.1 Key Manufacturers Automotive Multi Core Cable Product Location Distribution
 - 3.4.2 Players Automotive Multi Core Cable Products Offered
- 3.5 Market Concentration Rate Analysis
 - 3.5.1 Competition Landscape Analysis
 - 3.5.2 Concentration Ratio (CR3, CR5 and CR10) & (2018-2023)
- 3.6 New Products and Potential Entrants
- 3.7 Mergers & Acquisitions, Expansion

4 WORLD HISTORIC REVIEW FOR AUTOMOTIVE MULTI CORE CABLE BY GEOGRAPHIC REGION

- 4.1 World Historic Automotive Multi Core Cable Market Size by Geographic Region (2018-2023)
- 4.1.1 Global Automotive Multi Core Cable Annual Sales by Geographic Region (2018-2023)
- 4.1.2 Global Automotive Multi Core Cable Annual Revenue by Geographic Region (2018-2023)
- 4.2 World Historic Automotive Multi Core Cable Market Size by Country/Region (2018-2023)
- 4.2.1 Global Automotive Multi Core Cable Annual Sales by Country/Region (2018-2023)
- 4.2.2 Global Automotive Multi Core Cable Annual Revenue by Country/Region (2018-2023)
- 4.3 Americas Automotive Multi Core Cable Sales Growth
- 4.4 APAC Automotive Multi Core Cable Sales Growth



- 4.5 Europe Automotive Multi Core Cable Sales Growth
- 4.6 Middle East & Africa Automotive Multi Core Cable Sales Growth

5 AMERICAS

- 5.1 Americas Automotive Multi Core Cable Sales by Country
 - 5.1.1 Americas Automotive Multi Core Cable Sales by Country (2018-2023)
- 5.1.2 Americas Automotive Multi Core Cable Revenue by Country (2018-2023)
- 5.2 Americas Automotive Multi Core Cable Sales by Type
- 5.3 Americas Automotive Multi Core Cable Sales by Application
- 5.4 United States
- 5.5 Canada
- 5.6 Mexico
- 5.7 Brazil

6 APAC

- 6.1 APAC Automotive Multi Core Cable Sales by Region
 - 6.1.1 APAC Automotive Multi Core Cable Sales by Region (2018-2023)
 - 6.1.2 APAC Automotive Multi Core Cable Revenue by Region (2018-2023)
- 6.2 APAC Automotive Multi Core Cable Sales by Type
- 6.3 APAC Automotive Multi Core Cable Sales by Application
- 6.4 China
- 6.5 Japan
- 6.6 South Korea
- 6.7 Southeast Asia
- 6.8 India
- 6.9 Australia
- 6.10 China Taiwan

7 EUROPE

- 7.1 Europe Automotive Multi Core Cable by Country
- 7.1.1 Europe Automotive Multi Core Cable Sales by Country (2018-2023)
- 7.1.2 Europe Automotive Multi Core Cable Revenue by Country (2018-2023)
- 7.2 Europe Automotive Multi Core Cable Sales by Type
- 7.3 Europe Automotive Multi Core Cable Sales by Application
- 7.4 Germany
- 7.5 France



- 7.6 UK
- 7.7 Italy
- 7.8 Russia

8 MIDDLE EAST & AFRICA

- 8.1 Middle East & Africa Automotive Multi Core Cable by Country
 - 8.1.1 Middle East & Africa Automotive Multi Core Cable Sales by Country (2018-2023)
- 8.1.2 Middle East & Africa Automotive Multi Core Cable Revenue by Country (2018-2023)
- 8.2 Middle East & Africa Automotive Multi Core Cable Sales by Type
- 8.3 Middle East & Africa Automotive Multi Core Cable Sales by Application
- 8.4 Egypt
- 8.5 South Africa
- 8.6 Israel
- 8.7 Turkey
- 8.8 GCC Countries

9 MARKET DRIVERS, CHALLENGES AND TRENDS

- 9.1 Market Drivers & Growth Opportunities
- 9.2 Market Challenges & Risks
- 9.3 Industry Trends

10 MANUFACTURING COST STRUCTURE ANALYSIS

- 10.1 Raw Material and Suppliers
- 10.2 Manufacturing Cost Structure Analysis of Automotive Multi Core Cable
- 10.3 Manufacturing Process Analysis of Automotive Multi Core Cable
- 10.4 Industry Chain Structure of Automotive Multi Core Cable

11 MARKETING, DISTRIBUTORS AND CUSTOMER

- 11.1 Sales Channel
 - 11.1.1 Direct Channels
 - 11.1.2 Indirect Channels
- 11.2 Automotive Multi Core Cable Distributors
- 11.3 Automotive Multi Core Cable Customer



12 WORLD FORECAST REVIEW FOR AUTOMOTIVE MULTI CORE CABLE BY GEOGRAPHIC REGION

- 12.1 Global Automotive Multi Core Cable Market Size Forecast by Region
 - 12.1.1 Global Automotive Multi Core Cable Forecast by Region (2024-2029)
- 12.1.2 Global Automotive Multi Core Cable Annual Revenue Forecast by Region (2024-2029)
- 12.2 Americas Forecast by Country
- 12.3 APAC Forecast by Region
- 12.4 Europe Forecast by Country
- 12.5 Middle East & Africa Forecast by Country
- 12.6 Global Automotive Multi Core Cable Forecast by Type
- 12.7 Global Automotive Multi Core Cable Forecast by Application

13 KEY PLAYERS ANALYSIS

- 13.1 Aptiv
 - 13.1.1 Aptiv Company Information
 - 13.1.2 Aptiv Automotive Multi Core Cable Product Portfolios and Specifications
- 13.1.3 Aptiv Automotive Multi Core Cable Sales, Revenue, Price and Gross Margin (2018-2023)
 - 13.1.4 Aptiv Main Business Overview
 - 13.1.5 Aptiv Latest Developments
- 13.2 Yazaki
 - 13.2.1 Yazaki Company Information
 - 13.2.2 Yazaki Automotive Multi Core Cable Product Portfolios and Specifications
- 13.2.3 Yazaki Automotive Multi Core Cable Sales, Revenue, Price and Gross Margin (2018-2023)
 - 13.2.4 Yazaki Main Business Overview
 - 13.2.5 Yazaki Latest Developments
- 13.3 Sumitomo Electric
 - 13.3.1 Sumitomo Electric Company Information
- 13.3.2 Sumitomo Electric Automotive Multi Core Cable Product Portfolios and Specifications
- 13.3.3 Sumitomo Electric Automotive Multi Core Cable Sales, Revenue, Price and Gross Margin (2018-2023)
 - 13.3.4 Sumitomo Electric Main Business Overview
 - 13.3.5 Sumitomo Electric Latest Developments
- **13.4 LEONI**



- 13.4.1 LEONI Company Information
- 13.4.2 LEONI Automotive Multi Core Cable Product Portfolios and Specifications
- 13.4.3 LEONI Automotive Multi Core Cable Sales, Revenue, Price and Gross Margin (2018-2023)
 - 13.4.4 LEONI Main Business Overview
 - 13.4.5 LEONI Latest Developments
- **13.5 ACOME**
 - 13.5.1 ACOME Company Information
 - 13.5.2 ACOME Automotive Multi Core Cable Product Portfolios and Specifications
- 13.5.3 ACOME Automotive Multi Core Cable Sales, Revenue, Price and Gross Margin (2018-2023)
 - 13.5.4 ACOME Main Business Overview
 - 13.5.5 ACOME Latest Developments
- 13.6 Saichuan Electronics
 - 13.6.1 Saichuan Electronics Company Information
- 13.6.2 Saichuan Electronics Automotive Multi Core Cable Product Portfolios and Specifications
- 13.6.3 Saichuan Electronics Automotive Multi Core Cable Sales, Revenue, Price and Gross Margin (2018-2023)
 - 13.6.4 Saichuan Electronics Main Business Overview
 - 13.6.5 Saichuan Electronics Latest Developments
- 13.7 ZMS CABLE
 - 13.7.1 ZMS CABLE Company Information
 - 13.7.2 ZMS CABLE Automotive Multi Core Cable Product Portfolios and Specifications
- 13.7.3 ZMS CABLE Automotive Multi Core Cable Sales, Revenue, Price and Gross Margin (2018-2023)
 - 13.7.4 ZMS CABLE Main Business Overview
 - 13.7.5 ZMS CABLE Latest Developments
- 13.8 CASMO CABLE
 - 13.8.1 CASMO CABLE Company Information
- 13.8.2 CASMO CABLE Automotive Multi Core Cable Product Portfolios and Specifications
- 13.8.3 CASMO CABLE Automotive Multi Core Cable Sales, Revenue, Price and Gross Margin (2018-2023)
 - 13.8.4 CASMO CABLE Main Business Overview
 - 13.8.5 CASMO CABLE Latest Developments
- 13.9 Eland Cables
 - 13.9.1 Eland Cables Company Information
 - 13.9.2 Eland Cables Automotive Multi Core Cable Product Portfolios and



Specifications

- 13.9.3 Eland Cables Automotive Multi Core Cable Sales, Revenue, Price and Gross Margin (2018-2023)
 - 13.9.4 Eland Cables Main Business Overview
 - 13.9.5 Eland Cables Latest Developments
- 13.10 Kunshan Huguang
 - 13.10.1 Kunshan Huguang Company Information
- 13.10.2 Kunshan Huguang Automotive Multi Core Cable Product Portfolios and Specifications
- 13.10.3 Kunshan Huguang Automotive Multi Core Cable Sales, Revenue, Price and Gross Margin (2018-2023)
 - 13.10.4 Kunshan Huguang Main Business Overview
 - 13.10.5 Kunshan Huguang Latest Developments
- 13.11 NBKBE
 - 13.11.1 NBKBE Company Information
- 13.11.2 NBKBE Automotive Multi Core Cable Product Portfolios and Specifications
- 13.11.3 NBKBE Automotive Multi Core Cable Sales, Revenue, Price and Gross Margin (2018-2023)
 - 13.11.4 NBKBE Main Business Overview
 - 13.11.5 NBKBE Latest Developments
- 13.12 DEREN Electronics
 - 13.12.1 DEREN Electronics Company Information
- 13.12.2 DEREN Electronics Automotive Multi Core Cable Product Portfolios and Specifications
- 13.12.3 DEREN Electronics Automotive Multi Core Cable Sales, Revenue, Price and Gross Margin (2018-2023)
 - 13.12.4 DEREN Electronics Main Business Overview
 - 13.12.5 DEREN Electronics Latest Developments
- 13.13 Yongding
 - 13.13.1 Yongding Company Information
 - 13.13.2 Yongding Automotive Multi Core Cable Product Portfolios and Specifications
- 13.13.3 Yongding Automotive Multi Core Cable Sales, Revenue, Price and Gross Margin (2018-2023)
 - 13.13.4 Yongding Main Business Overview
 - 13.13.5 Yongding Latest Developments
- 13.14 Coroflex
- 13.14.1 Coroflex Company Information
- 13.14.2 Coroflex Automotive Multi Core Cable Product Portfolios and Specifications
- 13.14.3 Coroflex Automotive Multi Core Cable Sales, Revenue, Price and Gross



Margin (2018-2023)

13.14.4 Coroflex Main Business Overview

13.14.5 Coroflex Latest Developments

13.15 EG Electronics

13.15.1 EG Electronics Company Information

13.15.2 EG Electronics Automotive Multi Core Cable Product Portfolios and

Specifications

13.15.3 EG Electronics Automotive Multi Core Cable Sales, Revenue, Price and Gross Margin (2018-2023)

13.15.4 EG Electronics Main Business Overview

13.15.5 EG Electronics Latest Developments

14 RESEARCH FINDINGS AND CONCLUSION



List Of Tables

LIST OF TABLES

- Table 1. Automotive Multi Core Cable Annual Sales CAGR by Geographic Region (2018, 2022 & 2029) & (\$ millions)
- Table 2. Automotive Multi Core Cable Annual Sales CAGR by Country/Region (2018, 2022 & 2029) & (\$ millions)
- Table 3. Major Players of TPE
- Table 4. Major Players of XLPE
- Table 5. Major Players of Others
- Table 6. Global Automotive Multi Core Cable Sales by Type (2018-2023) & (KM)
- Table 7. Global Automotive Multi Core Cable Sales Market Share by Type (2018-2023)
- Table 8. Global Automotive Multi Core Cable Revenue by Type (2018-2023) & (\$ million)
- Table 9. Global Automotive Multi Core Cable Revenue Market Share by Type (2018-2023)
- Table 10. Global Automotive Multi Core Cable Sale Price by Type (2018-2023) & (US\$/KM)
- Table 11. Global Automotive Multi Core Cable Sales by Application (2018-2023) & (KM)
- Table 12. Global Automotive Multi Core Cable Sales Market Share by Application (2018-2023)
- Table 13. Global Automotive Multi Core Cable Revenue by Application (2018-2023)
- Table 14. Global Automotive Multi Core Cable Revenue Market Share by Application (2018-2023)
- Table 15. Global Automotive Multi Core Cable Sale Price by Application (2018-2023) & (US\$/KM)
- Table 16. Global Automotive Multi Core Cable Sales by Company (2018-2023) & (KM)
- Table 17. Global Automotive Multi Core Cable Sales Market Share by Company (2018-2023)
- Table 18. Global Automotive Multi Core Cable Revenue by Company (2018-2023) (\$ Millions)
- Table 19. Global Automotive Multi Core Cable Revenue Market Share by Company (2018-2023)
- Table 20. Global Automotive Multi Core Cable Sale Price by Company (2018-2023) & (US\$/KM)
- Table 21. Key Manufacturers Automotive Multi Core Cable Producing Area Distribution and Sales Area
- Table 22. Players Automotive Multi Core Cable Products Offered



- Table 23. Automotive Multi Core Cable Concentration Ratio (CR3, CR5 and CR10) & (2018-2023)
- Table 24. New Products and Potential Entrants
- Table 25. Mergers & Acquisitions, Expansion
- Table 26. Global Automotive Multi Core Cable Sales by Geographic Region (2018-2023) & (KM)
- Table 27. Global Automotive Multi Core Cable Sales Market Share Geographic Region (2018-2023)
- Table 28. Global Automotive Multi Core Cable Revenue by Geographic Region (2018-2023) & (\$ millions)
- Table 29. Global Automotive Multi Core Cable Revenue Market Share by Geographic Region (2018-2023)
- Table 30. Global Automotive Multi Core Cable Sales by Country/Region (2018-2023) & (KM)
- Table 31. Global Automotive Multi Core Cable Sales Market Share by Country/Region (2018-2023)
- Table 32. Global Automotive Multi Core Cable Revenue by Country/Region (2018-2023) & (\$ millions)
- Table 33. Global Automotive Multi Core Cable Revenue Market Share by Country/Region (2018-2023)
- Table 34. Americas Automotive Multi Core Cable Sales by Country (2018-2023) & (KM)
- Table 35. Americas Automotive Multi Core Cable Sales Market Share by Country (2018-2023)
- Table 36. Americas Automotive Multi Core Cable Revenue by Country (2018-2023) & (\$ Millions)
- Table 37. Americas Automotive Multi Core Cable Revenue Market Share by Country (2018-2023)
- Table 38. Americas Automotive Multi Core Cable Sales by Type (2018-2023) & (KM)
- Table 39. Americas Automotive Multi Core Cable Sales by Application (2018-2023) & (KM)
- Table 40. APAC Automotive Multi Core Cable Sales by Region (2018-2023) & (KM)
- Table 41. APAC Automotive Multi Core Cable Sales Market Share by Region (2018-2023)
- Table 42. APAC Automotive Multi Core Cable Revenue by Region (2018-2023) & (\$ Millions)
- Table 43. APAC Automotive Multi Core Cable Revenue Market Share by Region (2018-2023)
- Table 44. APAC Automotive Multi Core Cable Sales by Type (2018-2023) & (KM)
- Table 45. APAC Automotive Multi Core Cable Sales by Application (2018-2023) & (KM)



Table 46. Europe Automotive Multi Core Cable Sales by Country (2018-2023) & (KM)

Table 47. Europe Automotive Multi Core Cable Sales Market Share by Country (2018-2023)

Table 48. Europe Automotive Multi Core Cable Revenue by Country (2018-2023) & (\$ Millions)

Table 49. Europe Automotive Multi Core Cable Revenue Market Share by Country (2018-2023)

Table 50. Europe Automotive Multi Core Cable Sales by Type (2018-2023) & (KM)

Table 51. Europe Automotive Multi Core Cable Sales by Application (2018-2023) & (KM)

Table 52. Middle East & Africa Automotive Multi Core Cable Sales by Country (2018-2023) & (KM)

Table 53. Middle East & Africa Automotive Multi Core Cable Sales Market Share by Country (2018-2023)

Table 54. Middle East & Africa Automotive Multi Core Cable Revenue by Country (2018-2023) & (\$ Millions)

Table 55. Middle East & Africa Automotive Multi Core Cable Revenue Market Share by Country (2018-2023)

Table 56. Middle East & Africa Automotive Multi Core Cable Sales by Type (2018-2023) & (KM)

Table 57. Middle East & Africa Automotive Multi Core Cable Sales by Application (2018-2023) & (KM)

Table 58. Key Market Drivers & Growth Opportunities of Automotive Multi Core Cable

Table 59. Key Market Challenges & Risks of Automotive Multi Core Cable

Table 60. Key Industry Trends of Automotive Multi Core Cable

Table 61. Automotive Multi Core Cable Raw Material

Table 62. Key Suppliers of Raw Materials

Table 63. Automotive Multi Core Cable Distributors List

Table 64. Automotive Multi Core Cable Customer List

Table 65. Global Automotive Multi Core Cable Sales Forecast by Region (2024-2029) & (KM)

Table 66. Global Automotive Multi Core Cable Revenue Forecast by Region (2024-2029) & (\$ millions)

Table 67. Americas Automotive Multi Core Cable Sales Forecast by Country (2024-2029) & (KM)

Table 68. Americas Automotive Multi Core Cable Revenue Forecast by Country (2024-2029) & (\$ millions)

Table 69. APAC Automotive Multi Core Cable Sales Forecast by Region (2024-2029) & (KM)



Table 70. APAC Automotive Multi Core Cable Revenue Forecast by Region (2024-2029) & (\$ millions)

Table 71. Europe Automotive Multi Core Cable Sales Forecast by Country (2024-2029) & (KM)

Table 72. Europe Automotive Multi Core Cable Revenue Forecast by Country (2024-2029) & (\$ millions)

Table 73. Middle East & Africa Automotive Multi Core Cable Sales Forecast by Country (2024-2029) & (KM)

Table 74. Middle East & Africa Automotive Multi Core Cable Revenue Forecast by Country (2024-2029) & (\$ millions)

Table 75. Global Automotive Multi Core Cable Sales Forecast by Type (2024-2029) & (KM)

Table 76. Global Automotive Multi Core Cable Revenue Forecast by Type (2024-2029) & (\$ Millions)

Table 77. Global Automotive Multi Core Cable Sales Forecast by Application (2024-2029) & (KM)

Table 78. Global Automotive Multi Core Cable Revenue Forecast by Application (2024-2029) & (\$ Millions)

Table 79. Aptiv Basic Information, Automotive Multi Core Cable Manufacturing Base, Sales Area and Its Competitors

Table 80. Aptiv Automotive Multi Core Cable Product Portfolios and Specifications

Table 81. Aptiv Automotive Multi Core Cable Sales (KM), Revenue (\$ Million), Price (US\$/KM) and Gross Margin (2018-2023)

Table 82. Aptiv Main Business

Table 83. Aptiv Latest Developments

Table 84. Yazaki Basic Information, Automotive Multi Core Cable Manufacturing Base, Sales Area and Its Competitors

Table 85. Yazaki Automotive Multi Core Cable Product Portfolios and Specifications

Table 86. Yazaki Automotive Multi Core Cable Sales (KM), Revenue (\$ Million), Price (US\$/KM) and Gross Margin (2018-2023)

Table 87. Yazaki Main Business

Table 88. Yazaki Latest Developments

Table 89. Sumitomo Electric Basic Information, Automotive Multi Core Cable Manufacturing Base, Sales Area and Its Competitors

Table 90. Sumitomo Electric Automotive Multi Core Cable Product Portfolios and Specifications

Table 91. Sumitomo Electric Automotive Multi Core Cable Sales (KM), Revenue (\$ Million), Price (US\$/KM) and Gross Margin (2018-2023)

Table 92. Sumitomo Electric Main Business



Table 93. Sumitomo Electric Latest Developments

Table 94. LEONI Basic Information, Automotive Multi Core Cable Manufacturing Base, Sales Area and Its Competitors

Table 95. LEONI Automotive Multi Core Cable Product Portfolios and Specifications

Table 96. LEONI Automotive Multi Core Cable Sales (KM), Revenue (\$ Million), Price (US\$/KM) and Gross Margin (2018-2023)

Table 97. LEONI Main Business

Table 98. LEONI Latest Developments

Table 99. ACOME Basic Information, Automotive Multi Core Cable Manufacturing Base, Sales Area and Its Competitors

Table 100. ACOME Automotive Multi Core Cable Product Portfolios and Specifications

Table 101. ACOME Automotive Multi Core Cable Sales (KM), Revenue (\$ Million), Price (US\$/KM) and Gross Margin (2018-2023)

Table 102. ACOME Main Business

Table 103. ACOME Latest Developments

Table 104. Saichuan Electronics Basic Information, Automotive Multi Core Cable Manufacturing Base, Sales Area and Its Competitors

Table 105. Saichuan Electronics Automotive Multi Core Cable Product Portfolios and Specifications

Table 106. Saichuan Electronics Automotive Multi Core Cable Sales (KM), Revenue (\$ Million), Price (US\$/KM) and Gross Margin (2018-2023)

Table 107. Saichuan Electronics Main Business

Table 108. Saichuan Electronics Latest Developments

Table 109. ZMS CABLE Basic Information, Automotive Multi Core Cable Manufacturing Base, Sales Area and Its Competitors

Table 110. ZMS CABLE Automotive Multi Core Cable Product Portfolios and Specifications

Table 111. ZMS CABLE Automotive Multi Core Cable Sales (KM), Revenue (\$ Million), Price (US\$/KM) and Gross Margin (2018-2023)

Table 112. ZMS CABLE Main Business

Table 113. ZMS CABLE Latest Developments

Table 114. CASMO CABLE Basic Information, Automotive Multi Core Cable

Manufacturing Base, Sales Area and Its Competitors

Table 115. CASMO CABLE Automotive Multi Core Cable Product Portfolios and Specifications

Table 116. CASMO CABLE Automotive Multi Core Cable Sales (KM), Revenue (\$ Million), Price (US\$/KM) and Gross Margin (2018-2023)

Table 117. CASMO CABLE Main Business

Table 118. CASMO CABLE Latest Developments



Table 119. Eland Cables Basic Information, Automotive Multi Core Cable Manufacturing Base, Sales Area and Its Competitors

Table 120. Eland Cables Automotive Multi Core Cable Product Portfolios and Specifications

Table 121. Eland Cables Automotive Multi Core Cable Sales (KM), Revenue (\$ Million), Price (US\$/KM) and Gross Margin (2018-2023)

Table 122. Eland Cables Main Business

Table 123. Eland Cables Latest Developments

Table 124. Kunshan Huguang Basic Information, Automotive Multi Core Cable

Manufacturing Base, Sales Area and Its Competitors

Table 125. Kunshan Huguang Automotive Multi Core Cable Product Portfolios and Specifications

Table 126. Kunshan Huguang Automotive Multi Core Cable Sales (KM), Revenue (\$ Million), Price (US\$/KM) and Gross Margin (2018-2023)

Table 127. Kunshan Huguang Main Business

Table 128. Kunshan Huguang Latest Developments

Table 129. NBKBE Basic Information, Automotive Multi Core Cable Manufacturing Base, Sales Area and Its Competitors

Table 130. NBKBE Automotive Multi Core Cable Product Portfolios and Specifications

Table 131. NBKBE Automotive Multi Core Cable Sales (KM), Revenue (\$ Million), Price (US\$/KM) and Gross Margin (2018-2023)

Table 132. NBKBE Main Business

Table 133. NBKBE Latest Developments

Table 134. DEREN Electronics Basic Information, Automotive Multi Core Cable Manufacturing Base, Sales Area and Its Competitors

Table 135. DEREN Electronics Automotive Multi Core Cable Product Portfolios and Specifications

Table 136. DEREN Electronics Automotive Multi Core Cable Sales (KM), Revenue (\$ Million), Price (US\$/KM) and Gross Margin (2018-2023)

Table 137. DEREN Electronics Main Business

Table 138. DEREN Electronics Latest Developments

Table 139. Yongding Basic Information, Automotive Multi Core Cable Manufacturing

Base, Sales Area and Its Competitors

Table 140. Yongding Automotive Multi Core Cable Product Portfolios and Specifications

Table 141. Yongding Automotive Multi Core Cable Sales (KM), Revenue (\$ Million),

Price (US\$/KM) and Gross Margin (2018-2023)

Table 142. Yongding Main Business

Table 143. Yongding Latest Developments

Table 144. Coroflex Basic Information, Automotive Multi Core Cable Manufacturing



Base, Sales Area and Its Competitors

Table 145. Coroflex Automotive Multi Core Cable Product Portfolios and Specifications

Table 146. Coroflex Automotive Multi Core Cable Sales (KM), Revenue (\$ Million), Price

(US\$/KM) and Gross Margin (2018-2023)

Table 147. Coroflex Main Business

Table 148. Coroflex Latest Developments

Table 149. EG Electronics Basic Information, Automotive Multi Core Cable

Manufacturing Base, Sales Area and Its Competitors

Table 150. EG Electronics Automotive Multi Core Cable Product Portfolios and

Specifications

Table 151. EG Electronics Automotive Multi Core Cable Sales (KM), Revenue (\$

Million), Price (US\$/KM) and Gross Margin (2018-2023)

Table 152. EG Electronics Main Business

Table 153. EG Electronics Latest Developments



List Of Figures

LIST OF FIGURES

- Figure 1. Picture of Automotive Multi Core Cable
- Figure 2. Automotive Multi Core Cable Report Years Considered
- Figure 3. Research Objectives
- Figure 4. Research Methodology
- Figure 5. Research Process and Data Source
- Figure 6. Global Automotive Multi Core Cable Sales Growth Rate 2018-2029 (KM)
- Figure 7. Global Automotive Multi Core Cable Revenue Growth Rate 2018-2029 (\$ Millions)
- Figure 8. Automotive Multi Core Cable Sales by Region (2018, 2022 & 2029) & (\$ Millions)
- Figure 9. Product Picture of TPE
- Figure 10. Product Picture of XLPE
- Figure 11. Product Picture of Others
- Figure 12. Global Automotive Multi Core Cable Sales Market Share by Type in 2022
- Figure 13. Global Automotive Multi Core Cable Revenue Market Share by Type (2018-2023)
- Figure 14. Automotive Multi Core Cable Consumed in Fuel Vehicle
- Figure 15. Global Automotive Multi Core Cable Market: Fuel Vehicle (2018-2023) & (KM)
- Figure 16. Automotive Multi Core Cable Consumed in Electric Vehicle
- Figure 17. Global Automotive Multi Core Cable Market: Electric Vehicle (2018-2023) & (KM)
- Figure 18. Global Automotive Multi Core Cable Sales Market Share by Application (2022)
- Figure 19. Global Automotive Multi Core Cable Revenue Market Share by Application in 2022
- Figure 20. Automotive Multi Core Cable Sales Market by Company in 2022 (KM)
- Figure 21. Global Automotive Multi Core Cable Sales Market Share by Company in 2022
- Figure 22. Automotive Multi Core Cable Revenue Market by Company in 2022 (\$ Million)
- Figure 23. Global Automotive Multi Core Cable Revenue Market Share by Company in 2022
- Figure 24. Global Automotive Multi Core Cable Sales Market Share by Geographic Region (2018-2023)



- Figure 25. Global Automotive Multi Core Cable Revenue Market Share by Geographic Region in 2022
- Figure 26. Americas Automotive Multi Core Cable Sales 2018-2023 (KM)
- Figure 27. Americas Automotive Multi Core Cable Revenue 2018-2023 (\$ Millions)
- Figure 28. APAC Automotive Multi Core Cable Sales 2018-2023 (KM)
- Figure 29. APAC Automotive Multi Core Cable Revenue 2018-2023 (\$ Millions)
- Figure 30. Europe Automotive Multi Core Cable Sales 2018-2023 (KM)
- Figure 31. Europe Automotive Multi Core Cable Revenue 2018-2023 (\$ Millions)
- Figure 32. Middle East & Africa Automotive Multi Core Cable Sales 2018-2023 (KM)
- Figure 33. Middle East & Africa Automotive Multi Core Cable Revenue 2018-2023 (\$ Millions)
- Figure 34. Americas Automotive Multi Core Cable Sales Market Share by Country in 2022
- Figure 35. Americas Automotive Multi Core Cable Revenue Market Share by Country in 2022
- Figure 36. Americas Automotive Multi Core Cable Sales Market Share by Type (2018-2023)
- Figure 37. Americas Automotive Multi Core Cable Sales Market Share by Application (2018-2023)
- Figure 38. United States Automotive Multi Core Cable Revenue Growth 2018-2023 (\$ Millions)
- Figure 39. Canada Automotive Multi Core Cable Revenue Growth 2018-2023 (\$ Millions)
- Figure 40. Mexico Automotive Multi Core Cable Revenue Growth 2018-2023 (\$ Millions)
- Figure 41. Brazil Automotive Multi Core Cable Revenue Growth 2018-2023 (\$ Millions)
- Figure 42. APAC Automotive Multi Core Cable Sales Market Share by Region in 2022
- Figure 43. APAC Automotive Multi Core Cable Revenue Market Share by Regions in 2022
- Figure 44. APAC Automotive Multi Core Cable Sales Market Share by Type (2018-2023)
- Figure 45. APAC Automotive Multi Core Cable Sales Market Share by Application (2018-2023)
- Figure 46. China Automotive Multi Core Cable Revenue Growth 2018-2023 (\$ Millions)
- Figure 47. Japan Automotive Multi Core Cable Revenue Growth 2018-2023 (\$ Millions)
- Figure 48. South Korea Automotive Multi Core Cable Revenue Growth 2018-2023 (\$ Millions)
- Figure 49. Southeast Asia Automotive Multi Core Cable Revenue Growth 2018-2023 (\$ Millions)
- Figure 50. India Automotive Multi Core Cable Revenue Growth 2018-2023 (\$ Millions)



- Figure 51. Australia Automotive Multi Core Cable Revenue Growth 2018-2023 (\$ Millions)
- Figure 52. China Taiwan Automotive Multi Core Cable Revenue Growth 2018-2023 (\$ Millions)
- Figure 53. Europe Automotive Multi Core Cable Sales Market Share by Country in 2022
- Figure 54. Europe Automotive Multi Core Cable Revenue Market Share by Country in 2022
- Figure 55. Europe Automotive Multi Core Cable Sales Market Share by Type (2018-2023)
- Figure 56. Europe Automotive Multi Core Cable Sales Market Share by Application (2018-2023)
- Figure 57. Germany Automotive Multi Core Cable Revenue Growth 2018-2023 (\$ Millions)
- Figure 58. France Automotive Multi Core Cable Revenue Growth 2018-2023 (\$ Millions)
- Figure 59. UK Automotive Multi Core Cable Revenue Growth 2018-2023 (\$ Millions)
- Figure 60. Italy Automotive Multi Core Cable Revenue Growth 2018-2023 (\$ Millions)
- Figure 61. Russia Automotive Multi Core Cable Revenue Growth 2018-2023 (\$ Millions)
- Figure 62. Middle East & Africa Automotive Multi Core Cable Sales Market Share by Country in 2022
- Figure 63. Middle East & Africa Automotive Multi Core Cable Revenue Market Share by Country in 2022
- Figure 64. Middle East & Africa Automotive Multi Core Cable Sales Market Share by Type (2018-2023)
- Figure 65. Middle East & Africa Automotive Multi Core Cable Sales Market Share by Application (2018-2023)
- Figure 66. Egypt Automotive Multi Core Cable Revenue Growth 2018-2023 (\$ Millions)
- Figure 67. South Africa Automotive Multi Core Cable Revenue Growth 2018-2023 (\$ Millions)
- Figure 68. Israel Automotive Multi Core Cable Revenue Growth 2018-2023 (\$ Millions)
- Figure 69. Turkey Automotive Multi Core Cable Revenue Growth 2018-2023 (\$ Millions)
- Figure 70. GCC Country Automotive Multi Core Cable Revenue Growth 2018-2023 (\$ Millions)
- Figure 71. Manufacturing Cost Structure Analysis of Automotive Multi Core Cable in 2022
- Figure 72. Manufacturing Process Analysis of Automotive Multi Core Cable
- Figure 73. Industry Chain Structure of Automotive Multi Core Cable
- Figure 74. Channels of Distribution
- Figure 75. Global Automotive Multi Core Cable Sales Market Forecast by Region (2024-2029)



Figure 76. Global Automotive Multi Core Cable Revenue Market Share Forecast by Region (2024-2029)

Figure 77. Global Automotive Multi Core Cable Sales Market Share Forecast by Type (2024-2029)

Figure 78. Global Automotive Multi Core Cable Revenue Market Share Forecast by Type (2024-2029)

Figure 79. Global Automotive Multi Core Cable Sales Market Share Forecast by Application (2024-2029)

Figure 80. Global Automotive Multi Core Cable Revenue Market Share Forecast by Application (2024-2029)



I would like to order

Product name: Global Automotive Multi Core Cable Market Growth 2023-2029

Product link: https://marketpublishers.com/r/G42843B39BC1EN.html

Price: US\$ 3,660.00 (Single User License / Electronic Delivery)

If you want to order Corporate License or Hard Copy, please, contact our Customer

Service:

info@marketpublishers.com

Payment

To pay by Credit Card (Visa, MasterCard, American Express, PayPal), please, click button on product page https://marketpublishers.com/r/G42843B39BC1EN.html

To pay by Wire Transfer, please, fill in your contact details in the form below:

First name:	
Last name:	
Email:	
Company:	
Address:	
City:	
Zip code:	
Country:	
Tel:	
Fax:	
Your message:	
	**All fields are required
	Custumer signature

Please, note that by ordering from marketpublishers.com you are agreeing to our Terms & Conditions at https://marketpublishers.com/docs/terms.html

To place an order via fax simply print this form, fill in the information below and fax the completed form to +44 20 7900 3970