

Global Automotive Dealer Management System Market Growth (Status and Outlook) 2018-2023

https://marketpublishers.com/r/G66FA6554E8EN.html

Date: December 2018

Pages: 117

Price: US\$ 3,660.00 (Single User License)

ID: G66FA6554E8EN

Abstracts

The report requires updating with new data and is sent in 48 hours after order is placed.

Automotive Dealer Management System is a bundled management information system created specifically for automotive industry car dealerships or large equipment manufacturers, such as Caterpillar Inc dealerships.

The private category held the larger share in the automotive dealer management system market during the historical period.

According to this study, over the next five years the Automotive Dealer Management System market will register a xx% CAGR in terms of revenue, the global market size will reach US\$ xx million by 2023, from US\$ xx million in 2017. In particular, this report presents the global revenue market share of key companies in Automotive Dealer Management System business, shared in Chapter 3.

This report presents a comprehensive overview, market shares and growth opportunities of Automotive Dealer Management System market by product type, application, key companies and key regions.

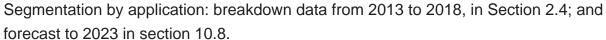
This study considers the Automotive Dealer Management System value generated from the sales of the following segments:

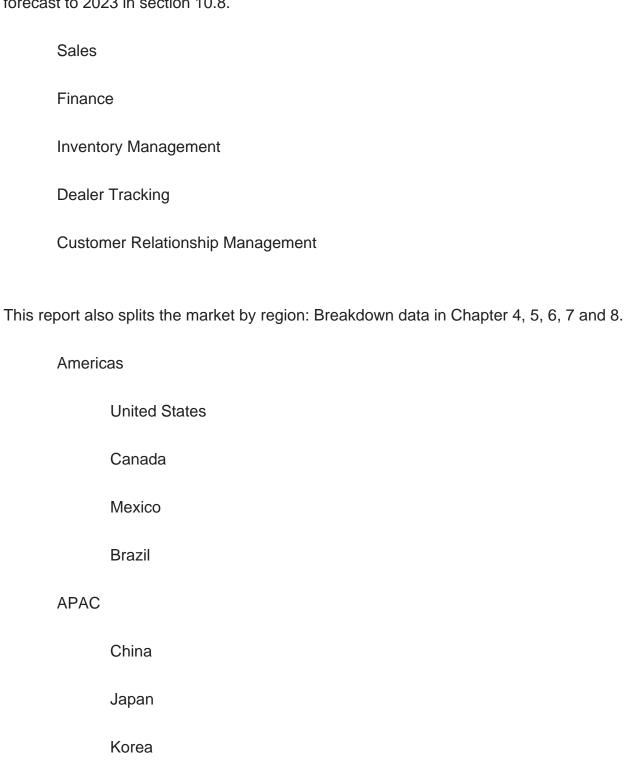
Segmentation by product type: breakdown data from 2013 to 2018, in Section 2.3; and forecast to 2023 in section 10.7.

On-Site



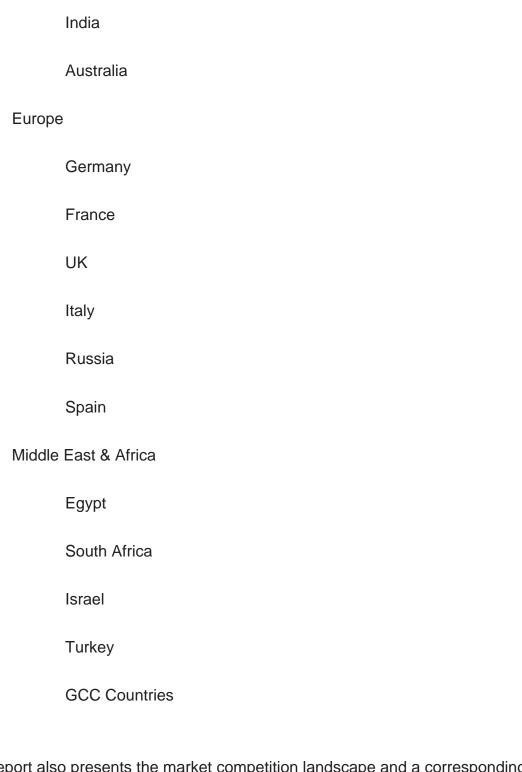
Cloud





Southeast Asia





The report also presents the market competition landscape and a corresponding detailed analysis of the major vendor/manufacturers in the market. The key manufacturers covered in this report: Breakdown data in in Chapter 3.

CDK Global

Reynolds and Reynolds



Dealertrack

Dominion Enterprises

IBM

In addition, this report discusses the key drivers influencing market growth, opportunities, the challenges and the risks faced by key players and the market as a whole. It also analyzes key emerging trends and their impact on present and future development.

RESEARCH OBJECTIVES

To study and analyze the global Automotive Dealer Management System market size by key regions/countries, product type and application, history data from 2013 to 2017, and forecast to 2023.

To understand the structure of Automotive Dealer Management System market by identifying its various subsegments.

Focuses on the key global Automotive Dealer Management System players, to define, describe and analyze the value, market share, market competition landscape, SWOT analysis and development plans in next few years.

To analyze the Automotive Dealer Management System with respect to individual growth trends, future prospects, and their contribution to the total market.

To share detailed information about the key factors influencing the growth of the market (growth potential, opportunities, drivers, industry-specific challenges and risks).

To project the size of Automotive Dealer Management System submarkets, with respect to key regions (along with their respective key countries).

To analyze competitive developments such as expansions, agreements, new product launches and acquisitions in the market.



To strategically profile the key players and comprehensively analyze their growth strategies.



Contents

2018-2023 GLOBAL AUTOMOTIVE DEALER MANAGEMENT SYSTEM MARKET REPORT (STATUS AND OUTLOOK)

1 SCOPE OF THE REPORT

- 1.1 Market Introduction
- 1.2 Research Objectives
- 1.3 Years Considered
- 1.4 Market Research Methodology
- 1.5 Economic Indicators
- 1.6 Currency Considered

2 EXECUTIVE SUMMARY

- 2.1 World Market Overview
 - 2.1.1 Global Automotive Dealer Management System Market Size 2013-2023
 - 2.1.2 Automotive Dealer Management System Market Size CAGR by Region
- 2.2 Automotive Dealer Management System Segment by Type
 - 2.2.1 On-Site
 - 2.2.2 Cloud
- 2.3 Automotive Dealer Management System Market Size by Type
- 2.3.1 Global Automotive Dealer Management System Market Size Market Share by Type (2013-2018)
- 2.3.2 Global Automotive Dealer Management System Market Size Growth Rate by Type (2013-2018)
- 2.4 Automotive Dealer Management System Segment by Application
 - 2.4.1 Sales
 - 2.4.2 Finance
 - 2.4.3 Inventory Management
 - 2.4.4 Dealer Tracking
 - 2.4.5 Customer Relationship Management
- 2.5 Automotive Dealer Management System Market Size by Application
- 2.5.1 Global Automotive Dealer Management System Market Size Market Share by Application (2013-2018)
- 2.5.2 Global Automotive Dealer Management System Market Size Growth Rate by Application (2013-2018)



3 GLOBAL AUTOMOTIVE DEALER MANAGEMENT SYSTEM BY PLAYERS

- 3.1 Global Automotive Dealer Management System Market Size Market Share by Players
- 3.1.1 Global Automotive Dealer Management System Market Size by Players (2016-2018)
- 3.1.2 Global Automotive Dealer Management System Market Size Market Share by Players (2016-2018)
- 3.2 Global Automotive Dealer Management System Key Players Head office and Products Offered
- 3.3 Market Concentration Rate Analysis
 - 3.3.1 Competition Landscape Analysis
 - 3.3.2 Concentration Ratio (CR3, CR5 and CR10) (2016-2018)
- 3.4 New Products and Potential Entrants
- 3.5 Mergers & Acquisitions, Expansion

4 AUTOMOTIVE DEALER MANAGEMENT SYSTEM BY REGIONS

- 4.1 Automotive Dealer Management System Market Size by Regions
- 4.2 Americas Automotive Dealer Management System Market Size Growth
- 4.3 APAC Automotive Dealer Management System Market Size Growth
- 4.4 Europe Automotive Dealer Management System Market Size Growth
- 4.5 Middle East & Africa Automotive Dealer Management System Market Size Growth

5 AMERICAS

- 5.1 Americas Automotive Dealer Management System Market Size by Countries
- 5.2 Americas Automotive Dealer Management System Market Size by Type
- 5.3 Americas Automotive Dealer Management System Market Size by Application
- 5.4 United States
- 5.5 Canada
- 5.6 Mexico
- 5.7 Key Economic Indicators of Few Americas Countries

6 APAC

- 6.1 APAC Automotive Dealer Management System Market Size by Countries
- 6.2 APAC Automotive Dealer Management System Market Size by Type
- 6.3 APAC Automotive Dealer Management System Market Size by Application



- 6.4 China
- 6.5 Japan
- 6.6 Korea
- 6.7 Southeast Asia
- 6.8 India
- 6.9 Australia
- 6.10 Key Economic Indicators of Few APAC Countries

7 EUROPE

- 7.1 Europe Automotive Dealer Management System by Countries
- 7.2 Europe Automotive Dealer Management System Market Size by Type
- 7.3 Europe Automotive Dealer Management System Market Size by Application
- 7.4 Germany
- 7.5 France
- 7.6 UK
- 7.7 Italy
- 7.8 Russia
- 7.9 Spain
- 7.10 Key Economic Indicators of Few Europe Countries

8 MIDDLE EAST & AFRICA

- 8.1 Middle East & Africa Automotive Dealer Management System by Countries
- 8.2 Middle East & Africa Automotive Dealer Management System Market Size by Type
- 8.3 Middle East & Africa Automotive Dealer Management System Market Size by Application
- 8.4 Egypt
- 8.5 South Africa
- 8.6 Israel
- 8.7 Turkey
- 8.8 GCC Countries

9 MARKET DRIVERS, CHALLENGES AND TRENDS

- 9.1 Market Drivers and Impact
 - 9.1.1 Growing Demand from Key Regions
- 9.1.2 Growing Demand from Key Applications and Potential Industries
- 9.2 Market Challenges and Impact



9.3 Market Trends

10 GLOBAL AUTOMOTIVE DEALER MANAGEMENT SYSTEM MARKET FORECAST

- 10.1 Global Automotive Dealer Management System Market Size Forecast (2018-2023)
- 10.2 Global Automotive Dealer Management System Forecast by Regions
- 10.2.1 Global Automotive Dealer Management System Forecast by Regions (2018-2023)
 - 10.2.2 Americas Market Forecast
 - 10.2.3 APAC Market Forecast
 - 10.2.4 Europe Market Forecast
- 10.2.5 Middle East & Africa Market Forecast
- 10.3 Americas Forecast by Countries
 - 10.3.1 United States Market Forecast
 - 10.3.2 Canada Market Forecast
 - 10.3.3 Mexico Market Forecast
 - 10.3.4 Brazil Market Forecast
- 10.4 APAC Forecast by Countries
 - 10.4.1 China Market Forecast
 - 10.4.2 Japan Market Forecast
 - 10.4.3 Korea Market Forecast
 - 10.4.4 Southeast Asia Market Forecast
 - 10.4.5 India Market Forecast
- 10.4.6 Australia Market Forecast
- 10.5 Europe Forecast by Countries
 - 10.5.1 Germany Market Forecast
 - 10.5.2 France Market Forecast
 - 10.5.3 UK Market Forecast
 - 10.5.4 Italy Market Forecast
 - 10.5.5 Russia Market Forecast
 - 10.5.6 Spain Market Forecast
- 10.6 Middle East & Africa Forecast by Countries
 - 10.6.1 Egypt Market Forecast
 - 10.6.2 South Africa Market Forecast
 - 10.6.3 Israel Market Forecast
 - 10.6.4 Turkey Market Forecast
 - 10.6.5 GCC Countries Market Forecast
- 10.7 Global Automotive Dealer Management System Forecast by Type



10.8 Global Automotive Dealer Management System Forecast by Application

11 KEY PLAYERS ANALYSIS

- 11.1 CDK Global
 - 11.1.1 Company Details
 - 11.1.2 Automotive Dealer Management System Product Offered
- 11.1.3 CDK Global Automotive Dealer Management System Revenue, Gross Margin and Market Share (2016-2018)
 - 11.1.4 Main Business Overview
 - 11.1.5 CDK Global News
- 11.2 Reynolds and Reynolds
 - 11.2.1 Company Details
 - 11.2.2 Automotive Dealer Management System Product Offered
 - 11.2.3 Reynolds and Reynolds Automotive Dealer Management System Revenue,

Gross Margin and Market Share (2016-2018)

- 11.2.4 Main Business Overview
- 11.2.5 Reynolds and Reynolds News
- 11.3 Dealertrack
 - 11.3.1 Company Details
 - 11.3.2 Automotive Dealer Management System Product Offered
- 11.3.3 Dealertrack Automotive Dealer Management System Revenue, Gross Margin and Market Share (2016-2018)
 - 11.3.4 Main Business Overview
 - 11.3.5 Dealertrack News
- 11.4 Dominion Enterprises
 - 11.4.1 Company Details
- 11.4.2 Automotive Dealer Management System Product Offered
- 11.4.3 Dominion Enterprises Automotive Dealer Management System Revenue, Gross Margin and Market Share (2016-2018)
 - 11.4.4 Main Business Overview
 - 11.4.5 Dominion Enterprises News
- 11.5 IBM
 - 11.5.1 Company Details
 - 11.5.2 Automotive Dealer Management System Product Offered
- 11.5.3 IBM Automotive Dealer Management System Revenue, Gross Margin and Market Share (2016-2018)
 - 11.5.4 Main Business Overview
 - 11.5.5 IBM News



12 RESEARCH FINDINGS AND CONCLUSION



List Of Tables

LIST OF TABLES AND FIGURES

Table Product Specifications of Automotive Dealer Management System

Figure Automotive Dealer Management System Report Years Considered

Figure Market Research Methodology

Figure Global Automotive Dealer Management System Market Size Growth Rate 2013-2023 (\$ Millions)

Table Automotive Dealer Management System Market Size CAGR by Region 2013-2023 (\$ Millions)

Table Major Players of On-Site

Table Major Players of Cloud

Table Market Size by Type (2013-2018) (\$ Millions)

Table Global Automotive Dealer Management System Market Size Market Share by Type (2013-2018)

Figure Global Automotive Dealer Management System Market Size Market Share by Type (2013-2018)

Figure Global On-Site Market Size Growth Rate

Figure Global Cloud Market Size Growth Rate

Figure Automotive Dealer Management System Consumed in Sales

Figure Global Automotive Dealer Management System Market: Sales (2013-2018) (\$ Millions)

Figure Global Sales YoY Growth (\$ Millions)

Figure Automotive Dealer Management System Consumed in Finance

Figure Global Automotive Dealer Management System Market: Finance (2013-2018) (\$ Millions)

Figure Global Finance YoY Growth (\$ Millions)

Figure Automotive Dealer Management System Consumed in Inventory Management Figure Global Automotive Dealer Management System Market: Inventory Management (2013-2018) (\$ Millions)

Figure Global Inventory Management YoY Growth (\$ Millions)

Figure Automotive Dealer Management System Consumed in Dealer Tracking

Figure Global Automotive Dealer Management System Market: Dealer Tracking (2013-2018) (\$ Millions)

Figure Global Dealer Tracking YoY Growth (\$ Millions)

Figure Automotive Dealer Management System Consumed in Customer Relationship Management

Figure Global Automotive Dealer Management System Market: Customer Relationship



Management (2013-2018) (\$ Millions)

Figure Global Customer Relationship Management YoY Growth (\$ Millions)

Table Global Automotive Dealer Management System Market Size by Application (2013-2018) (\$ Millions)

Table Global Automotive Dealer Management System Market Size Market Share by Application (2013-2018)

Figure Global Automotive Dealer Management System Market Size Market Share by Application (2013-2018)

Figure Global Automotive Dealer Management System Market Size in Sales Growth Rate

Figure Global Automotive Dealer Management System Market Size in Finance Growth Rate

Figure Global Automotive Dealer Management System Market Size in Inventory Management Growth Rate

Figure Global Automotive Dealer Management System Market Size in Dealer Tracking Growth Rate

Figure Global Automotive Dealer Management System Market Size in Customer Relationship Management Growth Rate

Table Global Automotive Dealer Management System Revenue by Players (2016-2018) (\$ Millions)

Table Global Automotive Dealer Management System Revenue Market Share by Players (2016-2018)

Figure Global Automotive Dealer Management System Revenue Market Share by Players in 2017

Table Global Automotive Dealer Management System Key Players Head office and Products Offered

Table Automotive Dealer Management System Concentration Ratio (CR3, CR5 and CR10) (2016-2018)

Table Global Automotive Dealer Management System Market Size by Regions 2013-2018 (\$ Millions)

Table Global Automotive Dealer Management System Market Size Market Share by Regions 2013-2018

Figure Global Automotive Dealer Management System Market Size Market Share by Regions 2013-2018

Figure Americas Automotive Dealer Management System Market Size 2013-2018 (\$ Millions)

Figure APAC Automotive Dealer Management System Market Size 2013-2018 (\$ Millions)

Figure Europe Automotive Dealer Management System Market Size 2013-2018 (\$



Millions)

Figure Middle East & Africa Automotive Dealer Management System Market Size 2013-2018 (\$ Millions)

Table Americas Automotive Dealer Management System Market Size by Countries (2013-2018) (\$ Millions)

Table Americas Automotive Dealer Management System Market Size Market Share by Countries (2013-2018)

Figure Americas Automotive Dealer Management System Market Size Market Share by Countries in 2017

Table Americas Automotive Dealer Management System Market Size by Type (2013-2018) (\$ Millions)

Table Americas Automotive Dealer Management System Market Size Market Share by Type (2013-2018)

Figure Americas Automotive Dealer Management System Market Size Market Share by Type in 2017

Table Americas Automotive Dealer Management System Market Size by Application (2013-2018) (\$ Millions)

Table Americas Automotive Dealer Management System Market Size Market Share by Application (2013-2018)

Figure Americas Automotive Dealer Management System Market Size Market Share by Application in 2017

Figure United States Automotive Dealer Management System Market Size Growth 2013-2018 (\$ Millions)

Figure Canada Automotive Dealer Management System Market Size Growth 2013-2018 (\$ Millions)

Figure Mexico Automotive Dealer Management System Market Size Growth 2013-2018 (\$ Millions)

Table APAC Automotive Dealer Management System Market Size by Countries (2013-2018) (\$ Millions)

Table APAC Automotive Dealer Management System Market Size Market Share by Countries (2013-2018)

Figure APAC Automotive Dealer Management System Market Size Market Share by Countries in 2017

Table APAC Automotive Dealer Management System Market Size by Type (2013-2018) (\$ Millions)

Table APAC Automotive Dealer Management System Market Size Market Share by Type (2013-2018)

Figure APAC Automotive Dealer Management System Market Size Market Share by Type in 2017



Table APAC Automotive Dealer Management System Market Size by Application (2013-2018) (\$ Millions)

Table APAC Automotive Dealer Management System Market Size Market Share by Application (2013-2018)

Figure APAC Automotive Dealer Management System Market Size Market Share by Application in 2017

Figure China Automotive Dealer Management System Market Size Growth 2013-2018 (\$ Millions)

Figure Japan Automotive Dealer Management System Market Size Growth 2013-2018 (\$ Millions)

Figure Korea Automotive Dealer Management System Market Size Growth 2013-2018 (\$ Millions)

Figure Southeast Asia Automotive Dealer Management System Market Size Growth 2013-2018 (\$ Millions)

Figure India Automotive Dealer Management System Market Size Growth 2013-2018 (\$ Millions)

Figure Australia Automotive Dealer Management System Market Size Growth 2013-2018 (\$ Millions)

Table Europe Automotive Dealer Management System Market Size by Countries (2013-2018) (\$ Millions)

Table Europe Automotive Dealer Management System Market Size Market Share by Countries (2013-2018)

Figure Europe Automotive Dealer Management System Market Size Market Share by Countries in 2017

Table Europe Automotive Dealer Management System Market Size by Type (2013-2018) (\$ Millions)

Table Europe Automotive Dealer Management System Market Size Market Share by Type (2013-2018)

Figure Europe Automotive Dealer Management System Market Size Market Share by Type in 2017

Table Europe Automotive Dealer Management System Market Size by Application (2013-2018) (\$ Millions)

Table Europe Automotive Dealer Management System Market Size Market Share by Application (2013-2018)

Figure Europe Automotive Dealer Management System Market Size Market Share by Application in 2017

Figure Germany Automotive Dealer Management System Market Size Growth 2013-2018 (\$ Millions)

Figure France Automotive Dealer Management System Market Size Growth 2013-2018



(\$ Millions)

Figure UK Automotive Dealer Management System Market Size Growth 2013-2018 (\$ Millions)

Figure Italy Automotive Dealer Management System Market Size Growth 2013-2018 (\$ Millions)

Figure Russia Automotive Dealer Management System Market Size Growth 2013-2018 (\$ Millions)

Figure Spain Automotive Dealer Management System Market Size Growth 2013-2018 (\$ Millions)

Table Middle East & Africa Automotive Dealer Management System Market Size by Countries (2013-2018) (\$ Millions)

Table Middle East & Africa Automotive Dealer Management System Market Size Market Share by Countries (2013-2018)

Figure Middle East & Africa Automotive Dealer Management System Market Size Market Share by Countries in 2017

Table Middle East & Africa Automotive Dealer Management System Market Size by Type (2013-2018) (\$ Millions)

Table Middle East & Africa Automotive Dealer Management System Market Size Market Share by Type (2013-2018)

Figure Middle East & Africa Automotive Dealer Management System Market Size Market Share by Type in 2017

Table Middle East & Africa Automotive Dealer Management System Market Size by Application (2013-2018) (\$ Millions)

Table Middle East & Africa Automotive Dealer Management System Market Size Market Share by Application (2013-2018)

Figure Middle East & Africa Automotive Dealer Management System Market Size Market Share by Application in 2017

Figure Egypt Automotive Dealer Management System Market Size Growth 2013-2018 (\$ Millions)

Figure South Africa Automotive Dealer Management System Market Size Growth 2013-2018 (\$ Millions)

Figure Israel Automotive Dealer Management System Market Size Growth 2013-2018 (\$ Millions)

Figure Turkey Automotive Dealer Management System Market Size Growth 2013-2018 (\$ Millions)

Figure GCC Countries Automotive Dealer Management System Market Size Growth 2013-2018 (\$ Millions)

Figure Global Automotive Dealer Management System arket Size Forecast (2018-2023) (\$ Millions)



Table Global Automotive Dealer Management System Market Size Forecast by Regions (2018-2023) (\$ Millions)

Table Global Automotive Dealer Management System Market Size Market Share Forecast by Regions

Figure Americas Automotive Dealer Management System Market Size 2018-2023 (\$ Millions)

Figure APAC Automotive Dealer Management System Market Size 2018-2023 (\$ Millions)

Figure Europe Automotive Dealer Management System Market Size 2018-2023 (\$ Millions)

Figure Middle East & Africa Automotive Dealer Management System Market Size 2018-2023 (\$ Millions)

Figure United States Automotive Dealer Management System Market Size 2018-2023 (\$ Millions)

Figure Canada Automotive Dealer Management System Market Size 2018-2023 (\$ Millions)

Figure Mexico Automotive Dealer Management System Market Size 2018-2023 (\$ Millions)

Figure Brazil Automotive Dealer Management System Market Size 2018-2023 (\$ Millions)

Figure China Automotive Dealer Management System Market Size 2018-2023 (\$ Millions)

Figure Japan Automotive Dealer Management System Market Size 2018-2023 (\$ Millions)

Figure Korea Automotive Dealer Management System Market Size 2018-2023 (\$ Millions)

Figure Southeast Asia Automotive Dealer Management System Market Size 2018-2023 (\$ Millions)

Figure India Automotive Dealer Management System Market Size 2018-2023 (\$ Millions)

Figure Australia Automotive Dealer Management System Market Size 2018-2023 (\$ Millions)

Figure Germany Automotive Dealer Management System Market Size 2018-2023 (\$ Millions)

Figure France Automotive Dealer Management System Market Size 2018-2023 (\$ Millions)

Figure UK Automotive Dealer Management System Market Size 2018-2023 (\$ Millions)
Figure Italy Automotive Dealer Management System Market Size 2018-2023 (\$ Millions)
Figure Russia Automotive Dealer Management System Market Size 2018-2023 (\$



Millions)

Figure Spain Automotive Dealer Management System Market Size 2018-2023 (\$ Millions)

Figure Egypt Automotive Dealer Management System Market Size 2018-2023 (\$ Millions)

Figure South Africa Automotive Dealer Management System Market Size 2018-2023 (\$ Millions)

Figure Israel Automotive Dealer Management System Market Size 2018-2023 (\$ Millions)

Figure Turkey Automotive Dealer Management System Market Size 2018-2023 (\$ Millions)

Figure GCC Countries Automotive Dealer Management System Market Size 2018-2023 (\$ Millions)

Table Global Automotive Dealer Management System Market Size Forecast by Type (2018-2023) (\$ Millions)

Table Global Automotive Dealer Management System Market Size Market Share Forecast by Type (2018-2023)

Table Global Automotive Dealer Management System Market Size Forecast by Application (2018-2023) (\$ Millions)

Table Global Automotive Dealer Management System Market Size Market Share Forecast by Application (2018-2023)

Table CDK Global Basic Information, Head Office, Major Market Areas and Its Competitors

Table CDK Global Automotive Dealer Management System Revenue and Gross Margin (2016-2018)

Figure CDK Global Automotive Dealer Management System Market Share (2016-2018) Table Reynolds and Reynolds Basic Information, Head Office, Major Market Areas and Its Competitors

Table Reynolds and Reynolds Automotive Dealer Management System Revenue and Gross Margin (2016-2018)

Figure Reynolds and Reynolds Automotive Dealer Management System Market Share (2016-2018)

Table Dealertrack Basic Information, Head Office, Major Market Areas and Its Competitors

Table Dealertrack Automotive Dealer Management System Revenue and Gross Margin (2016-2018)

Figure Dealertrack Automotive Dealer Management System Market Share (2016-2018) Table Dominion Enterprises Basic Information, Head Office, Major Market Areas and Its Competitors



Table Dominion Enterprises Automotive Dealer Management System Revenue and Gross Margin (2016-2018)

Figure Dominion Enterprises Automotive Dealer Management System Market Share (2016-2018)

Table IBM Basic Information, Head Office, Major Market Areas and Its Competitors Table IBM Automotive Dealer Management System Revenue and Gross Margin (2016-2018)

Figure IBM Automotive Dealer Management System Market Share (2016-2018)



I would like to order

Product name: Global Automotive Dealer Management System Market Growth (Status and Outlook)

2018-2023

Product link: https://marketpublishers.com/r/G66FA6554E8EN.html

Price: US\$ 3,660.00 (Single User License / Electronic Delivery)

If you want to order Corporate License or Hard Copy, please, contact our Customer

Service:

info@marketpublishers.com

Payment

First name:

To pay by Credit Card (Visa, MasterCard, American Express, PayPal), please, click button on product page https://marketpublishers.com/r/G66FA6554E8EN.html

To pay by Wire Transfer, please, fill in your contact details in the form below:

Last name:	
Email:	
Company:	
Address:	
City:	
Zip code:	
Country:	
Tel:	
Fax:	
Your message:	
	**All fields are required
	Custumer signature

Please, note that by ordering from marketpublishers.com you are agreeing to our Terms & Conditions at https://marketpublishers.com/docs/terms.html

To place an order via fax simply print this form, fill in the information below and fax the completed form to +44 20 7900 3970



