

Global Automotive Battery/Capacitor Market Growth 2022-2028

https://marketpublishers.com/r/G6EEB06F537EN.html

Date: January 2022

Pages: 129

Price: US\$ 3,660.00 (Single User License)

ID: G6EEB06F537EN

Abstracts

The report requires updating with new data and is sent in 48 hours after order is placed.

As the global economy mends, the 2021 growth of Automotive Battery/Capacitor will have significant change from previous year. According to our (LP Information) latest study, the global Automotive Battery/Capacitor market size is USD million in 2022 from USD million in 2021, with a change of % between 2021 and 2022. The global Automotive Battery/Capacitor market size will reach USD million in 2028, growing at a CAGR of % over the analysis period.

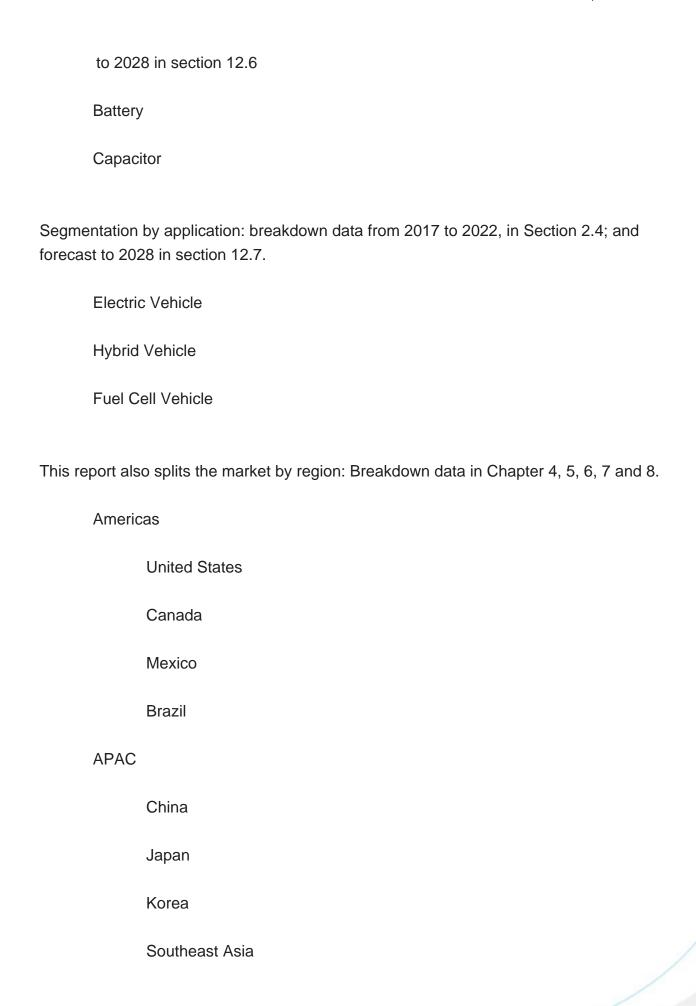
The United States Automotive Battery/Capacitor market is expected at value of US\$ million in 2021 and grow at approximately % CAGR during review period. China constitutes a % market for the global Automotive Battery/Capacitor market, reaching US\$ million by the year 2028. As for the Europe Automotive Battery/Capacitor landscape, Germany is projected to reach US\$ million by 2028 trailing a CAGR of % over the forecast period. In APAC, the growth rates of other notable markets (Japan and South Korea) are projected to be at % and % respectively for the next 5-year period.

Global main Automotive Battery/Capacitor players cover Johnson Controls, Exide Technologies, GS Yuasa, and Sebang, etc. In terms of revenue, the global largest two companies occupy a share nearly % in 2021.

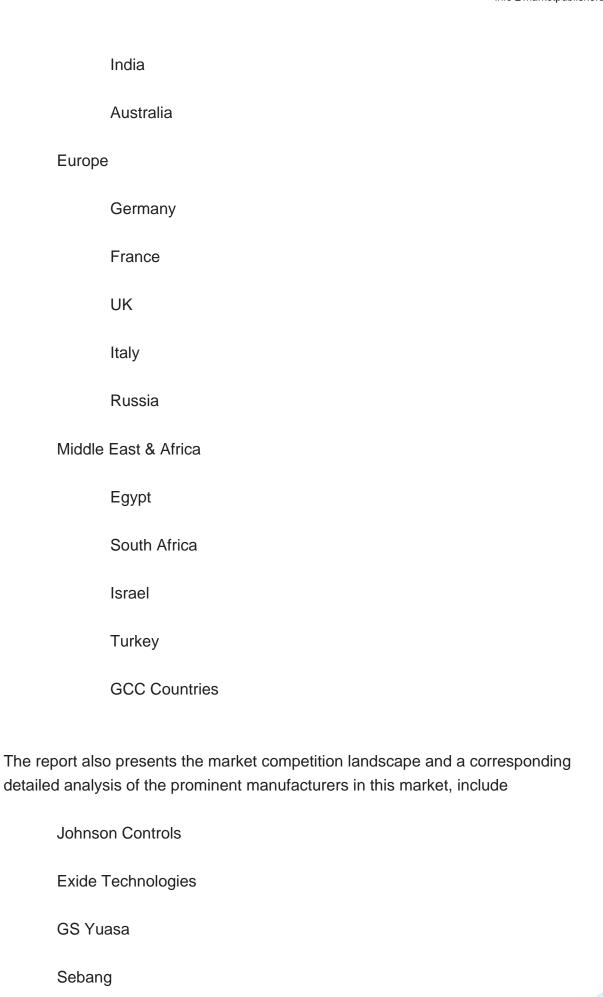
This report presents a comprehensive overview, market shares, and growth opportunities of Automotive Battery/Capacitor market by product type, application, key manufacturers and key regions and countries.

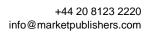
Segmentation by type: breakdown data from 2017 to 2022, in Section 2.3; and forecast













Atlasbx	
East Penn	
Amara Raja	
FIAMM	
ACDelco	
Bosch	
Hitachi	
Banner	
MOLL	
Camel	
Fengfan	
Chuanxi	
Ruiyu	
Jujiang	
Leoch	
Wanli	



Contents

1 SCOPE OF THE REPORT

- 1.1 Market Introduction
- 1.2 Years Considered
- 1.3 Research Objectives
- 1.4 Market Research Methodology
- 1.5 Research Process and Data Source
- 1.6 Economic Indicators
- 1.7 Currency Considered

2 EXECUTIVE SUMMARY

- 2.1 World Market Overview
 - 2.1.1 Global Automotive Battery/Capacitor Annual Sales 2017-2028
- 2.1.2 World Current & Future Analysis for Automotive Battery/Capacitor by Geographic Region, 2017, 2022 & 2028
- 2.1.3 World Current & Future Analysis for Automotive Battery/Capacitor by Country/Region, 2017, 2022 & 2028
- 2.2 Automotive Battery/Capacitor Segment by Type
 - 2.2.1 Battery
 - 2.2.2 Capacitor
- 2.3 Automotive Battery/Capacitor Sales by Type
 - 2.3.1 Global Automotive Battery/Capacitor Sales Market Share by Type (2017-2022)
- 2.3.2 Global Automotive Battery/Capacitor Revenue and Market Share by Type (2017-2022)
- 2.3.3 Global Automotive Battery/Capacitor Sale Price by Type (2017-2022)
- 2.4 Automotive Battery/Capacitor Segment by Application
 - 2.4.1 Electric Vehicle
 - 2.4.2 Hybrid Vehicle
 - 2.4.3 Fuel Cell Vehicle
- 2.5 Automotive Battery/Capacitor Sales by Application
- 2.5.1 Global Automotive Battery/Capacitor Sale Market Share by Application (2017-2022)
- 2.5.2 Global Automotive Battery/Capacitor Revenue and Market Share by Application (2017-2022)
- 2.5.3 Global Automotive Battery/Capacitor Sale Price by Application (2017-2022)



3 GLOBAL AUTOMOTIVE BATTERY/CAPACITOR BY COMPANY

- 3.1 Global Automotive Battery/Capacitor Breakdown Data by Company
 - 3.1.1 Global Automotive Battery/Capacitor Annual Sales by Company (2020-2022)
- 3.1.2 Global Automotive Battery/Capacitor Sales Market Share by Company (2020-2022)
- 3.2 Global Automotive Battery/Capacitor Annual Revenue by Company (2020-2022)
 - 3.2.1 Global Automotive Battery/Capacitor Revenue by Company (2020-2022)
- 3.2.2 Global Automotive Battery/Capacitor Revenue Market Share by Company (2020-2022)
- 3.3 Global Automotive Battery/Capacitor Sale Price by Company
- 3.4 Key Manufacturers Automotive Battery/Capacitor Producing Area Distribution, Sales Area, Product Type
 - 3.4.1 Key Manufacturers Automotive Battery/Capacitor Product Location Distribution
 - 3.4.2 Players Automotive Battery/Capacitor Products Offered
- 3.5 Market Concentration Rate Analysis
 - 3.5.1 Competition Landscape Analysis
 - 3.5.2 Concentration Ratio (CR3, CR5 and CR10) & (2020-2022)
- 3.6 New Products and Potential Entrants
- 3.7 Mergers & Acquisitions, Expansion

4 WORLD HISTORIC REVIEW FOR AUTOMOTIVE BATTERY/CAPACITOR BY GEOGRAPHIC REGION

- 4.1 World Historic Automotive Battery/Capacitor Market Size by Geographic Region (2017-2022)
- 4.1.1 Global Automotive Battery/Capacitor Annual Sales by Geographic Region (2017-2022)
- 4.1.2 Global Automotive Battery/Capacitor Annual Revenue by Geographic Region
- 4.2 World Historic Automotive Battery/Capacitor Market Size by Country/Region (2017-2022)
- 4.2.1 Global Automotive Battery/Capacitor Annual Sales by Country/Region (2017-2022)
- 4.2.2 Global Automotive Battery/Capacitor Annual Revenue by Country/Region
- 4.3 Americas Automotive Battery/Capacitor Sales Growth
- 4.4 APAC Automotive Battery/Capacitor Sales Growth
- 4.5 Europe Automotive Battery/Capacitor Sales Growth
- 4.6 Middle East & Africa Automotive Battery/Capacitor Sales Growth



5 AMERICAS

- 5.1 Americas Automotive Battery/Capacitor Sales by Country
 - 5.1.1 Americas Automotive Battery/Capacitor Sales by Country (2017-2022)
 - 5.1.2 Americas Automotive Battery/Capacitor Revenue by Country (2017-2022)
- 5.2 Americas Automotive Battery/Capacitor Sales by Type
- 5.3 Americas Automotive Battery/Capacitor Sales by Application
- 5.4 United States
- 5.5 Canada
- 5.6 Mexico
- 5.7 Brazil

6 APAC

- 6.1 APAC Automotive Battery/Capacitor Sales by Region
 - 6.1.1 APAC Automotive Battery/Capacitor Sales by Region (2017-2022)
 - 6.1.2 APAC Automotive Battery/Capacitor Revenue by Region (2017-2022)
- 6.2 APAC Automotive Battery/Capacitor Sales by Type
- 6.3 APAC Automotive Battery/Capacitor Sales by Application
- 6.4 China
- 6.5 Japan
- 6.6 South Korea
- 6.7 Southeast Asia
- 6.8 India
- 6.9 Australia
- 6.10 China Taiwan

7 EUROPE

- 7.1 Europe Automotive Battery/Capacitor by Country
 - 7.1.1 Europe Automotive Battery/Capacitor Sales by Country (2017-2022)
 - 7.1.2 Europe Automotive Battery/Capacitor Revenue by Country (2017-2022)
- 7.2 Europe Automotive Battery/Capacitor Sales by Type
- 7.3 Europe Automotive Battery/Capacitor Sales by Application
- 7.4 Germany
- 7.5 France
- 7.6 UK
- 7.7 Italy
- 7.8 Russia



8 MIDDLE EAST & AFRICA

- 8.1 Middle East & Africa Automotive Battery/Capacitor by Country
 - 8.1.1 Middle East & Africa Automotive Battery/Capacitor Sales by Country (2017-2022)
- 8.1.2 Middle East & Africa Automotive Battery/Capacitor Revenue by Country (2017-2022)
- 8.2 Middle East & Africa Automotive Battery/Capacitor Sales by Type
- 8.3 Middle East & Africa Automotive Battery/Capacitor Sales by Application
- 8.4 Egypt
- 8.5 South Africa
- 8.6 Israel
- 8.7 Turkey
- 8.8 GCC Countries

9 MARKET DRIVERS, CHALLENGES AND TRENDS

- 9.1 Market Drivers & Growth Opportunities
- 9.2 Market Challenges & Risks
- 9.3 Industry Trends

10 MANUFACTURING COST STRUCTURE ANALYSIS

- 10.1 Raw Material and Suppliers
- 10.2 Manufacturing Cost Structure Analysis of Automotive Battery/Capacitor
- 10.3 Manufacturing Process Analysis of Automotive Battery/Capacitor
- 10.4 Industry Chain Structure of Automotive Battery/Capacitor

11 MARKETING, DISTRIBUTORS AND CUSTOMER

- 11.1 Sales Channel
 - 11.1.1 Direct Channels
 - 11.1.2 Indirect Channels
- 11.2 Automotive Battery/Capacitor Distributors
- 11.3 Automotive Battery/Capacitor Customer

12 WORLD FORECAST REVIEW FOR AUTOMOTIVE BATTERY/CAPACITOR BY GEOGRAPHIC REGION



- 12.1 Global Automotive Battery/Capacitor Market Size Forecast by Region
 - 12.1.1 Global Automotive Battery/Capacitor Forecast by Region (2023-2028)
- 12.1.2 Global Automotive Battery/Capacitor Annual Revenue Forecast by Region (2023-2028)
- 12.2 Americas Forecast by Country
- 12.3 APAC Forecast by Region
- 12.4 Europe Forecast by Country
- 12.5 Middle East & Africa Forecast by Country
- 12.6 Global Automotive Battery/Capacitor Forecast by Type
- 12.7 Global Automotive Battery/Capacitor Forecast by Application

13 KEY PLAYERS ANALYSIS

- 13.1 Johnson Controls
 - 13.1.1 Johnson Controls Company Information
 - 13.1.2 Johnson Controls Automotive Battery/Capacitor Product Offered
- 13.1.3 Johnson Controls Automotive Battery/Capacitor Sales, Revenue, Price and Gross Margin (2020-2022)
 - 13.1.4 Johnson Controls Main Business Overview
 - 13.1.5 Johnson Controls Latest Developments
- 13.2 Exide Technologies
 - 13.2.1 Exide Technologies Company Information
 - 13.2.2 Exide Technologies Automotive Battery/Capacitor Product Offered
- 13.2.3 Exide Technologies Automotive Battery/Capacitor Sales, Revenue, Price and Gross Margin (2020-2022)
 - 13.2.4 Exide Technologies Main Business Overview
 - 13.2.5 Exide Technologies Latest Developments
- 13.3 GS Yuasa
 - 13.3.1 GS Yuasa Company Information
 - 13.3.2 GS Yuasa Automotive Battery/Capacitor Product Offered
- 13.3.3 GS Yuasa Automotive Battery/Capacitor Sales, Revenue, Price and Gross
- Margin (2020-2022)
 - 13.3.4 GS Yuasa Main Business Overview
 - 13.3.5 GS Yuasa Latest Developments
- 13.4 Sebang
 - 13.4.1 Sebang Company Information
 - 13.4.2 Sebang Automotive Battery/Capacitor Product Offered
- 13.4.3 Sebang Automotive Battery/Capacitor Sales, Revenue, Price and Gross Margin (2020-2022)



- 13.4.4 Sebang Main Business Overview
- 13.4.5 Sebang Latest Developments
- 13.5 Atlasbx
 - 13.5.1 Atlasbx Company Information
 - 13.5.2 Atlasbx Automotive Battery/Capacitor Product Offered
- 13.5.3 Atlasbx Automotive Battery/Capacitor Sales, Revenue, Price and Gross Margin (2020-2022)
 - 13.5.4 Atlasbx Main Business Overview
 - 13.5.5 Atlasbx Latest Developments
- 13.6 East Penn
 - 13.6.1 East Penn Company Information
 - 13.6.2 East Penn Automotive Battery/Capacitor Product Offered
- 13.6.3 East Penn Automotive Battery/Capacitor Sales, Revenue, Price and Gross Margin (2020-2022)
 - 13.6.4 East Penn Main Business Overview
 - 13.6.5 East Penn Latest Developments
- 13.7 Amara Raja
 - 13.7.1 Amara Raja Company Information
 - 13.7.2 Amara Raja Automotive Battery/Capacitor Product Offered
- 13.7.3 Amara Raja Automotive Battery/Capacitor Sales, Revenue, Price and Gross Margin (2020-2022)
 - 13.7.4 Amara Raja Main Business Overview
 - 13.7.5 Amara Raja Latest Developments
- **13.8 FIAMM**
 - 13.8.1 FIAMM Company Information
 - 13.8.2 FIAMM Automotive Battery/Capacitor Product Offered
- 13.8.3 FIAMM Automotive Battery/Capacitor Sales, Revenue, Price and Gross Margin (2020-2022)
 - 13.8.4 FIAMM Main Business Overview
 - 13.8.5 FIAMM Latest Developments
- 13.9 ACDelco
 - 13.9.1 ACDelco Company Information
 - 13.9.2 ACDelco Automotive Battery/Capacitor Product Offered
 - 13.9.3 ACDelco Automotive Battery/Capacitor Sales, Revenue, Price and Gross
- Margin (2020-2022)
 - 13.9.4 ACDelco Main Business Overview
 - 13.9.5 ACDelco Latest Developments
- 13.10 Bosch
- 13.10.1 Bosch Company Information



- 13.10.2 Bosch Automotive Battery/Capacitor Product Offered
- 13.10.3 Bosch Automotive Battery/Capacitor Sales, Revenue, Price and Gross Margin (2020-2022)
 - 13.10.4 Bosch Main Business Overview
 - 13.10.5 Bosch Latest Developments
- 13.11 Hitachi
 - 13.11.1 Hitachi Company Information
 - 13.11.2 Hitachi Automotive Battery/Capacitor Product Offered
- 13.11.3 Hitachi Automotive Battery/Capacitor Sales, Revenue, Price and Gross Margin (2020-2022)
 - 13.11.4 Hitachi Main Business Overview
 - 13.11.5 Hitachi Latest Developments
- 13.12 Banner
 - 13.12.1 Banner Company Information
 - 13.12.2 Banner Automotive Battery/Capacitor Product Offered
- 13.12.3 Banner Automotive Battery/Capacitor Sales, Revenue, Price and Gross

Margin (2020-2022)

- 13.12.4 Banner Main Business Overview
- 13.12.5 Banner Latest Developments
- 13.13 MOLL
 - 13.13.1 MOLL Company Information
 - 13.13.2 MOLL Automotive Battery/Capacitor Product Offered
- 13.13.3 MOLL Automotive Battery/Capacitor Sales, Revenue, Price and Gross Margin (2020-2022)
 - 13.13.4 MOLL Main Business Overview
 - 13.13.5 MOLL Latest Developments
- 13.14 Camel
 - 13.14.1 Camel Company Information
 - 13.14.2 Camel Automotive Battery/Capacitor Product Offered
- 13.14.3 Camel Automotive Battery/Capacitor Sales, Revenue, Price and Gross Margin (2020-2022)
 - 13.14.4 Camel Main Business Overview
 - 13.14.5 Camel Latest Developments
- 13.15 Fengfan
- 13.15.1 Fengfan Company Information
- 13.15.2 Fengfan Automotive Battery/Capacitor Product Offered
- 13.15.3 Fengfan Automotive Battery/Capacitor Sales, Revenue, Price and Gross Margin (2020-2022)
- 13.15.4 Fengfan Main Business Overview



- 13.15.5 Fengfan Latest Developments
- 13.16 Chuanxi
- 13.16.1 Chuanxi Company Information
- 13.16.2 Chuanxi Automotive Battery/Capacitor Product Offered
- 13.16.3 Chuanxi Automotive Battery/Capacitor Sales, Revenue, Price and Gross

Margin (2020-2022)

- 13.16.4 Chuanxi Main Business Overview
- 13.16.5 Chuanxi Latest Developments
- 13.17 Ruiyu
 - 13.17.1 Ruiyu Company Information
 - 13.17.2 Ruiyu Automotive Battery/Capacitor Product Offered
- 13.17.3 Ruiyu Automotive Battery/Capacitor Sales, Revenue, Price and Gross Margin (2020-2022)
 - 13.17.4 Ruiyu Main Business Overview
 - 13.17.5 Ruiyu Latest Developments
- 13.18 Jujiang
 - 13.18.1 Jujiang Company Information
 - 13.18.2 Jujiang Automotive Battery/Capacitor Product Offered
- 13.18.3 Jujiang Automotive Battery/Capacitor Sales, Revenue, Price and Gross

Margin (2020-2022)

- 13.18.4 Jujiang Main Business Overview
- 13.18.5 Jujiang Latest Developments
- 13.19 Leoch
 - 13.19.1 Leoch Company Information
 - 13.19.2 Leoch Automotive Battery/Capacitor Product Offered
- 13.19.3 Leoch Automotive Battery/Capacitor Sales, Revenue, Price and Gross Margin (2020-2022)
 - 13.19.4 Leoch Main Business Overview
 - 13.19.5 Leoch Latest Developments
- 13.20 Wanli
 - 13.20.1 Wanli Company Information
 - 13.20.2 Wanli Automotive Battery/Capacitor Product Offered
- 13.20.3 Wanli Automotive Battery/Capacitor Sales, Revenue, Price and Gross Margin (2020-2022)
 - 13.20.4 Wanli Main Business Overview
 - 13.20.5 Wanli Latest Developments

14 RESEARCH FINDINGS AND CONCLUSION



List Of Tables

LIST OF TABLES

- Table 1. Automotive Battery/Capacitor Annual Sales CAGR by Geographic Region (2017, 2022 & 2028) & (\$ millions)
- Table 2. Automotive Battery/Capacitor Annual Sales CAGR by Country/Region (2017, 2022 & 2028) & (\$ millions)
- Table 3. Major Players of Battery
- Table 4. Major Players of Capacitor
- Table 5. Global Automotive Battery/Capacitor Sales by Type (2017-2022) & (K Units)
- Table 6. Global Automotive Battery/Capacitor Sales Market Share by Type (2017-2022)
- Table 7. Global Automotive Battery/Capacitor Revenue by Type (2017-2022) & (\$million)
- Table 8. Global Automotive Battery/Capacitor Revenue Market Share by Type (2017-2022)
- Table 9. Global Automotive Battery/Capacitor Sale Price by Type (2017-2022) & (USD/Unit)
- Table 10. Global Automotive Battery/Capacitor Sales by Application (2017-2022) & (K Units)
- Table 11. Global Automotive Battery/Capacitor Sales Market Share by Application (2017-2022)
- Table 12. Global Automotive Battery/Capacitor Revenue by Application (2017-2022)
- Table 13. Global Automotive Battery/Capacitor Revenue Market Share by Application (2017-2022)
- Table 14. Global Automotive Battery/Capacitor Sale Price by Application (2017-2022) & (USD/Unit)
- Table 15. Global Automotive Battery/Capacitor Sales by Company (2020-2022) & (K Units)
- Table 16. Global Automotive Battery/Capacitor Sales Market Share by Company (2020-2022)
- Table 17. Global Automotive Battery/Capacitor Revenue by Company (2020-2022) (\$ Millions)
- Table 18. Global Automotive Battery/Capacitor Revenue Market Share by Company (2020-2022)
- Table 19. Global Automotive Battery/Capacitor Sale Price by Company (2020-2022) & (USD/Unit)
- Table 20. Key Manufacturers Automotive Battery/Capacitor Producing Area Distribution and Sales Area



- Table 21. Players Automotive Battery/Capacitor Products Offered
- Table 22. Automotive Battery/Capacitor Concentration Ratio (CR3, CR5 and CR10) & (2020-2022)
- Table 23. New Products and Potential Entrants
- Table 24. Mergers & Acquisitions, Expansion
- Table 25. Global Automotive Battery/Capacitor Sales by Geographic Region (2017-2022) & (K Units)
- Table 26. Global Automotive Battery/Capacitor Sales Market Share Geographic Region (2017-2022)
- Table 27. Global Automotive Battery/Capacitor Revenue by Geographic Region (2017-2022) & (\$ millions)
- Table 28. Global Automotive Battery/Capacitor Revenue Market Share by Geographic Region (2017-2022)
- Table 29. Global Automotive Battery/Capacitor Sales by Country/Region (2017-2022) & (K Units)
- Table 30. Global Automotive Battery/Capacitor Sales Market Share by Country/Region (2017-2022)
- Table 31. Global Automotive Battery/Capacitor Revenue by Country/Region (2017-2022) & (\$ millions)
- Table 32. Global Automotive Battery/Capacitor Revenue Market Share by Country/Region (2017-2022)
- Table 33. Americas Automotive Battery/Capacitor Sales by Country (2017-2022) & (K Units)
- Table 34. Americas Automotive Battery/Capacitor Sales Market Share by Country (2017-2022)
- Table 35. Americas Automotive Battery/Capacitor Revenue by Country (2017-2022) & (\$ Millions)
- Table 36. Americas Automotive Battery/Capacitor Revenue Market Share by Country (2017-2022)
- Table 37. Americas Automotive Battery/Capacitor Sales by Type (2017-2022) & (K Units)
- Table 38. Americas Automotive Battery/Capacitor Sales Market Share by Type (2017-2022)
- Table 39. Americas Automotive Battery/Capacitor Sales by Application (2017-2022) & (K Units)
- Table 40. Americas Automotive Battery/Capacitor Sales Market Share by Application (2017-2022)
- Table 41. APAC Automotive Battery/Capacitor Sales by Region (2017-2022) & (K Units)
- Table 42. APAC Automotive Battery/Capacitor Sales Market Share by Region



(2017-2022)

Table 43. APAC Automotive Battery/Capacitor Revenue by Region (2017-2022) & (\$ Millions)

Table 44. APAC Automotive Battery/Capacitor Revenue Market Share by Region (2017-2022)

Table 45. APAC Automotive Battery/Capacitor Sales by Type (2017-2022) & (K Units)

Table 46. APAC Automotive Battery/Capacitor Sales Market Share by Type (2017-2022)

Table 47. APAC Automotive Battery/Capacitor Sales by Application (2017-2022) & (K Units)

Table 48. APAC Automotive Battery/Capacitor Sales Market Share by Application (2017-2022)

Table 49. Europe Automotive Battery/Capacitor Sales by Country (2017-2022) & (K Units)

Table 50. Europe Automotive Battery/Capacitor Sales Market Share by Country (2017-2022)

Table 51. Europe Automotive Battery/Capacitor Revenue by Country (2017-2022) & (\$ Millions)

Table 52. Europe Automotive Battery/Capacitor Revenue Market Share by Country (2017-2022)

Table 53. Europe Automotive Battery/Capacitor Sales by Type (2017-2022) & (K Units)

Table 54. Europe Automotive Battery/Capacitor Sales Market Share by Type (2017-2022)

Table 55. Europe Automotive Battery/Capacitor Sales by Application (2017-2022) & (K Units)

Table 56. Europe Automotive Battery/Capacitor Sales Market Share by Application (2017-2022)

Table 57. Middle East & Africa Automotive Battery/Capacitor Sales by Country (2017-2022) & (K Units)

Table 58. Middle East & Africa Automotive Battery/Capacitor Sales Market Share by Country (2017-2022)

Table 59. Middle East & Africa Automotive Battery/Capacitor Revenue by Country (2017-2022) & (\$ Millions)

Table 60. Middle East & Africa Automotive Battery/Capacitor Revenue Market Share by Country (2017-2022)

Table 61. Middle East & Africa Automotive Battery/Capacitor Sales by Type (2017-2022) & (K Units)

Table 62. Middle East & Africa Automotive Battery/Capacitor Sales Market Share by Type (2017-2022)



- Table 63. Middle East & Africa Automotive Battery/Capacitor Sales by Application (2017-2022) & (K Units)
- Table 64. Middle East & Africa Automotive Battery/Capacitor Sales Market Share by Application (2017-2022)
- Table 65. Key Market Drivers & Growth Opportunities of Automotive Battery/Capacitor
- Table 66. Key Market Challenges & Risks of Automotive Battery/Capacitor
- Table 67. Key Industry Trends of Automotive Battery/Capacitor
- Table 68. Automotive Battery/Capacitor Raw Material
- Table 69. Key Suppliers of Raw Materials
- Table 70. Automotive Battery/Capacitor Distributors List
- Table 71. Automotive Battery/Capacitor Customer List
- Table 72. Global Automotive Battery/Capacitor Sales Forecast by Region (2023-2028) & (K Units)
- Table 73. Global Automotive Battery/Capacitor Sales Market Forecast by Region
- Table 74. Global Automotive Battery/Capacitor Revenue Forecast by Region (2023-2028) & (\$ millions)
- Table 75. Global Automotive Battery/Capacitor Revenue Market Share Forecast by Region (2023-2028)
- Table 76. Americas Automotive Battery/Capacitor Sales Forecast by Country (2023-2028) & (K Units)
- Table 77. Americas Automotive Battery/Capacitor Revenue Forecast by Country (2023-2028) & (\$ millions)
- Table 78. APAC Automotive Battery/Capacitor Sales Forecast by Region (2023-2028) & (K Units)
- Table 79. APAC Automotive Battery/Capacitor Revenue Forecast by Region (2023-2028) & (\$ millions)
- Table 80. Europe Automotive Battery/Capacitor Sales Forecast by Country (2023-2028) & (K Units)
- Table 81. Europe Automotive Battery/Capacitor Revenue Forecast by Country (2023-2028) & (\$ millions)
- Table 82. Middle East & Africa Automotive Battery/Capacitor Sales Forecast by Country (2023-2028) & (K Units)
- Table 83. Middle East & Africa Automotive Battery/Capacitor Revenue Forecast by Country (2023-2028) & (\$ millions)
- Table 84. Global Automotive Battery/Capacitor Sales Forecast by Type (2023-2028) & (K Units)
- Table 85. Global Automotive Battery/Capacitor Sales Market Share Forecast by Type (2023-2028)
- Table 86. Global Automotive Battery/Capacitor Revenue Forecast by Type (2023-2028)



& (\$ Millions)

Table 87. Global Automotive Battery/Capacitor Revenue Market Share Forecast by Type (2023-2028)

Table 88. Global Automotive Battery/Capacitor Sales Forecast by Application (2023-2028) & (K Units)

Table 89. Global Automotive Battery/Capacitor Sales Market Share Forecast by Application (2023-2028)

Table 90. Global Automotive Battery/Capacitor Revenue Forecast by Application (2023-2028) & (\$ Millions)

Table 91. Global Automotive Battery/Capacitor Revenue Market Share Forecast by Application (2023-2028)

Table 92. Johnson Controls Basic Information, Automotive Battery/Capacitor Manufacturing Base, Sales Area and Its Competitors

Table 93. Johnson Controls Automotive Battery/Capacitor Product Offered

Table 94. Johnson Controls Automotive Battery/Capacitor Sales (K Units), Revenue (\$ Million), Price (USD/Unit) and Gross Margin (2020-2022)

Table 95. Johnson Controls Main Business

Table 96. Johnson Controls Latest Developments

Table 97. Exide Technologies Basic Information, Automotive Battery/Capacitor Manufacturing Base, Sales Area and Its Competitors

Table 98. Exide Technologies Automotive Battery/Capacitor Product Offered

Table 99. Exide Technologies Automotive Battery/Capacitor Sales (K Units), Revenue (\$ Million), Price (USD/Unit) and Gross Margin (2020-2022)

Table 100. Exide Technologies Main Business

Table 101. Exide Technologies Latest Developments

Table 102. GS Yuasa Basic Information, Automotive Battery/Capacitor Manufacturing Base, Sales Area and Its Competitors

Table 103. GS Yuasa Automotive Battery/Capacitor Product Offered

Table 104. GS Yuasa Automotive Battery/Capacitor Sales (K Units), Revenue (\$

Million), Price (USD/Unit) and Gross Margin (2020-2022)

Table 105. GS Yuasa Main Business

Table 106. GS Yuasa Latest Developments

Table 107. Sebang Basic Information, Automotive Battery/Capacitor Manufacturing

Base, Sales Area and Its Competitors

Table 108. Sebang Automotive Battery/Capacitor Product Offered

Table 109. Sebang Automotive Battery/Capacitor Sales (K Units), Revenue (\$ Million),

Price (USD/Unit) and Gross Margin (2020-2022)

Table 110. Sebang Main Business

Table 111. Sebang Latest Developments



Table 112. Atlasbx Basic Information, Automotive Battery/Capacitor Manufacturing

Base, Sales Area and Its Competitors

Table 113. Atlasbx Automotive Battery/Capacitor Product Offered

Table 114. Atlasbx Automotive Battery/Capacitor Sales (K Units), Revenue (\$ Million),

Price (USD/Unit) and Gross Margin (2020-2022)

Table 115. Atlasbx Main Business

Table 116. Atlasbx Latest Developments

Table 117. East Penn Basic Information, Automotive Battery/Capacitor Manufacturing

Base, Sales Area and Its Competitors

Table 118. East Penn Automotive Battery/Capacitor Product Offered

Table 119. East Penn Automotive Battery/Capacitor Sales (K Units), Revenue (\$

Million), Price (USD/Unit) and Gross Margin (2020-2022)

Table 120. East Penn Main Business

Table 121. East Penn Latest Developments

Table 122. Amara Raja Basic Information, Automotive Battery/Capacitor Manufacturing

Base, Sales Area and Its Competitors

Table 123. Amara Raja Automotive Battery/Capacitor Product Offered

Table 124. Amara Raja Automotive Battery/Capacitor Sales (K Units), Revenue (\$

Million), Price (USD/Unit) and Gross Margin (2020-2022)

Table 125. Amara Raja Main Business

Table 126. Amara Raja Latest Developments

Table 127. FIAMM Basic Information, Automotive Battery/Capacitor Manufacturing

Base, Sales Area and Its Competitors

Table 128. FIAMM Automotive Battery/Capacitor Product Offered

Table 129. FIAMM Automotive Battery/Capacitor Sales (K Units), Revenue (\$ Million),

Price (USD/Unit) and Gross Margin (2020-2022)

Table 130. FIAMM Main Business

Table 131. FIAMM Latest Developments

Table 132. ACDelco Basic Information, Automotive Battery/Capacitor Manufacturing

Base, Sales Area and Its Competitors

Table 133. ACDelco Automotive Battery/Capacitor Product Offered

Table 134. ACDelco Automotive Battery/Capacitor Sales (K Units), Revenue (\$ Million),

Price (USD/Unit) and Gross Margin (2020-2022)

Table 135. ACDelco Main Business

Table 136. ACDelco Latest Developments

Table 137. Bosch Basic Information, Automotive Battery/Capacitor Manufacturing Base,

Sales Area and Its Competitors

Table 138. Bosch Automotive Battery/Capacitor Product Offered

Table 139. Bosch Automotive Battery/Capacitor Sales (K Units), Revenue (\$ Million),



Price (USD/Unit) and Gross Margin (2020-2022)

Table 140. Bosch Main Business

Table 141. Bosch Latest Developments

Table 142. Hitachi Basic Information, Automotive Battery/Capacitor Manufacturing

Base, Sales Area and Its Competitors

Table 143. Hitachi Automotive Battery/Capacitor Product Offered

Table 144. Hitachi Automotive Battery/Capacitor Sales (K Units), Revenue (\$ Million),

Price (USD/Unit) and Gross Margin (2020-2022)

Table 145. Hitachi Main Business

Table 146. Hitachi Latest Developments

Table 147. Banner Basic Information, Automotive Battery/Capacitor Manufacturing

Base, Sales Area and Its Competitors

Table 148. Banner Automotive Battery/Capacitor Product Offered

Table 149. Banner Automotive Battery/Capacitor Sales (K Units), Revenue (\$ Million),

Price (USD/Unit) and Gross Margin (2020-2022)

Table 150. Banner Main Business

Table 151. Banner Latest Developments

Table 152. MOLL Basic Information, Automotive Battery/Capacitor Manufacturing Base,

Sales Area and Its Competitors

Table 153. MOLL Automotive Battery/Capacitor Product Offered

Table 154. MOLL Automotive Battery/Capacitor Sales (K Units), Revenue (\$ Million),

Price (USD/Unit) and Gross Margin (2020-2022)

Table 155. MOLL Main Business

Table 156. MOLL Latest Developments

Table 157. Camel Basic Information, Automotive Battery/Capacitor Manufacturing Base,

Sales Area and Its Competitors

Table 158. Camel Automotive Battery/Capacitor Product Offered

Table 159. Camel Automotive Battery/Capacitor Sales (K Units), Revenue (\$ Million),

Price (USD/Unit) and Gross Margin (2020-2022)

Table 160. Camel Main Business

Table 161. Camel Latest Developments

Table 162. Fengfan Basic Information, Automotive Battery/Capacitor Manufacturing

Base, Sales Area and Its Competitors

Table 163. Fengfan Automotive Battery/Capacitor Product Offered

Table 164. Fengfan Automotive Battery/Capacitor Sales (K Units), Revenue (\$ Million),

Price (USD/Unit) and Gross Margin (2020-2022)

Table 165. Fengfan Main Business

Table 166. Fengfan Latest Developments

Table 167. Chuanxi Basic Information, Automotive Battery/Capacitor Manufacturing



Base, Sales Area and Its Competitors

Table 168. Chuanxi Automotive Battery/Capacitor Product Offered

Table 169. Chuanxi Automotive Battery/Capacitor Sales (K Units), Revenue (\$ Million),

Price (USD/Unit) and Gross Margin (2020-2022)

Table 170. Chuanxi Main Business

Table 171. Chuanxi Latest Developments

Table 172. Ruiyu Basic Information, Automotive Battery/Capacitor Manufacturing Base,

Sales Area and Its Competitors

Table 173. Ruiyu Automotive Battery/Capacitor Product Offered

Table 174. Ruiyu Automotive Battery/Capacitor Sales (K Units), Revenue (\$ Million),

Price (USD/Unit) and Gross Margin (2020-2022)

Table 175. Ruiyu Main Business

Table 176. Ruiyu Latest Developments

Table 177. Jujiang Basic Information, Automotive Battery/Capacitor Manufacturing

Base, Sales Area and Its Competitors

Table 178. Jujiang Automotive Battery/Capacitor Product Offered

Table 179. Jujiang Automotive Battery/Capacitor Sales (K Units), Revenue (\$ Million),

Price (USD/Unit) and Gross Margin (2020-2022)

Table 180. Jujiang Main Business

Table 181. Jujiang Latest Developments

Table 182. Leoch Basic Information, Automotive Battery/Capacitor Manufacturing Base,

Sales Area and Its Competitors

Table 183. Leoch Automotive Battery/Capacitor Product Offered

Table 184. Leoch Automotive Battery/Capacitor Sales (K Units), Revenue (\$ Million),

Price (USD/Unit) and Gross Margin (2020-2022)

Table 185. Leoch Main Business

Table 186. Leoch Latest Developments

Table 187. Wanli Basic Information, Automotive Battery/Capacitor Manufacturing Base,

Sales Area and Its Competitors

Table 188. Wanli Automotive Battery/Capacitor Product Offered

Table 189. Wanli Automotive Battery/Capacitor Sales (K Units), Revenue (\$ Million),

Price (USD/Unit) and Gross Margin (2020-2022)

Table 190. Wanli Main Business

Table 191. Wanli Latest Developments



List Of Figures

LIST OF FIGURES

- Figure 1. Picture of Automotive Battery/Capacitor
- Figure 2. Automotive Battery/Capacitor Report Years Considered
- Figure 3. Research Objectives
- Figure 4. Research Methodology
- Figure 5. Research Process and Data Source
- Figure 6. Global Automotive Battery/Capacitor Sales Growth Rate 2017-2028 (K Units)
- Figure 7. Global Automotive Battery/Capacitor Revenue Growth Rate 2017-2028 (\$ Millions)
- Figure 8. Automotive Battery/Capacitor Sales by Region (2021 & 2028) & (\$ millions)
- Figure 9. Product Picture of Battery
- Figure 10. Product Picture of Capacitor
- Figure 11. Global Automotive Battery/Capacitor Sales Market Share by Type in 2021
- Figure 12. Global Automotive Battery/Capacitor Revenue Market Share by Type (2017-2022)
- Figure 13. Automotive Battery/Capacitor Consumed in Electric Vehicle
- Figure 14. Global Automotive Battery/Capacitor Market: Electric Vehicle (2017-2022) & (K Units)
- Figure 15. Automotive Battery/Capacitor Consumed in Hybrid Vehicle
- Figure 16. Global Automotive Battery/Capacitor Market: Hybrid Vehicle (2017-2022) & (K Units)
- Figure 17. Automotive Battery/Capacitor Consumed in Fuel Cell Vehicle
- Figure 18. Global Automotive Battery/Capacitor Market: Fuel Cell Vehicle (2017-2022) & (K Units)
- Figure 19. Global Automotive Battery/Capacitor Sales Market Share by Application (2017-2022)
- Figure 20. Global Automotive Battery/Capacitor Revenue Market Share by Application in 2021
- Figure 21. Automotive Battery/Capacitor Revenue Market by Company in 2021 (\$ Million)
- Figure 22. Global Automotive Battery/Capacitor Revenue Market Share by Company in 2021
- Figure 23. Global Automotive Battery/Capacitor Sales Market Share by Geographic Region (2017-2022)
- Figure 24. Global Automotive Battery/Capacitor Revenue Market Share by Geographic Region in 2021



- Figure 25. Global Automotive Battery/Capacitor Sales Market Share by Region (2017-2022)
- Figure 26. Global Automotive Battery/Capacitor Revenue Market Share by Country/Region in 2021
- Figure 27. Americas Automotive Battery/Capacitor Sales 2017-2022 (K Units)
- Figure 28. Americas Automotive Battery/Capacitor Revenue 2017-2022 (\$ Millions)
- Figure 29. APAC Automotive Battery/Capacitor Sales 2017-2022 (K Units)
- Figure 30. APAC Automotive Battery/Capacitor Revenue 2017-2022 (\$ Millions)
- Figure 31. Europe Automotive Battery/Capacitor Sales 2017-2022 (K Units)
- Figure 32. Europe Automotive Battery/Capacitor Revenue 2017-2022 (\$ Millions)
- Figure 33. Middle East & Africa Automotive Battery/Capacitor Sales 2017-2022 (K Units)
- Figure 34. Middle East & Africa Automotive Battery/Capacitor Revenue 2017-2022 (\$ Millions)
- Figure 35. Americas Automotive Battery/Capacitor Sales Market Share by Country in 2021
- Figure 36. Americas Automotive Battery/Capacitor Revenue Market Share by Country in 2021
- Figure 37. United States Automotive Battery/Capacitor Revenue Growth 2017-2022 (\$ Millions)
- Figure 38. Canada Automotive Battery/Capacitor Revenue Growth 2017-2022 (\$ Millions)
- Figure 39. Mexico Automotive Battery/Capacitor Revenue Growth 2017-2022 (\$ Millions)
- Figure 40. Brazil Automotive Battery/Capacitor Revenue Growth 2017-2022 (\$ Millions)
- Figure 41. APAC Automotive Battery/Capacitor Sales Market Share by Region in 2021
- Figure 42. APAC Automotive Battery/Capacitor Revenue Market Share by Regions in 2021
- Figure 43. China Automotive Battery/Capacitor Revenue Growth 2017-2022 (\$ Millions)
- Figure 44. Japan Automotive Battery/Capacitor Revenue Growth 2017-2022 (\$ Millions)
- Figure 45. South Korea Automotive Battery/Capacitor Revenue Growth 2017-2022 (\$ Millions)
- Figure 46. Southeast Asia Automotive Battery/Capacitor Revenue Growth 2017-2022 (\$ Millions)
- Figure 47. India Automotive Battery/Capacitor Revenue Growth 2017-2022 (\$ Millions)
- Figure 48. Australia Automotive Battery/Capacitor Revenue Growth 2017-2022 (\$ Millions)
- Figure 49. Europe Automotive Battery/Capacitor Sales Market Share by Country in 2021



- Figure 50. Europe Automotive Battery/Capacitor Revenue Market Share by Country in 2021
- Figure 51. Germany Automotive Battery/Capacitor Revenue Growth 2017-2022 (\$ Millions)
- Figure 52. France Automotive Battery/Capacitor Revenue Growth 2017-2022 (\$ Millions)
- Figure 53. UK Automotive Battery/Capacitor Revenue Growth 2017-2022 (\$ Millions)
- Figure 54. Italy Automotive Battery/Capacitor Revenue Growth 2017-2022 (\$ Millions)
- Figure 55. Russia Automotive Battery/Capacitor Revenue Growth 2017-2022 (\$ Millions)
- Figure 56. Middle East & Africa Automotive Battery/Capacitor Sales Market Share by Country in 2021
- Figure 57. Middle East & Africa Automotive Battery/Capacitor Revenue Market Share by Country in 2021
- Figure 58. Egypt Automotive Battery/Capacitor Revenue Growth 2017-2022 (\$ Millions)
- Figure 59. South Africa Automotive Battery/Capacitor Revenue Growth 2017-2022 (\$ Millions)
- Figure 60. Israel Automotive Battery/Capacitor Revenue Growth 2017-2022 (\$ Millions)
- Figure 61. Turkey Automotive Battery/Capacitor Revenue Growth 2017-2022 (\$ Millions)
- Figure 62. GCC Country Automotive Battery/Capacitor Revenue Growth 2017-2022 (\$ Millions)
- Figure 63. Manufacturing Cost Structure Analysis of Automotive Battery/Capacitor in 2021
- Figure 64. Manufacturing Process Analysis of Automotive Battery/Capacitor
- Figure 65. Industry Chain Structure of Automotive Battery/Capacitor
- Figure 66. Channels of Distribution
- Figure 67. Distributors Profiles



I would like to order

Product name: Global Automotive Battery/Capacitor Market Growth 2022-2028

Product link: https://marketpublishers.com/r/G6EEB06F537EN.html

Price: US\$ 3,660.00 (Single User License / Electronic Delivery)

If you want to order Corporate License or Hard Copy, please, contact our Customer

Service:

info@marketpublishers.com

Payment

To pay by Credit Card (Visa, MasterCard, American Express, PayPal), please, click button on product page https://marketpublishers.com/r/G6EEB06F537EN.html

To pay by Wire Transfer, please, fill in your contact details in the form below:

First name:	
Last name:	
Email:	
Company:	
Address:	
City:	
Zip code:	
Country:	
Tel:	
Fax:	
Your message:	
	**All fields are required
	Custumer signature

Please, note that by ordering from marketpublishers.com you are agreeing to our Terms & Conditions at https://marketpublishers.com/docs/terms.html

To place an order via fax simply print this form, fill in the information below and fax the completed form to +44 20 7900 3970