

Global Automotive Audio System Market Growth 2023-2029

https://marketpublishers.com/r/GA5E69FB8922EN.html

Date: March 2023

Pages: 116

Price: US\$ 3,660.00 (Single User License)

ID: GA5E69FB8922EN

Abstracts

The report requires updating with new data and is sent in 48 hours after order is placed.

Vehicle audio is equipment installed in a car or other vehicle to provide in-car entertainment and information for the vehicle occupants. Until the 1950s it consisted of a simple AM radio. Additions since then have included FM radio (1952), 8-track tape players, cassette players, record players, CD players (1984), DVD players, Blu-ray players, navigation systems, Bluetooth telephone integration, and smartphone controllers like CarPlay and Android Auto. Once controlled from the dashboard with a few buttons, they can now be controlled by steering wheel controls and voice commands often Navtech brand of car radios are fitted to replace factory radios to obtain more features while retaining factory steering controls etc. These are called oem replacement units.

Initially implemented for listening to music and radio, vehicle audio is now part of car telematics, telecommunication, in-vehicle security, handsfree calling, navigation, and remote diagnostics systems. The same loudspeakers may also be used to minimize road and engine noise with active noise control, or they may be used to augment engine sounds, for instance making a smaller engine sound bigger.

LPI (LP Information)' newest research report, the "Automotive Audio System Industry Forecast" looks at past sales and reviews total world Automotive Audio System sales in 2022, providing a comprehensive analysis by region and market sector of projected Automotive Audio System sales for 2023 through 2029. With Automotive Audio System sales broken down by region, market sector and sub-sector, this report provides a detailed analysis in US\$ millions of the world Automotive Audio System industry.



This Insight Report provides a comprehensive analysis of the global Automotive Audio System landscape and highlights key trends related to product segmentation, company formation, revenue, and market share, latest development, and M&A activity. This report also analyzes the strategies of leading global companies with a focus on Automotive Audio System portfolios and capabilities, market entry strategies, market positions, and geographic footprints, to better understand these firms' unique position in an accelerating global Automotive Audio System market.

This Insight Report evaluates the key market trends, drivers, and affecting factors shaping the global outlook for Automotive Audio System and breaks down the forecast by type, by application, geography, and market size to highlight emerging pockets of opportunity. With a transparent methodology based on hundreds of bottom-up qualitative and quantitative market inputs, this study forecast offers a highly nuanced view of the current state and future trajectory in the global Automotive Audio System.

The global Automotive Audio System market size is projected to grow from US\$ million in 2022 to US\$ million in 2029; it is expected to grow at a CAGR of % from 2023 to 2029.

United States market for Automotive Audio System is estimated to increase from US\$ million in 2022 to US\$ million by 2029, at a CAGR of % from 2023 through 2029.

China market for Automotive Audio System is estimated to increase from US\$ million in 2022 to US\$ million by 2029, at a CAGR of % from 2023 through 2029.

Europe market for Automotive Audio System is estimated to increase from US\$ million in 2022 to US\$ million by 2029, at a CAGR of % from 2023 through 2029.

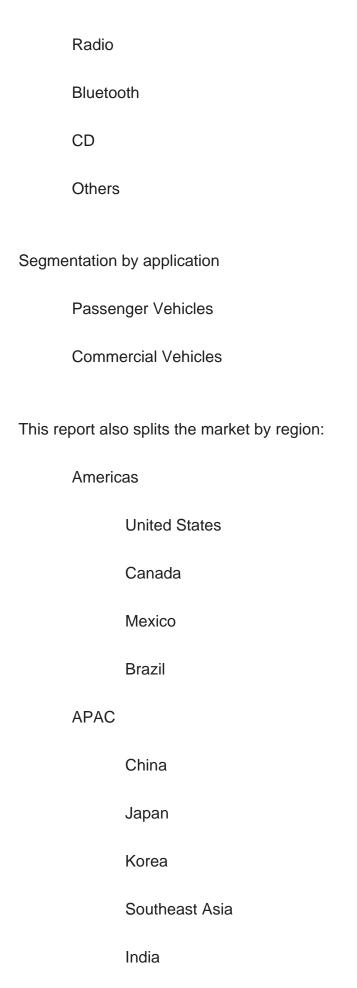
Global key Automotive Audio System players cover Bose, Harman/Kardon, Delphi, Bosch, Continental, Mitsubishi Electric, Alpine, Dynaudio and Fujitsu Ten, etc. In terms of revenue, the global two largest companies occupied for a share nearly % in 2022.

This report presents a comprehensive overview, market shares, and growth opportunities of Automotive Audio System market by product type, application, key manufacturers and key regions and countries.

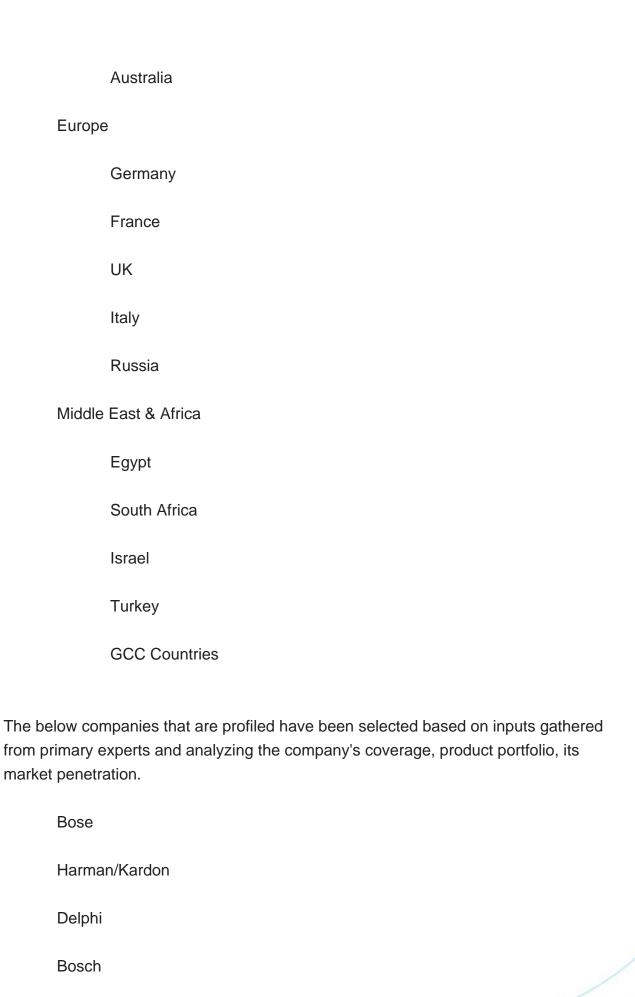
Market Segmentation:

Segmentation by type

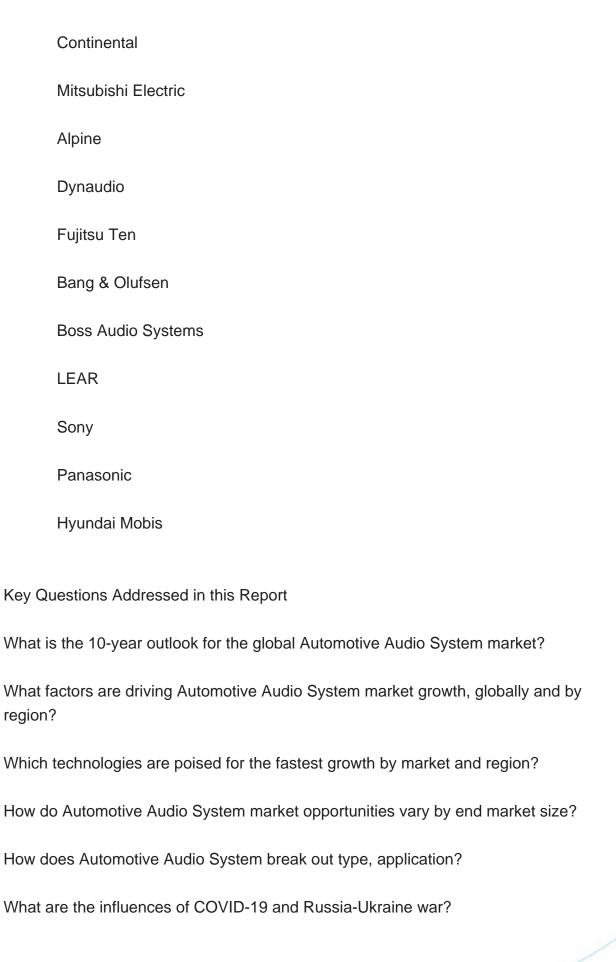














Contents

1 SCOPE OF THE REPORT

- 1.1 Market Introduction
- 1.2 Years Considered
- 1.3 Research Objectives
- 1.4 Market Research Methodology
- 1.5 Research Process and Data Source
- 1.6 Economic Indicators
- 1.7 Currency Considered
- 1.8 Market Estimation Caveats

2 EXECUTIVE SUMMARY

- 2.1 World Market Overview
 - 2.1.1 Global Automotive Audio System Annual Sales 2018-2029
- 2.1.2 World Current & Future Analysis for Automotive Audio System by Geographic Region, 2018, 2022 & 2029
- 2.1.3 World Current & Future Analysis for Automotive Audio System by Country/Region, 2018, 2022 & 2029
- 2.2 Automotive Audio System Segment by Type
 - 2.2.1 Radio
 - 2.2.2 Bluetooth
 - 2.2.3 CD
 - 2.2.4 Others
- 2.3 Automotive Audio System Sales by Type
 - 2.3.1 Global Automotive Audio System Sales Market Share by Type (2018-2023)
- 2.3.2 Global Automotive Audio System Revenue and Market Share by Type (2018-2023)
- 2.3.3 Global Automotive Audio System Sale Price by Type (2018-2023)
- 2.4 Automotive Audio System Segment by Application
 - 2.4.1 Passenger Vehicles
 - 2.4.2 Commercial Vehicles
- 2.5 Automotive Audio System Sales by Application
- 2.5.1 Global Automotive Audio System Sale Market Share by Application (2018-2023)
- 2.5.2 Global Automotive Audio System Revenue and Market Share by Application (2018-2023)
- 2.5.3 Global Automotive Audio System Sale Price by Application (2018-2023)



3 GLOBAL AUTOMOTIVE AUDIO SYSTEM BY COMPANY

- 3.1 Global Automotive Audio System Breakdown Data by Company
- 3.1.1 Global Automotive Audio System Annual Sales by Company (2018-2023)
- 3.1.2 Global Automotive Audio System Sales Market Share by Company (2018-2023)
- 3.2 Global Automotive Audio System Annual Revenue by Company (2018-2023)
 - 3.2.1 Global Automotive Audio System Revenue by Company (2018-2023)
- 3.2.2 Global Automotive Audio System Revenue Market Share by Company (2018-2023)
- 3.3 Global Automotive Audio System Sale Price by Company
- 3.4 Key Manufacturers Automotive Audio System Producing Area Distribution, Sales Area, Product Type
- 3.4.1 Key Manufacturers Automotive Audio System Product Location Distribution
- 3.4.2 Players Automotive Audio System Products Offered
- 3.5 Market Concentration Rate Analysis
 - 3.5.1 Competition Landscape Analysis
 - 3.5.2 Concentration Ratio (CR3, CR5 and CR10) & (2018-2023)
- 3.6 New Products and Potential Entrants
- 3.7 Mergers & Acquisitions, Expansion

4 WORLD HISTORIC REVIEW FOR AUTOMOTIVE AUDIO SYSTEM BY GEOGRAPHIC REGION

- 4.1 World Historic Automotive Audio System Market Size by Geographic Region (2018-2023)
- 4.1.1 Global Automotive Audio System Annual Sales by Geographic Region (2018-2023)
- 4.1.2 Global Automotive Audio System Annual Revenue by Geographic Region (2018-2023)
- 4.2 World Historic Automotive Audio System Market Size by Country/Region (2018-2023)
- 4.2.1 Global Automotive Audio System Annual Sales by Country/Region (2018-2023)
- 4.2.2 Global Automotive Audio System Annual Revenue by Country/Region (2018-2023)
- 4.3 Americas Automotive Audio System Sales Growth
- 4.4 APAC Automotive Audio System Sales Growth
- 4.5 Europe Automotive Audio System Sales Growth
- 4.6 Middle East & Africa Automotive Audio System Sales Growth



5 AMERICAS

- 5.1 Americas Automotive Audio System Sales by Country
 - 5.1.1 Americas Automotive Audio System Sales by Country (2018-2023)
- 5.1.2 Americas Automotive Audio System Revenue by Country (2018-2023)
- 5.2 Americas Automotive Audio System Sales by Type
- 5.3 Americas Automotive Audio System Sales by Application
- 5.4 United States
- 5.5 Canada
- 5.6 Mexico
- 5.7 Brazil

6 APAC

- 6.1 APAC Automotive Audio System Sales by Region
 - 6.1.1 APAC Automotive Audio System Sales by Region (2018-2023)
 - 6.1.2 APAC Automotive Audio System Revenue by Region (2018-2023)
- 6.2 APAC Automotive Audio System Sales by Type
- 6.3 APAC Automotive Audio System Sales by Application
- 6.4 China
- 6.5 Japan
- 6.6 South Korea
- 6.7 Southeast Asia
- 6.8 India
- 6.9 Australia
- 6.10 China Taiwan

7 EUROPE

- 7.1 Europe Automotive Audio System by Country
 - 7.1.1 Europe Automotive Audio System Sales by Country (2018-2023)
 - 7.1.2 Europe Automotive Audio System Revenue by Country (2018-2023)
- 7.2 Europe Automotive Audio System Sales by Type
- 7.3 Europe Automotive Audio System Sales by Application
- 7.4 Germany
- 7.5 France
- 7.6 UK
- 7.7 Italy



7.8 Russia

8 MIDDLE EAST & AFRICA

- 8.1 Middle East & Africa Automotive Audio System by Country
 - 8.1.1 Middle East & Africa Automotive Audio System Sales by Country (2018-2023)
- 8.1.2 Middle East & Africa Automotive Audio System Revenue by Country (2018-2023)
- 8.2 Middle East & Africa Automotive Audio System Sales by Type
- 8.3 Middle East & Africa Automotive Audio System Sales by Application
- 8.4 Egypt
- 8.5 South Africa
- 8.6 Israel
- 8.7 Turkey
- 8.8 GCC Countries

9 MARKET DRIVERS, CHALLENGES AND TRENDS

- 9.1 Market Drivers & Growth Opportunities
- 9.2 Market Challenges & Risks
- 9.3 Industry Trends

10 MANUFACTURING COST STRUCTURE ANALYSIS

- 10.1 Raw Material and Suppliers
- 10.2 Manufacturing Cost Structure Analysis of Automotive Audio System
- 10.3 Manufacturing Process Analysis of Automotive Audio System
- 10.4 Industry Chain Structure of Automotive Audio System

11 MARKETING, DISTRIBUTORS AND CUSTOMER

- 11.1 Sales Channel
 - 11.1.1 Direct Channels
 - 11.1.2 Indirect Channels
- 11.2 Automotive Audio System Distributors
- 11.3 Automotive Audio System Customer

12 WORLD FORECAST REVIEW FOR AUTOMOTIVE AUDIO SYSTEM BY GEOGRAPHIC REGION



- 12.1 Global Automotive Audio System Market Size Forecast by Region
 - 12.1.1 Global Automotive Audio System Forecast by Region (2024-2029)
- 12.1.2 Global Automotive Audio System Annual Revenue Forecast by Region (2024-2029)
- 12.2 Americas Forecast by Country
- 12.3 APAC Forecast by Region
- 12.4 Europe Forecast by Country
- 12.5 Middle East & Africa Forecast by Country
- 12.6 Global Automotive Audio System Forecast by Type
- 12.7 Global Automotive Audio System Forecast by Application

13 KEY PLAYERS ANALYSIS

- 13.1 Bose
 - 13.1.1 Bose Company Information
- 13.1.2 Bose Automotive Audio System Product Portfolios and Specifications
- 13.1.3 Bose Automotive Audio System Sales, Revenue, Price and Gross Margin (2018-2023)
 - 13.1.4 Bose Main Business Overview
 - 13.1.5 Bose Latest Developments
- 13.2 Harman/Kardon
 - 13.2.1 Harman/Kardon Company Information
 - 13.2.2 Harman/Kardon Automotive Audio System Product Portfolios and Specifications
- 13.2.3 Harman/Kardon Automotive Audio System Sales, Revenue, Price and Gross Margin (2018-2023)
 - 13.2.4 Harman/Kardon Main Business Overview
 - 13.2.5 Harman/Kardon Latest Developments
- 13.3 Delphi
 - 13.3.1 Delphi Company Information
 - 13.3.2 Delphi Automotive Audio System Product Portfolios and Specifications
- 13.3.3 Delphi Automotive Audio System Sales, Revenue, Price and Gross Margin (2018-2023)
 - 13.3.4 Delphi Main Business Overview
 - 13.3.5 Delphi Latest Developments
- 13.4 Bosch
 - 13.4.1 Bosch Company Information
 - 13.4.2 Bosch Automotive Audio System Product Portfolios and Specifications
- 13.4.3 Bosch Automotive Audio System Sales, Revenue, Price and Gross Margin (2018-2023)



- 13.4.4 Bosch Main Business Overview
- 13.4.5 Bosch Latest Developments
- 13.5 Continental
 - 13.5.1 Continental Company Information
 - 13.5.2 Continental Automotive Audio System Product Portfolios and Specifications
- 13.5.3 Continental Automotive Audio System Sales, Revenue, Price and Gross Margin (2018-2023)
 - 13.5.4 Continental Main Business Overview
 - 13.5.5 Continental Latest Developments
- 13.6 Mitsubishi Electric
 - 13.6.1 Mitsubishi Electric Company Information
- 13.6.2 Mitsubishi Electric Automotive Audio System Product Portfolios and Specifications
- 13.6.3 Mitsubishi Electric Automotive Audio System Sales, Revenue, Price and Gross Margin (2018-2023)
 - 13.6.4 Mitsubishi Electric Main Business Overview
 - 13.6.5 Mitsubishi Electric Latest Developments
- 13.7 Alpine
 - 13.7.1 Alpine Company Information
 - 13.7.2 Alpine Automotive Audio System Product Portfolios and Specifications
- 13.7.3 Alpine Automotive Audio System Sales, Revenue, Price and Gross Margin (2018-2023)
 - 13.7.4 Alpine Main Business Overview
 - 13.7.5 Alpine Latest Developments
- 13.8 Dynaudio
 - 13.8.1 Dynaudio Company Information
 - 13.8.2 Dynaudio Automotive Audio System Product Portfolios and Specifications
- 13.8.3 Dynaudio Automotive Audio System Sales, Revenue, Price and Gross Margin (2018-2023)
 - 13.8.4 Dynaudio Main Business Overview
 - 13.8.5 Dynaudio Latest Developments
- 13.9 Fujitsu Ten
 - 13.9.1 Fujitsu Ten Company Information
 - 13.9.2 Fujitsu Ten Automotive Audio System Product Portfolios and Specifications
- 13.9.3 Fujitsu Ten Automotive Audio System Sales, Revenue, Price and Gross Margin (2018-2023)
 - 13.9.4 Fujitsu Ten Main Business Overview
 - 13.9.5 Fujitsu Ten Latest Developments
- 13.10 Bang & Olufsen



- 13.10.1 Bang & Olufsen Company Information
- 13.10.2 Bang & Olufsen Automotive Audio System Product Portfolios and Specifications
- 13.10.3 Bang & Olufsen Automotive Audio System Sales, Revenue, Price and Gross Margin (2018-2023)
 - 13.10.4 Bang & Olufsen Main Business Overview
 - 13.10.5 Bang & Olufsen Latest Developments
- 13.11 Boss Audio Systems
 - 13.11.1 Boss Audio Systems Company Information
- 13.11.2 Boss Audio Systems Automotive Audio System Product Portfolios and Specifications
- 13.11.3 Boss Audio Systems Automotive Audio System Sales, Revenue, Price and Gross Margin (2018-2023)
 - 13.11.4 Boss Audio Systems Main Business Overview
 - 13.11.5 Boss Audio Systems Latest Developments
- 13.12 LEAR
 - 13.12.1 LEAR Company Information
 - 13.12.2 LEAR Automotive Audio System Product Portfolios and Specifications
- 13.12.3 LEAR Automotive Audio System Sales, Revenue, Price and Gross Margin (2018-2023)
 - 13.12.4 LEAR Main Business Overview
 - 13.12.5 LEAR Latest Developments
- 13.13 Sony
 - 13.13.1 Sony Company Information
 - 13.13.2 Sony Automotive Audio System Product Portfolios and Specifications
- 13.13.3 Sony Automotive Audio System Sales, Revenue, Price and Gross Margin (2018-2023)
 - 13.13.4 Sony Main Business Overview
 - 13.13.5 Sony Latest Developments
- 13.14 Panasonic
 - 13.14.1 Panasonic Company Information
 - 13.14.2 Panasonic Automotive Audio System Product Portfolios and Specifications
- 13.14.3 Panasonic Automotive Audio System Sales, Revenue, Price and Gross Margin (2018-2023)
 - 13.14.4 Panasonic Main Business Overview
 - 13.14.5 Panasonic Latest Developments
- 13.15 Hyundai Mobis
 - 13.15.1 Hyundai Mobis Company Information
- 13.15.2 Hyundai Mobis Automotive Audio System Product Portfolios and



Specifications

13.15.3 Hyundai Mobis Automotive Audio System Sales, Revenue, Price and Gross Margin (2018-2023)

13.15.4 Hyundai Mobis Main Business Overview

13.15.5 Hyundai Mobis Latest Developments

14 RESEARCH FINDINGS AND CONCLUSION



List Of Tables

LIST OF TABLES

- Table 1. Automotive Audio System Annual Sales CAGR by Geographic Region (2018, 2022 & 2029) & (\$ millions)
- Table 2. Automotive Audio System Annual Sales CAGR by Country/Region (2018, 2022 & 2029) & (\$ millions)
- Table 3. Major Players of Radio
- Table 4. Major Players of Bluetooth
- Table 5. Major Players of CD
- Table 6. Major Players of Others
- Table 7. Global Automotive Audio System Sales by Type (2018-2023) & (K Units)
- Table 8. Global Automotive Audio System Sales Market Share by Type (2018-2023)
- Table 9. Global Automotive Audio System Revenue by Type (2018-2023) & (\$ million)
- Table 10. Global Automotive Audio System Revenue Market Share by Type (2018-2023)
- Table 11. Global Automotive Audio System Sale Price by Type (2018-2023) & (US\$/Unit)
- Table 12. Global Automotive Audio System Sales by Application (2018-2023) & (K Units)
- Table 13. Global Automotive Audio System Sales Market Share by Application (2018-2023)
- Table 14. Global Automotive Audio System Revenue by Application (2018-2023)
- Table 15. Global Automotive Audio System Revenue Market Share by Application (2018-2023)
- Table 16. Global Automotive Audio System Sale Price by Application (2018-2023) & (US\$/Unit)
- Table 17. Global Automotive Audio System Sales by Company (2018-2023) & (K Units)
- Table 18. Global Automotive Audio System Sales Market Share by Company (2018-2023)
- Table 19. Global Automotive Audio System Revenue by Company (2018-2023) (\$ Millions)
- Table 20. Global Automotive Audio System Revenue Market Share by Company (2018-2023)
- Table 21. Global Automotive Audio System Sale Price by Company (2018-2023) & (US\$/Unit)
- Table 22. Key Manufacturers Automotive Audio System Producing Area Distribution and Sales Area



- Table 23. Players Automotive Audio System Products Offered
- Table 24. Automotive Audio System Concentration Ratio (CR3, CR5 and CR10) & (2018-2023)
- Table 25. New Products and Potential Entrants
- Table 26. Mergers & Acquisitions, Expansion
- Table 27. Global Automotive Audio System Sales by Geographic Region (2018-2023) & (K Units)
- Table 28. Global Automotive Audio System Sales Market Share Geographic Region (2018-2023)
- Table 29. Global Automotive Audio System Revenue by Geographic Region (2018-2023) & (\$ millions)
- Table 30. Global Automotive Audio System Revenue Market Share by Geographic Region (2018-2023)
- Table 31. Global Automotive Audio System Sales by Country/Region (2018-2023) & (K Units)
- Table 32. Global Automotive Audio System Sales Market Share by Country/Region (2018-2023)
- Table 33. Global Automotive Audio System Revenue by Country/Region (2018-2023) & (\$ millions)
- Table 34. Global Automotive Audio System Revenue Market Share by Country/Region (2018-2023)
- Table 35. Americas Automotive Audio System Sales by Country (2018-2023) & (K Units)
- Table 36. Americas Automotive Audio System Sales Market Share by Country (2018-2023)
- Table 37. Americas Automotive Audio System Revenue by Country (2018-2023) & (\$ Millions)
- Table 38. Americas Automotive Audio System Revenue Market Share by Country (2018-2023)
- Table 39. Americas Automotive Audio System Sales by Type (2018-2023) & (K Units)
- Table 40. Americas Automotive Audio System Sales by Application (2018-2023) & (K Units)
- Table 41. APAC Automotive Audio System Sales by Region (2018-2023) & (K Units)
- Table 42. APAC Automotive Audio System Sales Market Share by Region (2018-2023)
- Table 43. APAC Automotive Audio System Revenue by Region (2018-2023) & (\$ Millions)
- Table 44. APAC Automotive Audio System Revenue Market Share by Region (2018-2023)
- Table 45. APAC Automotive Audio System Sales by Type (2018-2023) & (K Units)



- Table 46. APAC Automotive Audio System Sales by Application (2018-2023) & (K Units)
- Table 47. Europe Automotive Audio System Sales by Country (2018-2023) & (K Units)
- Table 48. Europe Automotive Audio System Sales Market Share by Country (2018-2023)
- Table 49. Europe Automotive Audio System Revenue by Country (2018-2023) & (\$ Millions)
- Table 50. Europe Automotive Audio System Revenue Market Share by Country (2018-2023)
- Table 51. Europe Automotive Audio System Sales by Type (2018-2023) & (K Units)
- Table 52. Europe Automotive Audio System Sales by Application (2018-2023) & (K Units)
- Table 53. Middle East & Africa Automotive Audio System Sales by Country (2018-2023) & (K Units)
- Table 54. Middle East & Africa Automotive Audio System Sales Market Share by Country (2018-2023)
- Table 55. Middle East & Africa Automotive Audio System Revenue by Country (2018-2023) & (\$ Millions)
- Table 56. Middle East & Africa Automotive Audio System Revenue Market Share by Country (2018-2023)
- Table 57. Middle East & Africa Automotive Audio System Sales by Type (2018-2023) & (K Units)
- Table 58. Middle East & Africa Automotive Audio System Sales by Application (2018-2023) & (K Units)
- Table 59. Key Market Drivers & Growth Opportunities of Automotive Audio System
- Table 60. Key Market Challenges & Risks of Automotive Audio System
- Table 61. Key Industry Trends of Automotive Audio System
- Table 62. Automotive Audio System Raw Material
- Table 63. Key Suppliers of Raw Materials
- Table 64. Automotive Audio System Distributors List
- Table 65. Automotive Audio System Customer List
- Table 66. Global Automotive Audio System Sales Forecast by Region (2024-2029) & (K Units)
- Table 67. Global Automotive Audio System Revenue Forecast by Region (2024-2029) & (\$ millions)
- Table 68. Americas Automotive Audio System Sales Forecast by Country (2024-2029) & (K Units)
- Table 69. Americas Automotive Audio System Revenue Forecast by Country (2024-2029) & (\$ millions)



Table 70. APAC Automotive Audio System Sales Forecast by Region (2024-2029) & (K Units)

Table 71. APAC Automotive Audio System Revenue Forecast by Region (2024-2029) & (\$ millions)

Table 72. Europe Automotive Audio System Sales Forecast by Country (2024-2029) & (K Units)

Table 73. Europe Automotive Audio System Revenue Forecast by Country (2024-2029) & (\$ millions)

Table 74. Middle East & Africa Automotive Audio System Sales Forecast by Country (2024-2029) & (K Units)

Table 75. Middle East & Africa Automotive Audio System Revenue Forecast by Country (2024-2029) & (\$ millions)

Table 76. Global Automotive Audio System Sales Forecast by Type (2024-2029) & (K Units)

Table 77. Global Automotive Audio System Revenue Forecast by Type (2024-2029) & (\$ Millions)

Table 78. Global Automotive Audio System Sales Forecast by Application (2024-2029) & (K Units)

Table 79. Global Automotive Audio System Revenue Forecast by Application (2024-2029) & (\$ Millions)

Table 80. Bose Basic Information, Automotive Audio System Manufacturing Base, Sales Area and Its Competitors

Table 81. Bose Automotive Audio System Product Portfolios and Specifications

Table 82. Bose Automotive Audio System Sales (K Units), Revenue (\$ Million), Price (US\$/Unit) and Gross Margin (2018-2023)

Table 83. Bose Main Business

Table 84. Bose Latest Developments

Table 85. Harman/Kardon Basic Information, Automotive Audio System Manufacturing Base, Sales Area and Its Competitors

Table 86. Harman/Kardon Automotive Audio System Product Portfolios and Specifications

Table 87. Harman/Kardon Automotive Audio System Sales (K Units), Revenue (\$ Million), Price (US\$/Unit) and Gross Margin (2018-2023)

Table 88. Harman/Kardon Main Business

Table 89. Harman/Kardon Latest Developments

Table 90. Delphi Basic Information, Automotive Audio System Manufacturing Base,

Sales Area and Its Competitors

Table 91. Delphi Automotive Audio System Product Portfolios and Specifications

Table 92. Delphi Automotive Audio System Sales (K Units), Revenue (\$ Million), Price



(US\$/Unit) and Gross Margin (2018-2023)

Table 93. Delphi Main Business

Table 94. Delphi Latest Developments

Table 95. Bosch Basic Information, Automotive Audio System Manufacturing Base,

Sales Area and Its Competitors

Table 96. Bosch Automotive Audio System Product Portfolios and Specifications

Table 97. Bosch Automotive Audio System Sales (K Units), Revenue (\$ Million), Price (US\$/Unit) and Gross Margin (2018-2023)

Table 98. Bosch Main Business

Table 99. Bosch Latest Developments

Table 100. Continental Basic Information, Automotive Audio System Manufacturing

Base, Sales Area and Its Competitors

Table 101. Continental Automotive Audio System Product Portfolios and Specifications

Table 102. Continental Automotive Audio System Sales (K Units), Revenue (\$ Million),

Price (US\$/Unit) and Gross Margin (2018-2023)

Table 103. Continental Main Business

Table 104. Continental Latest Developments

Table 105. Mitsubishi Electric Basic Information, Automotive Audio System

Manufacturing Base, Sales Area and Its Competitors

Table 106. Mitsubishi Electric Automotive Audio System Product Portfolios and Specifications

Table 107. Mitsubishi Electric Automotive Audio System Sales (K Units), Revenue (\$

Million), Price (US\$/Unit) and Gross Margin (2018-2023)

Table 108. Mitsubishi Electric Main Business

Table 109. Mitsubishi Electric Latest Developments

Table 110. Alpine Basic Information, Automotive Audio System Manufacturing Base,

Sales Area and Its Competitors

Table 111. Alpine Automotive Audio System Product Portfolios and Specifications

Table 112. Alpine Automotive Audio System Sales (K Units), Revenue (\$ Million), Price

(US\$/Unit) and Gross Margin (2018-2023)

Table 113. Alpine Main Business

Table 114. Alpine Latest Developments

Table 115. Dynaudio Basic Information, Automotive Audio System Manufacturing Base,

Sales Area and Its Competitors

Table 116. Dynaudio Automotive Audio System Product Portfolios and Specifications

Table 117. Dynaudio Automotive Audio System Sales (K Units), Revenue (\$ Million),

Price (US\$/Unit) and Gross Margin (2018-2023)

Table 118. Dynaudio Main Business

Table 119. Dynaudio Latest Developments



Table 120. Fujitsu Ten Basic Information, Automotive Audio System Manufacturing

Base, Sales Area and Its Competitors

Table 121. Fujitsu Ten Automotive Audio System Product Portfolios and Specifications

Table 122. Fujitsu Ten Automotive Audio System Sales (K Units), Revenue (\$ Million),

Price (US\$/Unit) and Gross Margin (2018-2023)

Table 123. Fujitsu Ten Main Business

Table 124. Fujitsu Ten Latest Developments

Table 125. Bang & Olufsen Basic Information, Automotive Audio System Manufacturing

Base, Sales Area and Its Competitors

Table 126. Bang & Olufsen Automotive Audio System Product Portfolios and

Specifications

Table 127. Bang & Olufsen Automotive Audio System Sales (K Units), Revenue (\$

Million), Price (US\$/Unit) and Gross Margin (2018-2023)

Table 128. Bang & Olufsen Main Business

Table 129. Bang & Olufsen Latest Developments

Table 130. Boss Audio Systems Basic Information, Automotive Audio System

Manufacturing Base, Sales Area and Its Competitors

Table 131. Boss Audio Systems Automotive Audio System Product Portfolios and

Specifications

Table 132. Boss Audio Systems Automotive Audio System Sales (K Units), Revenue (\$

Million), Price (US\$/Unit) and Gross Margin (2018-2023)

Table 133. Boss Audio Systems Main Business

Table 134. Boss Audio Systems Latest Developments

Table 135. LEAR Basic Information, Automotive Audio System Manufacturing Base,

Sales Area and Its Competitors

Table 136. LEAR Automotive Audio System Product Portfolios and Specifications

Table 137. LEAR Automotive Audio System Sales (K Units), Revenue (\$ Million), Price

(US\$/Unit) and Gross Margin (2018-2023)

Table 138. LEAR Main Business

Table 139. LEAR Latest Developments

Table 140. Sony Basic Information, Automotive Audio System Manufacturing Base,

Sales Area and Its Competitors

Table 141. Sony Automotive Audio System Product Portfolios and Specifications

Table 142. Sony Automotive Audio System Sales (K Units), Revenue (\$ Million), Price

(US\$/Unit) and Gross Margin (2018-2023)

Table 143. Sony Main Business

Table 144. Sony Latest Developments

Table 145. Panasonic Basic Information, Automotive Audio System Manufacturing

Base, Sales Area and Its Competitors



Table 146. Panasonic Automotive Audio System Product Portfolios and Specifications

Table 147. Panasonic Automotive Audio System Sales (K Units), Revenue (\$ Million),

Price (US\$/Unit) and Gross Margin (2018-2023)

Table 148. Panasonic Main Business

Table 149. Panasonic Latest Developments

Table 150. Hyundai Mobis Basic Information, Automotive Audio System Manufacturing

Base, Sales Area and Its Competitors

Table 151. Hyundai Mobis Automotive Audio System Product Portfolios and

Specifications

Table 152. Hyundai Mobis Automotive Audio System Sales (K Units), Revenue (\$

Million), Price (US\$/Unit) and Gross Margin (2018-2023)

Table 153. Hyundai Mobis Main Business

Table 154. Hyundai Mobis Latest Developments



List Of Figures

LIST OF FIGURES

- Figure 1. Picture of Automotive Audio System
- Figure 2. Automotive Audio System Report Years Considered
- Figure 3. Research Objectives
- Figure 4. Research Methodology
- Figure 5. Research Process and Data Source
- Figure 6. Global Automotive Audio System Sales Growth Rate 2018-2029 (K Units)
- Figure 7. Global Automotive Audio System Revenue Growth Rate 2018-2029 (\$ Millions)
- Figure 8. Automotive Audio System Sales by Region (2018, 2022 & 2029) & (\$ Millions)
- Figure 9. Product Picture of Radio
- Figure 10. Product Picture of Bluetooth
- Figure 11. Product Picture of CD
- Figure 12. Product Picture of Others
- Figure 13. Global Automotive Audio System Sales Market Share by Type in 2022
- Figure 14. Global Automotive Audio System Revenue Market Share by Type (2018-2023)
- Figure 15. Automotive Audio System Consumed in Passenger Vehicles
- Figure 16. Global Automotive Audio System Market: Passenger Vehicles (2018-2023) & (K Units)
- Figure 17. Automotive Audio System Consumed in Commercial Vehicles
- Figure 18. Global Automotive Audio System Market: Commercial Vehicles (2018-2023) & (K Units)
- Figure 19. Global Automotive Audio System Sales Market Share by Application (2022)
- Figure 20. Global Automotive Audio System Revenue Market Share by Application in 2022
- Figure 21. Automotive Audio System Sales Market by Company in 2022 (K Units)
- Figure 22. Global Automotive Audio System Sales Market Share by Company in 2022
- Figure 23. Automotive Audio System Revenue Market by Company in 2022 (\$ Million)
- Figure 24. Global Automotive Audio System Revenue Market Share by Company in 2022
- Figure 25. Global Automotive Audio System Sales Market Share by Geographic Region (2018-2023)
- Figure 26. Global Automotive Audio System Revenue Market Share by Geographic Region in 2022
- Figure 27. Americas Automotive Audio System Sales 2018-2023 (K Units)



- Figure 28. Americas Automotive Audio System Revenue 2018-2023 (\$ Millions)
- Figure 29. APAC Automotive Audio System Sales 2018-2023 (K Units)
- Figure 30. APAC Automotive Audio System Revenue 2018-2023 (\$ Millions)
- Figure 31. Europe Automotive Audio System Sales 2018-2023 (K Units)
- Figure 32. Europe Automotive Audio System Revenue 2018-2023 (\$ Millions)
- Figure 33. Middle East & Africa Automotive Audio System Sales 2018-2023 (K Units)
- Figure 34. Middle East & Africa Automotive Audio System Revenue 2018-2023 (\$ Millions)
- Figure 35. Americas Automotive Audio System Sales Market Share by Country in 2022
- Figure 36. Americas Automotive Audio System Revenue Market Share by Country in 2022
- Figure 37. Americas Automotive Audio System Sales Market Share by Type (2018-2023)
- Figure 38. Americas Automotive Audio System Sales Market Share by Application (2018-2023)
- Figure 39. United States Automotive Audio System Revenue Growth 2018-2023 (\$ Millions)
- Figure 40. Canada Automotive Audio System Revenue Growth 2018-2023 (\$ Millions)
- Figure 41. Mexico Automotive Audio System Revenue Growth 2018-2023 (\$ Millions)
- Figure 42. Brazil Automotive Audio System Revenue Growth 2018-2023 (\$ Millions)
- Figure 43. APAC Automotive Audio System Sales Market Share by Region in 2022
- Figure 44. APAC Automotive Audio System Revenue Market Share by Regions in 2022
- Figure 45. APAC Automotive Audio System Sales Market Share by Type (2018-2023)
- Figure 46. APAC Automotive Audio System Sales Market Share by Application (2018-2023)
- Figure 47. China Automotive Audio System Revenue Growth 2018-2023 (\$ Millions)
- Figure 48. Japan Automotive Audio System Revenue Growth 2018-2023 (\$ Millions)
- Figure 49. South Korea Automotive Audio System Revenue Growth 2018-2023 (\$ Millions)
- Figure 50. Southeast Asia Automotive Audio System Revenue Growth 2018-2023 (\$ Millions)
- Figure 51. India Automotive Audio System Revenue Growth 2018-2023 (\$ Millions)
- Figure 52. Australia Automotive Audio System Revenue Growth 2018-2023 (\$ Millions)
- Figure 53. China Taiwan Automotive Audio System Revenue Growth 2018-2023 (\$ Millions)
- Figure 54. Europe Automotive Audio System Sales Market Share by Country in 2022
- Figure 55. Europe Automotive Audio System Revenue Market Share by Country in 2022
- Figure 56. Europe Automotive Audio System Sales Market Share by Type (2018-2023)
- Figure 57. Europe Automotive Audio System Sales Market Share by Application



(2018-2023)

Figure 58. Germany Automotive Audio System Revenue Growth 2018-2023 (\$ Millions)

Figure 59. France Automotive Audio System Revenue Growth 2018-2023 (\$ Millions)

Figure 60. UK Automotive Audio System Revenue Growth 2018-2023 (\$ Millions)

Figure 61. Italy Automotive Audio System Revenue Growth 2018-2023 (\$ Millions)

Figure 62. Russia Automotive Audio System Revenue Growth 2018-2023 (\$ Millions)

Figure 63. Middle East & Africa Automotive Audio System Sales Market Share by Country in 2022

Figure 64. Middle East & Africa Automotive Audio System Revenue Market Share by Country in 2022

Figure 65. Middle East & Africa Automotive Audio System Sales Market Share by Type (2018-2023)

Figure 66. Middle East & Africa Automotive Audio System Sales Market Share by Application (2018-2023)

Figure 67. Egypt Automotive Audio System Revenue Growth 2018-2023 (\$ Millions)

Figure 68. South Africa Automotive Audio System Revenue Growth 2018-2023 (\$ Millions)

Figure 69. Israel Automotive Audio System Revenue Growth 2018-2023 (\$ Millions)

Figure 70. Turkey Automotive Audio System Revenue Growth 2018-2023 (\$ Millions)

Figure 71. GCC Country Automotive Audio System Revenue Growth 2018-2023 (\$ Millions)

Figure 72. Manufacturing Cost Structure Analysis of Automotive Audio System in 2022

Figure 73. Manufacturing Process Analysis of Automotive Audio System

Figure 74. Industry Chain Structure of Automotive Audio System

Figure 75. Channels of Distribution

Figure 76. Global Automotive Audio System Sales Market Forecast by Region (2024-2029)

Figure 77. Global Automotive Audio System Revenue Market Share Forecast by Region (2024-2029)

Figure 78. Global Automotive Audio System Sales Market Share Forecast by Type (2024-2029)

Figure 79. Global Automotive Audio System Revenue Market Share Forecast by Type (2024-2029)

Figure 80. Global Automotive Audio System Sales Market Share Forecast by Application (2024-2029)

Figure 81. Global Automotive Audio System Revenue Market Share Forecast by Application (2024-2029)



I would like to order

Product name: Global Automotive Audio System Market Growth 2023-2029

Product link: https://marketpublishers.com/r/GA5E69FB8922EN.html

Price: US\$ 3,660.00 (Single User License / Electronic Delivery)

If you want to order Corporate License or Hard Copy, please, contact our Customer

Service:

info@marketpublishers.com

Payment

To pay by Credit Card (Visa, MasterCard, American Express, PayPal), please, click button on product page https://marketpublishers.com/r/GA5E69FB8922EN.html

To pay by Wire Transfer, please, fill in your contact details in the form below:

First name:	
Last name:	
Email:	
Company:	
Address:	
City:	
Zip code:	
Country:	
Tel:	
Fax:	
Your message:	
	**All fields are required
	Custumer signature

Please, note that by ordering from marketpublishers.com you are agreeing to our Terms & Conditions at https://marketpublishers.com/docs/terms.html

To place an order via fax simply print this form, fill in the information below and fax the completed form to +44 20 7900 3970