

Global Automotive Air Brake Hose Market Growth 2023-2029

https://marketpublishers.com/r/G29C7685ADC6EN.html

Date: December 2023

Pages: 106

Price: US\$ 3,660.00 (Single User License)

ID: G29C7685ADC6EN

Abstracts

The report requires updating with new data and is sent in 48 hours after order is placed.

According to our LPI (LP Information) latest study, the global Automotive Air Brake Hose market size was valued at US\$ million in 2022. With growing demand in downstream market, the Automotive Air Brake Hose is forecast to a readjusted size of US\$ million by 2029 with a CAGR of % during review period.

The research report highlights the growth potential of the global Automotive Air Brake Hose market. Automotive Air Brake Hose are expected to show stable growth in the future market. However, product differentiation, reducing costs, and supply chain optimization remain crucial for the widespread adoption of Automotive Air Brake Hose. Market players need to invest in research and development, forge strategic partnerships, and align their offerings with evolving consumer preferences to capitalize on the immense opportunities presented by the Automotive Air Brake Hose market.

Key Features:

The report on Automotive Air Brake Hose market reflects various aspects and provide valuable insights into the industry.

Market Size and Growth: The research report provide an overview of the current size and growth of the Automotive Air Brake Hose market. It may include historical data, market segmentation by Type (e.g., Nylon, Rubber), and regional breakdowns.

Market Drivers and Challenges: The report can identify and analyse the factors driving the growth of the Automotive Air Brake Hose market, such as government regulations,



environmental concerns, technological advancements, and changing consumer preferences. It can also highlight the challenges faced by the industry, including infrastructure limitations, range anxiety, and high upfront costs.

Competitive Landscape: The research report provides analysis of the competitive landscape within the Automotive Air Brake Hose market. It includes profiles of key players, their market share, strategies, and product offerings. The report can also highlight emerging players and their potential impact on the market.

Technological Developments: The research report can delve into the latest technological developments in the Automotive Air Brake Hose industry. This include advancements in Automotive Air Brake Hose technology, Automotive Air Brake Hose new entrants, Automotive Air Brake Hose new investment, and other innovations that are shaping the future of Automotive Air Brake Hose.

Downstream Procumbent Preference: The report can shed light on customer procumbent behaviour and adoption trends in the Automotive Air Brake Hose market. It includes factors influencing customer 'purchasing decisions, preferences for Automotive Air Brake Hose product.

Government Policies and Incentives: The research report analyse the impact of government policies and incentives on the Automotive Air Brake Hose market. This may include an assessment of regulatory frameworks, subsidies, tax incentives, and other measures aimed at promoting Automotive Air Brake Hose market. The report also evaluates the effectiveness of these policies in driving market growth.

Environmental Impact and Sustainability: The research report assess the environmental impact and sustainability aspects of the Automotive Air Brake Hose market.

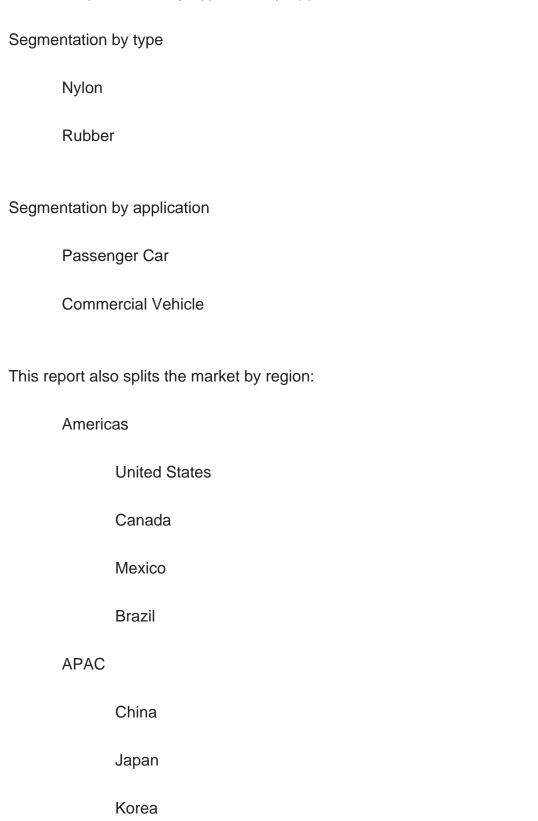
Market Forecasts and Future Outlook: Based on the analysis conducted, the research report provide market forecasts and outlook for the Automotive Air Brake Hose industry. This includes projections of market size, growth rates, regional trends, and predictions on technological advancements and policy developments.

Recommendations and Opportunities: The report conclude with recommendations for industry stakeholders, policymakers, and investors. It highlights potential opportunities for market players to capitalize on emerging trends, overcome challenges, and contribute to the growth and development of the Automotive Air Brake Hose market.




Market Segmentation:

Automotive Air Brake Hose market is split by Type and by Application. For the period 2018-2029, the growth among segments provides accurate calculations and forecasts for consumption value by Type, and by Application in terms of volume and value.





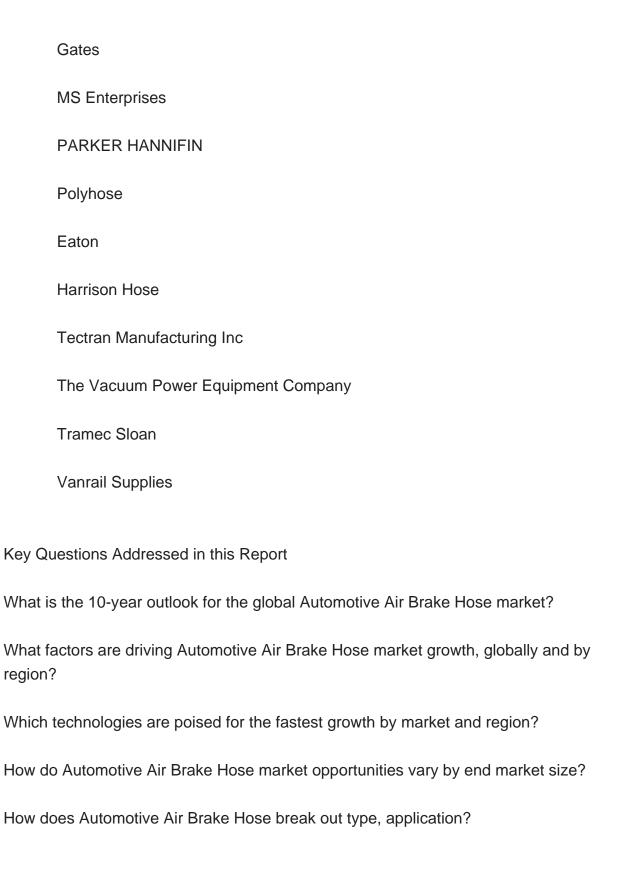


The below companies that are profiled have been selected based on inputs gathered from primary experts and analyzing the company's coverage, product portfolio, its market penetration.

Continental

Dayco







Contents

1 SCOPE OF THE REPORT

- 1.1 Market Introduction
- 1.2 Years Considered
- 1.3 Research Objectives
- 1.4 Market Research Methodology
- 1.5 Research Process and Data Source
- 1.6 Economic Indicators
- 1.7 Currency Considered
- 1.8 Market Estimation Caveats

2 EXECUTIVE SUMMARY

- 2.1 World Market Overview
 - 2.1.1 Global Automotive Air Brake Hose Annual Sales 2018-2029
- 2.1.2 World Current & Future Analysis for Automotive Air Brake Hose by Geographic Region, 2018, 2022 & 2029
- 2.1.3 World Current & Future Analysis for Automotive Air Brake Hose by Country/Region, 2018, 2022 & 2029
- 2.2 Automotive Air Brake Hose Segment by Type
 - 2.2.1 Nylon
 - 2.2.2 Rubber
- 2.3 Automotive Air Brake Hose Sales by Type
 - 2.3.1 Global Automotive Air Brake Hose Sales Market Share by Type (2018-2023)
- 2.3.2 Global Automotive Air Brake Hose Revenue and Market Share by Type (2018-2023)
 - 2.3.3 Global Automotive Air Brake Hose Sale Price by Type (2018-2023)
- 2.4 Automotive Air Brake Hose Segment by Application
 - 2.4.1 Passenger Car
 - 2.4.2 Commercial Vehicle
- 2.5 Automotive Air Brake Hose Sales by Application
- 2.5.1 Global Automotive Air Brake Hose Sale Market Share by Application (2018-2023)
- 2.5.2 Global Automotive Air Brake Hose Revenue and Market Share by Application (2018-2023)
- 2.5.3 Global Automotive Air Brake Hose Sale Price by Application (2018-2023)



3 GLOBAL AUTOMOTIVE AIR BRAKE HOSE BY COMPANY

- 3.1 Global Automotive Air Brake Hose Breakdown Data by Company
- 3.1.1 Global Automotive Air Brake Hose Annual Sales by Company (2018-2023)
- 3.1.2 Global Automotive Air Brake Hose Sales Market Share by Company (2018-2023)
- 3.2 Global Automotive Air Brake Hose Annual Revenue by Company (2018-2023)
 - 3.2.1 Global Automotive Air Brake Hose Revenue by Company (2018-2023)
- 3.2.2 Global Automotive Air Brake Hose Revenue Market Share by Company (2018-2023)
- 3.3 Global Automotive Air Brake Hose Sale Price by Company
- 3.4 Key Manufacturers Automotive Air Brake Hose Producing Area Distribution, Sales Area, Product Type
 - 3.4.1 Key Manufacturers Automotive Air Brake Hose Product Location Distribution
- 3.4.2 Players Automotive Air Brake Hose Products Offered
- 3.5 Market Concentration Rate Analysis
 - 3.5.1 Competition Landscape Analysis
 - 3.5.2 Concentration Ratio (CR3, CR5 and CR10) & (2018-2023)
- 3.6 New Products and Potential Entrants
- 3.7 Mergers & Acquisitions, Expansion

4 WORLD HISTORIC REVIEW FOR AUTOMOTIVE AIR BRAKE HOSE BY GEOGRAPHIC REGION

- 4.1 World Historic Automotive Air Brake Hose Market Size by Geographic Region (2018-2023)
- 4.1.1 Global Automotive Air Brake Hose Annual Sales by Geographic Region (2018-2023)
- 4.1.2 Global Automotive Air Brake Hose Annual Revenue by Geographic Region (2018-2023)
- 4.2 World Historic Automotive Air Brake Hose Market Size by Country/Region (2018-2023)
 - 4.2.1 Global Automotive Air Brake Hose Annual Sales by Country/Region (2018-2023)
- 4.2.2 Global Automotive Air Brake Hose Annual Revenue by Country/Region (2018-2023)
- 4.3 Americas Automotive Air Brake Hose Sales Growth
- 4.4 APAC Automotive Air Brake Hose Sales Growth
- 4.5 Europe Automotive Air Brake Hose Sales Growth
- 4.6 Middle East & Africa Automotive Air Brake Hose Sales Growth



5 AMERICAS

- 5.1 Americas Automotive Air Brake Hose Sales by Country
 - 5.1.1 Americas Automotive Air Brake Hose Sales by Country (2018-2023)
 - 5.1.2 Americas Automotive Air Brake Hose Revenue by Country (2018-2023)
- 5.2 Americas Automotive Air Brake Hose Sales by Type
- 5.3 Americas Automotive Air Brake Hose Sales by Application
- 5.4 United States
- 5.5 Canada
- 5.6 Mexico
- 5.7 Brazil

6 APAC

- 6.1 APAC Automotive Air Brake Hose Sales by Region
 - 6.1.1 APAC Automotive Air Brake Hose Sales by Region (2018-2023)
 - 6.1.2 APAC Automotive Air Brake Hose Revenue by Region (2018-2023)
- 6.2 APAC Automotive Air Brake Hose Sales by Type
- 6.3 APAC Automotive Air Brake Hose Sales by Application
- 6.4 China
- 6.5 Japan
- 6.6 South Korea
- 6.7 Southeast Asia
- 6.8 India
- 6.9 Australia
- 6.10 China Taiwan

7 EUROPE

- 7.1 Europe Automotive Air Brake Hose by Country
 - 7.1.1 Europe Automotive Air Brake Hose Sales by Country (2018-2023)
 - 7.1.2 Europe Automotive Air Brake Hose Revenue by Country (2018-2023)
- 7.2 Europe Automotive Air Brake Hose Sales by Type
- 7.3 Europe Automotive Air Brake Hose Sales by Application
- 7.4 Germany
- 7.5 France
- 7.6 UK
- 7.7 Italy
- 7.8 Russia



8 MIDDLE EAST & AFRICA

- 8.1 Middle East & Africa Automotive Air Brake Hose by Country
 - 8.1.1 Middle East & Africa Automotive Air Brake Hose Sales by Country (2018-2023)
- 8.1.2 Middle East & Africa Automotive Air Brake Hose Revenue by Country (2018-2023)
- 8.2 Middle East & Africa Automotive Air Brake Hose Sales by Type
- 8.3 Middle East & Africa Automotive Air Brake Hose Sales by Application
- 8.4 Egypt
- 8.5 South Africa
- 8.6 Israel
- 8.7 Turkey
- 8.8 GCC Countries

9 MARKET DRIVERS, CHALLENGES AND TRENDS

- 9.1 Market Drivers & Growth Opportunities
- 9.2 Market Challenges & Risks
- 9.3 Industry Trends

10 MANUFACTURING COST STRUCTURE ANALYSIS

- 10.1 Raw Material and Suppliers
- 10.2 Manufacturing Cost Structure Analysis of Automotive Air Brake Hose
- 10.3 Manufacturing Process Analysis of Automotive Air Brake Hose
- 10.4 Industry Chain Structure of Automotive Air Brake Hose

11 MARKETING, DISTRIBUTORS AND CUSTOMER

- 11.1 Sales Channel
 - 11.1.1 Direct Channels
 - 11.1.2 Indirect Channels
- 11.2 Automotive Air Brake Hose Distributors
- 11.3 Automotive Air Brake Hose Customer

12 WORLD FORECAST REVIEW FOR AUTOMOTIVE AIR BRAKE HOSE BY GEOGRAPHIC REGION



- 12.1 Global Automotive Air Brake Hose Market Size Forecast by Region
 - 12.1.1 Global Automotive Air Brake Hose Forecast by Region (2024-2029)
- 12.1.2 Global Automotive Air Brake Hose Annual Revenue Forecast by Region (2024-2029)
- 12.2 Americas Forecast by Country
- 12.3 APAC Forecast by Region
- 12.4 Europe Forecast by Country
- 12.5 Middle East & Africa Forecast by Country
- 12.6 Global Automotive Air Brake Hose Forecast by Type
- 12.7 Global Automotive Air Brake Hose Forecast by Application

13 KEY PLAYERS ANALYSIS

- 13.1 Continental
 - 13.1.1 Continental Company Information
- 13.1.2 Continental Automotive Air Brake Hose Product Portfolios and Specifications
- 13.1.3 Continental Automotive Air Brake Hose Sales, Revenue, Price and Gross Margin (2018-2023)
 - 13.1.4 Continental Main Business Overview
 - 13.1.5 Continental Latest Developments
- 13.2 Dayco
 - 13.2.1 Dayco Company Information
 - 13.2.2 Dayco Automotive Air Brake Hose Product Portfolios and Specifications
- 13.2.3 Dayco Automotive Air Brake Hose Sales, Revenue, Price and Gross Margin (2018-2023)
 - 13.2.4 Dayco Main Business Overview
 - 13.2.5 Dayco Latest Developments
- 13.3 Gates
 - 13.3.1 Gates Company Information
 - 13.3.2 Gates Automotive Air Brake Hose Product Portfolios and Specifications
- 13.3.3 Gates Automotive Air Brake Hose Sales, Revenue, Price and Gross Margin (2018-2023)
 - 13.3.4 Gates Main Business Overview
 - 13.3.5 Gates Latest Developments
- 13.4 MS Enterprises
 - 13.4.1 MS Enterprises Company Information
- 13.4.2 MS Enterprises Automotive Air Brake Hose Product Portfolios and Specifications
 - 13.4.3 MS Enterprises Automotive Air Brake Hose Sales, Revenue, Price and Gross



Margin (2018-2023)

- 13.4.4 MS Enterprises Main Business Overview
- 13.4.5 MS Enterprises Latest Developments
- 13.5 PARKER HANNIFIN
- 13.5.1 PARKER HANNIFIN Company Information
- 13.5.2 PARKER HANNIFIN Automotive Air Brake Hose Product Portfolios and Specifications
- 13.5.3 PARKER HANNIFIN Automotive Air Brake Hose Sales, Revenue, Price and Gross Margin (2018-2023)
 - 13.5.4 PARKER HANNIFIN Main Business Overview
 - 13.5.5 PARKER HANNIFIN Latest Developments
- 13.6 Polyhose
 - 13.6.1 Polyhose Company Information
- 13.6.2 Polyhose Automotive Air Brake Hose Product Portfolios and Specifications
- 13.6.3 Polyhose Automotive Air Brake Hose Sales, Revenue, Price and Gross Margin (2018-2023)
 - 13.6.4 Polyhose Main Business Overview
 - 13.6.5 Polyhose Latest Developments
- 13.7 Eaton
 - 13.7.1 Eaton Company Information
 - 13.7.2 Eaton Automotive Air Brake Hose Product Portfolios and Specifications
- 13.7.3 Eaton Automotive Air Brake Hose Sales, Revenue, Price and Gross Margin (2018-2023)
 - 13.7.4 Eaton Main Business Overview
 - 13.7.5 Eaton Latest Developments
- 13.8 Harrison Hose
 - 13.8.1 Harrison Hose Company Information
 - 13.8.2 Harrison Hose Automotive Air Brake Hose Product Portfolios and Specifications
- 13.8.3 Harrison Hose Automotive Air Brake Hose Sales, Revenue, Price and Gross Margin (2018-2023)
 - 13.8.4 Harrison Hose Main Business Overview
 - 13.8.5 Harrison Hose Latest Developments
- 13.9 Tectran Manufacturing Inc
 - 13.9.1 Tectran Manufacturing Inc Company Information
- 13.9.2 Tectran Manufacturing Inc Automotive Air Brake Hose Product Portfolios and Specifications
- 13.9.3 Tectran Manufacturing Inc Automotive Air Brake Hose Sales, Revenue, Price and Gross Margin (2018-2023)
 - 13.9.4 Tectran Manufacturing Inc Main Business Overview



- 13.9.5 Tectran Manufacturing Inc Latest Developments
- 13.10 The Vacuum Power Equipment Company
- 13.10.1 The Vacuum Power Equipment Company Company Information
- 13.10.2 The Vacuum Power Equipment Company Automotive Air Brake Hose Product Portfolios and Specifications
- 13.10.3 The Vacuum Power Equipment Company Automotive Air Brake Hose Sales, Revenue, Price and Gross Margin (2018-2023)
 - 13.10.4 The Vacuum Power Equipment Company Main Business Overview
- 13.10.5 The Vacuum Power Equipment Company Latest Developments
- 13.11 Tramec Sloan
 - 13.11.1 Tramec Sloan Company Information
- 13.11.2 Tramec Sloan Automotive Air Brake Hose Product Portfolios and Specifications
- 13.11.3 Tramec Sloan Automotive Air Brake Hose Sales, Revenue, Price and Gross Margin (2018-2023)
 - 13.11.4 Tramec Sloan Main Business Overview
 - 13.11.5 Tramec Sloan Latest Developments
- 13.12 Vanrail Supplies
 - 13.12.1 Vanrail Supplies Company Information
- 13.12.2 Vanrail Supplies Automotive Air Brake Hose Product Portfolios and Specifications
- 13.12.3 Vanrail Supplies Automotive Air Brake Hose Sales, Revenue, Price and Gross Margin (2018-2023)
 - 13.12.4 Vanrail Supplies Main Business Overview
 - 13.12.5 Vanrail Supplies Latest Developments

14 RESEARCH FINDINGS AND CONCLUSION



List Of Tables

LIST OF TABLES

- Table 1. Automotive Air Brake Hose Annual Sales CAGR by Geographic Region (2018, 2022 & 2029) & (\$ millions)
- Table 2. Automotive Air Brake Hose Annual Sales CAGR by Country/Region (2018, 2022 & 2029) & (\$ millions)
- Table 3. Major Players of Nylon
- Table 4. Major Players of Rubber
- Table 5. Global Automotive Air Brake Hose Sales by Type (2018-2023) & (K Units)
- Table 6. Global Automotive Air Brake Hose Sales Market Share by Type (2018-2023)
- Table 7. Global Automotive Air Brake Hose Revenue by Type (2018-2023) & (\$ million)
- Table 8. Global Automotive Air Brake Hose Revenue Market Share by Type (2018-2023)
- Table 9. Global Automotive Air Brake Hose Sale Price by Type (2018-2023) & (US\$/Unit)
- Table 10. Global Automotive Air Brake Hose Sales by Application (2018-2023) & (K Units)
- Table 11. Global Automotive Air Brake Hose Sales Market Share by Application (2018-2023)
- Table 12. Global Automotive Air Brake Hose Revenue by Application (2018-2023)
- Table 13. Global Automotive Air Brake Hose Revenue Market Share by Application (2018-2023)
- Table 14. Global Automotive Air Brake Hose Sale Price by Application (2018-2023) & (US\$/Unit)
- Table 15. Global Automotive Air Brake Hose Sales by Company (2018-2023) & (K Units)
- Table 16. Global Automotive Air Brake Hose Sales Market Share by Company (2018-2023)
- Table 17. Global Automotive Air Brake Hose Revenue by Company (2018-2023) (\$ Millions)
- Table 18. Global Automotive Air Brake Hose Revenue Market Share by Company (2018-2023)
- Table 19. Global Automotive Air Brake Hose Sale Price by Company (2018-2023) & (US\$/Unit)
- Table 20. Key Manufacturers Automotive Air Brake Hose Producing Area Distribution and Sales Area
- Table 21. Players Automotive Air Brake Hose Products Offered



- Table 22. Automotive Air Brake Hose Concentration Ratio (CR3, CR5 and CR10) & (2018-2023)
- Table 23. New Products and Potential Entrants
- Table 24. Mergers & Acquisitions, Expansion
- Table 25. Global Automotive Air Brake Hose Sales by Geographic Region (2018-2023) & (K Units)
- Table 26. Global Automotive Air Brake Hose Sales Market Share Geographic Region (2018-2023)
- Table 27. Global Automotive Air Brake Hose Revenue by Geographic Region (2018-2023) & (\$ millions)
- Table 28. Global Automotive Air Brake Hose Revenue Market Share by Geographic Region (2018-2023)
- Table 29. Global Automotive Air Brake Hose Sales by Country/Region (2018-2023) & (K Units)
- Table 30. Global Automotive Air Brake Hose Sales Market Share by Country/Region (2018-2023)
- Table 31. Global Automotive Air Brake Hose Revenue by Country/Region (2018-2023) & (\$ millions)
- Table 32. Global Automotive Air Brake Hose Revenue Market Share by Country/Region (2018-2023)
- Table 33. Americas Automotive Air Brake Hose Sales by Country (2018-2023) & (K Units)
- Table 34. Americas Automotive Air Brake Hose Sales Market Share by Country (2018-2023)
- Table 35. Americas Automotive Air Brake Hose Revenue by Country (2018-2023) & (\$ Millions)
- Table 36. Americas Automotive Air Brake Hose Revenue Market Share by Country (2018-2023)
- Table 37. Americas Automotive Air Brake Hose Sales by Type (2018-2023) & (K Units)
- Table 38. Americas Automotive Air Brake Hose Sales by Application (2018-2023) & (K Units)
- Table 39. APAC Automotive Air Brake Hose Sales by Region (2018-2023) & (K Units)
- Table 40. APAC Automotive Air Brake Hose Sales Market Share by Region (2018-2023)
- Table 41. APAC Automotive Air Brake Hose Revenue by Region (2018-2023) & (\$ Millions)
- Table 42. APAC Automotive Air Brake Hose Revenue Market Share by Region (2018-2023)
- Table 43. APAC Automotive Air Brake Hose Sales by Type (2018-2023) & (K Units)



- Table 44. APAC Automotive Air Brake Hose Sales by Application (2018-2023) & (K Units)
- Table 45. Europe Automotive Air Brake Hose Sales by Country (2018-2023) & (K Units)
- Table 46. Europe Automotive Air Brake Hose Sales Market Share by Country (2018-2023)
- Table 47. Europe Automotive Air Brake Hose Revenue by Country (2018-2023) & (\$ Millions)
- Table 48. Europe Automotive Air Brake Hose Revenue Market Share by Country (2018-2023)
- Table 49. Europe Automotive Air Brake Hose Sales by Type (2018-2023) & (K Units)
- Table 50. Europe Automotive Air Brake Hose Sales by Application (2018-2023) & (K Units)
- Table 51. Middle East & Africa Automotive Air Brake Hose Sales by Country (2018-2023) & (K Units)
- Table 52. Middle East & Africa Automotive Air Brake Hose Sales Market Share by Country (2018-2023)
- Table 53. Middle East & Africa Automotive Air Brake Hose Revenue by Country (2018-2023) & (\$ Millions)
- Table 54. Middle East & Africa Automotive Air Brake Hose Revenue Market Share by Country (2018-2023)
- Table 55. Middle East & Africa Automotive Air Brake Hose Sales by Type (2018-2023) & (K Units)
- Table 56. Middle East & Africa Automotive Air Brake Hose Sales by Application (2018-2023) & (K Units)
- Table 57. Key Market Drivers & Growth Opportunities of Automotive Air Brake Hose
- Table 58. Key Market Challenges & Risks of Automotive Air Brake Hose
- Table 59. Key Industry Trends of Automotive Air Brake Hose
- Table 60. Automotive Air Brake Hose Raw Material
- Table 61. Key Suppliers of Raw Materials
- Table 62. Automotive Air Brake Hose Distributors List
- Table 63. Automotive Air Brake Hose Customer List
- Table 64. Global Automotive Air Brake Hose Sales Forecast by Region (2024-2029) & (K Units)
- Table 65. Global Automotive Air Brake Hose Revenue Forecast by Region (2024-2029) & (\$ millions)
- Table 66. Americas Automotive Air Brake Hose Sales Forecast by Country (2024-2029) & (K Units)
- Table 67. Americas Automotive Air Brake Hose Revenue Forecast by Country (2024-2029) & (\$ millions)



Table 68. APAC Automotive Air Brake Hose Sales Forecast by Region (2024-2029) & (K Units)

Table 69. APAC Automotive Air Brake Hose Revenue Forecast by Region (2024-2029) & (\$ millions)

Table 70. Europe Automotive Air Brake Hose Sales Forecast by Country (2024-2029) & (K Units)

Table 71. Europe Automotive Air Brake Hose Revenue Forecast by Country (2024-2029) & (\$ millions)

Table 72. Middle East & Africa Automotive Air Brake Hose Sales Forecast by Country (2024-2029) & (K Units)

Table 73. Middle East & Africa Automotive Air Brake Hose Revenue Forecast by Country (2024-2029) & (\$ millions)

Table 74. Global Automotive Air Brake Hose Sales Forecast by Type (2024-2029) & (K Units)

Table 75. Global Automotive Air Brake Hose Revenue Forecast by Type (2024-2029) & (\$ Millions)

Table 76. Global Automotive Air Brake Hose Sales Forecast by Application (2024-2029) & (K Units)

Table 77. Global Automotive Air Brake Hose Revenue Forecast by Application (2024-2029) & (\$ Millions)

Table 78. Continental Basic Information, Automotive Air Brake Hose Manufacturing Base, Sales Area and Its Competitors

Table 79. Continental Automotive Air Brake Hose Product Portfolios and Specifications

Table 80. Continental Automotive Air Brake Hose Sales (K Units), Revenue (\$ Million),

Price (US\$/Unit) and Gross Margin (2018-2023)

Table 81. Continental Main Business

Table 82. Continental Latest Developments

Table 83. Dayco Basic Information, Automotive Air Brake Hose Manufacturing Base,

Sales Area and Its Competitors

Table 84. Dayco Automotive Air Brake Hose Product Portfolios and Specifications

Table 85. Dayco Automotive Air Brake Hose Sales (K Units), Revenue (\$ Million), Price (US\$/Unit) and Gross Margin (2018-2023)

Table 86. Dayco Main Business

Table 87. Dayco Latest Developments

Table 88. Gates Basic Information, Automotive Air Brake Hose Manufacturing Base, Sales Area and Its Competitors

Table 89. Gates Automotive Air Brake Hose Product Portfolios and Specifications

Table 90. Gates Automotive Air Brake Hose Sales (K Units), Revenue (\$ Million), Price (US\$/Unit) and Gross Margin (2018-2023)



Table 91. Gates Main Business

Table 92. Gates Latest Developments

Table 93. MS Enterprises Basic Information, Automotive Air Brake Hose Manufacturing

Base, Sales Area and Its Competitors

Table 94. MS Enterprises Automotive Air Brake Hose Product Portfolios and Specifications

Table 95. MS Enterprises Automotive Air Brake Hose Sales (K Units), Revenue (\$

Million), Price (US\$/Unit) and Gross Margin (2018-2023)

Table 96. MS Enterprises Main Business

Table 97. MS Enterprises Latest Developments

Table 98. PARKER HANNIFIN Basic Information, Automotive Air Brake Hose

Manufacturing Base, Sales Area and Its Competitors

Table 99. PARKER HANNIFIN Automotive Air Brake Hose Product Portfolios and Specifications

Table 100. PARKER HANNIFIN Automotive Air Brake Hose Sales (K Units), Revenue

(\$ Million), Price (US\$/Unit) and Gross Margin (2018-2023)

Table 101. PARKER HANNIFIN Main Business

Table 102. PARKER HANNIFIN Latest Developments

Table 103. Polyhose Basic Information, Automotive Air Brake Hose Manufacturing

Base, Sales Area and Its Competitors

Table 104. Polyhose Automotive Air Brake Hose Product Portfolios and Specifications

Table 105. Polyhose Automotive Air Brake Hose Sales (K Units), Revenue (\$ Million),

Price (US\$/Unit) and Gross Margin (2018-2023)

Table 106. Polyhose Main Business

Table 107. Polyhose Latest Developments

Table 108. Eaton Basic Information, Automotive Air Brake Hose Manufacturing Base,

Sales Area and Its Competitors

Table 109. Eaton Automotive Air Brake Hose Product Portfolios and Specifications

Table 110. Eaton Automotive Air Brake Hose Sales (K Units), Revenue (\$ Million), Price

(US\$/Unit) and Gross Margin (2018-2023)

Table 111. Eaton Main Business

Table 112. Eaton Latest Developments

Table 113. Harrison Hose Basic Information, Automotive Air Brake Hose Manufacturing

Base, Sales Area and Its Competitors

Table 114. Harrison Hose Automotive Air Brake Hose Product Portfolios and

Specifications

Table 115. Harrison Hose Automotive Air Brake Hose Sales (K Units), Revenue (\$

Million), Price (US\$/Unit) and Gross Margin (2018-2023)

Table 116. Harrison Hose Main Business



Table 117. Harrison Hose Latest Developments

Table 118. Tectran Manufacturing Inc Basic Information, Automotive Air Brake Hose Manufacturing Base, Sales Area and Its Competitors

Table 119. Tectran Manufacturing Inc Automotive Air Brake Hose Product Portfolios and Specifications

Table 120. Tectran Manufacturing Inc Automotive Air Brake Hose Sales (K Units),

Revenue (\$ Million), Price (US\$/Unit) and Gross Margin (2018-2023)

Table 121. Tectran Manufacturing Inc Main Business

Table 122. Tectran Manufacturing Inc Latest Developments

Table 123. The Vacuum Power Equipment Company Basic Information, Automotive Air Brake Hose Manufacturing Base, Sales Area and Its Competitors

Table 124. The Vacuum Power Equipment Company Automotive Air Brake Hose Product Portfolios and Specifications

Table 125. The Vacuum Power Equipment Company Automotive Air Brake Hose Sales (K Units), Revenue (\$ Million), Price (US\$/Unit) and Gross Margin (2018-2023)

Table 126. The Vacuum Power Equipment Company Main Business

Table 127. The Vacuum Power Equipment Company Latest Developments

Table 128. Tramec Sloan Basic Information, Automotive Air Brake Hose Manufacturing Base, Sales Area and Its Competitors

Table 129. Tramec Sloan Automotive Air Brake Hose Product Portfolios and Specifications

Table 130. Tramec Sloan Automotive Air Brake Hose Sales (K Units), Revenue (\$ Million), Price (US\$/Unit) and Gross Margin (2018-2023)

Table 131. Tramec Sloan Main Business

Table 132. Tramec Sloan Latest Developments

Table 133. Vanrail Supplies Basic Information, Automotive Air Brake Hose

Manufacturing Base, Sales Area and Its Competitors

Table 134. Vanrail Supplies Automotive Air Brake Hose Product Portfolios and Specifications

Table 135. Vanrail Supplies Automotive Air Brake Hose Sales (K Units), Revenue (\$ Million), Price (US\$/Unit) and Gross Margin (2018-2023)

Table 136. Vanrail Supplies Main Business

Table 137. Vanrail Supplies Latest Developments



List Of Figures

LIST OF FIGURES

- Figure 1. Picture of Automotive Air Brake Hose
- Figure 2. Automotive Air Brake Hose Report Years Considered
- Figure 3. Research Objectives
- Figure 4. Research Methodology
- Figure 5. Research Process and Data Source
- Figure 6. Global Automotive Air Brake Hose Sales Growth Rate 2018-2029 (K Units)
- Figure 7. Global Automotive Air Brake Hose Revenue Growth Rate 2018-2029 (\$

Millions)

- Figure 8. Automotive Air Brake Hose Sales by Region (2018, 2022 & 2029) & (\$ Millions)
- Figure 9. Product Picture of Nylon
- Figure 10. Product Picture of Rubber
- Figure 11. Global Automotive Air Brake Hose Sales Market Share by Type in 2022
- Figure 12. Global Automotive Air Brake Hose Revenue Market Share by Type (2018-2023)
- Figure 13. Automotive Air Brake Hose Consumed in Passenger Car
- Figure 14. Global Automotive Air Brake Hose Market: Passenger Car (2018-2023) & (K Units)
- Figure 15. Automotive Air Brake Hose Consumed in Commercial Vehicle
- Figure 16. Global Automotive Air Brake Hose Market: Commercial Vehicle (2018-2023) & (K Units)
- Figure 17. Global Automotive Air Brake Hose Sales Market Share by Application (2022)
- Figure 18. Global Automotive Air Brake Hose Revenue Market Share by Application in 2022
- Figure 19. Automotive Air Brake Hose Sales Market by Company in 2022 (K Units)
- Figure 20. Global Automotive Air Brake Hose Sales Market Share by Company in 2022
- Figure 21. Automotive Air Brake Hose Revenue Market by Company in 2022 (\$ Million)
- Figure 22. Global Automotive Air Brake Hose Revenue Market Share by Company in 2022
- Figure 23. Global Automotive Air Brake Hose Sales Market Share by Geographic Region (2018-2023)
- Figure 24. Global Automotive Air Brake Hose Revenue Market Share by Geographic Region in 2022
- Figure 25. Americas Automotive Air Brake Hose Sales 2018-2023 (K Units)
- Figure 26. Americas Automotive Air Brake Hose Revenue 2018-2023 (\$ Millions)



- Figure 27. APAC Automotive Air Brake Hose Sales 2018-2023 (K Units)
- Figure 28. APAC Automotive Air Brake Hose Revenue 2018-2023 (\$ Millions)
- Figure 29. Europe Automotive Air Brake Hose Sales 2018-2023 (K Units)
- Figure 30. Europe Automotive Air Brake Hose Revenue 2018-2023 (\$ Millions)
- Figure 31. Middle East & Africa Automotive Air Brake Hose Sales 2018-2023 (K Units)
- Figure 32. Middle East & Africa Automotive Air Brake Hose Revenue 2018-2023 (\$ Millions)
- Figure 33. Americas Automotive Air Brake Hose Sales Market Share by Country in 2022
- Figure 34. Americas Automotive Air Brake Hose Revenue Market Share by Country in 2022
- Figure 35. Americas Automotive Air Brake Hose Sales Market Share by Type (2018-2023)
- Figure 36. Americas Automotive Air Brake Hose Sales Market Share by Application (2018-2023)
- Figure 37. United States Automotive Air Brake Hose Revenue Growth 2018-2023 (\$ Millions)
- Figure 38. Canada Automotive Air Brake Hose Revenue Growth 2018-2023 (\$ Millions)
- Figure 39. Mexico Automotive Air Brake Hose Revenue Growth 2018-2023 (\$ Millions)
- Figure 40. Brazil Automotive Air Brake Hose Revenue Growth 2018-2023 (\$ Millions)
- Figure 41. APAC Automotive Air Brake Hose Sales Market Share by Region in 2022
- Figure 42. APAC Automotive Air Brake Hose Revenue Market Share by Regions in 2022
- Figure 43. APAC Automotive Air Brake Hose Sales Market Share by Type (2018-2023)
- Figure 44. APAC Automotive Air Brake Hose Sales Market Share by Application (2018-2023)
- Figure 45. China Automotive Air Brake Hose Revenue Growth 2018-2023 (\$ Millions)
- Figure 46. Japan Automotive Air Brake Hose Revenue Growth 2018-2023 (\$ Millions)
- Figure 47. South Korea Automotive Air Brake Hose Revenue Growth 2018-2023 (\$ Millions)
- Figure 48. Southeast Asia Automotive Air Brake Hose Revenue Growth 2018-2023 (\$ Millions)
- Figure 49. India Automotive Air Brake Hose Revenue Growth 2018-2023 (\$ Millions)
- Figure 50. Australia Automotive Air Brake Hose Revenue Growth 2018-2023 (\$ Millions)
- Figure 51. China Taiwan Automotive Air Brake Hose Revenue Growth 2018-2023 (\$ Millions)
- Figure 52. Europe Automotive Air Brake Hose Sales Market Share by Country in 2022
- Figure 53. Europe Automotive Air Brake Hose Revenue Market Share by Country in 2022
- Figure 54. Europe Automotive Air Brake Hose Sales Market Share by Type (2018-2023)



- Figure 55. Europe Automotive Air Brake Hose Sales Market Share by Application (2018-2023)
- Figure 56. Germany Automotive Air Brake Hose Revenue Growth 2018-2023 (\$ Millions)
- Figure 57. France Automotive Air Brake Hose Revenue Growth 2018-2023 (\$ Millions)
- Figure 58. UK Automotive Air Brake Hose Revenue Growth 2018-2023 (\$ Millions)
- Figure 59. Italy Automotive Air Brake Hose Revenue Growth 2018-2023 (\$ Millions)
- Figure 60. Russia Automotive Air Brake Hose Revenue Growth 2018-2023 (\$ Millions)
- Figure 61. Middle East & Africa Automotive Air Brake Hose Sales Market Share by Country in 2022
- Figure 62. Middle East & Africa Automotive Air Brake Hose Revenue Market Share by Country in 2022
- Figure 63. Middle East & Africa Automotive Air Brake Hose Sales Market Share by Type (2018-2023)
- Figure 64. Middle East & Africa Automotive Air Brake Hose Sales Market Share by Application (2018-2023)
- Figure 65. Egypt Automotive Air Brake Hose Revenue Growth 2018-2023 (\$ Millions)
- Figure 66. South Africa Automotive Air Brake Hose Revenue Growth 2018-2023 (\$ Millions)
- Figure 67. Israel Automotive Air Brake Hose Revenue Growth 2018-2023 (\$ Millions)
- Figure 68. Turkey Automotive Air Brake Hose Revenue Growth 2018-2023 (\$ Millions)
- Figure 69. GCC Country Automotive Air Brake Hose Revenue Growth 2018-2023 (\$ Millions)
- Figure 70. Manufacturing Cost Structure Analysis of Automotive Air Brake Hose in 2022
- Figure 71. Manufacturing Process Analysis of Automotive Air Brake Hose
- Figure 72. Industry Chain Structure of Automotive Air Brake Hose
- Figure 73. Channels of Distribution
- Figure 74. Global Automotive Air Brake Hose Sales Market Forecast by Region (2024-2029)
- Figure 75. Global Automotive Air Brake Hose Revenue Market Share Forecast by Region (2024-2029)
- Figure 76. Global Automotive Air Brake Hose Sales Market Share Forecast by Type (2024-2029)
- Figure 77. Global Automotive Air Brake Hose Revenue Market Share Forecast by Type (2024-2029)
- Figure 78. Global Automotive Air Brake Hose Sales Market Share Forecast by Application (2024-2029)
- Figure 79. Global Automotive Air Brake Hose Revenue Market Share Forecast by Application (2024-2029)



I would like to order

Product name: Global Automotive Air Brake Hose Market Growth 2023-2029

Product link: https://marketpublishers.com/r/G29C7685ADC6EN.html

Price: US\$ 3,660.00 (Single User License / Electronic Delivery)

If you want to order Corporate License or Hard Copy, please, contact our Customer

Service:

info@marketpublishers.com

Payment

To pay by Credit Card (Visa, MasterCard, American Express, PayPal), please, click button on product page https://marketpublishers.com/r/G29C7685ADC6EN.html

To pay by Wire Transfer, please, fill in your contact details in the form below:

First name:	
Last name:	
Email:	
Company:	
Address:	
City:	
Zip code:	
Country:	
Tel:	
Fax:	
Your message:	
	**All fields are required
	Custumer signature

Please, note that by ordering from marketpublishers.com you are agreeing to our Terms & Conditions at https://marketpublishers.com/docs/terms.html

To place an order via fax simply print this form, fill in the information below and fax the completed form to +44 20 7900 3970