

# Global Automatic Restraint System Market Growth 2023-2029

https://marketpublishers.com/r/G96181D4DEECEN.html

Date: December 2023

Pages: 110

Price: US\$ 3,660.00 (Single User License)

ID: G96181D4DEECEN

#### **Abstracts**

The report requires updating with new data and is sent in 48 hours after order is placed.

According to our LPI (LP Information) latest study, the global Automatic Restraint System market size was valued at US\$ million in 2022. With growing demand in downstream market, the Automatic Restraint System is forecast to a readjusted size of US\$ million by 2029 with a CAGR of % during review period.

The research report highlights the growth potential of the global Automatic Restraint System market. Automatic Restraint System are expected to show stable growth in the future market. However, product differentiation, reducing costs, and supply chain optimization remain crucial for the widespread adoption of Automatic Restraint System. Market players need to invest in research and development, forge strategic partnerships, and align their offerings with evolving consumer preferences to capitalize on the immense opportunities presented by the Automatic Restraint System market.

#### Key Features:

The report on Automatic Restraint System market reflects various aspects and provide valuable insights into the industry.

Market Size and Growth: The research report provide an overview of the current size and growth of the Automatic Restraint System market. It may include historical data, market segmentation by Type (e.g., Temporary System, Permanent System), and regional breakdowns.

Market Drivers and Challenges: The report can identify and analyse the factors driving



the growth of the Automatic Restraint System market, such as government regulations, environmental concerns, technological advancements, and changing consumer preferences. It can also highlight the challenges faced by the industry, including infrastructure limitations, range anxiety, and high upfront costs.

Competitive Landscape: The research report provides analysis of the competitive landscape within the Automatic Restraint System market. It includes profiles of key players, their market share, strategies, and product offerings. The report can also highlight emerging players and their potential impact on the market.

Technological Developments: The research report can delve into the latest technological developments in the Automatic Restraint System industry. This include advancements in Automatic Restraint System technology, Automatic Restraint System new entrants, Automatic Restraint System new investment, and other innovations that are shaping the future of Automatic Restraint System.

Downstream Procumbent Preference: The report can shed light on customer procumbent behaviour and adoption trends in the Automatic Restraint System market. It includes factors influencing customer 'purchasing decisions, preferences for Automatic Restraint System product.

Government Policies and Incentives: The research report analyse the impact of government policies and incentives on the Automatic Restraint System market. This may include an assessment of regulatory frameworks, subsidies, tax incentives, and other measures aimed at promoting Automatic Restraint System market. The report also evaluates the effectiveness of these policies in driving market growth.

Environmental Impact and Sustainability: The research report assess the environmental impact and sustainability aspects of the Automatic Restraint System market.

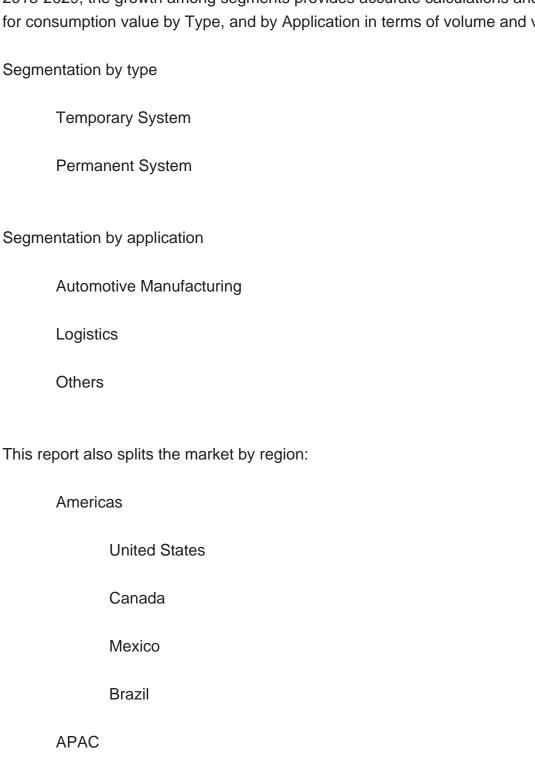
Market Forecasts and Future Outlook: Based on the analysis conducted, the research report provide market forecasts and outlook for the Automatic Restraint System industry. This includes projections of market size, growth rates, regional trends, and predictions on technological advancements and policy developments.

Recommendations and Opportunities: The report conclude with recommendations for industry stakeholders, policymakers, and investors. It highlights potential opportunities for market players to capitalize on emerging trends, overcome challenges, and contribute to the growth and development of the Automatic Restraint System market.



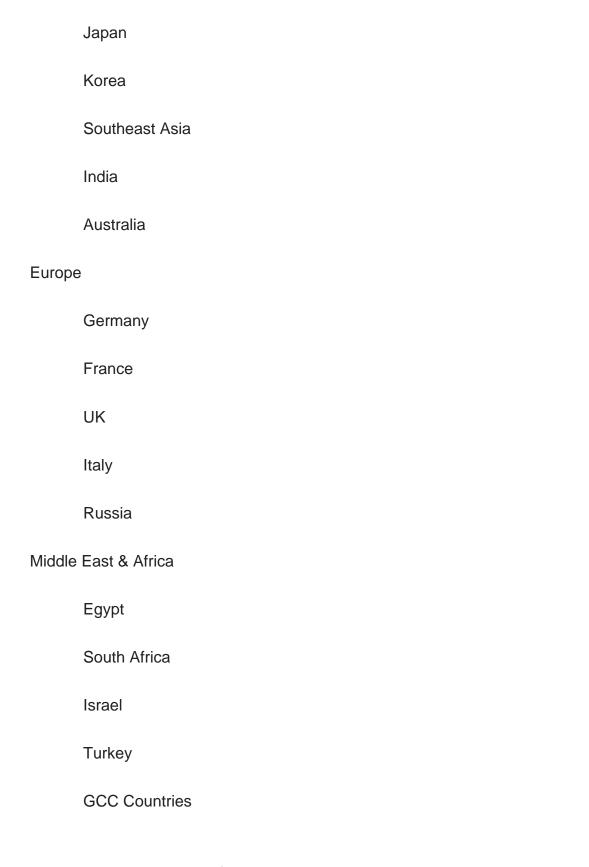
#### Market Segmentation:

Automatic Restraint System market is split by Type and by Application. For the period 2018-2029, the growth among segments provides accurate calculations and forecasts for consumption value by Type, and by Application in terms of volume and value.



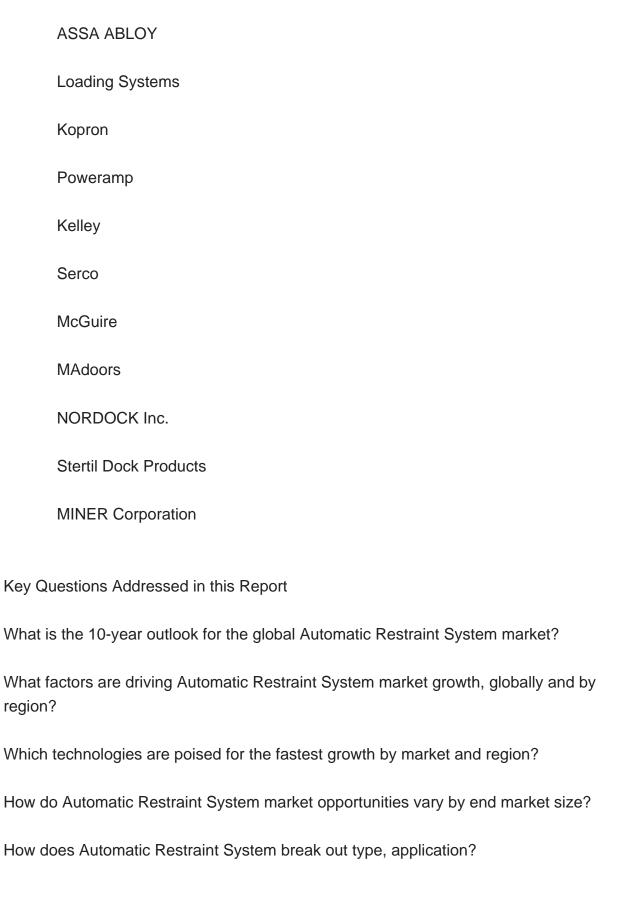
China





The below companies that are profiled have been selected based on inputs gathered from primary experts and analyzing the company's coverage, product portfolio, its market penetration.







#### **Contents**

#### 1 SCOPE OF THE REPORT

- 1.1 Market Introduction
- 1.2 Years Considered
- 1.3 Research Objectives
- 1.4 Market Research Methodology
- 1.5 Research Process and Data Source
- 1.6 Economic Indicators
- 1.7 Currency Considered
- 1.8 Market Estimation Caveats

#### 2 EXECUTIVE SUMMARY

- 2.1 World Market Overview
  - 2.1.1 Global Automatic Restraint System Annual Sales 2018-2029
- 2.1.2 World Current & Future Analysis for Automatic Restraint System by Geographic Region, 2018, 2022 & 2029
- 2.1.3 World Current & Future Analysis for Automatic Restraint System by Country/Region, 2018, 2022 & 2029
- 2.2 Automatic Restraint System Segment by Type
  - 2.2.1 Temporary System
  - 2.2.2 Permanent System
- 2.3 Automatic Restraint System Sales by Type
  - 2.3.1 Global Automatic Restraint System Sales Market Share by Type (2018-2023)
- 2.3.2 Global Automatic Restraint System Revenue and Market Share by Type (2018-2023)
- 2.3.3 Global Automatic Restraint System Sale Price by Type (2018-2023)
- 2.4 Automatic Restraint System Segment by Application
  - 2.4.1 Automotive Manufacturing
  - 2.4.2 Logistics
  - 2.4.3 Others
- 2.5 Automatic Restraint System Sales by Application
- 2.5.1 Global Automatic Restraint System Sale Market Share by Application (2018-2023)
- 2.5.2 Global Automatic Restraint System Revenue and Market Share by Application (2018-2023)
  - 2.5.3 Global Automatic Restraint System Sale Price by Application (2018-2023)



#### **3 GLOBAL AUTOMATIC RESTRAINT SYSTEM BY COMPANY**

- 3.1 Global Automatic Restraint System Breakdown Data by Company
  - 3.1.1 Global Automatic Restraint System Annual Sales by Company (2018-2023)
- 3.1.2 Global Automatic Restraint System Sales Market Share by Company (2018-2023)
- 3.2 Global Automatic Restraint System Annual Revenue by Company (2018-2023)
  - 3.2.1 Global Automatic Restraint System Revenue by Company (2018-2023)
- 3.2.2 Global Automatic Restraint System Revenue Market Share by Company (2018-2023)
- 3.3 Global Automatic Restraint System Sale Price by Company
- 3.4 Key Manufacturers Automatic Restraint System Producing Area Distribution, Sales Area, Product Type
  - 3.4.1 Key Manufacturers Automatic Restraint System Product Location Distribution
  - 3.4.2 Players Automatic Restraint System Products Offered
- 3.5 Market Concentration Rate Analysis
  - 3.5.1 Competition Landscape Analysis
  - 3.5.2 Concentration Ratio (CR3, CR5 and CR10) & (2018-2023)
- 3.6 New Products and Potential Entrants
- 3.7 Mergers & Acquisitions, Expansion

# 4 WORLD HISTORIC REVIEW FOR AUTOMATIC RESTRAINT SYSTEM BY GEOGRAPHIC REGION

- 4.1 World Historic Automatic Restraint System Market Size by Geographic Region (2018-2023)
- 4.1.1 Global Automatic Restraint System Annual Sales by Geographic Region (2018-2023)
- 4.1.2 Global Automatic Restraint System Annual Revenue by Geographic Region (2018-2023)
- 4.2 World Historic Automatic Restraint System Market Size by Country/Region (2018-2023)
- 4.2.1 Global Automatic Restraint System Annual Sales by Country/Region (2018-2023)
- 4.2.2 Global Automatic Restraint System Annual Revenue by Country/Region (2018-2023)
- 4.3 Americas Automatic Restraint System Sales Growth
- 4.4 APAC Automatic Restraint System Sales Growth



- 4.5 Europe Automatic Restraint System Sales Growth
- 4.6 Middle East & Africa Automatic Restraint System Sales Growth

#### **5 AMERICAS**

- 5.1 Americas Automatic Restraint System Sales by Country
  - 5.1.1 Americas Automatic Restraint System Sales by Country (2018-2023)
  - 5.1.2 Americas Automatic Restraint System Revenue by Country (2018-2023)
- 5.2 Americas Automatic Restraint System Sales by Type
- 5.3 Americas Automatic Restraint System Sales by Application
- 5.4 United States
- 5.5 Canada
- 5.6 Mexico
- 5.7 Brazil

#### 6 APAC

- 6.1 APAC Automatic Restraint System Sales by Region
  - 6.1.1 APAC Automatic Restraint System Sales by Region (2018-2023)
  - 6.1.2 APAC Automatic Restraint System Revenue by Region (2018-2023)
- 6.2 APAC Automatic Restraint System Sales by Type
- 6.3 APAC Automatic Restraint System Sales by Application
- 6.4 China
- 6.5 Japan
- 6.6 South Korea
- 6.7 Southeast Asia
- 6.8 India
- 6.9 Australia
- 6.10 China Taiwan

#### **7 EUROPE**

- 7.1 Europe Automatic Restraint System by Country
- 7.1.1 Europe Automatic Restraint System Sales by Country (2018-2023)
- 7.1.2 Europe Automatic Restraint System Revenue by Country (2018-2023)
- 7.2 Europe Automatic Restraint System Sales by Type
- 7.3 Europe Automatic Restraint System Sales by Application
- 7.4 Germany
- 7.5 France



- 7.6 UK
- 7.7 Italy
- 7.8 Russia

#### **8 MIDDLE EAST & AFRICA**

- 8.1 Middle East & Africa Automatic Restraint System by Country
  - 8.1.1 Middle East & Africa Automatic Restraint System Sales by Country (2018-2023)
- 8.1.2 Middle East & Africa Automatic Restraint System Revenue by Country (2018-2023)
- 8.2 Middle East & Africa Automatic Restraint System Sales by Type
- 8.3 Middle East & Africa Automatic Restraint System Sales by Application
- 8.4 Egypt
- 8.5 South Africa
- 8.6 Israel
- 8.7 Turkey
- 8.8 GCC Countries

#### 9 MARKET DRIVERS, CHALLENGES AND TRENDS

- 9.1 Market Drivers & Growth Opportunities
- 9.2 Market Challenges & Risks
- 9.3 Industry Trends

#### 10 MANUFACTURING COST STRUCTURE ANALYSIS

- 10.1 Raw Material and Suppliers
- 10.2 Manufacturing Cost Structure Analysis of Automatic Restraint System
- 10.3 Manufacturing Process Analysis of Automatic Restraint System
- 10.4 Industry Chain Structure of Automatic Restraint System

#### 11 MARKETING, DISTRIBUTORS AND CUSTOMER

- 11.1 Sales Channel
  - 11.1.1 Direct Channels
  - 11.1.2 Indirect Channels
- 11.2 Automatic Restraint System Distributors
- 11.3 Automatic Restraint System Customer



## 12 WORLD FORECAST REVIEW FOR AUTOMATIC RESTRAINT SYSTEM BY GEOGRAPHIC REGION

- 12.1 Global Automatic Restraint System Market Size Forecast by Region
- 12.1.1 Global Automatic Restraint System Forecast by Region (2024-2029)
- 12.1.2 Global Automatic Restraint System Annual Revenue Forecast by Region (2024-2029)
- 12.2 Americas Forecast by Country
- 12.3 APAC Forecast by Region
- 12.4 Europe Forecast by Country
- 12.5 Middle East & Africa Forecast by Country
- 12.6 Global Automatic Restraint System Forecast by Type
- 12.7 Global Automatic Restraint System Forecast by Application

#### 13 KEY PLAYERS ANALYSIS

- 13.1 ASSA ABLOY
  - 13.1.1 ASSA ABLOY Company Information
- 13.1.2 ASSA ABLOY Automatic Restraint System Product Portfolios and

#### **Specifications**

- 13.1.3 ASSA ABLOY Automatic Restraint System Sales, Revenue, Price and Gross Margin (2018-2023)
  - 13.1.4 ASSA ABLOY Main Business Overview
  - 13.1.5 ASSA ABLOY Latest Developments
- 13.2 Loading Systems
  - 13.2.1 Loading Systems Company Information
- 13.2.2 Loading Systems Automatic Restraint System Product Portfolios and Specifications
- 13.2.3 Loading Systems Automatic Restraint System Sales, Revenue, Price and Gross Margin (2018-2023)
  - 13.2.4 Loading Systems Main Business Overview
  - 13.2.5 Loading Systems Latest Developments
- 13.3 Kopron
  - 13.3.1 Kopron Company Information
  - 13.3.2 Kopron Automatic Restraint System Product Portfolios and Specifications
- 13.3.3 Kopron Automatic Restraint System Sales, Revenue, Price and Gross Margin (2018-2023)
  - 13.3.4 Kopron Main Business Overview
  - 13.3.5 Kopron Latest Developments



- 13.4 Poweramp
  - 13.4.1 Poweramp Company Information
  - 13.4.2 Poweramp Automatic Restraint System Product Portfolios and Specifications
- 13.4.3 Poweramp Automatic Restraint System Sales, Revenue, Price and Gross Margin (2018-2023)
  - 13.4.4 Poweramp Main Business Overview
  - 13.4.5 Poweramp Latest Developments
- 13.5 Kelley
  - 13.5.1 Kelley Company Information
  - 13.5.2 Kelley Automatic Restraint System Product Portfolios and Specifications
- 13.5.3 Kelley Automatic Restraint System Sales, Revenue, Price and Gross Margin (2018-2023)
  - 13.5.4 Kelley Main Business Overview
  - 13.5.5 Kelley Latest Developments
- 13.6 Serco
  - 13.6.1 Serco Company Information
  - 13.6.2 Serco Automatic Restraint System Product Portfolios and Specifications
- 13.6.3 Serco Automatic Restraint System Sales, Revenue, Price and Gross Margin (2018-2023)
  - 13.6.4 Serco Main Business Overview
  - 13.6.5 Serco Latest Developments
- 13.7 McGuire
  - 13.7.1 McGuire Company Information
  - 13.7.2 McGuire Automatic Restraint System Product Portfolios and Specifications
- 13.7.3 McGuire Automatic Restraint System Sales, Revenue, Price and Gross Margin (2018-2023)
  - 13.7.4 McGuire Main Business Overview
  - 13.7.5 McGuire Latest Developments
- 13.8 MAdoors
  - 13.8.1 MAdoors Company Information
  - 13.8.2 MAdoors Automatic Restraint System Product Portfolios and Specifications
- 13.8.3 MAdoors Automatic Restraint System Sales, Revenue, Price and Gross Margin (2018-2023)
  - 13.8.4 MAdoors Main Business Overview
  - 13.8.5 MAdoors Latest Developments
- 13.9 NORDOCK Inc.
  - 13.9.1 NORDOCK Inc. Company Information
- 13.9.2 NORDOCK Inc. Automatic Restraint System Product Portfolios and



- 13.9.3 NORDOCK Inc. Automatic Restraint System Sales, Revenue, Price and Gross Margin (2018-2023)
  - 13.9.4 NORDOCK Inc. Main Business Overview
  - 13.9.5 NORDOCK Inc. Latest Developments
- 13.10 Stertil Dock Products
  - 13.10.1 Stertil Dock Products Company Information
- 13.10.2 Stertil Dock Products Automatic Restraint System Product Portfolios and Specifications
- 13.10.3 Stertil Dock Products Automatic Restraint System Sales, Revenue, Price and Gross Margin (2018-2023)
  - 13.10.4 Stertil Dock Products Main Business Overview
  - 13.10.5 Stertil Dock Products Latest Developments
- 13.11 MINER Corporation
  - 13.11.1 MINER Corporation Company Information
- 13.11.2 MINER Corporation Automatic Restraint System Product Portfolios and Specifications
- 13.11.3 MINER Corporation Automatic Restraint System Sales, Revenue, Price and Gross Margin (2018-2023)
  - 13.11.4 MINER Corporation Main Business Overview
  - 13.11.5 MINER Corporation Latest Developments

#### 14 RESEARCH FINDINGS AND CONCLUSION



#### **List Of Tables**

#### LIST OF TABLES

- Table 1. Automatic Restraint System Annual Sales CAGR by Geographic Region (2018, 2022 & 2029) & (\$ millions)
- Table 2. Automatic Restraint System Annual Sales CAGR by Country/Region (2018, 2022 & 2029) & (\$ millions)
- Table 3. Major Players of Temporary System
- Table 4. Major Players of Permanent System
- Table 5. Global Automatic Restraint System Sales by Type (2018-2023) & (K Units)
- Table 6. Global Automatic Restraint System Sales Market Share by Type (2018-2023)
- Table 7. Global Automatic Restraint System Revenue by Type (2018-2023) & (\$ million)
- Table 8. Global Automatic Restraint System Revenue Market Share by Type (2018-2023)
- Table 9. Global Automatic Restraint System Sale Price by Type (2018-2023) & (US\$/Unit)
- Table 10. Global Automatic Restraint System Sales by Application (2018-2023) & (K Units)
- Table 11. Global Automatic Restraint System Sales Market Share by Application (2018-2023)
- Table 12. Global Automatic Restraint System Revenue by Application (2018-2023)
- Table 13. Global Automatic Restraint System Revenue Market Share by Application (2018-2023)
- Table 14. Global Automatic Restraint System Sale Price by Application (2018-2023) & (US\$/Unit)
- Table 15. Global Automatic Restraint System Sales by Company (2018-2023) & (K Units)
- Table 16. Global Automatic Restraint System Sales Market Share by Company (2018-2023)
- Table 17. Global Automatic Restraint System Revenue by Company (2018-2023) (\$ Millions)
- Table 18. Global Automatic Restraint System Revenue Market Share by Company (2018-2023)
- Table 19. Global Automatic Restraint System Sale Price by Company (2018-2023) & (US\$/Unit)
- Table 20. Key Manufacturers Automatic Restraint System Producing Area Distribution and Sales Area
- Table 21. Players Automatic Restraint System Products Offered



- Table 22. Automatic Restraint System Concentration Ratio (CR3, CR5 and CR10) & (2018-2023)
- Table 23. New Products and Potential Entrants
- Table 24. Mergers & Acquisitions, Expansion
- Table 25. Global Automatic Restraint System Sales by Geographic Region (2018-2023) & (K Units)
- Table 26. Global Automatic Restraint System Sales Market Share Geographic Region (2018-2023)
- Table 27. Global Automatic Restraint System Revenue by Geographic Region (2018-2023) & (\$ millions)
- Table 28. Global Automatic Restraint System Revenue Market Share by Geographic Region (2018-2023)
- Table 29. Global Automatic Restraint System Sales by Country/Region (2018-2023) & (K Units)
- Table 30. Global Automatic Restraint System Sales Market Share by Country/Region (2018-2023)
- Table 31. Global Automatic Restraint System Revenue by Country/Region (2018-2023) & (\$ millions)
- Table 32. Global Automatic Restraint System Revenue Market Share by Country/Region (2018-2023)
- Table 33. Americas Automatic Restraint System Sales by Country (2018-2023) & (K Units)
- Table 34. Americas Automatic Restraint System Sales Market Share by Country (2018-2023)
- Table 35. Americas Automatic Restraint System Revenue by Country (2018-2023) & (\$ Millions)
- Table 36. Americas Automatic Restraint System Revenue Market Share by Country (2018-2023)
- Table 37. Americas Automatic Restraint System Sales by Type (2018-2023) & (K Units)
- Table 38. Americas Automatic Restraint System Sales by Application (2018-2023) & (K Units)
- Table 39. APAC Automatic Restraint System Sales by Region (2018-2023) & (K Units)
- Table 40. APAC Automatic Restraint System Sales Market Share by Region (2018-2023)
- Table 41. APAC Automatic Restraint System Revenue by Region (2018-2023) & (\$ Millions)
- Table 42. APAC Automatic Restraint System Revenue Market Share by Region (2018-2023)
- Table 43. APAC Automatic Restraint System Sales by Type (2018-2023) & (K Units)



- Table 44. APAC Automatic Restraint System Sales by Application (2018-2023) & (K Units)
- Table 45. Europe Automatic Restraint System Sales by Country (2018-2023) & (K Units)
- Table 46. Europe Automatic Restraint System Sales Market Share by Country (2018-2023)
- Table 47. Europe Automatic Restraint System Revenue by Country (2018-2023) & (\$ Millions)
- Table 48. Europe Automatic Restraint System Revenue Market Share by Country (2018-2023)
- Table 49. Europe Automatic Restraint System Sales by Type (2018-2023) & (K Units)
- Table 50. Europe Automatic Restraint System Sales by Application (2018-2023) & (K Units)
- Table 51. Middle East & Africa Automatic Restraint System Sales by Country (2018-2023) & (K Units)
- Table 52. Middle East & Africa Automatic Restraint System Sales Market Share by Country (2018-2023)
- Table 53. Middle East & Africa Automatic Restraint System Revenue by Country (2018-2023) & (\$ Millions)
- Table 54. Middle East & Africa Automatic Restraint System Revenue Market Share by Country (2018-2023)
- Table 55. Middle East & Africa Automatic Restraint System Sales by Type (2018-2023) & (K Units)
- Table 56. Middle East & Africa Automatic Restraint System Sales by Application (2018-2023) & (K Units)
- Table 57. Key Market Drivers & Growth Opportunities of Automatic Restraint System
- Table 58. Key Market Challenges & Risks of Automatic Restraint System
- Table 59. Key Industry Trends of Automatic Restraint System
- Table 60. Automatic Restraint System Raw Material
- Table 61. Key Suppliers of Raw Materials
- Table 62. Automatic Restraint System Distributors List
- Table 63. Automatic Restraint System Customer List
- Table 64. Global Automatic Restraint System Sales Forecast by Region (2024-2029) & (K Units)
- Table 65. Global Automatic Restraint System Revenue Forecast by Region (2024-2029) & (\$ millions)
- Table 66. Americas Automatic Restraint System Sales Forecast by Country (2024-2029) & (K Units)
- Table 67. Americas Automatic Restraint System Revenue Forecast by Country



(2024-2029) & (\$ millions)

Table 68. APAC Automatic Restraint System Sales Forecast by Region (2024-2029) & (K Units)

Table 69. APAC Automatic Restraint System Revenue Forecast by Region (2024-2029) & (\$ millions)

Table 70. Europe Automatic Restraint System Sales Forecast by Country (2024-2029) & (K Units)

Table 71. Europe Automatic Restraint System Revenue Forecast by Country (2024-2029) & (\$ millions)

Table 72. Middle East & Africa Automatic Restraint System Sales Forecast by Country (2024-2029) & (K Units)

Table 73. Middle East & Africa Automatic Restraint System Revenue Forecast by Country (2024-2029) & (\$ millions)

Table 74. Global Automatic Restraint System Sales Forecast by Type (2024-2029) & (K Units)

Table 75. Global Automatic Restraint System Revenue Forecast by Type (2024-2029) & (\$ Millions)

Table 76. Global Automatic Restraint System Sales Forecast by Application (2024-2029) & (K Units)

Table 77. Global Automatic Restraint System Revenue Forecast by Application (2024-2029) & (\$ Millions)

Table 78. ASSA ABLOY Basic Information, Automatic Restraint System Manufacturing Base, Sales Area and Its Competitors

Table 79. ASSA ABLOY Automatic Restraint System Product Portfolios and Specifications

Table 80. ASSA ABLOY Automatic Restraint System Sales (K Units), Revenue (\$ Million), Price (US\$/Unit) and Gross Margin (2018-2023)

Table 81. ASSA ABLOY Main Business

Table 82. ASSA ABLOY Latest Developments

Table 83. Loading Systems Basic Information, Automatic Restraint System Manufacturing Base, Sales Area and Its Competitors

Table 84. Loading Systems Automatic Restraint System Product Portfolios and Specifications

Table 85. Loading Systems Automatic Restraint System Sales (K Units), Revenue (\$ Million), Price (US\$/Unit) and Gross Margin (2018-2023)

Table 86. Loading Systems Main Business

Table 87. Loading Systems Latest Developments

Table 88. Kopron Basic Information, Automatic Restraint System Manufacturing Base, Sales Area and Its Competitors



Table 89. Kopron Automatic Restraint System Product Portfolios and Specifications

Table 90. Kopron Automatic Restraint System Sales (K Units), Revenue (\$ Million),

Price (US\$/Unit) and Gross Margin (2018-2023)

Table 91. Kopron Main Business

Table 92. Kopron Latest Developments

Table 93. Poweramp Basic Information, Automatic Restraint System Manufacturing

Base, Sales Area and Its Competitors

Table 94. Poweramp Automatic Restraint System Product Portfolios and Specifications

Table 95. Poweramp Automatic Restraint System Sales (K Units), Revenue (\$ Million),

Price (US\$/Unit) and Gross Margin (2018-2023)

Table 96. Poweramp Main Business

Table 97. Poweramp Latest Developments

Table 98. Kelley Basic Information, Automatic Restraint System Manufacturing Base,

Sales Area and Its Competitors

Table 99. Kelley Automatic Restraint System Product Portfolios and Specifications

Table 100. Kelley Automatic Restraint System Sales (K Units), Revenue (\$ Million),

Price (US\$/Unit) and Gross Margin (2018-2023)

Table 101. Kelley Main Business

Table 102. Kelley Latest Developments

Table 103. Serco Basic Information, Automatic Restraint System Manufacturing Base,

Sales Area and Its Competitors

Table 104. Serco Automatic Restraint System Product Portfolios and Specifications

Table 105. Serco Automatic Restraint System Sales (K Units), Revenue (\$ Million),

Price (US\$/Unit) and Gross Margin (2018-2023)

Table 106. Serco Main Business

Table 107. Serco Latest Developments

Table 108. McGuire Basic Information, Automatic Restraint System Manufacturing

Base, Sales Area and Its Competitors

Table 109. McGuire Automatic Restraint System Product Portfolios and Specifications

Table 110. McGuire Automatic Restraint System Sales (K Units), Revenue (\$ Million),

Price (US\$/Unit) and Gross Margin (2018-2023)

Table 111. McGuire Main Business

Table 112. McGuire Latest Developments

Table 113. MAdoors Basic Information, Automatic Restraint System Manufacturing

Base, Sales Area and Its Competitors

Table 114. MAdoors Automatic Restraint System Product Portfolios and Specifications

Table 115. MAdoors Automatic Restraint System Sales (K Units), Revenue (\$ Million),

Price (US\$/Unit) and Gross Margin (2018-2023)

Table 116. MAdoors Main Business



Table 117. MAdoors Latest Developments

Table 118. NORDOCK Inc. Basic Information, Automatic Restraint System

Manufacturing Base, Sales Area and Its Competitors

Table 119. NORDOCK Inc. Automatic Restraint System Product Portfolios and Specifications

Table 120. NORDOCK Inc. Automatic Restraint System Sales (K Units), Revenue (\$ Million), Price (US\$/Unit) and Gross Margin (2018-2023)

Table 121. NORDOCK Inc. Main Business

Table 122. NORDOCK Inc. Latest Developments

Table 123. Stertil Dock Products Basic Information, Automatic Restraint System

Manufacturing Base, Sales Area and Its Competitors

Table 124. Stertil Dock Products Automatic Restraint System Product Portfolios and Specifications

Table 125. Stertil Dock Products Automatic Restraint System Sales (K Units), Revenue (\$ Million), Price (US\$/Unit) and Gross Margin (2018-2023)

Table 126. Stertil Dock Products Main Business

Table 127. Stertil Dock Products Latest Developments

Table 128. MINER Corporation Basic Information, Automatic Restraint System

Manufacturing Base, Sales Area and Its Competitors

Table 129. MINER Corporation Automatic Restraint System Product Portfolios and Specifications

Table 130. MINER Corporation Automatic Restraint System Sales (K Units), Revenue (\$ Million), Price (US\$/Unit) and Gross Margin (2018-2023)

Table 131. MINER Corporation Main Business

Table 132. MINER Corporation Latest Developments



### **List Of Figures**

#### **LIST OF FIGURES**

- Figure 1. Picture of Automatic Restraint System
- Figure 2. Automatic Restraint System Report Years Considered
- Figure 3. Research Objectives
- Figure 4. Research Methodology
- Figure 5. Research Process and Data Source
- Figure 6. Global Automatic Restraint System Sales Growth Rate 2018-2029 (K Units)
- Figure 7. Global Automatic Restraint System Revenue Growth Rate 2018-2029 (\$ Millions)
- Figure 8. Automatic Restraint System Sales by Region (2018, 2022 & 2029) & (\$ Millions)
- Figure 9. Product Picture of Temporary System
- Figure 10. Product Picture of Permanent System
- Figure 11. Global Automatic Restraint System Sales Market Share by Type in 2022
- Figure 12. Global Automatic Restraint System Revenue Market Share by Type (2018-2023)
- Figure 13. Automatic Restraint System Consumed in Automotive Manufacturing
- Figure 14. Global Automatic Restraint System Market: Automotive Manufacturing (2018-2023) & (K Units)
- Figure 15. Automatic Restraint System Consumed in Logistics
- Figure 16. Global Automatic Restraint System Market: Logistics (2018-2023) & (K Units)
- Figure 17. Automatic Restraint System Consumed in Others
- Figure 18. Global Automatic Restraint System Market: Others (2018-2023) & (K Units)
- Figure 19. Global Automatic Restraint System Sales Market Share by Application (2022)
- Figure 20. Global Automatic Restraint System Revenue Market Share by Application in 2022
- Figure 21. Automatic Restraint System Sales Market by Company in 2022 (K Units)
- Figure 22. Global Automatic Restraint System Sales Market Share by Company in 2022
- Figure 23. Automatic Restraint System Revenue Market by Company in 2022 (\$ Million)
- Figure 24. Global Automatic Restraint System Revenue Market Share by Company in 2022
- Figure 25. Global Automatic Restraint System Sales Market Share by Geographic Region (2018-2023)
- Figure 26. Global Automatic Restraint System Revenue Market Share by Geographic Region in 2022



- Figure 27. Americas Automatic Restraint System Sales 2018-2023 (K Units)
- Figure 28. Americas Automatic Restraint System Revenue 2018-2023 (\$ Millions)
- Figure 29. APAC Automatic Restraint System Sales 2018-2023 (K Units)
- Figure 30. APAC Automatic Restraint System Revenue 2018-2023 (\$ Millions)
- Figure 31. Europe Automatic Restraint System Sales 2018-2023 (K Units)
- Figure 32. Europe Automatic Restraint System Revenue 2018-2023 (\$ Millions)
- Figure 33. Middle East & Africa Automatic Restraint System Sales 2018-2023 (K Units)
- Figure 34. Middle East & Africa Automatic Restraint System Revenue 2018-2023 (\$ Millions)
- Figure 35. Americas Automatic Restraint System Sales Market Share by Country in 2022
- Figure 36. Americas Automatic Restraint System Revenue Market Share by Country in 2022
- Figure 37. Americas Automatic Restraint System Sales Market Share by Type (2018-2023)
- Figure 38. Americas Automatic Restraint System Sales Market Share by Application (2018-2023)
- Figure 39. United States Automatic Restraint System Revenue Growth 2018-2023 (\$ Millions)
- Figure 40. Canada Automatic Restraint System Revenue Growth 2018-2023 (\$ Millions)
- Figure 41. Mexico Automatic Restraint System Revenue Growth 2018-2023 (\$ Millions)
- Figure 42. Brazil Automatic Restraint System Revenue Growth 2018-2023 (\$ Millions)
- Figure 43. APAC Automatic Restraint System Sales Market Share by Region in 2022
- Figure 44. APAC Automatic Restraint System Revenue Market Share by Regions in 2022
- Figure 45. APAC Automatic Restraint System Sales Market Share by Type (2018-2023)
- Figure 46. APAC Automatic Restraint System Sales Market Share by Application (2018-2023)
- Figure 47. China Automatic Restraint System Revenue Growth 2018-2023 (\$ Millions)
- Figure 48. Japan Automatic Restraint System Revenue Growth 2018-2023 (\$ Millions)
- Figure 49. South Korea Automatic Restraint System Revenue Growth 2018-2023 (\$ Millions)
- Figure 50. Southeast Asia Automatic Restraint System Revenue Growth 2018-2023 (\$ Millions)
- Figure 51. India Automatic Restraint System Revenue Growth 2018-2023 (\$ Millions)
- Figure 52. Australia Automatic Restraint System Revenue Growth 2018-2023 (\$ Millions)
- Figure 53. China Taiwan Automatic Restraint System Revenue Growth 2018-2023 (\$ Millions)



- Figure 54. Europe Automatic Restraint System Sales Market Share by Country in 2022
- Figure 55. Europe Automatic Restraint System Revenue Market Share by Country in 2022
- Figure 56. Europe Automatic Restraint System Sales Market Share by Type (2018-2023)
- Figure 57. Europe Automatic Restraint System Sales Market Share by Application (2018-2023)
- Figure 58. Germany Automatic Restraint System Revenue Growth 2018-2023 (\$ Millions)
- Figure 59. France Automatic Restraint System Revenue Growth 2018-2023 (\$ Millions)
- Figure 60. UK Automatic Restraint System Revenue Growth 2018-2023 (\$ Millions)
- Figure 61. Italy Automatic Restraint System Revenue Growth 2018-2023 (\$ Millions)
- Figure 62. Russia Automatic Restraint System Revenue Growth 2018-2023 (\$ Millions)
- Figure 63. Middle East & Africa Automatic Restraint System Sales Market Share by Country in 2022
- Figure 64. Middle East & Africa Automatic Restraint System Revenue Market Share by Country in 2022
- Figure 65. Middle East & Africa Automatic Restraint System Sales Market Share by Type (2018-2023)
- Figure 66. Middle East & Africa Automatic Restraint System Sales Market Share by Application (2018-2023)
- Figure 67. Egypt Automatic Restraint System Revenue Growth 2018-2023 (\$ Millions)
- Figure 68. South Africa Automatic Restraint System Revenue Growth 2018-2023 (\$ Millions)
- Figure 69. Israel Automatic Restraint System Revenue Growth 2018-2023 (\$ Millions)
- Figure 70. Turkey Automatic Restraint System Revenue Growth 2018-2023 (\$ Millions)
- Figure 71. GCC Country Automatic Restraint System Revenue Growth 2018-2023 (\$ Millions)
- Figure 72. Manufacturing Cost Structure Analysis of Automatic Restraint System in 2022
- Figure 73. Manufacturing Process Analysis of Automatic Restraint System
- Figure 74. Industry Chain Structure of Automatic Restraint System
- Figure 75. Channels of Distribution
- Figure 76. Global Automatic Restraint System Sales Market Forecast by Region (2024-2029)
- Figure 77. Global Automatic Restraint System Revenue Market Share Forecast by Region (2024-2029)
- Figure 78. Global Automatic Restraint System Sales Market Share Forecast by Type (2024-2029)



Figure 79. Global Automatic Restraint System Revenue Market Share Forecast by Type (2024-2029)

Figure 80. Global Automatic Restraint System Sales Market Share Forecast by Application (2024-2029)

Figure 81. Global Automatic Restraint System Revenue Market Share Forecast by Application (2024-2029)



#### I would like to order

Product name: Global Automatic Restraint System Market Growth 2023-2029

Product link: <a href="https://marketpublishers.com/r/G96181D4DEECEN.html">https://marketpublishers.com/r/G96181D4DEECEN.html</a>

Price: US\$ 3,660.00 (Single User License / Electronic Delivery)

If you want to order Corporate License or Hard Copy, please, contact our Customer

Service:

info@marketpublishers.com

### **Payment**

To pay by Credit Card (Visa, MasterCard, American Express, PayPal), please, click button on product page <a href="https://marketpublishers.com/r/G96181D4DEECEN.html">https://marketpublishers.com/r/G96181D4DEECEN.html</a>

To pay by Wire Transfer, please, fill in your contact details in the form below:

First name:		
Last name:		
Email:		
Company:		
Address:		
City:		
Zip code:		
Country:		
Tel:		
Fax:		
Your message:		
	**All fields are required	
	Custumer signature	

Please, note that by ordering from marketpublishers.com you are agreeing to our Terms & Conditions at <a href="https://marketpublishers.com/docs/terms.html">https://marketpublishers.com/docs/terms.html</a>

To place an order via fax simply print this form, fill in the information below and fax the completed form to +44 20 7900 3970