

# Global Automated External Defibrillator (AED) Market Growth 2020-2025

https://marketpublishers.com/r/G4A25D792B2EN.html

Date: February 2020

Pages: 165

Price: US\$ 3,660.00 (Single User License)

ID: G4A25D792B2EN

# **Abstracts**

The report requires updating with new data and is sent in 48 hours after order is placed.

According to this study, over the next five years the Automated External Defibrillator (AED) market will register a 4.4% CAGR in terms of revenue, the global market size will reach \$ 890.1 million by 2025, from \$ 750.5 million in 2019. In particular, this report presents the global market share (sales and revenue) of key companies in Automated External Defibrillator (AED) business, shared in Chapter 3.

This report presents a comprehensive overview, market shares, and growth opportunities of Automated External Defibrillator (AED) market by type, application, key manufacturers and key regions and countries.

This study considers the Automated External Defibrillator (AED) value and volume generated from the sales of the following segments:

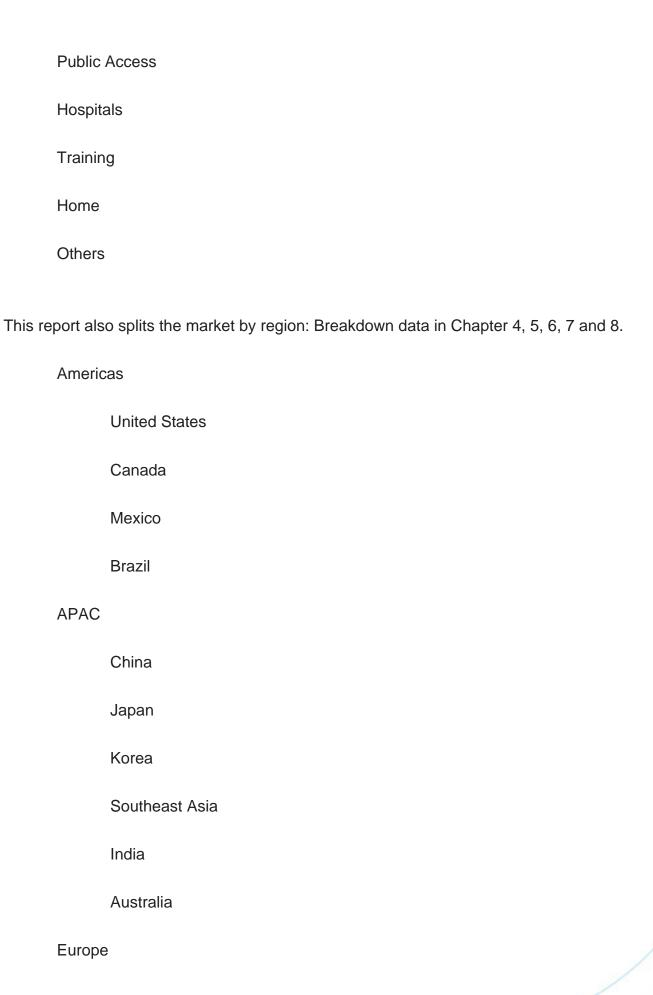
Segmentation by type: breakdown data from 2015 to 2020, in Section 2.3; and forecast to 2025 in section 11.7.

Fully automated

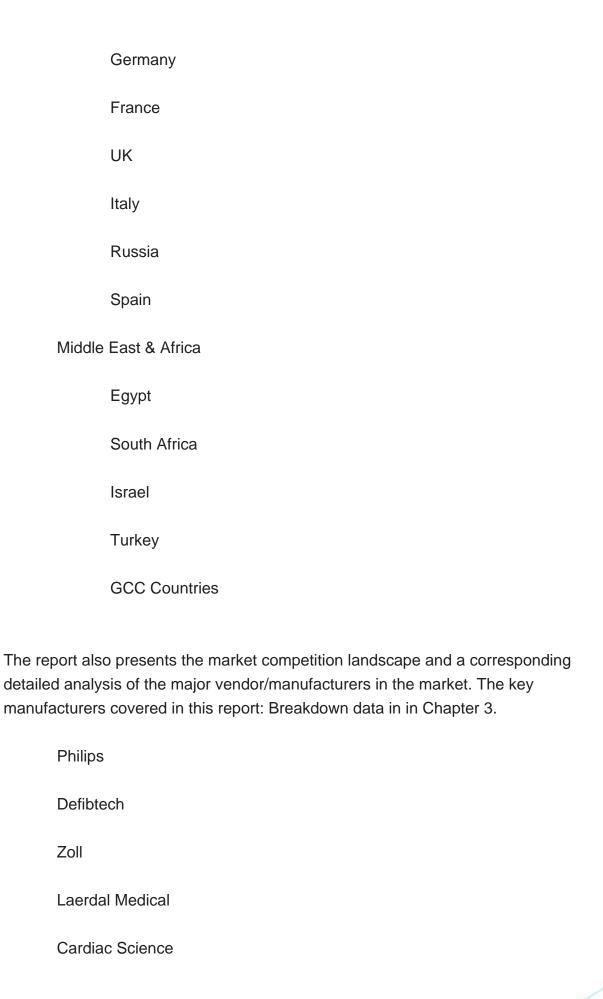
Semi-automated

Segmentation by application: breakdown data from 2015 to 2020, in Section 2.4; and forecast to 2024 in section 11.8.

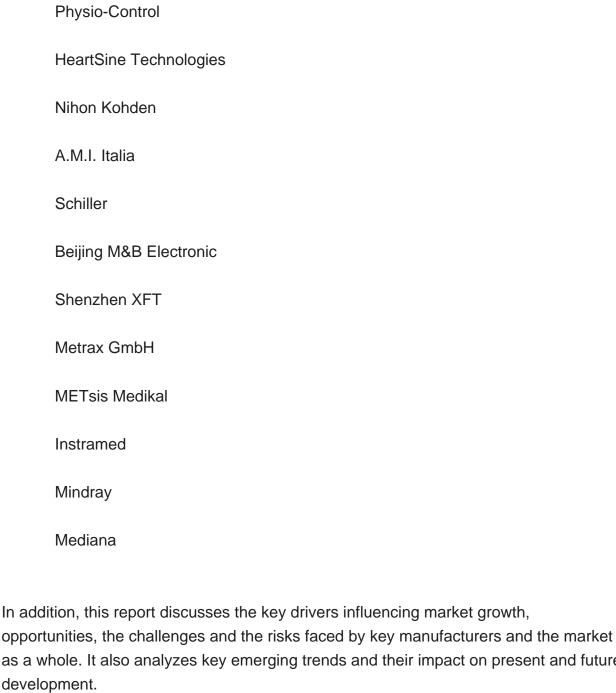












opportunities, the challenges and the risks faced by key manufacturers and the market as a whole. It also analyzes key emerging trends and their impact on present and future development.

### Research objectives

To study and analyze the global Automated External Defibrillator (AED) consumption (value & volume) by key regions/countries, type and application, history data from 2015 to 2019, and forecast to 2025.

To understand the structure of Automated External Defibrillator (AED) market by identifying its various subsegments.



Focuses on the key global Automated External Defibrillator (AED) manufacturers, to define, describe and analyze the sales volume, value, market share, market competition landscape, SWOT analysis and development plans in next few years.

To analyze the Automated External Defibrillator (AED) with respect to individual growth trends, future prospects, and their contribution to the total market.

To share detailed information about the key factors influencing the growth of the market (growth potential, opportunities, drivers, industry-specific challenges and risks).

To project the consumption of Automated External Defibrillator (AED) submarkets, with respect to key regions (along with their respective key countries).

To analyze competitive developments such as expansions, agreements, new product launches, and acquisitions in the market.

To strategically profile the key players and comprehensively analyze their growth strategies.



## **Contents**

#### 1 SCOPE OF THE REPORT

- 1.1 Market Introduction
- 1.2 Research Objectives
- 1.3 Years Considered
- 1.4 Market Research Methodology
- 1.5 Data Source
- 1.6 Economic Indicators
- 1.7 Currency Considered

### **2 EXECUTIVE SUMMARY**

- 2.1 World Market Overview
  - 2.1.1 Global Automated External Defibrillator (AED) Consumption 2015-2025
  - 2.1.2 Automated External Defibrillator (AED) Consumption CAGR by Region
- 2.2 Automated External Defibrillator (AED) Segment by Type
  - 2.2.1 Fully automated
  - 2.2.2 Semi-automated
- 2.3 Automated External Defibrillator (AED) Consumption by Type
- 2.3.1 Global Automated External Defibrillator (AED) Consumption Market Share by Type (2015-2020)
- 2.3.2 Global Automated External Defibrillator (AED) Revenue and Market Share by Type (2015-2020)
  - 2.3.3 Global Automated External Defibrillator (AED) Sale Price by Type (2015-2020)
- 2.4 Automated External Defibrillator (AED) Segment by Application
  - 2.4.1 Public Access
  - 2.4.2 Hospitals
  - 2.4.3 Training
  - 2.4.4 Home
  - 2.4.5 Others
- 2.5 Automated External Defibrillator (AED) Consumption by Application
- 2.5.1 Global Automated External Defibrillator (AED) Consumption Market Share by Type (2015-2020)
- 2.5.2 Global Automated External Defibrillator (AED) Value and Market Share by Type (2015-2020)
- 2.5.3 Global Automated External Defibrillator (AED) Sale Price by Type (2015-2020)



## 3 GLOBAL AUTOMATED EXTERNAL DEFIBRILLATOR (AED) BY COMPANY

- 3.1 Global Automated External Defibrillator (AED) Sales Market Share by Company
  - 3.1.1 Global Automated External Defibrillator (AED) Sales by Company (2018-2020)
- 3.1.2 Global Automated External Defibrillator (AED) Sales Market Share by Company (2018-2020)
- 3.2 Global Automated External Defibrillator (AED) Revenue Market Share by Company
- 3.2.1 Global Automated External Defibrillator (AED) Revenue by Company (2018-2020)
- 3.2.2 Global Automated External Defibrillator (AED) Revenue Market Share by Company (2018-2020)
- 3.3 Global Automated External Defibrillator (AED) Sale Price by Company
- 3.4 Global Automated External Defibrillator (AED) Manufacturing Base Distribution, Sales Area, Type by Company
- 3.4.1 Global Automated External Defibrillator (AED) Manufacturing Base Distribution and Sales Area by Company
  - 3.4.2 Players Automated External Defibrillator (AED) Products Offered
- 3.5 Market Concentration Rate Analysis
  - 3.5.1 Competition Landscape Analysis
  - 3.5.2 Concentration Ratio (CR3, CR5 and CR10) (2018-2020)
- 3.6 New Products and Potential Entrants
- 3.7 Mergers & Acquisitions, Expansion

# 4 AUTOMATED EXTERNAL DEFIBRILLATOR (AED) BY REGIONS

- 4.1 Automated External Defibrillator (AED) by Regions
- 4.2 Americas Automated External Defibrillator (AED) Consumption Growth
- 4.3 APAC Automated External Defibrillator (AED) Consumption Growth
- 4.4 Europe Automated External Defibrillator (AED) Consumption Growth
- 4.5 Middle East & Africa Automated External Defibrillator (AED) Consumption Growth

### **5 AMERICAS**

- 5.1 Americas Automated External Defibrillator (AED) Consumption by Countries
- 5.1.1 Americas Automated External Defibrillator (AED) Consumption by Countries (2015-2020)
- 5.1.2 Americas Automated External Defibrillator (AED) Value by Countries (2015-2020)
- 5.2 Americas Automated External Defibrillator (AED) Consumption by Type



- 5.3 Americas Automated External Defibrillator (AED) Consumption by Application
- 5.4 United States
- 5.5 Canada
- 5.6 Mexico
- 5.7 Brazil
- 5.8 Key Economic Indicators of Few Americas Countries

### 6 APAC

- 6.1 APAC Automated External Defibrillator (AED) Consumption by Regions
- 6.1.1 APAC Automated External Defibrillator (AED) Consumption by Regions (2015-2020)
  - 6.1.2 APAC Automated External Defibrillator (AED) Value by Regions (2015-2020)
- 6.2 APAC Automated External Defibrillator (AED) Consumption by Type
- 6.3 APAC Automated External Defibrillator (AED) Consumption by Application
- 6.4 China
- 6.5 Japan
- 6.6 Korea
- 6.7 Southeast Asia
- 6.8 India
- 6.9 Australia
- 6.10 Key Economic Indicators of Few APAC Regions

### **7 EUROPE**

- 7.1 Europe Automated External Defibrillator (AED) by Countries
- 7.1.1 Europe Automated External Defibrillator (AED) Consumption by Countries (2015-2020)
  - 7.1.2 Europe Automated External Defibrillator (AED) Value by Countries (2015-2020)
- 7.2 Europe Automated External Defibrillator (AED) Consumption by Type
- 7.3 Europe Automated External Defibrillator (AED) Consumption by Application
- 7.4 Germany
- 7.5 France
- 7.6 UK
- 7.7 Italy
- 7.8 Russia
- 7.9 Spain
- 7.10 Key Economic Indicators of Few Europe Countries



### **8 MIDDLE EAST & AFRICA**

- 8.1 Middle East & Africa Automated External Defibrillator (AED) by Countries
- 8.1.1 Middle East & Africa Automated External Defibrillator (AED) Consumption by Countries (2015-2020)
- 8.1.2 Middle East & Africa Automated External Defibrillator (AED) Value by Countries (2015-2020)
- 8.2 Middle East & Africa Automated External Defibrillator (AED) Consumption by Type
- 8.3 Middle East & Africa Automated External Defibrillator (AED) Consumption by Application
- 8.4 Egypt
- 8.5 South Africa
- 8.6 Israel
- 8.7 Turkey
- 8.8 GCC Countries

### 9 MARKET DRIVERS, CHALLENGES AND TRENDS

- 9.1 Market Drivers and Impact
  - 9.1.1 Growing Demand from Key Regions
  - 9.1.2 Growing Demand from Key Applications and Potential Industries
- 9.2 Market Challenges and Impact
- 9.3 Market Trends

### 10 MARKETING, DISTRIBUTORS AND CUSTOMER

- 10.1 Sales Channel
  - 10.1.1 Direct Channels
  - 10.1.2 Indirect Channels
- 10.2 Automated External Defibrillator (AED) Distributors
- 10.3 Automated External Defibrillator (AED) Customer

# 11 GLOBAL AUTOMATED EXTERNAL DEFIBRILLATOR (AED) MARKET FORECAST

- 11.1 Global Automated External Defibrillator (AED) Consumption Forecast (2021-2025)
- 11.2 Global Automated External Defibrillator (AED) Forecast by Regions
- 11.2.1 Global Automated External Defibrillator (AED) Forecast by Regions (2021-2025)



- 11.2.2 Global Automated External Defibrillator (AED) Value Forecast by Regions (2021-2025)
  - 11.2.3 Americas Consumption Forecast
  - 11.2.4 APAC Consumption Forecast
  - 11.2.5 Europe Consumption Forecast
  - 11.2.6 Middle East & Africa Consumption Forecast
- 11.3 Americas Forecast by Countries
  - 11.3.1 United States Market Forecast
  - 11.3.2 Canada Market Forecast
  - 11.3.3 Mexico Market Forecast
  - 11.3.4 Brazil Market Forecast
- 11.4 APAC Forecast by Countries
  - 11.4.1 China Market Forecast
  - 11.4.2 Japan Market Forecast
  - 11.4.3 Korea Market Forecast
  - 11.4.4 Southeast Asia Market Forecast
  - 11.4.5 India Market Forecast
  - 11.4.6 Australia Market Forecast
- 11.5 Europe Forecast by Countries
  - 11.5.1 Germany Market Forecast
  - 11.5.2 France Market Forecast
  - 11.5.3 UK Market Forecast
  - 11.5.4 Italy Market Forecast
  - 11.5.5 Russia Market Forecast
  - 11.5.6 Spain Market Forecast
- 11.6 Middle East & Africa Forecast by Countries
  - 11.6.1 Egypt Market Forecast
  - 11.6.2 South Africa Market Forecast
  - 11.6.3 Israel Market Forecast
  - 11.6.4 Turkey Market Forecast
  - 11.6.5 GCC Countries Market Forecast
- 11.7 Global Automated External Defibrillator (AED) Forecast by Type
- 11.8 Global Automated External Defibrillator (AED) Forecast by Application

### 12 KEY PLAYERS ANALYSIS

- 12.1 Philips
  - 12.1.1 Company Information
  - 12.1.2 Automated External Defibrillator (AED) Product Offered



- 12.1.3 Philips Automated External Defibrillator (AED) Sales, Revenue, Price and Gross Margin (2018-2020)
  - 12.1.4 Main Business Overview
  - 12.1.5 Philips Latest Developments
- 12.2 Defibtech
  - 12.2.1 Company Information
  - 12.2.2 Automated External Defibrillator (AED) Product Offered
- 12.2.3 Defibtech Automated External Defibrillator (AED) Sales, Revenue, Price and Gross Margin (2018-2020)
  - 12.2.4 Main Business Overview
  - 12.2.5 Defibtech Latest Developments
- 12.3 Zoll
  - 12.3.1 Company Information
  - 12.3.2 Automated External Defibrillator (AED) Product Offered
- 12.3.3 Zoll Automated External Defibrillator (AED) Sales, Revenue, Price and Gross Margin (2018-2020)
  - 12.3.4 Main Business Overview
  - 12.3.5 Zoll Latest Developments
- 12.4 Laerdal Medical
  - 12.4.1 Company Information
  - 12.4.2 Automated External Defibrillator (AED) Product Offered
- 12.4.3 Laerdal Medical Automated External Defibrillator (AED) Sales, Revenue, Price and Gross Margin (2018-2020)
  - 12.4.4 Main Business Overview
  - 12.4.5 Laerdal Medical Latest Developments
- 12.5 Cardiac Science
  - 12.5.1 Company Information
  - 12.5.2 Automated External Defibrillator (AED) Product Offered
- 12.5.3 Cardiac Science Automated External Defibrillator (AED) Sales, Revenue, Price and Gross Margin (2018-2020)
  - 12.5.4 Main Business Overview
  - 12.5.5 Cardiac Science Latest Developments
- 12.6 Physio-Control
  - 12.6.1 Company Information
  - 12.6.2 Automated External Defibrillator (AED) Product Offered
- 12.6.3 Physio-Control Automated External Defibrillator (AED) Sales, Revenue, Price and Gross Margin (2018-2020)
  - 12.6.4 Main Business Overview
  - 12.6.5 Physio-Control Latest Developments



- 12.7 HeartSine Technologies
  - 12.7.1 Company Information
  - 12.7.2 Automated External Defibrillator (AED) Product Offered
  - 12.7.3 HeartSine Technologies Automated External Defibrillator (AED) Sales,

Revenue, Price and Gross Margin (2018-2020)

- 12.7.4 Main Business Overview
- 12.7.5 HeartSine Technologies Latest Developments
- 12.8 Nihon Kohden
  - 12.8.1 Company Information
  - 12.8.2 Automated External Defibrillator (AED) Product Offered
- 12.8.3 Nihon Kohden Automated External Defibrillator (AED) Sales, Revenue, Price and Gross Margin (2018-2020)
  - 12.8.4 Main Business Overview
  - 12.8.5 Nihon Kohden Latest Developments
- 12.9 A.M.I. Italia
  - 12.9.1 Company Information
  - 12.9.2 Automated External Defibrillator (AED) Product Offered
- 12.9.3 A.M.I. Italia Automated External Defibrillator (AED) Sales, Revenue, Price and Gross Margin (2018-2020)
  - 12.9.4 Main Business Overview
  - 12.9.5 A.M.I. Italia Latest Developments
- 12.10 Schiller
  - 12.10.1 Company Information
  - 12.10.2 Automated External Defibrillator (AED) Product Offered
- 12.10.3 Schiller Automated External Defibrillator (AED) Sales, Revenue, Price and Gross Margin (2018-2020)
  - 12.10.4 Main Business Overview
  - 12.10.5 Schiller Latest Developments
- 12.11 Beijing M&B Electronic
  - 12.11.1 Company Information
  - 12.11.2 Automated External Defibrillator (AED) Product Offered
  - 12.11.3 Beijing M&B Electronic Automated External Defibrillator (AED) Sales,

Revenue, Price and Gross Margin (2018-2020)

- 12.11.4 Main Business Overview
- 12.11.5 Beijing M&B Electronic Latest Developments
- 12.12 Shenzhen XFT
  - 12.12.1 Company Information
  - 12.12.2 Automated External Defibrillator (AED) Product Offered
- 12.12.3 Shenzhen XFT Automated External Defibrillator (AED) Sales, Revenue, Price



### and Gross Margin (2018-2020)

- 12.12.4 Main Business Overview
- 12.12.5 Shenzhen XFT Latest Developments
- 12.13 Metrax GmbH
  - 12.13.1 Company Information
- 12.13.2 Automated External Defibrillator (AED) Product Offered
- 12.13.3 Metrax GmbH Automated External Defibrillator (AED) Sales, Revenue, Price and Gross Margin (2018-2020)
  - 12.13.4 Main Business Overview
  - 12.13.5 Metrax GmbH Latest Developments
- 12.14 METsis Medikal
  - 12.14.1 Company Information
  - 12.14.2 Automated External Defibrillator (AED) Product Offered
- 12.14.3 METsis Medikal Automated External Defibrillator (AED) Sales, Revenue, Price and Gross Margin (2018-2020)
  - 12.14.4 Main Business Overview
  - 12.14.5 METsis Medikal Latest Developments
- 12.15 Instramed
- 12.15.1 Company Information
- 12.15.2 Automated External Defibrillator (AED) Product Offered
- 12.15.3 Instramed Automated External Defibrillator (AED) Sales, Revenue, Price and Gross Margin (2018-2020)
  - 12.15.4 Main Business Overview
  - 12.15.5 Instramed Latest Developments
- 12.16 Mindray
  - 12.16.1 Company Information
  - 12.16.2 Automated External Defibrillator (AED) Product Offered
- 12.16.3 Mindray Automated External Defibrillator (AED) Sales, Revenue, Price and Gross Margin (2018-2020)
  - 12.16.4 Main Business Overview
  - 12.16.5 Mindray Latest Developments
- 12.17 Mediana
  - 12.17.1 Company Information
  - 12.17.2 Automated External Defibrillator (AED) Product Offered
- 12.17.3 Mediana Automated External Defibrillator (AED) Sales, Revenue, Price and Gross Margin (2018-2020)
  - 12.17.4 Main Business Overview
  - 12.17.5 Mediana Latest Developments



# 13 RESEARCH FINDINGS AND CONCLUSION



# **List Of Tables**

### LIST OF TABLES

- Table 1. Research Methodology
- Table 2. Data Source
- Table 3. Automated External Defibrillator (AED) Consumption CAGR by Region 2015-2025 (\$ Millions)
- Table 4. Major Players of Fully automated
- Table 5. Major Players of Semi-automated
- Table 6. Global Consumption Sales by Type (2015-2020)
- Table 7. Global Automated External Defibrillator (AED) Consumption Market Share by Type (2015-2020)
- Table 8. Global Automated External Defibrillator (AED) Revenue by Type (2015-2020) (\$ million)
- Table 9. Global Automated External Defibrillator (AED) Value Market Share by Type (2015-2020) (\$ Millions)
- Table 10. Global Automated External Defibrillator (AED) Sale Price by Type (2015-2020)
- Table 11. Global Consumption Sales by Application (2015-2020)
- Table 12. Global Automated External Defibrillator (AED) Consumption Market Share by Application (2015-2020)
- Table 13. Global Automated External Defibrillator (AED) Value by Application (2015-2020)
- Table 14. Global Automated External Defibrillator (AED) Value Market Share by Application (2015-2020)
- Table 15. Global Automated External Defibrillator (AED) Sale Price by Application (2015-2020)
- Table 16. Global Automated External Defibrillator (AED) Sales by Company (2017-2019) (K Units)
- Table 17. Global Automated External Defibrillator (AED) Sales Market Share by Company (2017-2019)
- Table 18. Global Automated External Defibrillator (AED) Revenue by Company (2017-2019) (\$ Millions)
- Table 19. Global Automated External Defibrillator (AED) Revenue Market Share by Company (2017-2019)
- Table 20. Global Automated External Defibrillator (AED) Sale Price by Company (2017-2019)
- Table 21. Global Automated External Defibrillator (AED) Manufacturing Base



Distribution and Sales Area by Manufacturers

Table 22. Players Automated External Defibrillator (AED) Products Offered

Table 23. Automated External Defibrillator (AED) Concentration Ratio (CR3, CR5 and CR10) (2017-2019)

Table 24. Global Automated External Defibrillator (AED) Consumption by Regions 2015-2020 (K Units)

Table 25. Global Automated External Defibrillator (AED) Consumption Market Share by Regions 2015-2020

Table 26. Global Automated External Defibrillator (AED) Value by Regions 2015-2020 (\$ Millions)

Table 27. Global Automated External Defibrillator (AED) Value Market Share by Regions 2015-2020

Table 28. Americas Automated External Defibrillator (AED) Consumption by Countries (2015-2020) (K Units)

Table 29. Americas Automated External Defibrillator (AED) Consumption Market Share by Countries (2015-2020)

Table 30. Americas Automated External Defibrillator (AED) Value by Countries (2015-2020) (\$ Millions)

Table 31. Americas Automated External Defibrillator (AED) Value Market Share by Countries (2015-2020)

Table 32. Americas Automated External Defibrillator (AED) Consumption by Type (2015-2020) (K Units)

Table 33. Americas Automated External Defibrillator (AED) Consumption Market Share by Type (2015-2020)

Table 34. Americas Automated External Defibrillator (AED) Consumption by Application (2015-2020) (K Units)

Table 35. Americas Automated External Defibrillator (AED) Consumption Market Share by Application (2015-2020)

Table 36. APAC Automated External Defibrillator (AED) Consumption by Countries (2015-2020) (K Units)

Table 37. APAC Automated External Defibrillator (AED) Consumption Market Share by Countries (2015-2020)

Table 38. APAC Automated External Defibrillator (AED) Value by Regions (2015-2020) (\$ Millions)

Table 39. APAC Automated External Defibrillator (AED) Value Market Share by Regions (2015-2020)

Table 40. APAC Automated External Defibrillator (AED) Consumption by Type (2015-2020) (K Units)

Table 41. APAC Automated External Defibrillator (AED) Consumption Market Share by



Type (2015-2020)

Table 42. APAC Automated External Defibrillator (AED) Consumption by Application (2015-2020) (K Units)

Table 43. APAC Automated External Defibrillator (AED) Consumption Market Share by Application (2015-2020)

Table 44. Europe Automated External Defibrillator (AED) Consumption by Countries (2015-2020) (K Units)

Table 45. Europe Automated External Defibrillator (AED) Consumption Market Share by Countries (2015-2020)

Table 46. Europe Automated External Defibrillator (AED) Value by Countries (2015-2020) (\$ Millions)

Table 47. Europe Automated External Defibrillator (AED) Value Market Share by Countries (2015-2020)

Table 48. Europe Automated External Defibrillator (AED) Consumption by Type (2015-2020) (K Units)

Table 49. Europe Automated External Defibrillator (AED) Consumption Market Share by Type (2015-2020)

Table 50. Europe Automated External Defibrillator (AED) Consumption by Application (2015-2020) (K Units)

Table 51. Europe Automated External Defibrillator (AED) Consumption Market Share by Application (2015-2020)

Table 52. Middle East & Africa Automated External Defibrillator (AED) Consumption by Countries (2015-2020) (K Units)

Table 53. Middle East & Africa Automated External Defibrillator (AED) Consumption Market Share by Countries (2015-2020)

Table 54. Middle East & Africa Automated External Defibrillator (AED) Value by Countries (2015-2020) (\$ Millions)

Table 55. Middle East & Africa Automated External Defibrillator (AED) Value Market Share by Countries (2015-2020)

Table 56. Middle East & Africa Automated External Defibrillator (AED) Consumption by Type (2015-2020) (K Units)

Table 57. Middle East & Africa Automated External Defibrillator (AED) Consumption Market Share by Type (2015-2020)

Table 58. Middle East & Africa Automated External Defibrillator (AED) Consumption by Application (2015-2020) (K Units)

Table 59. Middle East & Africa Automated External Defibrillator (AED) Consumption Market Share by Application (2015-2020)

Table 60. Automated External Defibrillator (AED) Distributors List

Table 61. Automated External Defibrillator (AED) Customer List



Table 62. Global Automated External Defibrillator (AED) Consumption Forecast by Countries (2021-2025) (K Units)

Table 63. Global Automated External Defibrillator (AED) Consumption Market Forecast by Regions

Table 64. Global Automated External Defibrillator (AED) Value Forecast by Countries (2021-2025) (\$ Millions)

Table 65. Global Automated External Defibrillator (AED) Value Market Share Forecast by Regions

Table 66. Global Automated External Defibrillator (AED) Consumption Forecast by Type (2021-2025) (K Units)

Table 67. Global Automated External Defibrillator (AED) Consumption Market Share Forecast by Type (2021-2025)

Table 68. Global Automated External Defibrillator (AED) Value Forecast by Type (2021-2025) (\$ Millions)

Table 69. Global Automated External Defibrillator (AED) Value Market Share Forecast by Type (2021-2025)

Table 70. Global Automated External Defibrillator (AED) Consumption Forecast by Application (2021-2025) (K Units)

Table 71. Global Automated External Defibrillator (AED) Consumption Market Share Forecast by Application (2021-2025)

Table 72. Global Automated External Defibrillator (AED) Value Forecast by Application (2021-2025) (\$ Millions)

Table 73. Global Automated External Defibrillator (AED) Value Market Share Forecast by Application (2021-2025)

Table 74. Philips Product Offered

Table 75. Philips Automated External Defibrillator (AED) Sales (K Units), Revenue (\$ Million), Price (USD/Unit) and Gross Margin (2018-2020E)

Table 76. Philips Main Business

Table 77. Philips Latest Developments

Table 78. Philips Basic Information, Company Total Revenue (in \$ million), Automated External Defibrillator (AED) Manufacturing Base, Sales Area and Its Competitors

Table 79. Defibtech Product Offered

Table 80. Defibtech Automated External Defibrillator (AED) Sales (K Units), Revenue (\$ Million), Price (USD/Unit) and Gross Margin (2018-2020E)

Table 81. Defibtech Main Business

Table 82. Defibtech Latest Developments

Table 83. Defibtech Basic Information, Company Total Revenue (in \$ million), Automated External Defibrillator (AED) Manufacturing Base, Sales Area and Its Competitors



Table 84. Zoll Product Offered

Table 85. Zoll Automated External Defibrillator (AED) Sales (K Units), Revenue (\$

Million), Price (USD/Unit) and Gross Margin (2018-2020E)

Table 86. Zoll Main Business

Table 87. Zoll Latest Developments

Table 88. Zoll Basic Information, Company Total Revenue (in \$ million), Automated

External Defibrillator (AED) Manufacturing Base, Sales Area and Its Competitors

Table 89. Laerdal Medical Product Offered

Table 90. Laerdal Medical Automated External Defibrillator (AED) Sales (K Units),

Revenue (\$ Million), Price (USD/Unit) and Gross Margin (2018-2020E)

Table 91. Laerdal Medical Main Business

Table 92. Laerdal Medical Latest Developments

Table 93. Laerdal Medical Basic Information, Company Total Revenue (in \$ million),

Automated External Defibrillator (AED) Manufacturing Base, Sales Area and Its Competitors

Table 94. Cardiac Science Product Offered

Table 95. Cardiac Science Automated External Defibrillator (AED) Sales (K Units),

Revenue (\$ Million), Price (USD/Unit) and Gross Margin (2018-2020E)

Table 96. Cardiac Science Main Business

Table 97. Cardiac Science Latest Developments

Table 98. Cardiac Science Basic Information, Company Total Revenue (in \$ million),

Automated External Defibrillator (AED) Manufacturing Base, Sales Area and Its Competitors

Table 99. Physio-Control Product Offered

Table 100. Physio-Control Automated External Defibrillator (AED) Sales (K Units),

Revenue (\$ Million), Price (USD/Unit) and Gross Margin (2018-2020E)

Table 101. Physio-Control Main Business

Table 102. Physio-Control Latest Developments

Table 103. Physio-Control Basic Information, Company Total Revenue (in \$ million),

Automated External Defibrillator (AED) Manufacturing Base, Sales Area and Its Competitors

Table 104. HeartSine Technologies Product Offered

Table 105. HeartSine Technologies Basic Information, Company Total Revenue (in \$ million), Automated External Defibrillator (AED) Manufacturing Base, Sales Area and Its Competitors

Table 106. HeartSine Technologies Main Business

Table 107. HeartSine Technologies Latest Developments

Table 108. HeartSine Technologies Automated External Defibrillator (AED) Sales (K

Units), Revenue (\$ Million), Price (USD/Unit) and Gross Margin (2018-2020E)



Table 109. Nihon Kohden Product Offered

Table 110. Nihon Kohden Automated External Defibrillator (AED) Sales (K Units),

Revenue (\$ Million), Price (USD/Unit) and Gross Margin (2018-2020E)

Table 111. Nihon Kohden Main Business

Table 112. Nihon Kohden Latest Developments

Table 113. Nihon Kohden Basic Information, Company Total Revenue (in \$ million),

Automated External Defibrillator (AED) Manufacturing Base, Sales Area and Its

Competitors

Table 114. A.M.I. Italia Product Offered

Table 115. A.M.I. Italia Automated External Defibrillator (AED) Sales (K Units), Revenue

(\$ Million), Price (USD/Unit) and Gross Margin (2018-2020E)

Table 116. A.M.I. Italia Main Business

Table 117. A.M.I. Italia Latest Developments

Table 118. A.M.I. Italia Basic Information, Company Total Revenue (in \$ million),

Automated External Defibrillator (AED) Manufacturing Base, Sales Area and Its

Competitors

Table 119. Schiller Product Offered

Table 120. Schiller Automated External Defibrillator (AED) Sales (K Units), Revenue (\$

Million), Price (USD/Unit) and Gross Margin (2018-2020E)

Table 121. Schiller Main Business

Table 122. Schiller Latest Developments

Table 123. Schiller Basic Information, Company Total Revenue (in \$ million), Automated

External Defibrillator (AED) Manufacturing Base, Sales Area and Its Competitors

Table 124. Beijing M&B Electronic Product Offered

Table 125. Beijing M&B Electronic Automated External Defibrillator (AED) Sales (K

Units), Revenue (\$ Million), Price (USD/Unit) and Gross Margin (2018-2020E)

Table 126. Beijing M&B Electronic Main Business

Table 127. Beijing M&B Electronic Basic Information, Manufacturing Base, Sales Area

and Its Competitors

Table 128. Beijing M&B Electronic Latest Developments

Table 129. Shenzhen XFT Product Offered

Table 130. Shenzhen XFT Automated External Defibrillator (AED) Sales (K Units),

Revenue (\$ Million), Price (USD/Unit) and Gross Margin (2018-2020E)

Table 131. Shenzhen XFT Main Business

Table 132. Shenzhen XFT Basic Information, Manufacturing Base, Sales Area and Its

Competitors

Table 133. Shenzhen XFT Latest Developments

Table 134. Metrax GmbH Product Offered

Table 135. Metrax GmbH Automated External Defibrillator (AED) Sales (K Units),



Revenue (\$ Million), Price (USD/Unit) and Gross Margin (2018-2020E)

Table 136. Metrax GmbH Main Business

Table 137. Metrax GmbH Latest Developments

Table 138. Metrax GmbH Basic Information, Manufacturing Base, Sales Area and Its Competitors

Table 139. METsis Medikal Product Offered

Table 140. METsis Medikal Automated External Defibrillator (AED) Sales (K Units),

Revenue (\$ Million), Price (USD/Unit) and Gross Margin (2018-2020E)

Table 141. METsis Medikal Main Business

Table 142. METsis Medikal Latest Developments

Table 143. METsis Medikal Basic Information, Manufacturing Base, Sales Area and Its Competitors

Table 144. Instramed Product Offered

Table 145. Instramed Automated External Defibrillator (AED) Sales (K Units), Revenue

(\$ Million), Price (USD/Unit) and Gross Margin (2018-2020E)

Table 146. Instramed Main Business

Table 147. Instramed Latest Developments

Table 148. Instramed Basic Information, Manufacturing Base, Sales Area and Its

Competitors

Table 149. Mindray Product Offered

Table 150. Mindray Automated External Defibrillator (AED) Sales (K Units), Revenue (\$

Million), Price (USD/Unit) and Gross Margin (2018-2020E)

Table 151. Mindray Main Business

Table 152. Mindray Latest Developments

Table 153. Mindray Basic Information, Manufacturing Base, Sales Area and Its

Competitors

Table 154. Mediana Product Offered

Table 155. Mediana Automated External Defibrillator (AED) Sales (K Units), Revenue (\$

Million), Price (USD/Unit) and Gross Margin (2018-2020E)

Table 156. Mediana Main Business

Table 157. Mediana Latest Developments

Table 158. Mediana Basic Information, Manufacturing Base, Sales Area and Its

Competitors



# **List Of Figures**

### **LIST OF FIGURES**

- Figure 1. Picture of Automated External Defibrillator (AED)
- Figure 2. Automated External Defibrillator (AED) Report Years Considered
- Figure 3. Market Research Methodology
- Figure 4. Global Automated External Defibrillator (AED) Consumption Growth Rate 2015-2025 (K Units)
- Figure 5. Global Automated External Defibrillator (AED) Value Growth Rate 2015-2025 (\$ Millions)
- Figure 6. Product Picture of Fully automated
- Figure 7. Product Picture of Semi-automated
- Figure 8. Global Automated External Defibrillator (AED) Consumption Market Share by Type (2015-2020)
- Figure 9. Global Automated External Defibrillator (AED) Value Market Share by Type (2015-2020)
- Figure 10. Automated External Defibrillator (AED) Consumed in Public Access
- Figure 11. Global Automated External Defibrillator (AED) Market: Public Access (2015-2020) (K Units)
- Figure 12. Global Automated External Defibrillator (AED) Market: Public Access (2015-2020) (\$ Millions)
- Figure 13. Automated External Defibrillator (AED) Consumed in Hospitals
- Figure 14. Global Automated External Defibrillator (AED) Market: Hospitals (2015-2020) (K Units)
- Figure 15. Global Automated External Defibrillator (AED) Market: Hospitals (2015-2020) (\$ Millions)
- Figure 16. Automated External Defibrillator (AED) Consumed in Training
- Figure 17. Global Automated External Defibrillator (AED) Market: Training (2015-2020) (K Units)
- Figure 18. Global Automated External Defibrillator (AED) Market: Training (2015-2020) (\$ Millions)
- Figure 19. Automated External Defibrillator (AED) Consumed in Home
- Figure 20. Global Automated External Defibrillator (AED) Market: Home (2015-2020) (K Units)
- Figure 21. Global Automated External Defibrillator (AED) Market: Home (2015-2020) (\$ Millions)
- Figure 22. Automated External Defibrillator (AED) Consumed in Others
- Figure 23. Global Automated External Defibrillator (AED) Market: Others (2015-2020) (K



Units)

Figure 24. Global Automated External Defibrillator (AED) Market: Others (2015-2020) (\$ Millions)

Figure 25. Global Automated External Defibrillator (AED) Consumption Market Share by Application (2015-2020)

Figure 26. Global Automated External Defibrillator (AED) Value Market Share by Application (2015-2020)

Figure 27. Global Automated External Defibrillator (AED) Sales Market Share by Company in 2017

Figure 28. Global Automated External Defibrillator (AED) Sales Market Share by Company in 2019

Figure 29. Global Automated External Defibrillator (AED) Revenue Market Share by Company in 2017

Figure 30. Global Automated External Defibrillator (AED) Revenue Market Share by Company in 2019

Figure 31. Global Automated External Defibrillator (AED) Sale Price by Company in 2019

Figure 32. Global Automated External Defibrillator (AED) Consumption Market Share by Regions 2015-2020

Figure 33. Global Automated External Defibrillator (AED) Value Market Share by Regions 2015-2020

Figure 34. Americas Automated External Defibrillator (AED) Consumption 2015-2020 (K Units)

Figure 35. Americas Automated External Defibrillator (AED) Value 2015-2020 (\$ Millions)

Figure 36. APAC Automated External Defibrillator (AED) Consumption 2015-2020 (K Units)

Figure 37. APAC Automated External Defibrillator (AED) Value 2015-2020 (\$ Millions)

Figure 38. Europe Automated External Defibrillator (AED) Consumption 2015-2020 (K Units)

Figure 39. Europe Automated External Defibrillator (AED) Value 2015-2020 (\$ Millions)

Figure 40. Middle East & Africa Automated External Defibrillator (AED) Consumption 2015-2020 (K Units)

Figure 41. Middle East & Africa Automated External Defibrillator (AED) Value 2015-2020 (\$ Millions)

Figure 42. Americas Automated External Defibrillator (AED) Consumption Market Share by Countries in 2019

Figure 43. Americas Automated External Defibrillator (AED) Value Market Share by Countries in 2019



Figure 44. Americas Automated External Defibrillator (AED) Consumption Market Share by Type in 2019

Figure 45. Americas Automated External Defibrillator (AED) Consumption Market Share by Application in 2019

Figure 46. United States Automated External Defibrillator (AED) Consumption Growth 2015-2020 (K Units)

Figure 47. United States Automated External Defibrillator (AED) Value Growth 2015-2020 (\$ Millions)

Figure 48. Canada Automated External Defibrillator (AED) Consumption Growth 2015-2020 (K Units)

Figure 49. Canada Automated External Defibrillator (AED) Value Growth 2015-2020 (\$ Millions)

Figure 50. Mexico Automated External Defibrillator (AED) Consumption Growth 2015-2020 (K Units)

Figure 51. Mexico Automated External Defibrillator (AED) Value Growth 2015-2020 (\$ Millions)

Figure 52. APAC Automated External Defibrillator (AED) Consumption Market Share by Countries in 2019

Figure 53. APAC Automated External Defibrillator (AED) Value Market Share by Regions in 2019

Figure 54. APAC Automated External Defibrillator (AED) Consumption Market Share by Type in 2019

Figure 55. APAC Automated External Defibrillator (AED) Consumption Market Share by Application in 2019

Figure 56. China Automated External Defibrillator (AED) Consumption Growth 2015-2020 (K Units)

Figure 57. China Automated External Defibrillator (AED) Value Growth 2015-2020 (\$ Millions)

Figure 58. Japan Automated External Defibrillator (AED) Consumption Growth 2015-2020 (K Units)

Figure 59. Japan Automated External Defibrillator (AED) Value Growth 2015-2020 (\$ Millions)

Figure 60. Korea Automated External Defibrillator (AED) Consumption Growth 2015-2020 (K Units)

Figure 61. Korea Automated External Defibrillator (AED) Value Growth 2015-2020 (\$ Millions)

Figure 62. Southeast Asia Automated External Defibrillator (AED) Consumption Growth 2015-2020 (K Units)

Figure 63. Southeast Asia Automated External Defibrillator (AED) Value Growth



2015-2020 (\$ Millions)

Figure 64. India Automated External Defibrillator (AED) Consumption Growth 2015-2020 (K Units)

Figure 65. India Automated External Defibrillator (AED) Value Growth 2015-2020 (\$ Millions)

Figure 66. Australia Automated External Defibrillator (AED) Consumption Growth 2015-2020 (K Units)

Figure 67. Australia Automated External Defibrillator (AED) Value Growth 2015-2020 (\$ Millions)

Figure 68. Europe Automated External Defibrillator (AED) Consumption Market Share by Countries in 2019

Figure 69. Europe Automated External Defibrillator (AED) Value Market Share by Countries in 2019

Figure 70. Europe Automated External Defibrillator (AED) Consumption Market Share by Type in 2019

Figure 71. Europe Automated External Defibrillator (AED) Consumption Market Share by Application in 2019

Figure 72. Germany Automated External Defibrillator (AED) Consumption Growth 2015-2020 (K Units)

Figure 73. Germany Automated External Defibrillator (AED) Value Growth 2015-2020 (\$ Millions)

Figure 74. France Automated External Defibrillator (AED) Consumption Growth 2015-2020 (K Units)

Figure 75. France Automated External Defibrillator (AED) Value Growth 2015-2020 (\$ Millions)

Figure 76. UK Automated External Defibrillator (AED) Consumption Growth 2015-2020 (K Units)

Figure 77. UK Automated External Defibrillator (AED) Value Growth 2015-2020 (\$ Millions)

Figure 78. Italy Automated External Defibrillator (AED) Consumption Growth 2015-2020 (K Units)

Figure 79. Italy Automated External Defibrillator (AED) Value Growth 2015-2020 (\$ Millions)

Figure 80. Russia Automated External Defibrillator (AED) Consumption Growth 2015-2020 (K Units)

Figure 81. Russia Automated External Defibrillator (AED) Value Growth 2015-2020 (\$ Millions)

Figure 82. Spain Automated External Defibrillator (AED) Consumption Growth 2015-2020 (K Units)



Figure 83. Spain Automated External Defibrillator (AED) Value Growth 2015-2020 (\$ Millions)

Figure 84. Middle East & Africa Automated External Defibrillator (AED) Consumption Market Share by Countries in 2019

Figure 85. Middle East & Africa Automated External Defibrillator (AED) Value Market Share by Countries in 2019

Figure 86. Middle East & Africa Automated External Defibrillator (AED) Consumption Market Share by Type in 2019

Figure 87. Middle East & Africa Automated External Defibrillator (AED) Consumption Market Share by Application in 2019

Figure 88. Egypt Automated External Defibrillator (AED) Consumption Growth 2015-2020 (K Units)

Figure 89. Egypt Automated External Defibrillator (AED) Value Growth 2015-2020 (\$ Millions)

Figure 90. South Africa Automated External Defibrillator (AED) Consumption Growth 2015-2020 (K Units)

Figure 91. South Africa Automated External Defibrillator (AED) Value Growth 2015-2020 (\$ Millions)

Figure 92. Israel Automated External Defibrillator (AED) Consumption Growth 2015-2020 (K Units)

Figure 93. Israel Automated External Defibrillator (AED) Value Growth 2015-2020 (\$ Millions)

Figure 94. Turkey Automated External Defibrillator (AED) Consumption Growth 2015-2020 (K Units)

Figure 95. Turkey Automated External Defibrillator (AED) Value Growth 2015-2020 (\$ Millions)

Figure 96. GCC Countries Automated External Defibrillator (AED) Consumption Growth 2015-2020 (K Units)

Figure 97. GCC Countries Automated External Defibrillator (AED) Value Growth 2015-2020 (\$ Millions)

Figure 98. Global Automated External Defibrillator (AED) Consumption Growth Rate Forecast (2021-2025) (K Units)

Figure 99. Global Automated External Defibrillator (AED) Value Growth Rate Forecast (2021-2025) (\$ Millions)

Figure 100. Americas Automated External Defibrillator (AED) Consumption 2021-2025 (K Units)

Figure 101. Americas Automated External Defibrillator (AED) Value 2021-2025 (\$ Millions)

Figure 102. APAC Automated External Defibrillator (AED) Consumption 2021-2025 (K



# Units)

- Figure 103. APAC Automated External Defibrillator (AED) Value 2021-2025 (\$ Millions)
- Figure 104. Europe Automated External Defibrillator (AED) Consumption 2021-2025 (K Units)
- Figure 105. Europe Automated External Defibrillator (AED) Value 2021-2025 (\$ Millions)
- Figure 106. Middle East & Africa Automated External Defibrillator (AED) Consumption 2021-2025 (K Units)
- Figure 107. Middle East & Africa Automated External Defibrillator (AED) Value 2021-2025 (\$ Millions)
- Figure 108. United States Automated External Defibrillator (AED) Consumption 2021-2025 (K Units)
- Figure 109. United States Automated External Defibrillator (AED) Value 2021-2025 (\$ Millions)
- Figure 110. Canada Automated External Defibrillator (AED) Consumption 2021-2025 (K Units)
- Figure 111. Canada Automated External Defibrillator (AED) Value 2021-2025 (\$ Millions)
- Figure 112. Mexico Automated External Defibrillator (AED) Consumption 2021-2025 (K Units)
- Figure 113. Mexico Automated External Defibrillator (AED) Value 2021-2025 (\$ Millions)
- Figure 114. Brazil Automated External Defibrillator (AED) Consumption 2021-2025 (K Units)
- Figure 115. Brazil Automated External Defibrillator (AED) Value 2021-2025 (\$ Millions)
- Figure 116. China Automated External Defibrillator (AED) Consumption 2021-2025 (K Units)
- Figure 117. China Automated External Defibrillator (AED) Value 2021-2025 (\$ Millions)
- Figure 118. Japan Automated External Defibrillator (AED) Consumption 2021-2025 (K Units)
- Figure 119. Japan Automated External Defibrillator (AED) Value 2021-2025 (\$ Millions)
- Figure 120. Korea Automated External Defibrillator (AED) Consumption 2021-2025 (K Units)
- Figure 121. Korea Automated External Defibrillator (AED) Value 2021-2025 (\$ Millions)
- Figure 122. Southeast Asia Automated External Defibrillator (AED) Consumption 2021-2025 (K Units)
- Figure 123. Southeast Asia Automated External Defibrillator (AED) Value 2021-2025 (\$ Millions)
- Figure 124. India Automated External Defibrillator (AED) Consumption 2021-2025 (K Units)
- Figure 125. India Automated External Defibrillator (AED) Value 2021-2025 (\$ Millions)



- Figure 126. Australia Automated External Defibrillator (AED) Consumption 2021-2025 (K Units)
- Figure 127. Australia Automated External Defibrillator (AED) Value 2021-2025 (\$ Millions)
- Figure 128. Germany Automated External Defibrillator (AED) Consumption 2021-2025 (K Units)
- Figure 129. Germany Automated External Defibrillator (AED) Value 2021-2025 (\$ Millions)
- Figure 130. France Automated External Defibrillator (AED) Consumption 2021-2025 (K Units)
- Figure 131. France Automated External Defibrillator (AED) Value 2021-2025 (\$ Millions)
- Figure 132. UK Automated External Defibrillator (AED) Consumption 2021-2025 (K Units)
- Figure 133. UK Automated External Defibrillator (AED) Value 2021-2025 (\$ Millions)
- Figure 134. Italy Automated External Defibrillator (AED) Consumption 2021-2025 (K Units)
- Figure 135. Italy Automated External Defibrillator (AED) Value 2021-2025 (\$ Millions)
- Figure 136. Russia Automated External Defibrillator (AED) Consumption 2021-2025 (K Units)
- Figure 137. Russia Automated External Defibrillator (AED) Value 2021-2025 (\$ Millions)
- Figure 138. Spain Automated External Defibrillator (AED) Consumption 2021-2025 (K Units)
- Figure 139. Spain Automated External Defibrillator (AED) Value 2021-2025 (\$ Millions)
- Figure 140. Egypt Automated External Defibrillator (AED) Consumption 2021-2025 (K Units)
- Figure 141. Egypt Automated External Defibrillator (AED) Value 2021-2025 (\$ Millions)
- Figure 142. South Africa Automated External Defibrillator (AED) Consumption 2021-2025 (K Units)
- Figure 143. South Africa Automated External Defibrillator (AED) Value 2021-2025 (\$ Millions)
- Figure 144. Israel Automated External Defibrillator (AED) Consumption 2021-2025 (K Units)
- Figure 145. Israel Automated External Defibrillator (AED) Value 2021-2025 (\$ Millions)
- Figure 146. Turkey Automated External Defibrillator (AED) Consumption 2021-2025 (K Units)
- Figure 147. Turkey Automated External Defibrillator (AED) Value 2021-2025 (\$ Millions)
- Figure 148. GCC Countries Automated External Defibrillator (AED) Consumption 2021-2025 (K Units)
- Figure 149. GCC Countries Automated External Defibrillator (AED) Value 2021-2025 (\$



# Millions)

Figure 150. Philips Automated External Defibrillator (AED) Market Share (2018-2020)

Figure 151. Defibtech Automated External Defibrillator (AED) Market Share (2018-2020)

Figure 152. Zoll Automated External Defibrillator (AED) Market Share (2018-2020)

Figure 153. Laerdal Medical Automated External Defibrillator (AED) Market Share (2018-2020)

Figure 154. Cardiac Science Automated External Defibrillator (AED) Market Share (2018-2020)

Figure 155. Physio-Control Automated External Defibrillator (AED) Market Share (2018-2020)

Figure 156. HeartSine Technologies Automated External Defibrillator (AED) Market Share (2018-2020)

Figure 157. Nihon Kohden Automated External Defibrillator (AED) Market Share (2018-2020)

Figure 158. A.M.I. Italia Automated External Defibrillator (AED) Market Share (2018-2020)

Figure 159. Schiller Automated External Defibrillator (AED) Market Share (2018-2020)

Figure 160. Beijing M&B Electronic Automated External Defibrillator (AED) Market Share (2018-2020)

Figure 161. Shenzhen XFT Automated External Defibrillator (AED) Market Share (2018-2020)

Figure 162. Metrax GmbH Automated External Defibrillator (AED) Market Share (2018-2020)

Figure 163. METsis Medikal Automated External Defibrillator (AED) Market Share (2018-2020)

Figure 164. Instramed Automated External Defibrillator (AED) Market Share (2018-2020)



### I would like to order

Product name: Global Automated External Defibrillator (AED) Market Growth 2020-2025

Product link: https://marketpublishers.com/r/G4A25D792B2EN.html

Price: US\$ 3,660.00 (Single User License / Electronic Delivery)

If you want to order Corporate License or Hard Copy, please, contact our Customer

Service:

info@marketpublishers.com

# **Payment**

To pay by Credit Card (Visa, MasterCard, American Express, PayPal), please, click button on product page <a href="https://marketpublishers.com/r/G4A25D792B2EN.html">https://marketpublishers.com/r/G4A25D792B2EN.html</a>

To pay by Wire Transfer, please, fill in your contact details in the form below:

First name:	
Last name:	
Email:	
Company:	
Address:	
City:	
Zip code:	
Country:	
Tel:	
Fax:	
Your message:	
	**All fields are required
	Custumer signature

Please, note that by ordering from marketpublishers.com you are agreeing to our Terms & Conditions at <a href="https://marketpublishers.com/docs/terms.html">https://marketpublishers.com/docs/terms.html</a>

To place an order via fax simply print this form, fill in the information below and fax the completed form to +44 20 7900 3970