

Global Asset Performance Management Software Market Growth (Status and Outlook) 2019-2024

https://marketpublishers.com/r/G5ECF9D4BB7EN.html

Date: January 2019

Pages: 135

Price: US\$ 3,660.00 (Single User License)

ID: G5ECF9D4BB7EN

Abstracts

The report requires updating with new data and is sent in 48 hours after order is placed.

Asset Performance Management (APM) is a market of software tools and applications for optimizing operational assets (such as plants, equipment and infrastructure) essential to the operation of an enterprise. Organizations invest in APM tools and technologies to reduce unplanned repair work, increase asset availability, minimize maintenance costs and reduce the risk of failure for critical assets. These products can also improve an organization's ability to comply with regulations that prescribe how assets are inspected and maintained. APM uses data capture, integration, visualization and analytics to improve operations and maintenance timing, and to identify which maintenance and inspection activities to perform on mission-critical assets.

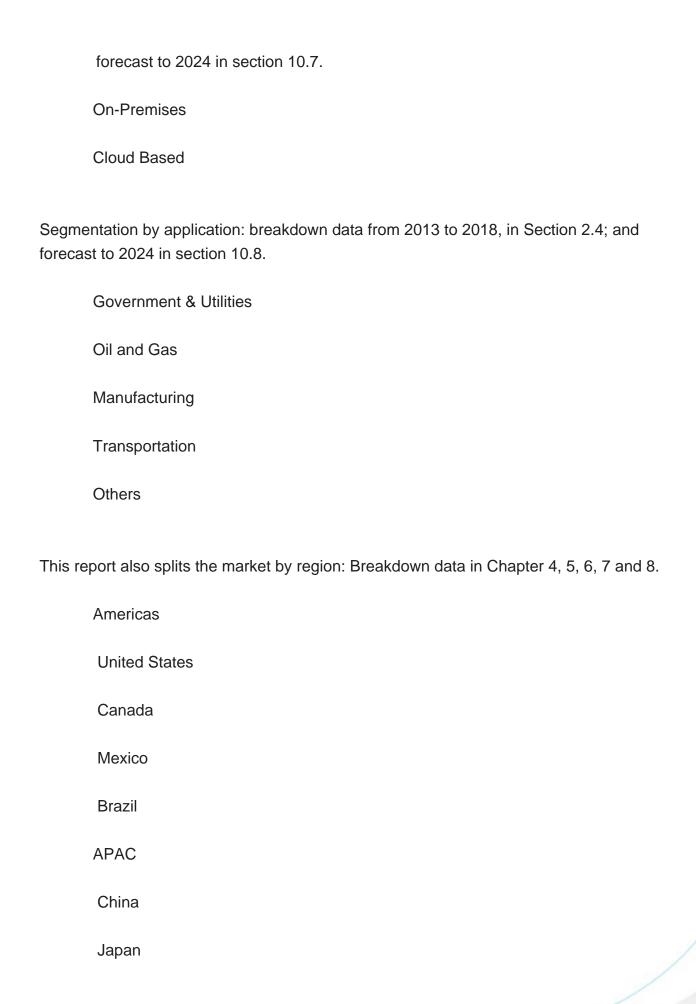
According to this study, over the next five years the Asset Performance Management Software market will register a xx% CAGR in terms of revenue, the global market size will reach US\$ xx million by 2024, from US\$ xx million in 2017. In particular, this report presents the global revenue market share of key companies in Asset Performance Management Software business, shared in Chapter 3.

This report presents a comprehensive overview, market shares and growth opportunities of Asset Performance Management Software market by product type, application, key companies and key regions.


This study considers the Asset Performance Management Software value generated from the sales of the following segments:

Segmentation by product type: breakdown data from 2013 to 2018, in Section 2.3; and



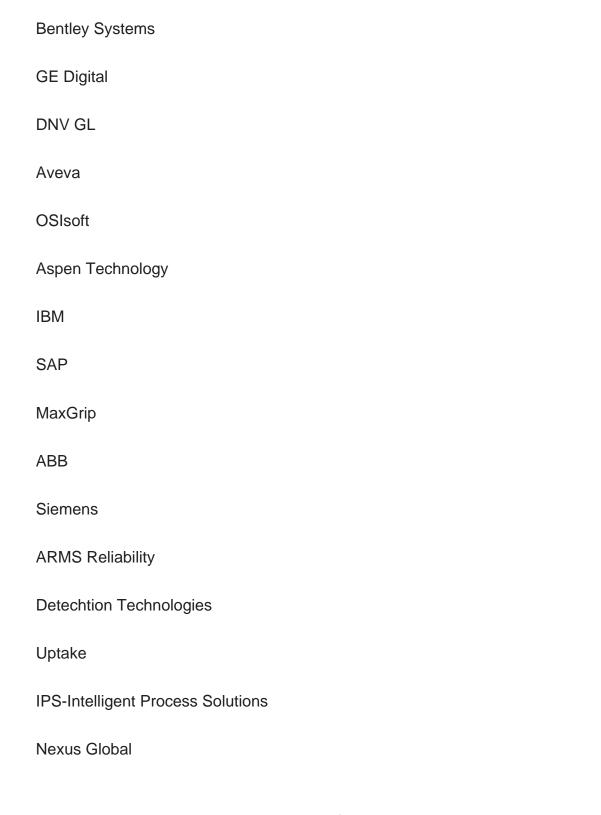






The report also presents the market competition landscape and a corresponding detailed analysis of the major vendor/manufacturers in the market. The key manufacturers covered in this report: Breakdown data in in Chapter 3.





In addition, this report discusses the key drivers influencing market growth, opportunities, the challenges and the risks faced by key players and the market as a whole. It also analyzes key emerging trends and their impact on present and future development.

Research objectives



To study and analyze the global Asset Performance Management Software market size by key regions/countries, product type and application, history data from 2013 to 2017, and forecast to 2024.

To understand the structure of Asset Performance Management Software market by identifying its various subsegments.

Focuses on the key global Asset Performance Management Software players, to define, describe and analyze the value, market share, market competition landscape, SWOT analysis and development plans in next few years.

To analyze the Asset Performance Management Software with respect to individual growth trends, future prospects, and their contribution to the total market.

To share detailed information about the key factors influencing the growth of the market (growth potential, opportunities, drivers, industry-specific challenges and risks).

To project the size of Asset Performance Management Software submarkets, with respect to key regions (along with their respective key countries).

To analyze competitive developments such as expansions, agreements, new product launches and acquisitions in the market.

To strategically profile the key players and comprehensively analyze their growth strategies.



Contents

1 SCOPE OF THE REPORT

- 1.1 Market Introduction
- 1.2 Research Objectives
- 1.3 Years Considered
- 1.4 Market Research Methodology
- 1.5 Economic Indicators
- 1.6 Currency Considered

2 EXECUTIVE SUMMARY

- 2.1 World Market Overview
 - 2.1.1 Global Asset Performance Management Software Market Size 2013-2023
 - 2.1.2 Asset Performance Management Software Market Size CAGR by Region
- 2.2 Asset Performance Management Software Segment by Type
 - 2.2.1 On-Premises
 - 2.2.2 Cloud Based
- 2.3 Asset Performance Management Software Market Size by Type
- 2.3.1 Global Asset Performance Management Software Market Size Market Share by Type (2013-2018)
- 2.3.2 Global Asset Performance Management Software Market Size Growth Rate by Type (2013-2018)
- 2.4 Asset Performance Management Software Segment by Application
 - 2.4.1 Government & Utilities
 - 2.4.2 Oil and Gas
 - 2.4.3 Manufacturing
 - 2.4.4 Transportation
 - 2.4.5 Others
- 2.5 Asset Performance Management Software Market Size by Application
- 2.5.1 Global Asset Performance Management Software Market Size Market Share by Application (2013-2018)
- 2.5.2 Global Asset Performance Management Software Market Size Growth Rate by Application (2013-2018)

3 GLOBAL ASSET PERFORMANCE MANAGEMENT SOFTWARE BY PLAYERS

3.1 Global Asset Performance Management Software Market Size Market Share by



Players

- 3.1.1 Global Asset Performance Management Software Market Size by Players (2016-2018)
- 3.1.2 Global Asset Performance Management Software Market Size Market Share by Players (2016-2018)
- 3.2 Global Asset Performance Management Software Key Players Head office and Products Offered
- 3.3 Market Concentration Rate Analysis
 - 3.3.1 Competition Landscape Analysis
 - 3.3.2 Concentration Ratio (CR3, CR5 and CR10) (2016-2018)
- 3.4 New Products and Potential Entrants
- 3.5 Mergers & Acquisitions, Expansion

4 ASSET PERFORMANCE MANAGEMENT SOFTWARE BY REGIONS

- 4.1 Asset Performance Management Software Market Size by Regions
- 4.2 Americas Asset Performance Management Software Market Size Growth
- 4.3 APAC Asset Performance Management Software Market Size Growth
- 4.4 Europe Asset Performance Management Software Market Size Growth
- 4.5 Middle East & Africa Asset Performance Management Software Market Size Growth

5 AMERICAS

- 5.1 Americas Asset Performance Management Software Market Size by Countries
- 5.2 Americas Asset Performance Management Software Market Size by Type
- 5.3 Americas Asset Performance Management Software Market Size by Application
- 5.4 United States
- 5.5 Canada
- 5.6 Mexico
- 5.7 Key Economic Indicators of Few Americas Countries

6 APAC

- 6.1 APAC Asset Performance Management Software Market Size by Countries
- 6.2 APAC Asset Performance Management Software Market Size by Type
- 6.3 APAC Asset Performance Management Software Market Size by Application
- 6.4 China
- 6.5 Japan
- 6.6 Korea



- 6.7 Southeast Asia
- 6.8 India
- 6.9 Australia
- 6.10 Key Economic Indicators of Few APAC Countries

7 EUROPE

- 7.1 Europe Asset Performance Management Software by Countries
- 7.2 Europe Asset Performance Management Software Market Size by Type
- 7.3 Europe Asset Performance Management Software Market Size by Application
- 7.4 Germany
- 7.5 France
- 7.6 UK
- 7.7 Italy
- 7.8 Russia
- 7.9 Spain
- 7.10 Key Economic Indicators of Few Europe Countries

8 MIDDLE EAST & AFRICA

- 8.1 Middle East & Africa Asset Performance Management Software by Countries
- 8.2 Middle East & Africa Asset Performance Management Software Market Size by Type
- 8.3 Middle East & Africa Asset Performance Management Software Market Size by Application
- 8.4 Egypt
- 8.5 South Africa
- 8.6 Israel
- 8.7 Turkey
- 8.8 GCC Countries

9 MARKET DRIVERS, CHALLENGES AND TRENDS

- 9.1 Market Drivers and Impact
 - 9.1.1 Growing Demand from Key Regions
 - 9.1.2 Growing Demand from Key Applications and Potential Industries
- 9.2 Market Challenges and Impact
- 9.3 Market Trends



10 GLOBAL ASSET PERFORMANCE MANAGEMENT SOFTWARE MARKET FORECAST

- 10.1 Global Asset Performance Management Software Market Size Forecast (2018-2023)
- 10.2 Global Asset Performance Management Software Forecast by Regions 10.2.1 Global Asset Performance Management Software Forecast by Regions (2018-2023)
 - 10.2.2 Americas Market Forecast
 - 10.2.3 APAC Market Forecast
 - 10.2.4 Europe Market Forecast
 - 10.2.5 Middle East & Africa Market Forecast
- 10.3 Americas Forecast by Countries
 - 10.3.1 United States Market Forecast
 - 10.3.2 Canada Market Forecast
 - 10.3.3 Mexico Market Forecast
 - 10.3.4 Brazil Market Forecast
- 10.4 APAC Forecast by Countries
 - 10.4.1 China Market Forecast
 - 10.4.2 Japan Market Forecast
 - 10.4.3 Korea Market Forecast
 - 10.4.4 Southeast Asia Market Forecast
 - 10.4.5 India Market Forecast
 - 10.4.6 Australia Market Forecast
- 10.5 Europe Forecast by Countries
 - 10.5.1 Germany Market Forecast
 - 10.5.2 France Market Forecast
 - 10.5.3 UK Market Forecast
- 10.5.4 Italy Market Forecast
- 10.5.5 Russia Market Forecast
- 10.5.6 Spain Market Forecast
- 10.6 Middle East & Africa Forecast by Countries
 - 10.6.1 Egypt Market Forecast
 - 10.6.2 South Africa Market Forecast
 - 10.6.3 Israel Market Forecast
 - 10.6.4 Turkey Market Forecast
 - 10.6.5 GCC Countries Market Forecast
- 10.7 Global Asset Performance Management Software Forecast by Type
- 10.8 Global Asset Performance Management Software Forecast by Application



11 KEY PLAYERS ANALYSIS

- 11.1 Bentley Systems
 - 11.1.1 Company Details
 - 11.1.2 Asset Performance Management Software Product Offered
- 11.1.3 Bentley Systems Asset Performance Management Software Revenue, Gross Margin and Market Share (2016-2018)
 - 11.1.4 Main Business Overview
 - 11.1.5 Bentley Systems News
- 11.2 GE Digital
 - 11.2.1 Company Details
 - 11.2.2 Asset Performance Management Software Product Offered
- 11.2.3 GE Digital Asset Performance Management Software Revenue, Gross Margin and Market Share (2016-2018)
 - 11.2.4 Main Business Overview
 - 11.2.5 GE Digital News
- 11.3 DNV GL
 - 11.3.1 Company Details
 - 11.3.2 Asset Performance Management Software Product Offered
- 11.3.3 DNV GL Asset Performance Management Software Revenue, Gross Margin and Market Share (2016-2018)
 - 11.3.4 Main Business Overview
 - 11.3.5 DNV GL News
- 11.4 Aveva
 - 11.4.1 Company Details
 - 11.4.2 Asset Performance Management Software Product Offered
- 11.4.3 Aveva Asset Performance Management Software Revenue, Gross Margin and Market Share (2016-2018)
 - 11.4.4 Main Business Overview
 - 11.4.5 Aveva News
- 11.5 OSIsoft
 - 11.5.1 Company Details
 - 11.5.2 Asset Performance Management Software Product Offered
- 11.5.3 OSIsoft Asset Performance Management Software Revenue, Gross Margin and Market Share (2016-2018)
 - 11.5.4 Main Business Overview
 - 11.5.5 OSIsoft News
- 11.6 Aspen Technology



- 11.6.1 Company Details
- 11.6.2 Asset Performance Management Software Product Offered
- 11.6.3 Aspen Technology Asset Performance Management Software Revenue, Gross Margin and Market Share (2016-2018)
 - 11.6.4 Main Business Overview
 - 11.6.5 Aspen Technology News
- 11.7 IBM
 - 11.7.1 Company Details
 - 11.7.2 Asset Performance Management Software Product Offered
- 11.7.3 IBM Asset Performance Management Software Revenue, Gross Margin and Market Share (2016-2018)
 - 11.7.4 Main Business Overview
 - 11.7.5 IBM News
- 11.8 SAP
 - 11.8.1 Company Details
 - 11.8.2 Asset Performance Management Software Product Offered
- 11.8.3 SAP Asset Performance Management Software Revenue, Gross Margin and Market Share (2016-2018)
 - 11.8.4 Main Business Overview
 - 11.8.5 SAP News
- 11.9 MaxGrip
 - 11.9.1 Company Details
 - 11.9.2 Asset Performance Management Software Product Offered
- 11.9.3 MaxGrip Asset Performance Management Software Revenue, Gross Margin and Market Share (2016-2018)
 - 11.9.4 Main Business Overview
 - 11.9.5 MaxGrip News
- 11.10 ABB
 - 11.10.1 Company Details
 - 11.10.2 Asset Performance Management Software Product Offered
- 11.10.3 ABB Asset Performance Management Software Revenue, Gross Margin and Market Share (2016-2018)
 - 11.10.4 Main Business Overview
 - 11.10.5 ABB News
- 11.11 Siemens
- 11.12 ARMS Reliability
- 11.13 Detechtion Technologies
- 11.14 Uptake
- 11.15 IPS-Intelligent Process Solutions



11.16 Nexus Global

12 RESEARCH FINDINGS AND CONCLUSION



List Of Tables

LIST OF TABLES AND FIGURES

Table Product Specifications of Asset Performance Management Software

Figure Asset Performance Management Software Report Years Considered

Figure Market Research Methodology

Figure Global Asset Performance Management Software Market Size Growth Rate 2013-2023 (\$ Millions)

Table Asset Performance Management Software Market Size CAGR by Region 2013-2023 (\$ Millions)

Table Major Players of On-Premises

Table Major Players of Cloud Based

Table Market Size by Type (2013-2018) (\$ Millions)

Table Global Asset Performance Management Software Market Size Market Share by Type (2013-2018)

Figure Global Asset Performance Management Software Market Size Market Share by Type (2013-2018)

Figure Global On-Premises Market Size Growth Rate

Figure Global Cloud Based Market Size Growth Rate

Figure Asset Performance Management Software Consumed in Government & Utilities Figure Global Asset Performance Management Software Market: Government & Utilities (2013-2018) (\$ Millions)

Figure Global Government & Utilities YoY Growth (\$ Millions)

Figure Asset Performance Management Software Consumed in Oil and Gas

Figure Global Asset Performance Management Software Market: Oil and Gas (2013-2018) (\$ Millions)

Figure Global Oil and Gas YoY Growth (\$ Millions)

Figure Asset Performance Management Software Consumed in Manufacturing

Figure Global Asset Performance Management Software Market: Manufacturing (2013-2018) (\$ Millions)

Figure Global Manufacturing YoY Growth (\$ Millions)

Figure Asset Performance Management Software Consumed in Transportation

Figure Global Asset Performance Management Software Market: Transportation (2013-2018) (\$ Millions)

Figure Global Transportation YoY Growth (\$ Millions)

Figure Asset Performance Management Software Consumed in Others

Figure Global Asset Performance Management Software Market: Others (2013-2018) (\$ Millions)



Figure Global Others YoY Growth (\$ Millions)

Table Global Asset Performance Management Software Market Size by Application (2013-2018) (\$ Millions)

Table Global Asset Performance Management Software Market Size Market Share by Application (2013-2018)

Figure Global Asset Performance Management Software Market Size Market Share by Application (2013-2018)

Figure Global Asset Performance Management Software Market Size in Government & Utilities Growth Rate

Figure Global Asset Performance Management Software Market Size in Oil and Gas Growth Rate

Figure Global Asset Performance Management Software Market Size in Manufacturing Growth Rate

Figure Global Asset Performance Management Software Market Size in Transportation Growth Rate

Figure Global Asset Performance Management Software Market Size in Others Growth Rate

Table Global Asset Performance Management Software Revenue by Players (2016-2018) (\$ Millions)

Table Global Asset Performance Management Software Revenue Market Share by Players (2016-2018)

Figure Global Asset Performance Management Software Revenue Market Share by Players in 2017

Table Global Asset Performance Management Software Key Players Head office and Products Offered

Table Asset Performance Management Software Concentration Ratio (CR3, CR5 and CR10) (2016-2018)

Table Global Asset Performance Management Software Market Size by Regions 2013-2018 (\$ Millions)

Table Global Asset Performance Management Software Market Size Market Share by Regions 2013-2018

Figure Global Asset Performance Management Software Market Size Market Share by Regions 2013-2018

Figure Americas Asset Performance Management Software Market Size 2013-2018 (\$ Millions)

Figure APAC Asset Performance Management Software Market Size 2013-2018 (\$ Millions)

Figure Europe Asset Performance Management Software Market Size 2013-2018 (\$ Millions)



Figure Middle East & Africa Asset Performance Management Software Market Size 2013-2018 (\$ Millions)

Table Americas Asset Performance Management Software Market Size by Countries (2013-2018) (\$ Millions)

Table Americas Asset Performance Management Software Market Size Market Share by Countries (2013-2018)

Figure Americas Asset Performance Management Software Market Size Market Share by Countries in 2017

Table Americas Asset Performance Management Software Market Size by Type (2013-2018) (\$ Millions)

Table Americas Asset Performance Management Software Market Size Market Share by Type (2013-2018)

Figure Americas Asset Performance Management Software Market Size Market Share by Type in 2017

Table Americas Asset Performance Management Software Market Size by Application (2013-2018) (\$ Millions)

Table Americas Asset Performance Management Software Market Size Market Share by Application (2013-2018)

Figure Americas Asset Performance Management Software Market Size Market Share by Application in 2017

Figure United States Asset Performance Management Software Market Size Growth 2013-2018 (\$ Millions)

Figure Canada Asset Performance Management Software Market Size Growth 2013-2018 (\$ Millions)

Figure Mexico Asset Performance Management Software Market Size Growth 2013-2018 (\$ Millions)

Table APAC Asset Performance Management Software Market Size by Countries (2013-2018) (\$ Millions)

Table APAC Asset Performance Management Software Market Size Market Share by Countries (2013-2018)

Figure APAC Asset Performance Management Software Market Size Market Share by Countries in 2017

Table APAC Asset Performance Management Software Market Size by Type (2013-2018) (\$ Millions)

Table APAC Asset Performance Management Software Market Size Market Share by Type (2013-2018)

Figure APAC Asset Performance Management Software Market Size Market Share by Type in 2017

Table APAC Asset Performance Management Software Market Size by Application



(2013-2018) (\$ Millions)

Table APAC Asset Performance Management Software Market Size Market Share by Application (2013-2018)

Figure APAC Asset Performance Management Software Market Size Market Share by Application in 2017

Figure China Asset Performance Management Software Market Size Growth 2013-2018 (\$ Millions)

Figure Japan Asset Performance Management Software Market Size Growth 2013-2018 (\$ Millions)

Figure Korea Asset Performance Management Software Market Size Growth 2013-2018 (\$ Millions)

Figure Southeast Asia Asset Performance Management Software Market Size Growth 2013-2018 (\$ Millions)

Figure India Asset Performance Management Software Market Size Growth 2013-2018 (\$ Millions)

Figure Australia Asset Performance Management Software Market Size Growth 2013-2018 (\$ Millions)

Table Europe Asset Performance Management Software Market Size by Countries (2013-2018) (\$ Millions)

Table Europe Asset Performance Management Software Market Size Market Share by Countries (2013-2018)

Figure Europe Asset Performance Management Software Market Size Market Share by Countries in 2017

Table Europe Asset Performance Management Software Market Size by Type (2013-2018) (\$ Millions)

Table Europe Asset Performance Management Software Market Size Market Share by Type (2013-2018)

Figure Europe Asset Performance Management Software Market Size Market Share by Type in 2017

Table Europe Asset Performance Management Software Market Size by Application (2013-2018) (\$ Millions)

Table Europe Asset Performance Management Software Market Size Market Share by Application (2013-2018)

Figure Europe Asset Performance Management Software Market Size Market Share by Application in 2017

Figure Germany Asset Performance Management Software Market Size Growth 2013-2018 (\$ Millions)

Figure France Asset Performance Management Software Market Size Growth 2013-2018 (\$ Millions)



Figure UK Asset Performance Management Software Market Size Growth 2013-2018 (\$ Millions)

Figure Italy Asset Performance Management Software Market Size Growth 2013-2018 (\$ Millions)

Figure Russia Asset Performance Management Software Market Size Growth 2013-2018 (\$ Millions)

Figure Spain Asset Performance Management Software Market Size Growth 2013-2018 (\$ Millions)

Table Middle East & Africa Asset Performance Management Software Market Size by Countries (2013-2018) (\$ Millions)

Table Middle East & Africa Asset Performance Management Software Market Size Market Share by Countries (2013-2018)

Figure Middle East & Africa Asset Performance Management Software Market Size Market Share by Countries in 2017

Table Middle East & Africa Asset Performance Management Software Market Size by Type (2013-2018) (\$ Millions)

Table Middle East & Africa Asset Performance Management Software Market Size Market Share by Type (2013-2018)

Figure Middle East & Africa Asset Performance Management Software Market Size Market Share by Type in 2017

Table Middle East & Africa Asset Performance Management Software Market Size by Application (2013-2018) (\$ Millions)

Table Middle East & Africa Asset Performance Management Software Market Size Market Share by Application (2013-2018)

Figure Middle East & Africa Asset Performance Management Software Market Size Market Share by Application in 2017

Figure Egypt Asset Performance Management Software Market Size Growth 2013-2018 (\$ Millions)

Figure South Africa Asset Performance Management Software Market Size Growth 2013-2018 (\$ Millions)

Figure Israel Asset Performance Management Software Market Size Growth 2013-2018 (\$ Millions)

Figure Turkey Asset Performance Management Software Market Size Growth 2013-2018 (\$ Millions)

Figure GCC Countries Asset Performance Management Software Market Size Growth 2013-2018 (\$ Millions)

Figure Global Asset Performance Management Software arket Size Forecast (2018-2023) (\$ Millions)

Table Global Asset Performance Management Software Market Size Forecast by



Regions (2018-2023) (\$ Millions)

Table Global Asset Performance Management Software Market Size Market Share Forecast by Regions

Figure Americas Asset Performance Management Software Market Size 2018-2023 (\$ Millions)

Figure APAC Asset Performance Management Software Market Size 2018-2023 (\$ Millions)

Figure Europe Asset Performance Management Software Market Size 2018-2023 (\$ Millions)

Figure Middle East & Africa Asset Performance Management Software Market Size 2018-2023 (\$ Millions)

Figure United States Asset Performance Management Software Market Size 2018-2023 (\$ Millions)

Figure Canada Asset Performance Management Software Market Size 2018-2023 (\$ Millions)

Figure Mexico Asset Performance Management Software Market Size 2018-2023 (\$ Millions)

Figure Brazil Asset Performance Management Software Market Size 2018-2023 (\$ Millions)

Figure China Asset Performance Management Software Market Size 2018-2023 (\$ Millions)

Figure Japan Asset Performance Management Software Market Size 2018-2023 (\$ Millions)

Figure Korea Asset Performance Management Software Market Size 2018-2023 (\$ Millions)

Figure Southeast Asia Asset Performance Management Software Market Size 2018-2023 (\$ Millions)

Figure India Asset Performance Management Software Market Size 2018-2023 (\$ Millions)

Figure Australia Asset Performance Management Software Market Size 2018-2023 (\$ Millions)

Figure Germany Asset Performance Management Software Market Size 2018-2023 (\$ Millions)

Figure France Asset Performance Management Software Market Size 2018-2023 (\$ Millions)

Figure UK Asset Performance Management Software Market Size 2018-2023 (\$ Millions)

Figure Italy Asset Performance Management Software Market Size 2018-2023 (\$ Millions)



Figure Russia Asset Performance Management Software Market Size 2018-2023 (\$ Millions)

Figure Spain Asset Performance Management Software Market Size 2018-2023 (\$ Millions)

Figure Egypt Asset Performance Management Software Market Size 2018-2023 (\$ Millions)

Figure South Africa Asset Performance Management Software Market Size 2018-2023 (\$ Millions)

Figure Israel Asset Performance Management Software Market Size 2018-2023 (\$ Millions)

Figure Turkey Asset Performance Management Software Market Size 2018-2023 (\$ Millions)

Figure GCC Countries Asset Performance Management Software Market Size 2018-2023 (\$ Millions)

Table Global Asset Performance Management Software Market Size Forecast by Type (2018-2023) (\$ Millions)

Table Global Asset Performance Management Software Market Size Market Share Forecast by Type (2018-2023)

Table Global Asset Performance Management Software Market Size Forecast by Application (2018-2023) (\$ Millions)

Table Global Asset Performance Management Software Market Size Market Share Forecast by Application (2018-2023)

Table Bentley Systems Basic Information, Head Office, Major Market Areas and Its Competitors

Table Bentley Systems Asset Performance Management Software Revenue and Gross Margin (2016-2018)

Figure Bentley Systems Asset Performance Management Software Market Share (2016-2018)

Table GE Digital Basic Information, Head Office, Major Market Areas and Its Competitors

Table GE Digital Asset Performance Management Software Revenue and Gross Margin (2016-2018)

Figure GE Digital Asset Performance Management Software Market Share (2016-2018) Table DNV GL Basic Information, Head Office, Major Market Areas and Its Competitors Table DNV GL Asset Performance Management Software Revenue and Gross Margin (2016-2018)

Figure DNV GL Asset Performance Management Software Market Share (2016-2018) Table Aveva Basic Information, Head Office, Major Market Areas and Its Competitors Table Aveva Asset Performance Management Software Revenue and Gross Margin



(2016-2018)

Figure Aveva Asset Performance Management Software Market Share (2016-2018) Table OSIsoft Basic Information, Head Office, Major Market Areas and Its Competitors Table OSIsoft Asset Performance Management Software Revenue and Gross Margin (2016-2018)

Figure OSIsoft Asset Performance Management Software Market Share (2016-2018) Table Aspen Technology Basic Information, Head Office, Major Market Areas and Its Competitors

Table Aspen Technology Asset Performance Management Software Revenue and Gross Margin (2016-2018)

Figure Aspen Technology Asset Performance Management Software Market Share (2016-2018)

Table IBM Basic Information, Head Office, Major Market Areas and Its Competitors Table IBM Asset Performance Management Software Revenue and Gross Margin (2016-2018)

Figure IBM Asset Performance Management Software Market Share (2016-2018)
Table SAP Basic Information, Head Office, Major Market Areas and Its Competitors
Table SAP Asset Performance Management Software Revenue and Gross Margin
(2016-2018)

Figure SAP Asset Performance Management Software Market Share (2016-2018)
Table MaxGrip Basic Information, Head Office, Major Market Areas and Its Competitors
Table MaxGrip Asset Performance Management Software Revenue and Gross Margin
(2016-2018)

Figure MaxGrip Asset Performance Management Software Market Share (2016-2018) Table ABB Basic Information, Head Office, Major Market Areas and Its Competitors Table ABB Asset Performance Management Software Revenue and Gross Margin (2016-2018)

Figure ABB Asset Performance Management Software Market Share (2016-2018)

Table Siemens Basic Information, Head Office, Major Market Areas and Its Competitors

Table ARMS Reliability Basic Information, Head Office, Major Market Areas and Its

Competitors

Table Detechtion Technologies Basic Information, Head Office, Major Market Areas and Its Competitors

Table Uptake Basic Information, Head Office, Major Market Areas and Its Competitors Table IPS-Intelligent Process Solutions Basic Information, Head Office, Major Market Areas and Its Competitors

Table Nexus Global Basic Information, Head Office, Major Market Areas and Its



I would like to order

Product name: Global Asset Performance Management Software Market Growth (Status and Outlook)

2019-2024

Product link: https://marketpublishers.com/r/G5ECF9D4BB7EN.html

Price: US\$ 3,660.00 (Single User License / Electronic Delivery)

If you want to order Corporate License or Hard Copy, please, contact our Customer

Service:

info@marketpublishers.com

Payment

First name:

To pay by Credit Card (Visa, MasterCard, American Express, PayPal), please, click button on product page https://marketpublishers.com/r/G5ECF9D4BB7EN.html

To pay by Wire Transfer, please, fill in your contact details in the form below:

Last name:	
Email:	
Company:	
Address:	
City:	
Zip code:	
Country:	
Tel:	
Fax:	
Your message:	
	**All fields are required
	Custumer signature

Please, note that by ordering from marketpublishers.com you are agreeing to our Terms & Conditions at https://marketpublishers.com/docs/terms.html

To place an order via fax simply print this form, fill in the information below and fax the completed form to +44 20 7900 3970



