

Global Ashwagandha Gummies Market Growth 2024-2030

https://marketpublishers.com/r/G428216A2BD3EN.html

Date: January 2024

Pages: 133

Price: US\$ 3,660.00 (Single User License)

ID: G428216A2BD3EN

Abstracts

The report requires updating with new data and is sent in 48 hours after order is placed.

According to our LPI (LP Information) latest study, the global Ashwagandha Gummies market size was valued at US\$ million in 2023. With growing demand in downstream market, the Ashwagandha Gummies is forecast to a readjusted size of US\$ million by 2030 with a CAGR of % during review period.

The research report highlights the growth potential of the global Ashwagandha Gummies market. Ashwagandha Gummies are expected to show stable growth in the future market. However, product differentiation, reducing costs, and supply chain optimization remain crucial for the widespread adoption of Ashwagandha Gummies. Market players need to invest in research and development, forge strategic partnerships, and align their offerings with evolving consumer preferences to capitalize on the immense opportunities presented by the Ashwagandha Gummies market.

Key Features:

The report on Ashwagandha Gummies market reflects various aspects and provide valuable insights into the industry.

Market Size and Growth: The research report provide an overview of the current size and growth of the Ashwagandha Gummies market. It may include historical data, market segmentation by Type (e.g., Men, Women), and regional breakdowns.

Market Drivers and Challenges: The report can identify and analyse the factors driving the growth of the Ashwagandha Gummies market, such as government regulations,



environmental concerns, technological advancements, and changing consumer preferences. It can also highlight the challenges faced by the industry, including infrastructure limitations, range anxiety, and high upfront costs.

Competitive Landscape: The research report provides analysis of the competitive landscape within the Ashwagandha Gummies market. It includes profiles of key players, their market share, strategies, and product offerings. The report can also highlight emerging players and their potential impact on the market.

Technological Developments: The research report can delve into the latest technological developments in the Ashwagandha Gummies industry. This include advancements in Ashwagandha Gummies technology, Ashwagandha Gummies new entrants, Ashwagandha Gummies new investment, and other innovations that are shaping the future of Ashwagandha Gummies.

Downstream Procumbent Preference: The report can shed light on customer procumbent behaviour and adoption trends in the Ashwagandha Gummies market. It includes factors influencing customer ' purchasing decisions, preferences for Ashwagandha Gummies product.

Government Policies and Incentives: The research report analyse the impact of government policies and incentives on the Ashwagandha Gummies market. This may include an assessment of regulatory frameworks, subsidies, tax incentives, and other measures aimed at promoting Ashwagandha Gummies market. The report also evaluates the effectiveness of these policies in driving market growth.

Environmental Impact and Sustainability: The research report assess the environmental impact and sustainability aspects of the Ashwagandha Gummies market.

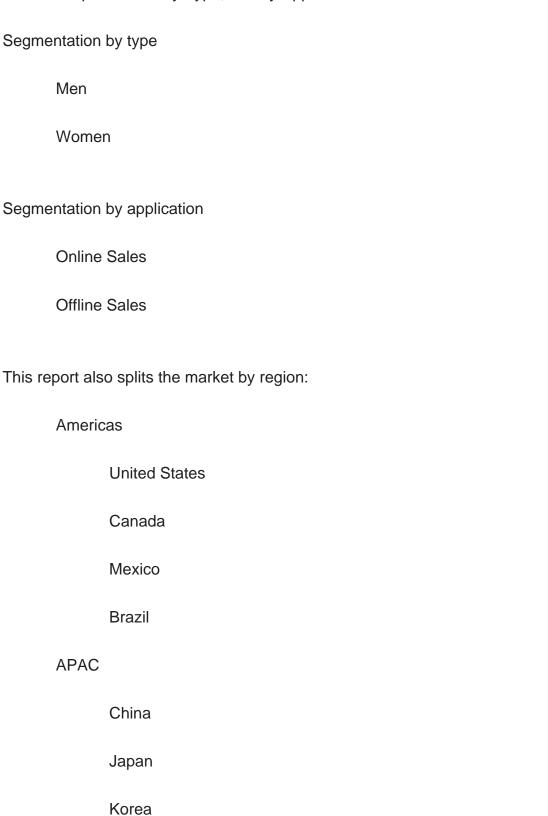
Market Forecasts and Future Outlook: Based on the analysis conducted, the research report provide market forecasts and outlook for the Ashwagandha Gummies industry. This includes projections of market size, growth rates, regional trends, and predictions on technological advancements and policy developments.

Recommendations and Opportunities: The report conclude with recommendations for industry stakeholders, policymakers, and investors. It highlights potential opportunities for market players to capitalize on emerging trends, overcome challenges, and contribute to the growth and development of the Ashwagandha Gummies market.




Market Segmentation:

Ashwagandha Gummies market is split by Type and by Application. For the period 2019-2030, the growth among segments provides accurate calculations and forecasts for consumption value by Type, and by Application in terms of volume and value.





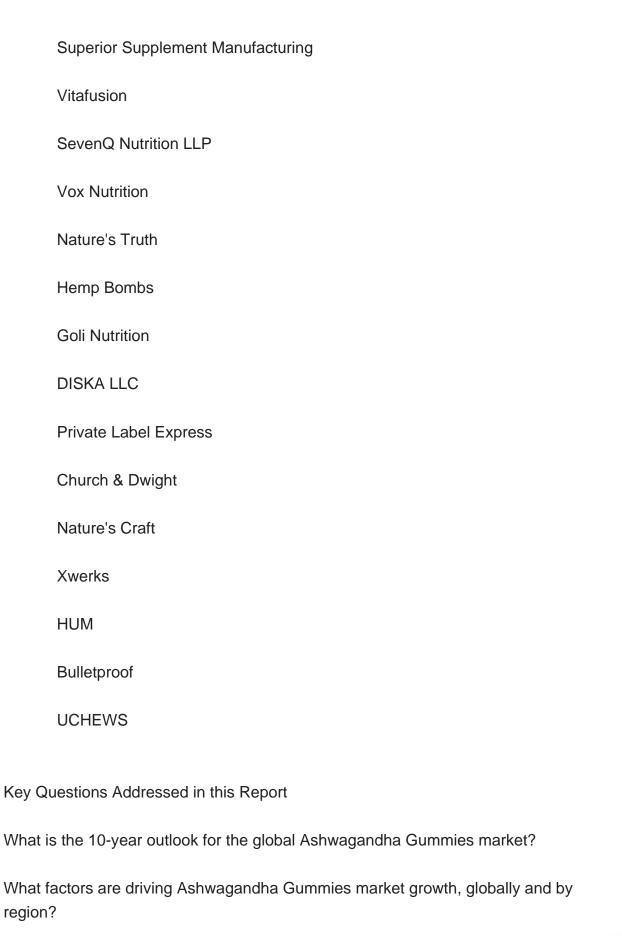


The below companies that are profiled have been selected based on inputs gathered from primary experts and analyzing the company's coverage, product portfolio, its market penetration.

SMP Nutra

Helenz Lifesciences







Which technologies are poised for the fastest growth by market and region?

How do Ashwagandha Gummies market opportunities vary by end market size?

How does Ashwagandha Gummies break out type, application?



Contents

1 SCOPE OF THE REPORT

- 1.1 Market Introduction
- 1.2 Years Considered
- 1.3 Research Objectives
- 1.4 Market Research Methodology
- 1.5 Research Process and Data Source
- 1.6 Economic Indicators
- 1.7 Currency Considered
- 1.8 Market Estimation Caveats

2 EXECUTIVE SUMMARY

- 2.1 World Market Overview
 - 2.1.1 Global Ashwagandha Gummies Annual Sales 2019-2030
- 2.1.2 World Current & Future Analysis for Ashwagandha Gummies by Geographic Region, 2019, 2023 & 2030
- 2.1.3 World Current & Future Analysis for Ashwagandha Gummies by Country/Region, 2019, 2023 & 2030
- 2.2 Ashwagandha Gummies Segment by Type
 - 2.2.1 Men
 - 2.2.2 Women
- 2.3 Ashwagandha Gummies Sales by Type
 - 2.3.1 Global Ashwagandha Gummies Sales Market Share by Type (2019-2024)
- 2.3.2 Global Ashwagandha Gummies Revenue and Market Share by Type (2019-2024)
- 2.3.3 Global Ashwagandha Gummies Sale Price by Type (2019-2024)
- 2.4 Ashwagandha Gummies Segment by Application
 - 2.4.1 Online Sales
 - 2.4.2 Offline Sales
- 2.5 Ashwagandha Gummies Sales by Application
 - 2.5.1 Global Ashwagandha Gummies Sale Market Share by Application (2019-2024)
- 2.5.2 Global Ashwagandha Gummies Revenue and Market Share by Application (2019-2024)
 - 2.5.3 Global Ashwagandha Gummies Sale Price by Application (2019-2024)

3 GLOBAL ASHWAGANDHA GUMMIES BY COMPANY



- 3.1 Global Ashwagandha Gummies Breakdown Data by Company
 - 3.1.1 Global Ashwagandha Gummies Annual Sales by Company (2019-2024)
 - 3.1.2 Global Ashwagandha Gummies Sales Market Share by Company (2019-2024)
- 3.2 Global Ashwagandha Gummies Annual Revenue by Company (2019-2024)
 - 3.2.1 Global Ashwagandha Gummies Revenue by Company (2019-2024)
- 3.2.2 Global Ashwagandha Gummies Revenue Market Share by Company (2019-2024)
- 3.3 Global Ashwagandha Gummies Sale Price by Company
- 3.4 Key Manufacturers Ashwagandha Gummies Producing Area Distribution, Sales Area, Product Type
 - 3.4.1 Key Manufacturers Ashwagandha Gummies Product Location Distribution
 - 3.4.2 Players Ashwagandha Gummies Products Offered
- 3.5 Market Concentration Rate Analysis
 - 3.5.1 Competition Landscape Analysis
 - 3.5.2 Concentration Ratio (CR3, CR5 and CR10) & (2019-2024)
- 3.6 New Products and Potential Entrants
- 3.7 Mergers & Acquisitions, Expansion

4 WORLD HISTORIC REVIEW FOR ASHWAGANDHA GUMMIES BY GEOGRAPHIC REGION

- 4.1 World Historic Ashwagandha Gummies Market Size by Geographic Region (2019-2024)
- 4.1.1 Global Ashwagandha Gummies Annual Sales by Geographic Region (2019-2024)
- 4.1.2 Global Ashwagandha Gummies Annual Revenue by Geographic Region (2019-2024)
- 4.2 World Historic Ashwagandha Gummies Market Size by Country/Region (2019-2024)
- 4.2.1 Global Ashwagandha Gummies Annual Sales by Country/Region (2019-2024)
- 4.2.2 Global Ashwagandha Gummies Annual Revenue by Country/Region (2019-2024)
- 4.3 Americas Ashwagandha Gummies Sales Growth
- 4.4 APAC Ashwagandha Gummies Sales Growth
- 4.5 Europe Ashwagandha Gummies Sales Growth
- 4.6 Middle East & Africa Ashwagandha Gummies Sales Growth

5 AMERICAS



- 5.1 Americas Ashwagandha Gummies Sales by Country
 - 5.1.1 Americas Ashwagandha Gummies Sales by Country (2019-2024)
 - 5.1.2 Americas Ashwagandha Gummies Revenue by Country (2019-2024)
- 5.2 Americas Ashwagandha Gummies Sales by Type
- 5.3 Americas Ashwagandha Gummies Sales by Application
- 5.4 United States
- 5.5 Canada
- 5.6 Mexico
- 5.7 Brazil

6 APAC

- 6.1 APAC Ashwagandha Gummies Sales by Region
 - 6.1.1 APAC Ashwagandha Gummies Sales by Region (2019-2024)
- 6.1.2 APAC Ashwagandha Gummies Revenue by Region (2019-2024)
- 6.2 APAC Ashwagandha Gummies Sales by Type
- 6.3 APAC Ashwagandha Gummies Sales by Application
- 6.4 China
- 6.5 Japan
- 6.6 South Korea
- 6.7 Southeast Asia
- 6.8 India
- 6.9 Australia
- 6.10 China Taiwan

7 EUROPE

- 7.1 Europe Ashwagandha Gummies by Country
 - 7.1.1 Europe Ashwagandha Gummies Sales by Country (2019-2024)
 - 7.1.2 Europe Ashwagandha Gummies Revenue by Country (2019-2024)
- 7.2 Europe Ashwagandha Gummies Sales by Type
- 7.3 Europe Ashwagandha Gummies Sales by Application
- 7.4 Germany
- 7.5 France
- 7.6 UK
- 7.7 Italy
- 7.8 Russia

8 MIDDLE EAST & AFRICA



- 8.1 Middle East & Africa Ashwagandha Gummies by Country
 - 8.1.1 Middle East & Africa Ashwagandha Gummies Sales by Country (2019-2024)
 - 8.1.2 Middle East & Africa Ashwagandha Gummies Revenue by Country (2019-2024)
- 8.2 Middle East & Africa Ashwagandha Gummies Sales by Type
- 8.3 Middle East & Africa Ashwagandha Gummies Sales by Application
- 8.4 Egypt
- 8.5 South Africa
- 8.6 Israel
- 8.7 Turkey
- 8.8 GCC Countries

9 MARKET DRIVERS, CHALLENGES AND TRENDS

- 9.1 Market Drivers & Growth Opportunities
- 9.2 Market Challenges & Risks
- 9.3 Industry Trends

10 MANUFACTURING COST STRUCTURE ANALYSIS

- 10.1 Raw Material and Suppliers
- 10.2 Manufacturing Cost Structure Analysis of Ashwagandha Gummies
- 10.3 Manufacturing Process Analysis of Ashwagandha Gummies
- 10.4 Industry Chain Structure of Ashwagandha Gummies

11 MARKETING, DISTRIBUTORS AND CUSTOMER

- 11.1 Sales Channel
 - 11.1.1 Direct Channels
 - 11.1.2 Indirect Channels
- 11.2 Ashwagandha Gummies Distributors
- 11.3 Ashwagandha Gummies Customer

12 WORLD FORECAST REVIEW FOR ASHWAGANDHA GUMMIES BY GEOGRAPHIC REGION

- 12.1 Global Ashwagandha Gummies Market Size Forecast by Region
- 12.1.1 Global Ashwagandha Gummies Forecast by Region (2025-2030)
- 12.1.2 Global Ashwagandha Gummies Annual Revenue Forecast by Region



(2025-2030)

- 12.2 Americas Forecast by Country
- 12.3 APAC Forecast by Region
- 12.4 Europe Forecast by Country
- 12.5 Middle East & Africa Forecast by Country
- 12.6 Global Ashwagandha Gummies Forecast by Type
- 12.7 Global Ashwagandha Gummies Forecast by Application

13 KEY PLAYERS ANALYSIS

- 13.1 SMP Nutra
- 13.1.1 SMP Nutra Company Information
- 13.1.2 SMP Nutra Ashwagandha Gummies Product Portfolios and Specifications
- 13.1.3 SMP Nutra Ashwagandha Gummies Sales, Revenue, Price and Gross Margin (2019-2024)
 - 13.1.4 SMP Nutra Main Business Overview
 - 13.1.5 SMP Nutra Latest Developments
- 13.2 Helenz Lifesciences
 - 13.2.1 Helenz Lifesciences Company Information
 - 13.2.2 Helenz Lifesciences Ashwagandha Gummies Product Portfolios and

Specifications

- 13.2.3 Helenz Lifesciences Ashwagandha Gummies Sales, Revenue, Price and Gross Margin (2019-2024)
 - 13.2.4 Helenz Lifesciences Main Business Overview
 - 13.2.5 Helenz Lifesciences Latest Developments
- 13.3 Superior Supplement Manufacturing
- 13.3.1 Superior Supplement Manufacturing Company Information
- 13.3.2 Superior Supplement Manufacturing Ashwagandha Gummies Product Portfolios and Specifications
- 13.3.3 Superior Supplement Manufacturing Ashwagandha Gummies Sales, Revenue, Price and Gross Margin (2019-2024)
 - 13.3.4 Superior Supplement Manufacturing Main Business Overview
 - 13.3.5 Superior Supplement Manufacturing Latest Developments
- 13.4 Vitafusion
 - 13.4.1 Vitafusion Company Information
 - 13.4.2 Vitafusion Ashwagandha Gummies Product Portfolios and Specifications
- 13.4.3 Vitafusion Ashwagandha Gummies Sales, Revenue, Price and Gross Margin (2019-2024)
 - 13.4.4 Vitafusion Main Business Overview



- 13.4.5 Vitafusion Latest Developments
- 13.5 SevenQ Nutrition LLP
- 13.5.1 SevenQ Nutrition LLP Company Information
- 13.5.2 SevenQ Nutrition LLP Ashwagandha Gummies Product Portfolios and Specifications
- 13.5.3 SevenQ Nutrition LLP Ashwagandha Gummies Sales, Revenue, Price and Gross Margin (2019-2024)
 - 13.5.4 SevenQ Nutrition LLP Main Business Overview
 - 13.5.5 SevenQ Nutrition LLP Latest Developments
- 13.6 Vox Nutrition
 - 13.6.1 Vox Nutrition Company Information
 - 13.6.2 Vox Nutrition Ashwagandha Gummies Product Portfolios and Specifications
- 13.6.3 Vox Nutrition Ashwagandha Gummies Sales, Revenue, Price and Gross Margin (2019-2024)
 - 13.6.4 Vox Nutrition Main Business Overview
 - 13.6.5 Vox Nutrition Latest Developments
- 13.7 Nature's Truth
 - 13.7.1 Nature's Truth Company Information
 - 13.7.2 Nature's Truth Ashwagandha Gummies Product Portfolios and Specifications
- 13.7.3 Nature's Truth Ashwagandha Gummies Sales, Revenue, Price and Gross Margin (2019-2024)
 - 13.7.4 Nature's Truth Main Business Overview
 - 13.7.5 Nature's Truth Latest Developments
- 13.8 Hemp Bombs
 - 13.8.1 Hemp Bombs Company Information
 - 13.8.2 Hemp Bombs Ashwagandha Gummies Product Portfolios and Specifications
- 13.8.3 Hemp Bombs Ashwagandha Gummies Sales, Revenue, Price and Gross Margin (2019-2024)
 - 13.8.4 Hemp Bombs Main Business Overview
 - 13.8.5 Hemp Bombs Latest Developments
- 13.9 Goli Nutrition
- 13.9.1 Goli Nutrition Company Information
- 13.9.2 Goli Nutrition Ashwagandha Gummies Product Portfolios and Specifications
- 13.9.3 Goli Nutrition Ashwagandha Gummies Sales, Revenue, Price and Gross Margin (2019-2024)
 - 13.9.4 Goli Nutrition Main Business Overview
 - 13.9.5 Goli Nutrition Latest Developments
- 13.10 DISKA LLC
- 13.10.1 DISKA LLC Company Information



- 13.10.2 DISKA LLC Ashwagandha Gummies Product Portfolios and Specifications
- 13.10.3 DISKA LLC Ashwagandha Gummies Sales, Revenue, Price and Gross Margin (2019-2024)
 - 13.10.4 DISKA LLC Main Business Overview
 - 13.10.5 DISKA LLC Latest Developments
- 13.11 Private Label Express
 - 13.11.1 Private Label Express Company Information
- 13.11.2 Private Label Express Ashwagandha Gummies Product Portfolios and Specifications
- 13.11.3 Private Label Express Ashwagandha Gummies Sales, Revenue, Price and Gross Margin (2019-2024)
 - 13.11.4 Private Label Express Main Business Overview
 - 13.11.5 Private Label Express Latest Developments
- 13.12 Church & Dwight
 - 13.12.1 Church & Dwight Company Information
- 13.12.2 Church & Dwight Ashwagandha Gummies Product Portfolios and Specifications
- 13.12.3 Church & Dwight Ashwagandha Gummies Sales, Revenue, Price and Gross Margin (2019-2024)
 - 13.12.4 Church & Dwight Main Business Overview
 - 13.12.5 Church & Dwight Latest Developments
- 13.13 Nature's Craft
 - 13.13.1 Nature's Craft Company Information
 - 13.13.2 Nature's Craft Ashwagandha Gummies Product Portfolios and Specifications
- 13.13.3 Nature's Craft Ashwagandha Gummies Sales, Revenue, Price and Gross Margin (2019-2024)
 - 13.13.4 Nature's Craft Main Business Overview
 - 13.13.5 Nature's Craft Latest Developments
- 13.14 Xwerks
 - 13.14.1 Xwerks Company Information
 - 13.14.2 Xwerks Ashwagandha Gummies Product Portfolios and Specifications
- 13.14.3 Xwerks Ashwagandha Gummies Sales, Revenue, Price and Gross Margin (2019-2024)
 - 13.14.4 Xwerks Main Business Overview
 - 13.14.5 Xwerks Latest Developments
- 13.15 HUM
 - 13.15.1 HUM Company Information
 - 13.15.2 HUM Ashwagandha Gummies Product Portfolios and Specifications
 - 13.15.3 HUM Ashwagandha Gummies Sales, Revenue, Price and Gross Margin



(2019-2024)

- 13.15.4 HUM Main Business Overview
- 13.15.5 HUM Latest Developments
- 13.16 Bulletproof
 - 13.16.1 Bulletproof Company Information
 - 13.16.2 Bulletproof Ashwagandha Gummies Product Portfolios and Specifications
- 13.16.3 Bulletproof Ashwagandha Gummies Sales, Revenue, Price and Gross Margin (2019-2024)
 - 13.16.4 Bulletproof Main Business Overview
 - 13.16.5 Bulletproof Latest Developments
- 13.17 UCHEWS
 - 13.17.1 UCHEWS Company Information
 - 13.17.2 UCHEWS Ashwagandha Gummies Product Portfolios and Specifications
- 13.17.3 UCHEWS Ashwagandha Gummies Sales, Revenue, Price and Gross Margin (2019-2024)
 - 13.17.4 UCHEWS Main Business Overview
 - 13.17.5 UCHEWS Latest Developments

14 RESEARCH FINDINGS AND CONCLUSION



List Of Tables

LIST OF TABLES

- Table 1. Ashwagandha Gummies Annual Sales CAGR by Geographic Region (2019, 2023 & 2030) & (\$ millions)
- Table 2. Ashwagandha Gummies Annual Sales CAGR by Country/Region (2019, 2023 & 2030) & (\$ millions)
- Table 3. Major Players of Men
- Table 4. Major Players of Women
- Table 5. Global Ashwagandha Gummies Sales by Type (2019-2024) & (K Units)
- Table 6. Global Ashwagandha Gummies Sales Market Share by Type (2019-2024)
- Table 7. Global Ashwagandha Gummies Revenue by Type (2019-2024) & (\$ million)
- Table 8. Global Ashwagandha Gummies Revenue Market Share by Type (2019-2024)
- Table 9. Global Ashwagandha Gummies Sale Price by Type (2019-2024) & (US\$/Unit)
- Table 10. Global Ashwagandha Gummies Sales by Application (2019-2024) & (K Units)
- Table 11. Global Ashwagandha Gummies Sales Market Share by Application (2019-2024)
- Table 12. Global Ashwagandha Gummies Revenue by Application (2019-2024)
- Table 13. Global Ashwagandha Gummies Revenue Market Share by Application (2019-2024)
- Table 14. Global Ashwagandha Gummies Sale Price by Application (2019-2024) & (US\$/Unit)
- Table 15. Global Ashwagandha Gummies Sales by Company (2019-2024) & (K Units)
- Table 16. Global Ashwagandha Gummies Sales Market Share by Company (2019-2024)
- Table 17. Global Ashwagandha Gummies Revenue by Company (2019-2024) (\$ Millions)
- Table 18. Global Ashwagandha Gummies Revenue Market Share by Company (2019-2024)
- Table 19. Global Ashwagandha Gummies Sale Price by Company (2019-2024) & (US\$/Unit)
- Table 20. Key Manufacturers Ashwagandha Gummies Producing Area Distribution and Sales Area
- Table 21. Players Ashwagandha Gummies Products Offered
- Table 22. Ashwagandha Gummies Concentration Ratio (CR3, CR5 and CR10) & (2019-2024)
- Table 23. New Products and Potential Entrants
- Table 24. Mergers & Acquisitions, Expansion



- Table 25. Global Ashwagandha Gummies Sales by Geographic Region (2019-2024) & (K Units)
- Table 26. Global Ashwagandha Gummies Sales Market Share Geographic Region (2019-2024)
- Table 27. Global Ashwagandha Gummies Revenue by Geographic Region (2019-2024) & (\$ millions)
- Table 28. Global Ashwagandha Gummies Revenue Market Share by Geographic Region (2019-2024)
- Table 29. Global Ashwagandha Gummies Sales by Country/Region (2019-2024) & (K Units)
- Table 30. Global Ashwagandha Gummies Sales Market Share by Country/Region (2019-2024)
- Table 31. Global Ashwagandha Gummies Revenue by Country/Region (2019-2024) & (\$ millions)
- Table 32. Global Ashwagandha Gummies Revenue Market Share by Country/Region (2019-2024)
- Table 33. Americas Ashwagandha Gummies Sales by Country (2019-2024) & (K Units)
- Table 34. Americas Ashwagandha Gummies Sales Market Share by Country (2019-2024)
- Table 35. Americas Ashwagandha Gummies Revenue by Country (2019-2024) & (\$ Millions)
- Table 36. Americas Ashwagandha Gummies Revenue Market Share by Country (2019-2024)
- Table 37. Americas Ashwagandha Gummies Sales by Type (2019-2024) & (K Units)
- Table 38. Americas Ashwagandha Gummies Sales by Application (2019-2024) & (K Units)
- Table 39. APAC Ashwagandha Gummies Sales by Region (2019-2024) & (K Units)
- Table 40. APAC Ashwagandha Gummies Sales Market Share by Region (2019-2024)
- Table 41. APAC Ashwagandha Gummies Revenue by Region (2019-2024) & (\$ Millions)
- Table 42. APAC Ashwagandha Gummies Revenue Market Share by Region (2019-2024)
- Table 43. APAC Ashwagandha Gummies Sales by Type (2019-2024) & (K Units)
- Table 44. APAC Ashwagandha Gummies Sales by Application (2019-2024) & (K Units)
- Table 45. Europe Ashwagandha Gummies Sales by Country (2019-2024) & (K Units)
- Table 46. Europe Ashwagandha Gummies Sales Market Share by Country (2019-2024)
- Table 47. Europe Ashwagandha Gummies Revenue by Country (2019-2024) & (\$ Millions)
- Table 48. Europe Ashwagandha Gummies Revenue Market Share by Country



(2019-2024)

Table 49. Europe Ashwagandha Gummies Sales by Type (2019-2024) & (K Units)

Table 50. Europe Ashwagandha Gummies Sales by Application (2019-2024) & (K Units)

Table 51. Middle East & Africa Ashwagandha Gummies Sales by Country (2019-2024) & (K Units)

Table 52. Middle East & Africa Ashwagandha Gummies Sales Market Share by Country (2019-2024)

Table 53. Middle East & Africa Ashwagandha Gummies Revenue by Country (2019-2024) & (\$ Millions)

Table 54. Middle East & Africa Ashwagandha Gummies Revenue Market Share by Country (2019-2024)

Table 55. Middle East & Africa Ashwagandha Gummies Sales by Type (2019-2024) & (K Units)

Table 56. Middle East & Africa Ashwagandha Gummies Sales by Application (2019-2024) & (K Units)

Table 57. Key Market Drivers & Growth Opportunities of Ashwagandha Gummies

Table 58. Key Market Challenges & Risks of Ashwagandha Gummies

Table 59. Key Industry Trends of Ashwagandha Gummies

Table 60. Ashwagandha Gummies Raw Material

Table 61. Key Suppliers of Raw Materials

Table 62. Ashwagandha Gummies Distributors List

Table 63. Ashwagandha Gummies Customer List

Table 64. Global Ashwagandha Gummies Sales Forecast by Region (2025-2030) & (K Units)

Table 65. Global Ashwagandha Gummies Revenue Forecast by Region (2025-2030) & (\$ millions)

Table 66. Americas Ashwagandha Gummies Sales Forecast by Country (2025-2030) & (K Units)

Table 67. Americas Ashwagandha Gummies Revenue Forecast by Country (2025-2030) & (\$ millions)

Table 68. APAC Ashwagandha Gummies Sales Forecast by Region (2025-2030) & (K Units)

Table 69. APAC Ashwagandha Gummies Revenue Forecast by Region (2025-2030) & (\$ millions)

Table 70. Europe Ashwagandha Gummies Sales Forecast by Country (2025-2030) & (K Units)

Table 71. Europe Ashwagandha Gummies Revenue Forecast by Country (2025-2030) & (\$ millions)

Table 72. Middle East & Africa Ashwagandha Gummies Sales Forecast by Country



(2025-2030) & (K Units)

Table 73. Middle East & Africa Ashwagandha Gummies Revenue Forecast by Country (2025-2030) & (\$ millions)

Table 74. Global Ashwagandha Gummies Sales Forecast by Type (2025-2030) & (K Units)

Table 75. Global Ashwagandha Gummies Revenue Forecast by Type (2025-2030) & (\$ Millions)

Table 76. Global Ashwagandha Gummies Sales Forecast by Application (2025-2030) & (K Units)

Table 77. Global Ashwagandha Gummies Revenue Forecast by Application (2025-2030) & (\$ Millions)

Table 78. SMP Nutra Basic Information, Ashwagandha Gummies Manufacturing Base, Sales Area and Its Competitors

Table 79. SMP Nutra Ashwagandha Gummies Product Portfolios and Specifications

Table 80. SMP Nutra Ashwagandha Gummies Sales (K Units), Revenue (\$ Million),

Price (US\$/Unit) and Gross Margin (2019-2024)

Table 81. SMP Nutra Main Business

Table 82. SMP Nutra Latest Developments

Table 83. Helenz Lifesciences Basic Information, Ashwagandha Gummies

Manufacturing Base, Sales Area and Its Competitors

Table 84. Helenz Lifesciences Ashwagandha Gummies Product Portfolios and Specifications

Table 85. Helenz Lifesciences Ashwagandha Gummies Sales (K Units), Revenue (\$ Million), Price (US\$/Unit) and Gross Margin (2019-2024)

Table 86. Helenz Lifesciences Main Business

Table 87. Helenz Lifesciences Latest Developments

Table 88. Superior Supplement Manufacturing Basic Information, Ashwagandha

Gummies Manufacturing Base, Sales Area and Its Competitors

Table 89. Superior Supplement Manufacturing Ashwagandha Gummies Product

Portfolios and Specifications

Table 90. Superior Supplement Manufacturing Ashwagandha Gummies Sales (K Units),

Revenue (\$ Million), Price (US\$/Unit) and Gross Margin (2019-2024)

Table 91. Superior Supplement Manufacturing Main Business

Table 92. Superior Supplement Manufacturing Latest Developments

Table 93. Vitafusion Basic Information, Ashwagandha Gummies Manufacturing Base,

Sales Area and Its Competitors

Table 94. Vitafusion Ashwagandha Gummies Product Portfolios and Specifications

Table 95. Vitafusion Ashwagandha Gummies Sales (K Units), Revenue (\$ Million), Price (US\$/Unit) and Gross Margin (2019-2024)



Table 96. Vitafusion Main Business

Table 97. Vitafusion Latest Developments

Table 98. SevenQ Nutrition LLP Basic Information, Ashwagandha Gummies

Manufacturing Base, Sales Area and Its Competitors

Table 99. SevenQ Nutrition LLP Ashwagandha Gummies Product Portfolios and Specifications

Table 100. SevenQ Nutrition LLP Ashwagandha Gummies Sales (K Units), Revenue (\$ Million), Price (US\$/Unit) and Gross Margin (2019-2024)

Table 101. SevenQ Nutrition LLP Main Business

Table 102. SevenQ Nutrition LLP Latest Developments

Table 103. Vox Nutrition Basic Information, Ashwagandha Gummies Manufacturing

Base, Sales Area and Its Competitors

Table 104. Vox Nutrition Ashwagandha Gummies Product Portfolios and Specifications

Table 105. Vox Nutrition Ashwagandha Gummies Sales (K Units), Revenue (\$ Million),

Price (US\$/Unit) and Gross Margin (2019-2024)

Table 106. Vox Nutrition Main Business

Table 107. Vox Nutrition Latest Developments

Table 108. Nature's Truth Basic Information, Ashwagandha Gummies Manufacturing

Base, Sales Area and Its Competitors

Table 109. Nature's Truth Ashwagandha Gummies Product Portfolios and

Specifications

Table 110. Nature's Truth Ashwagandha Gummies Sales (K Units), Revenue (\$ Million),

Price (US\$/Unit) and Gross Margin (2019-2024)

Table 111. Nature's Truth Main Business

Table 112. Nature's Truth Latest Developments

Table 113. Hemp Bombs Basic Information, Ashwagandha Gummies Manufacturing

Base, Sales Area and Its Competitors

Table 114. Hemp Bombs Ashwagandha Gummies Product Portfolios and Specifications

Table 115. Hemp Bombs Ashwagandha Gummies Sales (K Units), Revenue (\$ Million),

Price (US\$/Unit) and Gross Margin (2019-2024)

Table 116. Hemp Bombs Main Business

Table 117. Hemp Bombs Latest Developments

Table 118. Goli Nutrition Basic Information, Ashwagandha Gummies Manufacturing

Base, Sales Area and Its Competitors

Table 119. Goli Nutrition Ashwagandha Gummies Product Portfolios and Specifications

Table 120. Goli Nutrition Ashwagandha Gummies Sales (K Units), Revenue (\$ Million),

Price (US\$/Unit) and Gross Margin (2019-2024)

Table 121. Goli Nutrition Main Business

Table 122. Goli Nutrition Latest Developments



Table 123. DISKA LLC Basic Information, Ashwagandha Gummies Manufacturing

Base, Sales Area and Its Competitors

Table 124. DISKA LLC Ashwagandha Gummies Product Portfolios and Specifications

Table 125. DISKA LLC Ashwagandha Gummies Sales (K Units), Revenue (\$ Million),

Price (US\$/Unit) and Gross Margin (2019-2024)

Table 126. DISKA LLC Main Business

Table 127. DISKA LLC Latest Developments

Table 128. Private Label Express Basic Information, Ashwagandha Gummies

Manufacturing Base, Sales Area and Its Competitors

Table 129. Private Label Express Ashwagandha Gummies Product Portfolios and Specifications

Table 130. Private Label Express Ashwagandha Gummies Sales (K Units), Revenue (\$

Million), Price (US\$/Unit) and Gross Margin (2019-2024)

Table 131. Private Label Express Main Business

Table 132. Private Label Express Latest Developments

Table 133. Church & Dwight Basic Information, Ashwagandha Gummies Manufacturing

Base, Sales Area and Its Competitors

Table 134. Church & Dwight Ashwagandha Gummies Product Portfolios and

Specifications

Table 135. Church & Dwight Ashwagandha Gummies Sales (K Units), Revenue (\$

Million), Price (US\$/Unit) and Gross Margin (2019-2024)

Table 136. Church & Dwight Main Business

Table 137. Church & Dwight Latest Developments

Table 138. Nature's Craft Basic Information, Ashwagandha Gummies Manufacturing

Base, Sales Area and Its Competitors

Table 139. Nature's Craft Ashwagandha Gummies Product Portfolios and Specifications

Table 140. Nature's Craft Ashwagandha Gummies Sales (K Units), Revenue (\$ Million),

Price (US\$/Unit) and Gross Margin (2019-2024)

Table 141. Nature's Craft Main Business

Table 142. Nature's Craft Latest Developments

Table 143. Xwerks Basic Information, Ashwagandha Gummies Manufacturing Base,

Sales Area and Its Competitors

Table 144. Xwerks Ashwagandha Gummies Product Portfolios and Specifications

Table 145. Xwerks Ashwagandha Gummies Sales (K Units), Revenue (\$ Million), Price

(US\$/Unit) and Gross Margin (2019-2024)

Table 146. Xwerks Main Business

Table 147. Xwerks Latest Developments

Table 148. HUM Basic Information, Ashwagandha Gummies Manufacturing Base, Sales

Area and Its Competitors



Table 149. HUM Ashwagandha Gummies Product Portfolios and Specifications

Table 150. HUM Ashwagandha Gummies Sales (K Units), Revenue (\$ Million), Price

(US\$/Unit) and Gross Margin (2019-2024)

Table 151. HUM Main Business

Table 152. HUM Latest Developments

Table 153. Bulletproof Basic Information, Ashwagandha Gummies Manufacturing Base,

Sales Area and Its Competitors

Table 154. Bulletproof Ashwagandha Gummies Product Portfolios and Specifications

Table 155. Bulletproof Ashwagandha Gummies Sales (K Units), Revenue (\$ Million),

Price (US\$/Unit) and Gross Margin (2019-2024)

Table 156. Bulletproof Main Business

Table 157. Bulletproof Latest Developments

Table 158. UCHEWS Basic Information, Ashwagandha Gummies Manufacturing Base,

Sales Area and Its Competitors

Table 159. UCHEWS Ashwagandha Gummies Product Portfolios and Specifications

Table 160. UCHEWS Ashwagandha Gummies Sales (K Units), Revenue (\$ Million),

Price (US\$/Unit) and Gross Margin (2019-2024)

Table 161. UCHEWS Main Business

Table 162. UCHEWS Latest Developments



List Of Figures

LIST OF FIGURES

- Figure 1. Picture of Ashwagandha Gummies
- Figure 2. Ashwagandha Gummies Report Years Considered
- Figure 3. Research Objectives
- Figure 4. Research Methodology
- Figure 5. Research Process and Data Source
- Figure 6. Global Ashwagandha Gummies Sales Growth Rate 2019-2030 (K Units)
- Figure 7. Global Ashwagandha Gummies Revenue Growth Rate 2019-2030 (\$ Millions)
- Figure 8. Ashwagandha Gummies Sales by Region (2019, 2023 & 2030) & (\$ Millions)
- Figure 9. Product Picture of Men
- Figure 10. Product Picture of Women
- Figure 11. Global Ashwagandha Gummies Sales Market Share by Type in 2023
- Figure 12. Global Ashwagandha Gummies Revenue Market Share by Type (2019-2024)
- Figure 13. Ashwagandha Gummies Consumed in Online Sales
- Figure 14. Global Ashwagandha Gummies Market: Online Sales (2019-2024) & (K Units)
- Figure 15. Ashwagandha Gummies Consumed in Offline Sales
- Figure 16. Global Ashwagandha Gummies Market: Offline Sales (2019-2024) & (K Units)
- Figure 17. Global Ashwagandha Gummies Sales Market Share by Application (2023)
- Figure 18. Global Ashwagandha Gummies Revenue Market Share by Application in 2023
- Figure 19. Ashwagandha Gummies Sales Market by Company in 2023 (K Units)
- Figure 20. Global Ashwagandha Gummies Sales Market Share by Company in 2023
- Figure 21. Ashwagandha Gummies Revenue Market by Company in 2023 (\$ Million)
- Figure 22. Global Ashwagandha Gummies Revenue Market Share by Company in 2023
- Figure 23. Global Ashwagandha Gummies Sales Market Share by Geographic Region (2019-2024)
- Figure 24. Global Ashwagandha Gummies Revenue Market Share by Geographic Region in 2023
- Figure 25. Americas Ashwagandha Gummies Sales 2019-2024 (K Units)
- Figure 26. Americas Ashwagandha Gummies Revenue 2019-2024 (\$ Millions)
- Figure 27. APAC Ashwagandha Gummies Sales 2019-2024 (K Units)
- Figure 28. APAC Ashwagandha Gummies Revenue 2019-2024 (\$ Millions)
- Figure 29. Europe Ashwagandha Gummies Sales 2019-2024 (K Units)
- Figure 30. Europe Ashwagandha Gummies Revenue 2019-2024 (\$ Millions)



- Figure 31. Middle East & Africa Ashwagandha Gummies Sales 2019-2024 (K Units)
- Figure 32. Middle East & Africa Ashwagandha Gummies Revenue 2019-2024 (\$ Millions)
- Figure 33. Americas Ashwagandha Gummies Sales Market Share by Country in 2023
- Figure 34. Americas Ashwagandha Gummies Revenue Market Share by Country in 2023
- Figure 35. Americas Ashwagandha Gummies Sales Market Share by Type (2019-2024)
- Figure 36. Americas Ashwagandha Gummies Sales Market Share by Application (2019-2024)
- Figure 37. United States Ashwagandha Gummies Revenue Growth 2019-2024 (\$ Millions)
- Figure 38. Canada Ashwagandha Gummies Revenue Growth 2019-2024 (\$ Millions)
- Figure 39. Mexico Ashwagandha Gummies Revenue Growth 2019-2024 (\$ Millions)
- Figure 40. Brazil Ashwagandha Gummies Revenue Growth 2019-2024 (\$ Millions)
- Figure 41. APAC Ashwagandha Gummies Sales Market Share by Region in 2023
- Figure 42. APAC Ashwagandha Gummies Revenue Market Share by Regions in 2023
- Figure 43. APAC Ashwagandha Gummies Sales Market Share by Type (2019-2024)
- Figure 44. APAC Ashwagandha Gummies Sales Market Share by Application (2019-2024)
- Figure 45. China Ashwagandha Gummies Revenue Growth 2019-2024 (\$ Millions)
- Figure 46. Japan Ashwagandha Gummies Revenue Growth 2019-2024 (\$ Millions)
- Figure 47. South Korea Ashwagandha Gummies Revenue Growth 2019-2024 (\$ Millions)
- Figure 48. Southeast Asia Ashwagandha Gummies Revenue Growth 2019-2024 (\$ Millions)
- Figure 49. India Ashwagandha Gummies Revenue Growth 2019-2024 (\$ Millions)
- Figure 50. Australia Ashwagandha Gummies Revenue Growth 2019-2024 (\$ Millions)
- Figure 51. China Taiwan Ashwagandha Gummies Revenue Growth 2019-2024 (\$ Millions)
- Figure 52. Europe Ashwagandha Gummies Sales Market Share by Country in 2023
- Figure 53. Europe Ashwagandha Gummies Revenue Market Share by Country in 2023
- Figure 54. Europe Ashwagandha Gummies Sales Market Share by Type (2019-2024)
- Figure 55. Europe Ashwagandha Gummies Sales Market Share by Application (2019-2024)
- Figure 56. Germany Ashwagandha Gummies Revenue Growth 2019-2024 (\$ Millions)
- Figure 57. France Ashwagandha Gummies Revenue Growth 2019-2024 (\$ Millions)
- Figure 58. UK Ashwagandha Gummies Revenue Growth 2019-2024 (\$ Millions)
- Figure 59. Italy Ashwagandha Gummies Revenue Growth 2019-2024 (\$ Millions)
- Figure 60. Russia Ashwagandha Gummies Revenue Growth 2019-2024 (\$ Millions)



Figure 61. Middle East & Africa Ashwagandha Gummies Sales Market Share by Country in 2023

Figure 62. Middle East & Africa Ashwagandha Gummies Revenue Market Share by Country in 2023

Figure 63. Middle East & Africa Ashwagandha Gummies Sales Market Share by Type (2019-2024)

Figure 64. Middle East & Africa Ashwagandha Gummies Sales Market Share by Application (2019-2024)

Figure 65. Egypt Ashwagandha Gummies Revenue Growth 2019-2024 (\$ Millions)

Figure 66. South Africa Ashwagandha Gummies Revenue Growth 2019-2024 (\$ Millions)

Figure 67. Israel Ashwagandha Gummies Revenue Growth 2019-2024 (\$ Millions)

Figure 68. Turkey Ashwagandha Gummies Revenue Growth 2019-2024 (\$ Millions)

Figure 69. GCC Country Ashwagandha Gummies Revenue Growth 2019-2024 (\$ Millions)

Figure 70. Manufacturing Cost Structure Analysis of Ashwagandha Gummies in 2023

Figure 71. Manufacturing Process Analysis of Ashwagandha Gummies

Figure 72. Industry Chain Structure of Ashwagandha Gummies

Figure 73. Channels of Distribution

Figure 74. Global Ashwagandha Gummies Sales Market Forecast by Region (2025-2030)

Figure 75. Global Ashwagandha Gummies Revenue Market Share Forecast by Region (2025-2030)

Figure 76. Global Ashwagandha Gummies Sales Market Share Forecast by Type (2025-2030)

Figure 77. Global Ashwagandha Gummies Revenue Market Share Forecast by Type (2025-2030)

Figure 78. Global Ashwagandha Gummies Sales Market Share Forecast by Application (2025-2030)

Figure 79. Global Ashwagandha Gummies Revenue Market Share Forecast by Application (2025-2030)



I would like to order

Product name: Global Ashwagandha Gummies Market Growth 2024-2030

Product link: https://marketpublishers.com/r/G428216A2BD3EN.html

Price: US\$ 3,660.00 (Single User License / Electronic Delivery)

If you want to order Corporate License or Hard Copy, please, contact our Customer

Service:

info@marketpublishers.com

Payment

To pay by Credit Card (Visa, MasterCard, American Express, PayPal), please, click button on product page https://marketpublishers.com/r/G428216A2BD3EN.html

To pay by Wire Transfer, please, fill in your contact details in the form below:

First name:	
Last name:	
Email:	
Company:	
Address:	
City:	
Zip code:	
Country:	
Tel:	
Fax:	
Your message:	
	**All fields are required
	Custumer signature

To place an order via fax simply print this form, fill in the information below and fax the completed form to +44 20 7900 3970

& Conditions at https://marketpublishers.com/docs/terms.html

Please, note that by ordering from marketpublishers.com you are agreeing to our Terms