

# Global Art Paper Market Growth 2024-2030

https://marketpublishers.com/r/G9828CDFE2DEN.html

Date: March 2024

Pages: 114

Price: US\$ 3,660.00 (Single User License)

ID: G9828CDFE2DEN

# **Abstracts**

The report requires updating with new data and is sent in 48 hours after order is placed.

According to our LPI (LP Information) latest study, the global Art Paper market size was valued at US\$ million in 2023. With growing demand in downstream market, the Art Paper is forecast to a readjusted size of US\$ million by 2030 with a CAGR of % during review period.

The research report highlights the growth potential of the global Art Paper market. Art Paper are expected to show stable growth in the future market. However, product differentiation, reducing costs, and supply chain optimization remain crucial for the widespread adoption of Art Paper. Market players need to invest in research and development, forge strategic partnerships, and align their offerings with evolving consumer preferences to capitalize on the immense opportunities presented by the Art Paper market.

Artists have many different types of art paper to choose from, ranging from supersmooth surfaces to very rough, "toothy" papers. Choosing a kind of good art paper is very important for them.

## Key Features:

The report on Art Paper market reflects various aspects and provide valuable insights into the industry.

Market Size and Growth: The research report provide an overview of the current size and growth of the Art Paper market. It may include historical data, market segmentation by Type (e.g., Uncoated Art Paper, Coated Art Paper), and regional breakdowns.



Market Drivers and Challenges: The report can identify and analyse the factors driving the growth of the Art Paper market, such as government regulations, environmental concerns, technological advancements, and changing consumer preferences. It can also highlight the challenges faced by the industry, including infrastructure limitations, range anxiety, and high upfront costs.

Competitive Landscape: The research report provides analysis of the competitive landscape within the Art Paper market. It includes profiles of key players, their market share, strategies, and product offerings. The report can also highlight emerging players and their potential impact on the market.

Technological Developments: The research report can delve into the latest technological developments in the Art Paper industry. This include advancements in Art Paper technology, Art Paper new entrants, Art Paper new investment, and other innovations that are shaping the future of Art Paper.

Downstream Procumbent Preference: The report can shed light on customer procumbent behaviour and adoption trends in the Art Paper market. It includes factors influencing customer ' purchasing decisions, preferences for Art Paper product.

Government Policies and Incentives: The research report analyse the impact of government policies and incentives on the Art Paper market. This may include an assessment of regulatory frameworks, subsidies, tax incentives, and other measures aimed at promoting Art Paper market. The report also evaluates the effectiveness of these policies in driving market growth.

Environmental Impact and Sustainability: The research report assess the environmental impact and sustainability aspects of the Art Paper market.

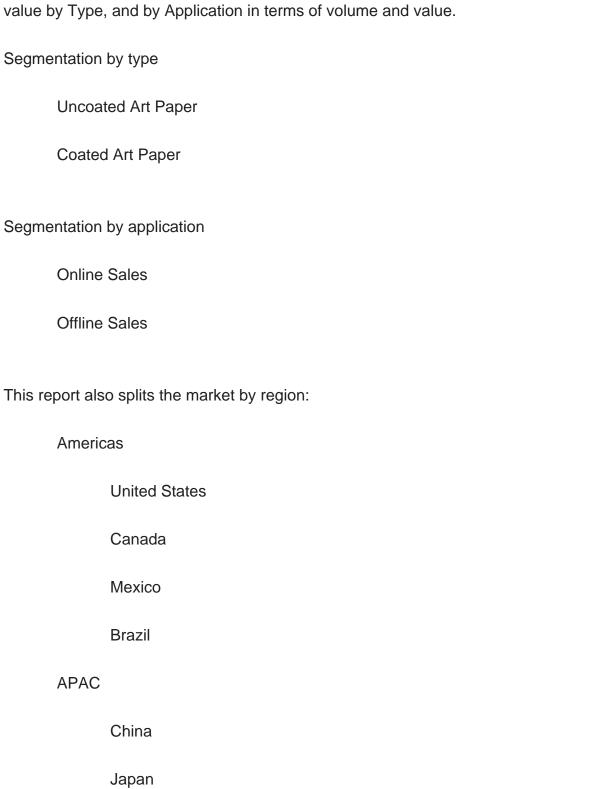
Market Forecasts and Future Outlook: Based on the analysis conducted, the research report provide market forecasts and outlook for the Art Paper industry. This includes projections of market size, growth rates, regional trends, and predictions on technological advancements and policy developments.

Recommendations and Opportunities: The report conclude with recommendations for industry stakeholders, policymakers, and investors. It highlights potential opportunities for market players to capitalize on emerging trends, overcome challenges, and contribute to the growth and development of the Art Paper market.




# Market Segmentation:

Art Paper market is split by Type and by Application. For the period 2019-2030, the growth among segments provides accurate calculations and forecasts for consumption value by Type, and by Application in terms of volume and value.



Korea



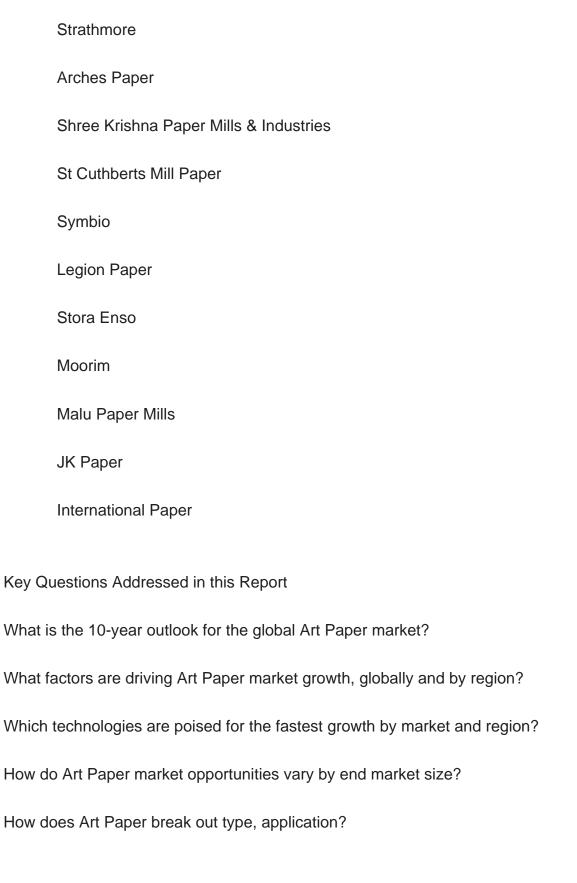


The below companies that are profiled have been selected based on inputs gathered from primary experts and analyzing the company's coverage, product portfolio, its market penetration.

Canson

Hahnem?hle







# **Contents**

#### 1 SCOPE OF THE REPORT

- 1.1 Market Introduction
- 1.2 Years Considered
- 1.3 Research Objectives
- 1.4 Market Research Methodology
- 1.5 Research Process and Data Source
- 1.6 Economic Indicators
- 1.7 Currency Considered
- 1.8 Market Estimation Caveats

#### **2 EXECUTIVE SUMMARY**

- 2.1 World Market Overview
  - 2.1.1 Global Art Paper Annual Sales 2019-2030
- 2.1.2 World Current & Future Analysis for Art Paper by Geographic Region, 2019, 2023 & 2030
- 2.1.3 World Current & Future Analysis for Art Paper by Country/Region, 2019, 2023 & 2030
- 2.2 Art Paper Segment by Type
  - 2.2.1 Uncoated Art Paper
  - 2.2.2 Coated Art Paper
- 2.3 Art Paper Sales by Type
  - 2.3.1 Global Art Paper Sales Market Share by Type (2019-2024)
  - 2.3.2 Global Art Paper Revenue and Market Share by Type (2019-2024)
  - 2.3.3 Global Art Paper Sale Price by Type (2019-2024)
- 2.4 Art Paper Segment by Application
  - 2.4.1 Online Sales
  - 2.4.2 Offline Sales
- 2.5 Art Paper Sales by Application
  - 2.5.1 Global Art Paper Sale Market Share by Application (2019-2024)
  - 2.5.2 Global Art Paper Revenue and Market Share by Application (2019-2024)
  - 2.5.3 Global Art Paper Sale Price by Application (2019-2024)

# **3 GLOBAL ART PAPER BY COMPANY**

3.1 Global Art Paper Breakdown Data by Company



- 3.1.1 Global Art Paper Annual Sales by Company (2019-2024)
- 3.1.2 Global Art Paper Sales Market Share by Company (2019-2024)
- 3.2 Global Art Paper Annual Revenue by Company (2019-2024)
  - 3.2.1 Global Art Paper Revenue by Company (2019-2024)
  - 3.2.2 Global Art Paper Revenue Market Share by Company (2019-2024)
- 3.3 Global Art Paper Sale Price by Company
- 3.4 Key Manufacturers Art Paper Producing Area Distribution, Sales Area, Product Type
- 3.4.1 Key Manufacturers Art Paper Product Location Distribution
- 3.4.2 Players Art Paper Products Offered
- 3.5 Market Concentration Rate Analysis
  - 3.5.1 Competition Landscape Analysis
  - 3.5.2 Concentration Ratio (CR3, CR5 and CR10) & (2019-2024)
- 3.6 New Products and Potential Entrants
- 3.7 Mergers & Acquisitions, Expansion

#### 4 WORLD HISTORIC REVIEW FOR ART PAPER BY GEOGRAPHIC REGION

- 4.1 World Historic Art Paper Market Size by Geographic Region (2019-2024)
  - 4.1.1 Global Art Paper Annual Sales by Geographic Region (2019-2024)
  - 4.1.2 Global Art Paper Annual Revenue by Geographic Region (2019-2024)
- 4.2 World Historic Art Paper Market Size by Country/Region (2019-2024)
  - 4.2.1 Global Art Paper Annual Sales by Country/Region (2019-2024)
  - 4.2.2 Global Art Paper Annual Revenue by Country/Region (2019-2024)
- 4.3 Americas Art Paper Sales Growth
- 4.4 APAC Art Paper Sales Growth
- 4.5 Europe Art Paper Sales Growth
- 4.6 Middle East & Africa Art Paper Sales Growth

#### **5 AMERICAS**

- 5.1 Americas Art Paper Sales by Country
  - 5.1.1 Americas Art Paper Sales by Country (2019-2024)
  - 5.1.2 Americas Art Paper Revenue by Country (2019-2024)
- 5.2 Americas Art Paper Sales by Type
- 5.3 Americas Art Paper Sales by Application
- 5.4 United States
- 5.5 Canada
- 5.6 Mexico
- 5.7 Brazil



#### 6 APAC

- 6.1 APAC Art Paper Sales by Region
  - 6.1.1 APAC Art Paper Sales by Region (2019-2024)
  - 6.1.2 APAC Art Paper Revenue by Region (2019-2024)
- 6.2 APAC Art Paper Sales by Type
- 6.3 APAC Art Paper Sales by Application
- 6.4 China
- 6.5 Japan
- 6.6 South Korea
- 6.7 Southeast Asia
- 6.8 India
- 6.9 Australia
- 6.10 China Taiwan

#### **7 EUROPE**

- 7.1 Europe Art Paper by Country
  - 7.1.1 Europe Art Paper Sales by Country (2019-2024)
  - 7.1.2 Europe Art Paper Revenue by Country (2019-2024)
- 7.2 Europe Art Paper Sales by Type
- 7.3 Europe Art Paper Sales by Application
- 7.4 Germany
- 7.5 France
- 7.6 UK
- 7.7 Italy
- 7.8 Russia

#### **8 MIDDLE EAST & AFRICA**

- 8.1 Middle East & Africa Art Paper by Country
  - 8.1.1 Middle East & Africa Art Paper Sales by Country (2019-2024)
  - 8.1.2 Middle East & Africa Art Paper Revenue by Country (2019-2024)
- 8.2 Middle East & Africa Art Paper Sales by Type
- 8.3 Middle East & Africa Art Paper Sales by Application
- 8.4 Egypt
- 8.5 South Africa
- 8.6 Israel



- 8.7 Turkey
- 8.8 GCC Countries

## 9 MARKET DRIVERS, CHALLENGES AND TRENDS

- 9.1 Market Drivers & Growth Opportunities
- 9.2 Market Challenges & Risks
- 9.3 Industry Trends

### 10 MANUFACTURING COST STRUCTURE ANALYSIS

- 10.1 Raw Material and Suppliers
- 10.2 Manufacturing Cost Structure Analysis of Art Paper
- 10.3 Manufacturing Process Analysis of Art Paper
- 10.4 Industry Chain Structure of Art Paper

# 11 MARKETING, DISTRIBUTORS AND CUSTOMER

- 11.1 Sales Channel
- 11.1.1 Direct Channels
- 11.1.2 Indirect Channels
- 11.2 Art Paper Distributors
- 11.3 Art Paper Customer

#### 12 WORLD FORECAST REVIEW FOR ART PAPER BY GEOGRAPHIC REGION

- 12.1 Global Art Paper Market Size Forecast by Region
  - 12.1.1 Global Art Paper Forecast by Region (2025-2030)
  - 12.1.2 Global Art Paper Annual Revenue Forecast by Region (2025-2030)
- 12.2 Americas Forecast by Country
- 12.3 APAC Forecast by Region
- 12.4 Europe Forecast by Country
- 12.5 Middle East & Africa Forecast by Country
- 12.6 Global Art Paper Forecast by Type
- 12.7 Global Art Paper Forecast by Application

# 13 KEY PLAYERS ANALYSIS

13.1 Canson



- 13.1.1 Canson Company Information
- 13.1.2 Canson Art Paper Product Portfolios and Specifications
- 13.1.3 Canson Art Paper Sales, Revenue, Price and Gross Margin (2019-2024)
- 13.1.4 Canson Main Business Overview
- 13.1.5 Canson Latest Developments
- 13.2 Hahnem?hle
  - 13.2.1 Hahnem?hle Company Information
  - 13.2.2 Hahnem?hle Art Paper Product Portfolios and Specifications
  - 13.2.3 Hahnem?hle Art Paper Sales, Revenue, Price and Gross Margin (2019-2024)
  - 13.2.4 Hahnem?hle Main Business Overview
  - 13.2.5 Hahnem?hle Latest Developments
- 13.3 Strathmore
  - 13.3.1 Strathmore Company Information
  - 13.3.2 Strathmore Art Paper Product Portfolios and Specifications
  - 13.3.3 Strathmore Art Paper Sales, Revenue, Price and Gross Margin (2019-2024)
  - 13.3.4 Strathmore Main Business Overview
  - 13.3.5 Strathmore Latest Developments
- 13.4 Arches Paper
  - 13.4.1 Arches Paper Company Information
  - 13.4.2 Arches Paper Art Paper Product Portfolios and Specifications
  - 13.4.3 Arches Paper Art Paper Sales, Revenue, Price and Gross Margin (2019-2024)
  - 13.4.4 Arches Paper Main Business Overview
  - 13.4.5 Arches Paper Latest Developments
- 13.5 Shree Krishna Paper Mills & Industries
- 13.5.1 Shree Krishna Paper Mills & Industries Company Information
- 13.5.2 Shree Krishna Paper Mills & Industries Art Paper Product Portfolios and Specifications
- 13.5.3 Shree Krishna Paper Mills & Industries Art Paper Sales, Revenue, Price and Gross Margin (2019-2024)
  - 13.5.4 Shree Krishna Paper Mills & Industries Main Business Overview
  - 13.5.5 Shree Krishna Paper Mills & Industries Latest Developments
- 13.6 St Cuthberts Mill Paper
  - 13.6.1 St Cuthberts Mill Paper Company Information
  - 13.6.2 St Cuthberts Mill Paper Art Paper Product Portfolios and Specifications
- 13.6.3 St Cuthberts Mill Paper Art Paper Sales, Revenue, Price and Gross Margin (2019-2024)
  - 13.6.4 St Cuthberts Mill Paper Main Business Overview
  - 13.6.5 St Cuthberts Mill Paper Latest Developments
- 13.7 Symbio



- 13.7.1 Symbio Company Information
- 13.7.2 Symbio Art Paper Product Portfolios and Specifications
- 13.7.3 Symbio Art Paper Sales, Revenue, Price and Gross Margin (2019-2024)
- 13.7.4 Symbio Main Business Overview
- 13.7.5 Symbio Latest Developments
- 13.8 Legion Paper
  - 13.8.1 Legion Paper Company Information
  - 13.8.2 Legion Paper Art Paper Product Portfolios and Specifications
  - 13.8.3 Legion Paper Art Paper Sales, Revenue, Price and Gross Margin (2019-2024)
  - 13.8.4 Legion Paper Main Business Overview
  - 13.8.5 Legion Paper Latest Developments
- 13.9 Stora Enso
  - 13.9.1 Stora Enso Company Information
  - 13.9.2 Stora Enso Art Paper Product Portfolios and Specifications
- 13.9.3 Stora Enso Art Paper Sales, Revenue, Price and Gross Margin (2019-2024)
- 13.9.4 Stora Enso Main Business Overview
- 13.9.5 Stora Enso Latest Developments
- 13.10 Moorim
  - 13.10.1 Moorim Company Information
  - 13.10.2 Moorim Art Paper Product Portfolios and Specifications
  - 13.10.3 Moorim Art Paper Sales, Revenue, Price and Gross Margin (2019-2024)
  - 13.10.4 Moorim Main Business Overview
  - 13.10.5 Moorim Latest Developments
- 13.11 Malu Paper Mills
  - 13.11.1 Malu Paper Mills Company Information
  - 13.11.2 Malu Paper Mills Art Paper Product Portfolios and Specifications
- 13.11.3 Malu Paper Mills Art Paper Sales, Revenue, Price and Gross Margin (2019-2024)
  - 13.11.4 Malu Paper Mills Main Business Overview
  - 13.11.5 Malu Paper Mills Latest Developments
- 13.12 JK Paper
  - 13.12.1 JK Paper Company Information
  - 13.12.2 JK Paper Art Paper Product Portfolios and Specifications
  - 13.12.3 JK Paper Art Paper Sales, Revenue, Price and Gross Margin (2019-2024)
  - 13.12.4 JK Paper Main Business Overview
  - 13.12.5 JK Paper Latest Developments
- 13.13 International Paper
  - 13.13.1 International Paper Company Information
  - 13.13.2 International Paper Art Paper Product Portfolios and Specifications



- 13.13.3 International Paper Art Paper Sales, Revenue, Price and Gross Margin (2019-2024)
  - 13.13.4 International Paper Main Business Overview
  - 13.13.5 International Paper Latest Developments

# 14 RESEARCH FINDINGS AND CONCLUSION



# **List Of Tables**

#### LIST OF TABLES

- Table 1. Art Paper Annual Sales CAGR by Geographic Region (2019, 2023 & 2030) & (\$ millions)
- Table 2. Art Paper Annual Sales CAGR by Country/Region (2019, 2023 & 2030) & (\$ millions)
- Table 3. Major Players of Uncoated Art Paper
- Table 4. Major Players of Coated Art Paper
- Table 5. Global Art Paper Sales by Type (2019-2024) & (MT)
- Table 6. Global Art Paper Sales Market Share by Type (2019-2024)
- Table 7. Global Art Paper Revenue by Type (2019-2024) & (\$ million)
- Table 8. Global Art Paper Revenue Market Share by Type (2019-2024)
- Table 9. Global Art Paper Sale Price by Type (2019-2024) & (USD/MT)
- Table 10. Global Art Paper Sales by Application (2019-2024) & (MT)
- Table 11. Global Art Paper Sales Market Share by Application (2019-2024)
- Table 12. Global Art Paper Revenue by Application (2019-2024)
- Table 13. Global Art Paper Revenue Market Share by Application (2019-2024)
- Table 14. Global Art Paper Sale Price by Application (2019-2024) & (USD/MT)
- Table 15. Global Art Paper Sales by Company (2019-2024) & (MT)
- Table 16. Global Art Paper Sales Market Share by Company (2019-2024)
- Table 17. Global Art Paper Revenue by Company (2019-2024) (\$ Millions)
- Table 18. Global Art Paper Revenue Market Share by Company (2019-2024)
- Table 19. Global Art Paper Sale Price by Company (2019-2024) & (USD/MT)
- Table 20. Key Manufacturers Art Paper Producing Area Distribution and Sales Area
- Table 21. Players Art Paper Products Offered
- Table 22. Art Paper Concentration Ratio (CR3, CR5 and CR10) & (2019-2024)
- Table 23. New Products and Potential Entrants
- Table 24. Mergers & Acquisitions, Expansion
- Table 25. Global Art Paper Sales by Geographic Region (2019-2024) & (MT)
- Table 26. Global Art Paper Sales Market Share Geographic Region (2019-2024)
- Table 27. Global Art Paper Revenue by Geographic Region (2019-2024) & (\$ millions)
- Table 28. Global Art Paper Revenue Market Share by Geographic Region (2019-2024)
- Table 29. Global Art Paper Sales by Country/Region (2019-2024) & (MT)
- Table 30. Global Art Paper Sales Market Share by Country/Region (2019-2024)
- Table 31. Global Art Paper Revenue by Country/Region (2019-2024) & (\$ millions)
- Table 32. Global Art Paper Revenue Market Share by Country/Region (2019-2024)
- Table 33. Americas Art Paper Sales by Country (2019-2024) & (MT)



- Table 34. Americas Art Paper Sales Market Share by Country (2019-2024)
- Table 35. Americas Art Paper Revenue by Country (2019-2024) & (\$ Millions)
- Table 36. Americas Art Paper Revenue Market Share by Country (2019-2024)
- Table 37. Americas Art Paper Sales by Type (2019-2024) & (MT)
- Table 38. Americas Art Paper Sales by Application (2019-2024) & (MT)
- Table 39. APAC Art Paper Sales by Region (2019-2024) & (MT)
- Table 40. APAC Art Paper Sales Market Share by Region (2019-2024)
- Table 41. APAC Art Paper Revenue by Region (2019-2024) & (\$ Millions)
- Table 42. APAC Art Paper Revenue Market Share by Region (2019-2024)
- Table 43. APAC Art Paper Sales by Type (2019-2024) & (MT)
- Table 44. APAC Art Paper Sales by Application (2019-2024) & (MT)
- Table 45. Europe Art Paper Sales by Country (2019-2024) & (MT)
- Table 46. Europe Art Paper Sales Market Share by Country (2019-2024)
- Table 47. Europe Art Paper Revenue by Country (2019-2024) & (\$ Millions)
- Table 48. Europe Art Paper Revenue Market Share by Country (2019-2024)
- Table 49. Europe Art Paper Sales by Type (2019-2024) & (MT)
- Table 50. Europe Art Paper Sales by Application (2019-2024) & (MT)
- Table 51. Middle East & Africa Art Paper Sales by Country (2019-2024) & (MT)
- Table 52. Middle East & Africa Art Paper Sales Market Share by Country (2019-2024)
- Table 53. Middle East & Africa Art Paper Revenue by Country (2019-2024) & (\$ Millions)
- Table 54. Middle East & Africa Art Paper Revenue Market Share by Country (2019-2024)
- Table 55. Middle East & Africa Art Paper Sales by Type (2019-2024) & (MT)
- Table 56. Middle East & Africa Art Paper Sales by Application (2019-2024) & (MT)
- Table 57. Key Market Drivers & Growth Opportunities of Art Paper
- Table 58. Key Market Challenges & Risks of Art Paper
- Table 59. Key Industry Trends of Art Paper
- Table 60. Art Paper Raw Material
- Table 61. Key Suppliers of Raw Materials
- Table 62. Art Paper Distributors List
- Table 63. Art Paper Customer List
- Table 64. Global Art Paper Sales Forecast by Region (2025-2030) & (MT)
- Table 65. Global Art Paper Revenue Forecast by Region (2025-2030) & (\$ millions)
- Table 66. Americas Art Paper Sales Forecast by Country (2025-2030) & (MT)
- Table 67. Americas Art Paper Revenue Forecast by Country (2025-2030) & (\$ millions)
- Table 68. APAC Art Paper Sales Forecast by Region (2025-2030) & (MT)
- Table 69. APAC Art Paper Revenue Forecast by Region (2025-2030) & (\$ millions)
- Table 70. Europe Art Paper Sales Forecast by Country (2025-2030) & (MT)



- Table 71. Europe Art Paper Revenue Forecast by Country (2025-2030) & (\$ millions)
- Table 72. Middle East & Africa Art Paper Sales Forecast by Country (2025-2030) & (MT)
- Table 73. Middle East & Africa Art Paper Revenue Forecast by Country (2025-2030) & (\$ millions)
- Table 74. Global Art Paper Sales Forecast by Type (2025-2030) & (MT)
- Table 75. Global Art Paper Revenue Forecast by Type (2025-2030) & (\$ Millions)
- Table 76. Global Art Paper Sales Forecast by Application (2025-2030) & (MT)
- Table 77. Global Art Paper Revenue Forecast by Application (2025-2030) & (\$ Millions)
- Table 78. Canson Basic Information, Art Paper Manufacturing Base, Sales Area and Its Competitors
- Table 79. Canson Art Paper Product Portfolios and Specifications
- Table 80. Canson Art Paper Sales (MT), Revenue (\$ Million), Price (USD/MT) and Gross Margin (2019-2024)
- Table 81. Canson Main Business
- Table 82. Canson Latest Developments
- Table 83. Hahnem?hle Basic Information, Art Paper Manufacturing Base, Sales Area and Its Competitors
- Table 84. Hahnem?hle Art Paper Product Portfolios and Specifications
- Table 85. Hahnem?hle Art Paper Sales (MT), Revenue (\$ Million), Price (USD/MT) and Gross Margin (2019-2024)
- Table 86. Hahnem?hle Main Business
- Table 87. Hahnem?hle Latest Developments
- Table 88. Strathmore Basic Information, Art Paper Manufacturing Base, Sales Area and Its Competitors
- Table 89. Strathmore Art Paper Product Portfolios and Specifications
- Table 90. Strathmore Art Paper Sales (MT), Revenue (\$ Million), Price (USD/MT) and Gross Margin (2019-2024)
- Table 91. Strathmore Main Business
- Table 92. Strathmore Latest Developments
- Table 93. Arches Paper Basic Information, Art Paper Manufacturing Base, Sales Area and Its Competitors
- Table 94. Arches Paper Art Paper Product Portfolios and Specifications
- Table 95. Arches Paper Art Paper Sales (MT), Revenue (\$ Million), Price (USD/MT) and Gross Margin (2019-2024)
- Table 96. Arches Paper Main Business
- Table 97. Arches Paper Latest Developments
- Table 98. Shree Krishna Paper Mills & Industries Basic Information, Art Paper Manufacturing Base, Sales Area and Its Competitors



Table 99. Shree Krishna Paper Mills & Industries Art Paper Product Portfolios and Specifications

Table 100. Shree Krishna Paper Mills & Industries Art Paper Sales (MT), Revenue (\$ Million), Price (USD/MT) and Gross Margin (2019-2024)

Table 101. Shree Krishna Paper Mills & Industries Main Business

Table 102. Shree Krishna Paper Mills & Industries Latest Developments

Table 103. St Cuthberts Mill Paper Basic Information, Art Paper Manufacturing Base,

Sales Area and Its Competitors

Table 104. St Cuthberts Mill Paper Art Paper Product Portfolios and Specifications

Table 105. St Cuthberts Mill Paper Art Paper Sales (MT), Revenue (\$ Million), Price (USD/MT) and Gross Margin (2019-2024)

Table 106. St Cuthberts Mill Paper Main Business

Table 107. St Cuthberts Mill Paper Latest Developments

Table 108. Symbio Basic Information, Art Paper Manufacturing Base, Sales Area and Its Competitors

Table 109. Symbio Art Paper Product Portfolios and Specifications

Table 110. Symbio Art Paper Sales (MT), Revenue (\$ Million), Price (USD/MT) and Gross Margin (2019-2024)

Table 111. Symbio Main Business

Table 112. Symbio Latest Developments

Table 113. Legion Paper Basic Information, Art Paper Manufacturing Base, Sales Area and Its Competitors

Table 114. Legion Paper Art Paper Product Portfolios and Specifications

Table 115. Legion Paper Art Paper Sales (MT), Revenue (\$ Million), Price (USD/MT) and Gross Margin (2019-2024)

Table 116. Legion Paper Main Business

Table 117. Legion Paper Latest Developments

Table 118. Stora Enso Basic Information, Art Paper Manufacturing Base, Sales Area and Its Competitors

Table 119. Stora Enso Art Paper Product Portfolios and Specifications

Table 120. Stora Enso Art Paper Sales (MT), Revenue (\$ Million), Price (USD/MT) and Gross Margin (2019-2024)

Table 121. Stora Enso Main Business

Table 122. Stora Enso Latest Developments

Table 123. Moorim Basic Information, Art Paper Manufacturing Base, Sales Area and Its Competitors

Table 124. Moorim Art Paper Product Portfolios and Specifications

Table 125. Moorim Art Paper Sales (MT), Revenue (\$ Million), Price (USD/MT) and Gross Margin (2019-2024)



Table 126. Moorim Main Business

Table 127. Moorim Latest Developments

Table 128. Malu Paper Mills Basic Information, Art Paper Manufacturing Base, Sales Area and Its Competitors

Table 129. Malu Paper Mills Art Paper Product Portfolios and Specifications

Table 130. Malu Paper Mills Art Paper Sales (MT), Revenue (\$ Million), Price (USD/MT) and Gross Margin (2019-2024)

Table 131. Malu Paper Mills Main Business

Table 132. Malu Paper Mills Latest Developments

Table 133. JK Paper Basic Information, Art Paper Manufacturing Base, Sales Area and Its Competitors

Table 134. JK Paper Art Paper Product Portfolios and Specifications

Table 135. JK Paper Art Paper Sales (MT), Revenue (\$ Million), Price (USD/MT) and Gross Margin (2019-2024)

Table 136. JK Paper Main Business

Table 137. JK Paper Latest Developments

Table 138. International Paper Basic Information, Art Paper Manufacturing Base, Sales Area and Its Competitors

Table 139. International Paper Art Paper Product Portfolios and Specifications

Table 140. International Paper Art Paper Sales (MT), Revenue (\$ Million), Price (USD/MT) and Gross Margin (2019-2024)

Table 141. International Paper Main Business

Table 142. International Paper Latest Developments



# **List Of Figures**

#### **LIST OF FIGURES**

- Figure 1. Picture of Art Paper
- Figure 2. Art Paper Report Years Considered
- Figure 3. Research Objectives
- Figure 4. Research Methodology
- Figure 5. Research Process and Data Source
- Figure 6. Global Art Paper Sales Growth Rate 2019-2030 (MT)
- Figure 7. Global Art Paper Revenue Growth Rate 2019-2030 (\$ Millions)
- Figure 8. Art Paper Sales by Region (2019, 2023 & 2030) & (\$ Millions)
- Figure 9. Product Picture of Uncoated Art Paper
- Figure 10. Product Picture of Coated Art Paper
- Figure 11. Global Art Paper Sales Market Share by Type in 2023
- Figure 12. Global Art Paper Revenue Market Share by Type (2019-2024)
- Figure 13. Art Paper Consumed in Online Sales
- Figure 14. Global Art Paper Market: Online Sales (2019-2024) & (MT)
- Figure 15. Art Paper Consumed in Offline Sales
- Figure 16. Global Art Paper Market: Offline Sales (2019-2024) & (MT)
- Figure 17. Global Art Paper Sales Market Share by Application (2023)
- Figure 18. Global Art Paper Revenue Market Share by Application in 2023
- Figure 19. Art Paper Sales Market by Company in 2023 (MT)
- Figure 20. Global Art Paper Sales Market Share by Company in 2023
- Figure 21. Art Paper Revenue Market by Company in 2023 (\$ Million)
- Figure 22. Global Art Paper Revenue Market Share by Company in 2023
- Figure 23. Global Art Paper Sales Market Share by Geographic Region (2019-2024)
- Figure 24. Global Art Paper Revenue Market Share by Geographic Region in 2023
- Figure 25. Americas Art Paper Sales 2019-2024 (MT)
- Figure 26. Americas Art Paper Revenue 2019-2024 (\$ Millions)
- Figure 27. APAC Art Paper Sales 2019-2024 (MT)
- Figure 28. APAC Art Paper Revenue 2019-2024 (\$ Millions)
- Figure 29. Europe Art Paper Sales 2019-2024 (MT)
- Figure 30. Europe Art Paper Revenue 2019-2024 (\$ Millions)
- Figure 31. Middle East & Africa Art Paper Sales 2019-2024 (MT)
- Figure 32. Middle East & Africa Art Paper Revenue 2019-2024 (\$ Millions)
- Figure 33. Americas Art Paper Sales Market Share by Country in 2023
- Figure 34. Americas Art Paper Revenue Market Share by Country in 2023
- Figure 35. Americas Art Paper Sales Market Share by Type (2019-2024)



- Figure 36. Americas Art Paper Sales Market Share by Application (2019-2024)
- Figure 37. United States Art Paper Revenue Growth 2019-2024 (\$ Millions)
- Figure 38. Canada Art Paper Revenue Growth 2019-2024 (\$ Millions)
- Figure 39. Mexico Art Paper Revenue Growth 2019-2024 (\$ Millions)
- Figure 40. Brazil Art Paper Revenue Growth 2019-2024 (\$ Millions)
- Figure 41. APAC Art Paper Sales Market Share by Region in 2023
- Figure 42. APAC Art Paper Revenue Market Share by Regions in 2023
- Figure 43. APAC Art Paper Sales Market Share by Type (2019-2024)
- Figure 44. APAC Art Paper Sales Market Share by Application (2019-2024)
- Figure 45. China Art Paper Revenue Growth 2019-2024 (\$ Millions)
- Figure 46. Japan Art Paper Revenue Growth 2019-2024 (\$ Millions)
- Figure 47. South Korea Art Paper Revenue Growth 2019-2024 (\$ Millions)
- Figure 48. Southeast Asia Art Paper Revenue Growth 2019-2024 (\$ Millions)
- Figure 49. India Art Paper Revenue Growth 2019-2024 (\$ Millions)
- Figure 50. Australia Art Paper Revenue Growth 2019-2024 (\$ Millions)
- Figure 51. China Taiwan Art Paper Revenue Growth 2019-2024 (\$ Millions)
- Figure 52. Europe Art Paper Sales Market Share by Country in 2023
- Figure 53. Europe Art Paper Revenue Market Share by Country in 2023
- Figure 54. Europe Art Paper Sales Market Share by Type (2019-2024)
- Figure 55. Europe Art Paper Sales Market Share by Application (2019-2024)
- Figure 56. Germany Art Paper Revenue Growth 2019-2024 (\$ Millions)
- Figure 57. France Art Paper Revenue Growth 2019-2024 (\$ Millions)
- Figure 58. UK Art Paper Revenue Growth 2019-2024 (\$ Millions)
- Figure 59. Italy Art Paper Revenue Growth 2019-2024 (\$ Millions)
- Figure 60. Russia Art Paper Revenue Growth 2019-2024 (\$ Millions)
- Figure 61. Middle East & Africa Art Paper Sales Market Share by Country in 2023
- Figure 62. Middle East & Africa Art Paper Revenue Market Share by Country in 2023
- Figure 63. Middle East & Africa Art Paper Sales Market Share by Type (2019-2024)
- Figure 64. Middle East & Africa Art Paper Sales Market Share by Application (2019-2024)
- Figure 65. Egypt Art Paper Revenue Growth 2019-2024 (\$ Millions)
- Figure 66. South Africa Art Paper Revenue Growth 2019-2024 (\$ Millions)
- Figure 67. Israel Art Paper Revenue Growth 2019-2024 (\$ Millions)
- Figure 68. Turkey Art Paper Revenue Growth 2019-2024 (\$ Millions)
- Figure 69. GCC Country Art Paper Revenue Growth 2019-2024 (\$ Millions)
- Figure 70. Manufacturing Cost Structure Analysis of Art Paper in 2023
- Figure 71. Manufacturing Process Analysis of Art Paper
- Figure 72. Industry Chain Structure of Art Paper
- Figure 73. Channels of Distribution



- Figure 74. Global Art Paper Sales Market Forecast by Region (2025-2030)
- Figure 75. Global Art Paper Revenue Market Share Forecast by Region (2025-2030)
- Figure 76. Global Art Paper Sales Market Share Forecast by Type (2025-2030)
- Figure 77. Global Art Paper Revenue Market Share Forecast by Type (2025-2030)
- Figure 78. Global Art Paper Sales Market Share Forecast by Application (2025-2030)
- Figure 79. Global Art Paper Revenue Market Share Forecast by Application (2025-2030)



### I would like to order

Product name: Global Art Paper Market Growth 2024-2030

Product link: <a href="https://marketpublishers.com/r/G9828CDFE2DEN.html">https://marketpublishers.com/r/G9828CDFE2DEN.html</a>

Price: US\$ 3,660.00 (Single User License / Electronic Delivery)

If you want to order Corporate License or Hard Copy, please, contact our Customer

Service:

info@marketpublishers.com

# **Payment**

First name:

To pay by Credit Card (Visa, MasterCard, American Express, PayPal), please, click button on product page <a href="https://marketpublishers.com/r/G9828CDFE2DEN.html">https://marketpublishers.com/r/G9828CDFE2DEN.html</a>

To pay by Wire Transfer, please, fill in your contact details in the form below:

Last name:	
Email:	
Company:	
Address:	
City:	
Zip code:	
Country:	
Tel:	
Fax:	
Your message:	
	**All fields are required
	Custumer signature

Please, note that by ordering from marketpublishers.com you are agreeing to our Terms & Conditions at <a href="https://marketpublishers.com/docs/terms.html">https://marketpublishers.com/docs/terms.html</a>

To place an order via fax simply print this form, fill in the information below and fax the completed form to +44 20 7900 3970