

Global Arch Support Orthotic Insoles Market Growth 2024-2030

https://marketpublishers.com/r/G0BC9AD2812DEN.html

Date: January 2024

Pages: 116

Price: US\$ 3,660.00 (Single User License)

ID: G0BC9AD2812DEN

Abstracts

The report requires updating with new data and is sent in 48 hours after order is placed.

According to our LPI (LP Information) latest study, the global Arch Support Orthotic Insoles market size was valued at US\$ million in 2023. With growing demand in downstream market, the Arch Support Orthotic Insoles is forecast to a readjusted size of US\$ million by 2030 with a CAGR of % during review period.

The research report highlights the growth potential of the global Arch Support Orthotic Insoles market. Arch Support Orthotic Insoles are expected to show stable growth in the future market. However, product differentiation, reducing costs, and supply chain optimization remain crucial for the widespread adoption of Arch Support Orthotic Insoles. Market players need to invest in research and development, forge strategic partnerships, and align their offerings with evolving consumer preferences to capitalize on the immense opportunities presented by the Arch Support Orthotic Insoles market.

Key Features:

The report on Arch Support Orthotic Insoles market reflects various aspects and provide valuable insights into the industry.

Market Size and Growth: The research report provide an overview of the current size and growth of the Arch Support Orthotic Insoles market. It may include historical data, market segmentation by Type (e.g., Full Length Insoles, 3/4 Insoles), and regional breakdowns.

Market Drivers and Challenges: The report can identify and analyse the factors driving



the growth of the Arch Support Orthotic Insoles market, such as government regulations, environmental concerns, technological advancements, and changing consumer preferences. It can also highlight the challenges faced by the industry, including infrastructure limitations, range anxiety, and high upfront costs.

Competitive Landscape: The research report provides analysis of the competitive landscape within the Arch Support Orthotic Insoles market. It includes profiles of key players, their market share, strategies, and product offerings. The report can also highlight emerging players and their potential impact on the market.

Technological Developments: The research report can delve into the latest technological developments in the Arch Support Orthotic Insoles industry. This include advancements in Arch Support Orthotic Insoles technology, Arch Support Orthotic Insoles new entrants, Arch Support Orthotic Insoles new investment, and other innovations that are shaping the future of Arch Support Orthotic Insoles.

Downstream Procumbent Preference: The report can shed light on customer procumbent behaviour and adoption trends in the Arch Support Orthotic Insoles market. It includes factors influencing customer 'purchasing decisions, preferences for Arch Support Orthotic Insoles product.

Government Policies and Incentives: The research report analyse the impact of government policies and incentives on the Arch Support Orthotic Insoles market. This may include an assessment of regulatory frameworks, subsidies, tax incentives, and other measures aimed at promoting Arch Support Orthotic Insoles market. The report also evaluates the effectiveness of these policies in driving market growth.

Environmental Impact and Sustainability: The research report assess the environmental impact and sustainability aspects of the Arch Support Orthotic Insoles market.

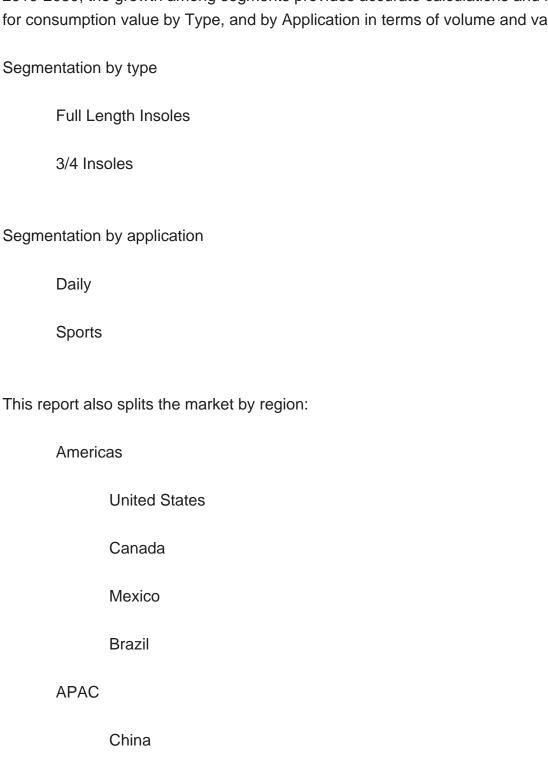
Market Forecasts and Future Outlook: Based on the analysis conducted, the research report provide market forecasts and outlook for the Arch Support Orthotic Insoles industry. This includes projections of market size, growth rates, regional trends, and predictions on technological advancements and policy developments.

Recommendations and Opportunities: The report conclude with recommendations for industry stakeholders, policymakers, and investors. It highlights potential opportunities for market players to capitalize on emerging trends, overcome challenges, and contribute to the growth and development of the Arch Support Orthotic Insoles market.



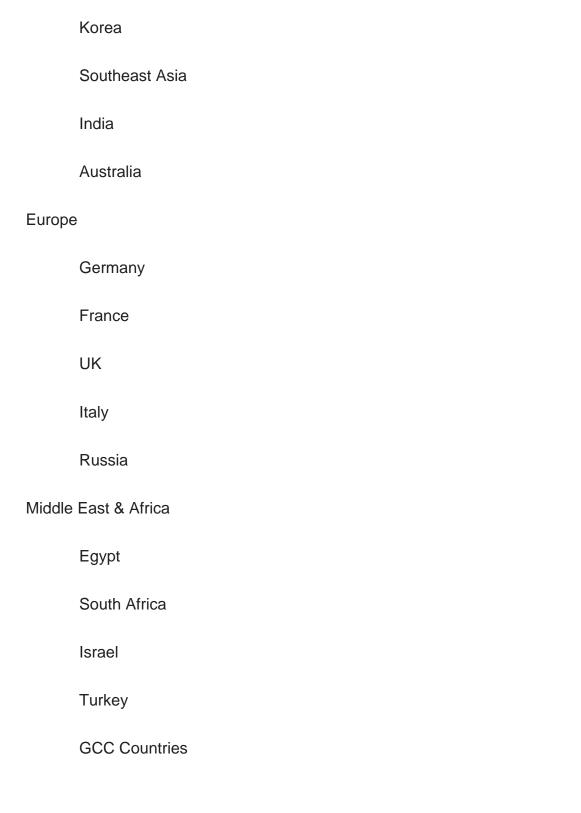
Market Segmentation:

Arch Support Orthotic Insoles market is split by Type and by Application. For the period 2019-2030, the growth among segments provides accurate calculations and forecasts for consumption value by Type, and by Application in terms of volume and value.



Japan

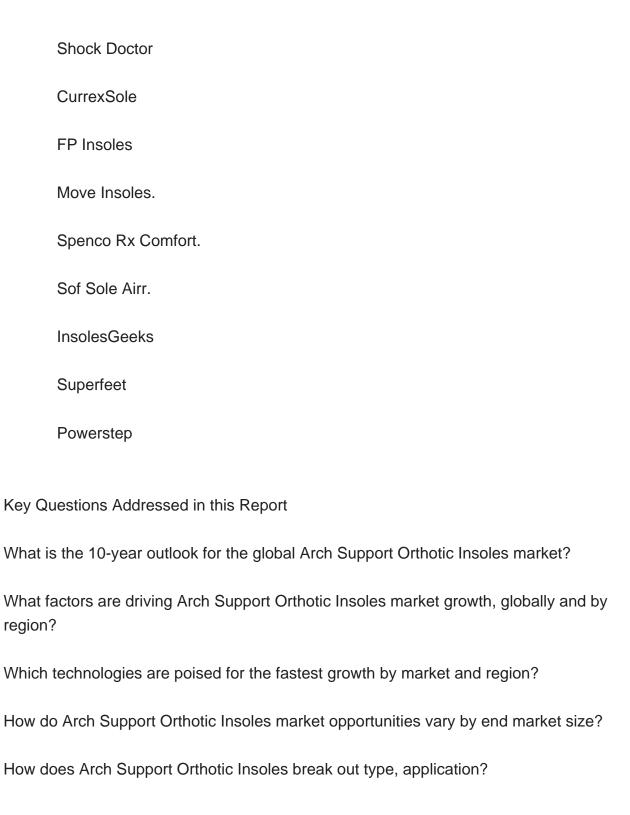




The below companies that are profiled have been selected based on inputs gathered from primary experts and analyzing the company's coverage, product portfolio, its market penetration.

Sof Sole







Contents

1 SCOPE OF THE REPORT

- 1.1 Market Introduction
- 1.2 Years Considered
- 1.3 Research Objectives
- 1.4 Market Research Methodology
- 1.5 Research Process and Data Source
- 1.6 Economic Indicators
- 1.7 Currency Considered
- 1.8 Market Estimation Caveats

2 EXECUTIVE SUMMARY

- 2.1 World Market Overview
 - 2.1.1 Global Arch Support Orthotic Insoles Annual Sales 2019-2030
- 2.1.2 World Current & Future Analysis for Arch Support Orthotic Insoles by Geographic Region, 2019, 2023 & 2030
- 2.1.3 World Current & Future Analysis for Arch Support Orthotic Insoles by Country/Region, 2019, 2023 & 2030
- 2.2 Arch Support Orthotic Insoles Segment by Type
 - 2.2.1 Full Length Insoles
 - 2.2.2 3/4 Insoles
- 2.3 Arch Support Orthotic Insoles Sales by Type
 - 2.3.1 Global Arch Support Orthotic Insoles Sales Market Share by Type (2019-2024)
- 2.3.2 Global Arch Support Orthotic Insoles Revenue and Market Share by Type (2019-2024)
- 2.3.3 Global Arch Support Orthotic Insoles Sale Price by Type (2019-2024)
- 2.4 Arch Support Orthotic Insoles Segment by Application
 - 2.4.1 Daily
 - 2.4.2 Sports
- 2.5 Arch Support Orthotic Insoles Sales by Application
- 2.5.1 Global Arch Support Orthotic Insoles Sale Market Share by Application (2019-2024)
- 2.5.2 Global Arch Support Orthotic Insoles Revenue and Market Share by Application (2019-2024)
- 2.5.3 Global Arch Support Orthotic Insoles Sale Price by Application (2019-2024)



3 GLOBAL ARCH SUPPORT ORTHOTIC INSOLES BY COMPANY

- 3.1 Global Arch Support Orthotic Insoles Breakdown Data by Company
 - 3.1.1 Global Arch Support Orthotic Insoles Annual Sales by Company (2019-2024)
- 3.1.2 Global Arch Support Orthotic Insoles Sales Market Share by Company (2019-2024)
- 3.2 Global Arch Support Orthotic Insoles Annual Revenue by Company (2019-2024)
- 3.2.1 Global Arch Support Orthotic Insoles Revenue by Company (2019-2024)
- 3.2.2 Global Arch Support Orthotic Insoles Revenue Market Share by Company (2019-2024)
- 3.3 Global Arch Support Orthotic Insoles Sale Price by Company
- 3.4 Key Manufacturers Arch Support Orthotic Insoles Producing Area Distribution, Sales Area, Product Type
 - 3.4.1 Key Manufacturers Arch Support Orthotic Insoles Product Location Distribution
- 3.4.2 Players Arch Support Orthotic Insoles Products Offered
- 3.5 Market Concentration Rate Analysis
 - 3.5.1 Competition Landscape Analysis
 - 3.5.2 Concentration Ratio (CR3, CR5 and CR10) & (2019-2024)
- 3.6 New Products and Potential Entrants
- 3.7 Mergers & Acquisitions, Expansion

4 WORLD HISTORIC REVIEW FOR ARCH SUPPORT ORTHOTIC INSOLES BY GEOGRAPHIC REGION

- 4.1 World Historic Arch Support Orthotic Insoles Market Size by Geographic Region (2019-2024)
- 4.1.1 Global Arch Support Orthotic Insoles Annual Sales by Geographic Region (2019-2024)
- 4.1.2 Global Arch Support Orthotic Insoles Annual Revenue by Geographic Region (2019-2024)
- 4.2 World Historic Arch Support Orthotic Insoles Market Size by Country/Region (2019-2024)
- 4.2.1 Global Arch Support Orthotic Insoles Annual Sales by Country/Region (2019-2024)
- 4.2.2 Global Arch Support Orthotic Insoles Annual Revenue by Country/Region (2019-2024)
- 4.3 Americas Arch Support Orthotic Insoles Sales Growth
- 4.4 APAC Arch Support Orthotic Insoles Sales Growth
- 4.5 Europe Arch Support Orthotic Insoles Sales Growth



4.6 Middle East & Africa Arch Support Orthotic Insoles Sales Growth

5 AMERICAS

- 5.1 Americas Arch Support Orthotic Insoles Sales by Country
 - 5.1.1 Americas Arch Support Orthotic Insoles Sales by Country (2019-2024)
- 5.1.2 Americas Arch Support Orthotic Insoles Revenue by Country (2019-2024)
- 5.2 Americas Arch Support Orthotic Insoles Sales by Type
- 5.3 Americas Arch Support Orthotic Insoles Sales by Application
- 5.4 United States
- 5.5 Canada
- 5.6 Mexico
- 5.7 Brazil

6 APAC

- 6.1 APAC Arch Support Orthotic Insoles Sales by Region
 - 6.1.1 APAC Arch Support Orthotic Insoles Sales by Region (2019-2024)
 - 6.1.2 APAC Arch Support Orthotic Insoles Revenue by Region (2019-2024)
- 6.2 APAC Arch Support Orthotic Insoles Sales by Type
- 6.3 APAC Arch Support Orthotic Insoles Sales by Application
- 6.4 China
- 6.5 Japan
- 6.6 South Korea
- 6.7 Southeast Asia
- 6.8 India
- 6.9 Australia
- 6.10 China Taiwan

7 EUROPE

- 7.1 Europe Arch Support Orthotic Insoles by Country
 - 7.1.1 Europe Arch Support Orthotic Insoles Sales by Country (2019-2024)
 - 7.1.2 Europe Arch Support Orthotic Insoles Revenue by Country (2019-2024)
- 7.2 Europe Arch Support Orthotic Insoles Sales by Type
- 7.3 Europe Arch Support Orthotic Insoles Sales by Application
- 7.4 Germany
- 7.5 France
- 7.6 UK



- 7.7 Italy
- 7.8 Russia

8 MIDDLE EAST & AFRICA

- 8.1 Middle East & Africa Arch Support Orthotic Insoles by Country
- 8.1.1 Middle East & Africa Arch Support Orthotic Insoles Sales by Country (2019-2024)
- 8.1.2 Middle East & Africa Arch Support Orthotic Insoles Revenue by Country (2019-2024)
- 8.2 Middle East & Africa Arch Support Orthotic Insoles Sales by Type
- 8.3 Middle East & Africa Arch Support Orthotic Insoles Sales by Application
- 8.4 Egypt
- 8.5 South Africa
- 8.6 Israel
- 8.7 Turkey
- 8.8 GCC Countries

9 MARKET DRIVERS, CHALLENGES AND TRENDS

- 9.1 Market Drivers & Growth Opportunities
- 9.2 Market Challenges & Risks
- 9.3 Industry Trends

10 MANUFACTURING COST STRUCTURE ANALYSIS

- 10.1 Raw Material and Suppliers
- 10.2 Manufacturing Cost Structure Analysis of Arch Support Orthotic Insoles
- 10.3 Manufacturing Process Analysis of Arch Support Orthotic Insoles
- 10.4 Industry Chain Structure of Arch Support Orthotic Insoles

11 MARKETING, DISTRIBUTORS AND CUSTOMER

- 11.1 Sales Channel
 - 11.1.1 Direct Channels
 - 11.1.2 Indirect Channels
- 11.2 Arch Support Orthotic Insoles Distributors
- 11.3 Arch Support Orthotic Insoles Customer



12 WORLD FORECAST REVIEW FOR ARCH SUPPORT ORTHOTIC INSOLES BY GEOGRAPHIC REGION

- 12.1 Global Arch Support Orthotic Insoles Market Size Forecast by Region
 - 12.1.1 Global Arch Support Orthotic Insoles Forecast by Region (2025-2030)
- 12.1.2 Global Arch Support Orthotic Insoles Annual Revenue Forecast by Region (2025-2030)
- 12.2 Americas Forecast by Country
- 12.3 APAC Forecast by Region
- 12.4 Europe Forecast by Country
- 12.5 Middle East & Africa Forecast by Country
- 12.6 Global Arch Support Orthotic Insoles Forecast by Type
- 12.7 Global Arch Support Orthotic Insoles Forecast by Application

13 KEY PLAYERS ANALYSIS

- 13.1 Sof Sole
 - 13.1.1 Sof Sole Company Information
 - 13.1.2 Sof Sole Arch Support Orthotic Insoles Product Portfolios and Specifications
- 13.1.3 Sof Sole Arch Support Orthotic Insoles Sales, Revenue, Price and Gross Margin (2019-2024)
 - 13.1.4 Sof Sole Main Business Overview
 - 13.1.5 Sof Sole Latest Developments
- 13.2 Shock Doctor
 - 13.2.1 Shock Doctor Company Information
- 13.2.2 Shock Doctor Arch Support Orthotic Insoles Product Portfolios and Specifications
- 13.2.3 Shock Doctor Arch Support Orthotic Insoles Sales, Revenue, Price and Gross Margin (2019-2024)
 - 13.2.4 Shock Doctor Main Business Overview
 - 13.2.5 Shock Doctor Latest Developments
- 13.3 CurrexSole
 - 13.3.1 CurrexSole Company Information
 - 13.3.2 CurrexSole Arch Support Orthotic Insoles Product Portfolios and Specifications
- 13.3.3 CurrexSole Arch Support Orthotic Insoles Sales, Revenue, Price and Gross
- Margin (2019-2024)
 - 13.3.4 CurrexSole Main Business Overview
 - 13.3.5 CurrexSole Latest Developments
- 13.4 FP Insoles



- 13.4.1 FP Insoles Company Information
- 13.4.2 FP Insoles Arch Support Orthotic Insoles Product Portfolios and Specifications
- 13.4.3 FP Insoles Arch Support Orthotic Insoles Sales, Revenue, Price and Gross Margin (2019-2024)
 - 13.4.4 FP Insoles Main Business Overview
 - 13.4.5 FP Insoles Latest Developments
- 13.5 Move Insoles.
 - 13.5.1 Move Insoles. Company Information
- 13.5.2 Move Insoles. Arch Support Orthotic Insoles Product Portfolios and Specifications
- 13.5.3 Move Insoles. Arch Support Orthotic Insoles Sales, Revenue, Price and Gross Margin (2019-2024)
 - 13.5.4 Move Insoles. Main Business Overview
 - 13.5.5 Move Insoles. Latest Developments
- 13.6 Spenco Rx Comfort.
 - 13.6.1 Spenco Rx Comfort. Company Information
- 13.6.2 Spenco Rx Comfort. Arch Support Orthotic Insoles Product Portfolios and Specifications
- 13.6.3 Spenco Rx Comfort. Arch Support Orthotic Insoles Sales, Revenue, Price and Gross Margin (2019-2024)
 - 13.6.4 Spenco Rx Comfort. Main Business Overview
 - 13.6.5 Spenco Rx Comfort. Latest Developments
- 13.7 Sof Sole Airr.
 - 13.7.1 Sof Sole Airr. Company Information
- 13.7.2 Sof Sole Airr. Arch Support Orthotic Insoles Product Portfolios and Specifications
- 13.7.3 Sof Sole Airr. Arch Support Orthotic Insoles Sales, Revenue, Price and Gross Margin (2019-2024)
 - 13.7.4 Sof Sole Airr. Main Business Overview
 - 13.7.5 Sof Sole Airr. Latest Developments
- 13.8 InsolesGeeks
 - 13.8.1 InsolesGeeks Company Information
- 13.8.2 InsolesGeeks Arch Support Orthotic Insoles Product Portfolios and Specifications
- 13.8.3 InsolesGeeks Arch Support Orthotic Insoles Sales, Revenue, Price and Gross Margin (2019-2024)
 - 13.8.4 InsolesGeeks Main Business Overview
 - 13.8.5 InsolesGeeks Latest Developments
- 13.9 Superfeet



- 13.9.1 Superfeet Company Information
- 13.9.2 Superfeet Arch Support Orthotic Insoles Product Portfolios and Specifications
- 13.9.3 Superfeet Arch Support Orthotic Insoles Sales, Revenue, Price and Gross Margin (2019-2024)
 - 13.9.4 Superfeet Main Business Overview
 - 13.9.5 Superfeet Latest Developments
- 13.10 Powerstep
 - 13.10.1 Powerstep Company Information
 - 13.10.2 Powerstep Arch Support Orthotic Insoles Product Portfolios and Specifications
- 13.10.3 Powerstep Arch Support Orthotic Insoles Sales, Revenue, Price and Gross Margin (2019-2024)
 - 13.10.4 Powerstep Main Business Overview
 - 13.10.5 Powerstep Latest Developments

14 RESEARCH FINDINGS AND CONCLUSION



List Of Tables

LIST OF TABLES

- Table 1. Arch Support Orthotic Insoles Annual Sales CAGR by Geographic Region (2019, 2023 & 2030) & (\$ millions)
- Table 2. Arch Support Orthotic Insoles Annual Sales CAGR by Country/Region (2019, 2023 & 2030) & (\$ millions)
- Table 3. Major Players of Full Length Insoles
- Table 4. Major Players of 3/4 Insoles
- Table 5. Global Arch Support Orthotic Insoles Sales by Type (2019-2024) & (K Units)
- Table 6. Global Arch Support Orthotic Insoles Sales Market Share by Type (2019-2024)
- Table 7. Global Arch Support Orthotic Insoles Revenue by Type (2019-2024) & (\$ million)
- Table 8. Global Arch Support Orthotic Insoles Revenue Market Share by Type (2019-2024)
- Table 9. Global Arch Support Orthotic Insoles Sale Price by Type (2019-2024) & (US\$/Unit)
- Table 10. Global Arch Support Orthotic Insoles Sales by Application (2019-2024) & (K Units)
- Table 11. Global Arch Support Orthotic Insoles Sales Market Share by Application (2019-2024)
- Table 12. Global Arch Support Orthotic Insoles Revenue by Application (2019-2024)
- Table 13. Global Arch Support Orthotic Insoles Revenue Market Share by Application (2019-2024)
- Table 14. Global Arch Support Orthotic Insoles Sale Price by Application (2019-2024) & (US\$/Unit)
- Table 15. Global Arch Support Orthotic Insoles Sales by Company (2019-2024) & (K Units)
- Table 16. Global Arch Support Orthotic Insoles Sales Market Share by Company (2019-2024)
- Table 17. Global Arch Support Orthotic Insoles Revenue by Company (2019-2024) (\$ Millions)
- Table 18. Global Arch Support Orthotic Insoles Revenue Market Share by Company (2019-2024)
- Table 19. Global Arch Support Orthotic Insoles Sale Price by Company (2019-2024) & (US\$/Unit)
- Table 20. Key Manufacturers Arch Support Orthotic Insoles Producing Area Distribution and Sales Area



- Table 21. Players Arch Support Orthotic Insoles Products Offered
- Table 22. Arch Support Orthotic Insoles Concentration Ratio (CR3, CR5 and CR10) & (2019-2024)
- Table 23. New Products and Potential Entrants
- Table 24. Mergers & Acquisitions, Expansion
- Table 25. Global Arch Support Orthotic Insoles Sales by Geographic Region (2019-2024) & (K Units)
- Table 26. Global Arch Support Orthotic Insoles Sales Market Share Geographic Region (2019-2024)
- Table 27. Global Arch Support Orthotic Insoles Revenue by Geographic Region (2019-2024) & (\$ millions)
- Table 28. Global Arch Support Orthotic Insoles Revenue Market Share by Geographic Region (2019-2024)
- Table 29. Global Arch Support Orthotic Insoles Sales by Country/Region (2019-2024) & (K Units)
- Table 30. Global Arch Support Orthotic Insoles Sales Market Share by Country/Region (2019-2024)
- Table 31. Global Arch Support Orthotic Insoles Revenue by Country/Region (2019-2024) & (\$ millions)
- Table 32. Global Arch Support Orthotic Insoles Revenue Market Share by Country/Region (2019-2024)
- Table 33. Americas Arch Support Orthotic Insoles Sales by Country (2019-2024) & (K Units)
- Table 34. Americas Arch Support Orthotic Insoles Sales Market Share by Country (2019-2024)
- Table 35. Americas Arch Support Orthotic Insoles Revenue by Country (2019-2024) & (\$ Millions)
- Table 36. Americas Arch Support Orthotic Insoles Revenue Market Share by Country (2019-2024)
- Table 37. Americas Arch Support Orthotic Insoles Sales by Type (2019-2024) & (K Units)
- Table 38. Americas Arch Support Orthotic Insoles Sales by Application (2019-2024) & (K Units)
- Table 39. APAC Arch Support Orthotic Insoles Sales by Region (2019-2024) & (K Units)
- Table 40. APAC Arch Support Orthotic Insoles Sales Market Share by Region (2019-2024)
- Table 41. APAC Arch Support Orthotic Insoles Revenue by Region (2019-2024) & (\$ Millions)
- Table 42. APAC Arch Support Orthotic Insoles Revenue Market Share by Region



(2019-2024)

Table 43. APAC Arch Support Orthotic Insoles Sales by Type (2019-2024) & (K Units)

Table 44. APAC Arch Support Orthotic Insoles Sales by Application (2019-2024) & (K Units)

Table 45. Europe Arch Support Orthotic Insoles Sales by Country (2019-2024) & (K Units)

Table 46. Europe Arch Support Orthotic Insoles Sales Market Share by Country (2019-2024)

Table 47. Europe Arch Support Orthotic Insoles Revenue by Country (2019-2024) & (\$ Millions)

Table 48. Europe Arch Support Orthotic Insoles Revenue Market Share by Country (2019-2024)

Table 49. Europe Arch Support Orthotic Insoles Sales by Type (2019-2024) & (K Units)

Table 50. Europe Arch Support Orthotic Insoles Sales by Application (2019-2024) & (K Units)

Table 51. Middle East & Africa Arch Support Orthotic Insoles Sales by Country (2019-2024) & (K Units)

Table 52. Middle East & Africa Arch Support Orthotic Insoles Sales Market Share by Country (2019-2024)

Table 53. Middle East & Africa Arch Support Orthotic Insoles Revenue by Country (2019-2024) & (\$ Millions)

Table 54. Middle East & Africa Arch Support Orthotic Insoles Revenue Market Share by Country (2019-2024)

Table 55. Middle East & Africa Arch Support Orthotic Insoles Sales by Type (2019-2024) & (K Units)

Table 56. Middle East & Africa Arch Support Orthotic Insoles Sales by Application (2019-2024) & (K Units)

Table 57. Key Market Drivers & Growth Opportunities of Arch Support Orthotic Insoles

Table 58. Key Market Challenges & Risks of Arch Support Orthotic Insoles

Table 59. Key Industry Trends of Arch Support Orthotic Insoles

Table 60. Arch Support Orthotic Insoles Raw Material

Table 61. Key Suppliers of Raw Materials

Table 62. Arch Support Orthotic Insoles Distributors List

Table 63. Arch Support Orthotic Insoles Customer List

Table 64. Global Arch Support Orthotic Insoles Sales Forecast by Region (2025-2030) & (K Units)

Table 65. Global Arch Support Orthotic Insoles Revenue Forecast by Region (2025-2030) & (\$ millions)

Table 66. Americas Arch Support Orthotic Insoles Sales Forecast by Country



(2025-2030) & (K Units)

Table 67. Americas Arch Support Orthotic Insoles Revenue Forecast by Country (2025-2030) & (\$ millions)

Table 68. APAC Arch Support Orthotic Insoles Sales Forecast by Region (2025-2030) & (K Units)

Table 69. APAC Arch Support Orthotic Insoles Revenue Forecast by Region (2025-2030) & (\$ millions)

Table 70. Europe Arch Support Orthotic Insoles Sales Forecast by Country (2025-2030) & (K Units)

Table 71. Europe Arch Support Orthotic Insoles Revenue Forecast by Country (2025-2030) & (\$ millions)

Table 72. Middle East & Africa Arch Support Orthotic Insoles Sales Forecast by Country (2025-2030) & (K Units)

Table 73. Middle East & Africa Arch Support Orthotic Insoles Revenue Forecast by Country (2025-2030) & (\$ millions)

Table 74. Global Arch Support Orthotic Insoles Sales Forecast by Type (2025-2030) & (K Units)

Table 75. Global Arch Support Orthotic Insoles Revenue Forecast by Type (2025-2030) & (\$ Millions)

Table 76. Global Arch Support Orthotic Insoles Sales Forecast by Application (2025-2030) & (K Units)

Table 77. Global Arch Support Orthotic Insoles Revenue Forecast by Application (2025-2030) & (\$ Millions)

Table 78. Sof Sole Basic Information, Arch Support Orthotic Insoles Manufacturing Base, Sales Area and Its Competitors

Table 79. Sof Sole Arch Support Orthotic Insoles Product Portfolios and Specifications

Table 80. Sof Sole Arch Support Orthotic Insoles Sales (K Units), Revenue (\$ Million),

Price (US\$/Unit) and Gross Margin (2019-2024)

Table 81. Sof Sole Main Business

Table 82. Sof Sole Latest Developments

Table 83. Shock Doctor Basic Information, Arch Support Orthotic Insoles Manufacturing Base, Sales Area and Its Competitors

Table 84. Shock Doctor Arch Support Orthotic Insoles Product Portfolios and Specifications

Table 85. Shock Doctor Arch Support Orthotic Insoles Sales (K Units), Revenue (\$ Million), Price (US\$/Unit) and Gross Margin (2019-2024)

Table 86. Shock Doctor Main Business

Table 87. Shock Doctor Latest Developments

Table 88. CurrexSole Basic Information, Arch Support Orthotic Insoles Manufacturing



Base, Sales Area and Its Competitors

Table 89. CurrexSole Arch Support Orthotic Insoles Product Portfolios and Specifications

Table 90. CurrexSole Arch Support Orthotic Insoles Sales (K Units), Revenue (\$

Million), Price (US\$/Unit) and Gross Margin (2019-2024)

Table 91. CurrexSole Main Business

Table 92. CurrexSole Latest Developments

Table 93. FP Insoles Basic Information, Arch Support Orthotic Insoles Manufacturing

Base, Sales Area and Its Competitors

Table 94. FP Insoles Arch Support Orthotic Insoles Product Portfolios and Specifications

Table 95. FP Insoles Arch Support Orthotic Insoles Sales (K Units), Revenue (\$ Million),

Price (US\$/Unit) and Gross Margin (2019-2024)

Table 96. FP Insoles Main Business

Table 97. FP Insoles Latest Developments

Table 98. Move Insoles. Basic Information, Arch Support Orthotic Insoles Manufacturing

Base, Sales Area and Its Competitors

Table 99. Move Insoles. Arch Support Orthotic Insoles Product Portfolios and Specifications

Table 100. Move Insoles. Arch Support Orthotic Insoles Sales (K Units), Revenue (\$

Million), Price (US\$/Unit) and Gross Margin (2019-2024)

Table 101. Move Insoles. Main Business

Table 102. Move Insoles. Latest Developments

Table 103. Spenco Rx Comfort. Basic Information, Arch Support Orthotic Insoles

Manufacturing Base, Sales Area and Its Competitors

Table 104. Spenco Rx Comfort. Arch Support Orthotic Insoles Product Portfolios and Specifications

Table 105. Spenco Rx Comfort. Arch Support Orthotic Insoles Sales (K Units), Revenue

(\$ Million), Price (US\$/Unit) and Gross Margin (2019-2024)

Table 106. Spenco Rx Comfort. Main Business

Table 107. Spenco Rx Comfort. Latest Developments

Table 108. Sof Sole Airr. Basic Information, Arch Support Orthotic Insoles

Manufacturing Base, Sales Area and Its Competitors

Table 109. Sof Sole Airr. Arch Support Orthotic Insoles Product Portfolios and Specifications

Table 110. Sof Sole Airr. Arch Support Orthotic Insoles Sales (K Units), Revenue (\$

Million), Price (US\$/Unit) and Gross Margin (2019-2024)

Table 111. Sof Sole Airr. Main Business

Table 112. Sof Sole Airr. Latest Developments



Table 113. InsolesGeeks Basic Information, Arch Support Orthotic Insoles

Manufacturing Base, Sales Area and Its Competitors

Table 114. InsolesGeeks Arch Support Orthotic Insoles Product Portfolios and Specifications

Table 115. InsolesGeeks Arch Support Orthotic Insoles Sales (K Units), Revenue (\$

Million), Price (US\$/Unit) and Gross Margin (2019-2024)

Table 116. InsolesGeeks Main Business

Table 117. InsolesGeeks Latest Developments

Table 118. Superfeet Basic Information, Arch Support Orthotic Insoles Manufacturing

Base, Sales Area and Its Competitors

Table 119. Superfeet Arch Support Orthotic Insoles Product Portfolios and

Specifications

Table 120. Superfeet Arch Support Orthotic Insoles Sales (K Units), Revenue (\$

Million), Price (US\$/Unit) and Gross Margin (2019-2024)

Table 121. Superfeet Main Business

Table 122. Superfeet Latest Developments

Table 123. Powerstep Basic Information, Arch Support Orthotic Insoles Manufacturing

Base, Sales Area and Its Competitors

Table 124. Powerstep Arch Support Orthotic Insoles Product Portfolios and

Specifications

Table 125. Powerstep Arch Support Orthotic Insoles Sales (K Units), Revenue (\$

Million), Price (US\$/Unit) and Gross Margin (2019-2024)

Table 126. Powerstep Main Business

Table 127. Powerstep Latest Developments



List Of Figures

LIST OF FIGURES

- Figure 1. Picture of Arch Support Orthotic Insoles
- Figure 2. Arch Support Orthotic Insoles Report Years Considered
- Figure 3. Research Objectives
- Figure 4. Research Methodology
- Figure 5. Research Process and Data Source
- Figure 6. Global Arch Support Orthotic Insoles Sales Growth Rate 2019-2030 (K Units)
- Figure 7. Global Arch Support Orthotic Insoles Revenue Growth Rate 2019-2030 (\$ Millions)
- Figure 8. Arch Support Orthotic Insoles Sales by Region (2019, 2023 & 2030) & (\$ Millions)
- Figure 9. Product Picture of Full Length Insoles
- Figure 10. Product Picture of 3/4 Insoles
- Figure 11. Global Arch Support Orthotic Insoles Sales Market Share by Type in 2023
- Figure 12. Global Arch Support Orthotic Insoles Revenue Market Share by Type (2019-2024)
- Figure 13. Arch Support Orthotic Insoles Consumed in Daily
- Figure 14. Global Arch Support Orthotic Insoles Market: Daily (2019-2024) & (K Units)
- Figure 15. Arch Support Orthotic Insoles Consumed in Sports
- Figure 16. Global Arch Support Orthotic Insoles Market: Sports (2019-2024) & (K Units)
- Figure 17. Global Arch Support Orthotic Insoles Sales Market Share by Application (2023)
- Figure 18. Global Arch Support Orthotic Insoles Revenue Market Share by Application in 2023
- Figure 19. Arch Support Orthotic Insoles Sales Market by Company in 2023 (K Units)
- Figure 20. Global Arch Support Orthotic Insoles Sales Market Share by Company in 2023
- Figure 21. Arch Support Orthotic Insoles Revenue Market by Company in 2023 (\$ Million)
- Figure 22. Global Arch Support Orthotic Insoles Revenue Market Share by Company in 2023
- Figure 23. Global Arch Support Orthotic Insoles Sales Market Share by Geographic Region (2019-2024)
- Figure 24. Global Arch Support Orthotic Insoles Revenue Market Share by Geographic Region in 2023
- Figure 25. Americas Arch Support Orthotic Insoles Sales 2019-2024 (K Units)



- Figure 26. Americas Arch Support Orthotic Insoles Revenue 2019-2024 (\$ Millions)
- Figure 27. APAC Arch Support Orthotic Insoles Sales 2019-2024 (K Units)
- Figure 28. APAC Arch Support Orthotic Insoles Revenue 2019-2024 (\$ Millions)
- Figure 29. Europe Arch Support Orthotic Insoles Sales 2019-2024 (K Units)
- Figure 30. Europe Arch Support Orthotic Insoles Revenue 2019-2024 (\$ Millions)
- Figure 31. Middle East & Africa Arch Support Orthotic Insoles Sales 2019-2024 (K Units)
- Figure 32. Middle East & Africa Arch Support Orthotic Insoles Revenue 2019-2024 (\$ Millions)
- Figure 33. Americas Arch Support Orthotic Insoles Sales Market Share by Country in 2023
- Figure 34. Americas Arch Support Orthotic Insoles Revenue Market Share by Country in 2023
- Figure 35. Americas Arch Support Orthotic Insoles Sales Market Share by Type (2019-2024)
- Figure 36. Americas Arch Support Orthotic Insoles Sales Market Share by Application (2019-2024)
- Figure 37. United States Arch Support Orthotic Insoles Revenue Growth 2019-2024 (\$ Millions)
- Figure 38. Canada Arch Support Orthotic Insoles Revenue Growth 2019-2024 (\$ Millions)
- Figure 39. Mexico Arch Support Orthotic Insoles Revenue Growth 2019-2024 (\$ Millions)
- Figure 40. Brazil Arch Support Orthotic Insoles Revenue Growth 2019-2024 (\$ Millions)
- Figure 41. APAC Arch Support Orthotic Insoles Sales Market Share by Region in 2023
- Figure 42. APAC Arch Support Orthotic Insoles Revenue Market Share by Regions in 2023
- Figure 43. APAC Arch Support Orthotic Insoles Sales Market Share by Type (2019-2024)
- Figure 44. APAC Arch Support Orthotic Insoles Sales Market Share by Application (2019-2024)
- Figure 45. China Arch Support Orthotic Insoles Revenue Growth 2019-2024 (\$ Millions)
- Figure 46. Japan Arch Support Orthotic Insoles Revenue Growth 2019-2024 (\$ Millions)
- Figure 47. South Korea Arch Support Orthotic Insoles Revenue Growth 2019-2024 (\$ Millions)
- Figure 48. Southeast Asia Arch Support Orthotic Insoles Revenue Growth 2019-2024 (\$ Millions)
- Figure 49. India Arch Support Orthotic Insoles Revenue Growth 2019-2024 (\$ Millions)
- Figure 50. Australia Arch Support Orthotic Insoles Revenue Growth 2019-2024 (\$



Millions)

Figure 51. China Taiwan Arch Support Orthotic Insoles Revenue Growth 2019-2024 (\$ Millions)

Figure 52. Europe Arch Support Orthotic Insoles Sales Market Share by Country in 2023

Figure 53. Europe Arch Support Orthotic Insoles Revenue Market Share by Country in 2023

Figure 54. Europe Arch Support Orthotic Insoles Sales Market Share by Type (2019-2024)

Figure 55. Europe Arch Support Orthotic Insoles Sales Market Share by Application (2019-2024)

Figure 56. Germany Arch Support Orthotic Insoles Revenue Growth 2019-2024 (\$ Millions)

Figure 57. France Arch Support Orthotic Insoles Revenue Growth 2019-2024 (\$ Millions)

Figure 58. UK Arch Support Orthotic Insoles Revenue Growth 2019-2024 (\$ Millions)

Figure 59. Italy Arch Support Orthotic Insoles Revenue Growth 2019-2024 (\$ Millions)

Figure 60. Russia Arch Support Orthotic Insoles Revenue Growth 2019-2024 (\$ Millions)

Figure 61. Middle East & Africa Arch Support Orthotic Insoles Sales Market Share by Country in 2023

Figure 62. Middle East & Africa Arch Support Orthotic Insoles Revenue Market Share by Country in 2023

Figure 63. Middle East & Africa Arch Support Orthotic Insoles Sales Market Share by Type (2019-2024)

Figure 64. Middle East & Africa Arch Support Orthotic Insoles Sales Market Share by Application (2019-2024)

Figure 65. Egypt Arch Support Orthotic Insoles Revenue Growth 2019-2024 (\$ Millions)

Figure 66. South Africa Arch Support Orthotic Insoles Revenue Growth 2019-2024 (\$ Millions)

Figure 67. Israel Arch Support Orthotic Insoles Revenue Growth 2019-2024 (\$ Millions)

Figure 68. Turkey Arch Support Orthotic Insoles Revenue Growth 2019-2024 (\$ Millions)

Figure 69. GCC Country Arch Support Orthotic Insoles Revenue Growth 2019-2024 (\$ Millions)

Figure 70. Manufacturing Cost Structure Analysis of Arch Support Orthotic Insoles in 2023

Figure 71. Manufacturing Process Analysis of Arch Support Orthotic Insoles

Figure 72. Industry Chain Structure of Arch Support Orthotic Insoles



Figure 73. Channels of Distribution

Figure 74. Global Arch Support Orthotic Insoles Sales Market Forecast by Region (2025-2030)

Figure 75. Global Arch Support Orthotic Insoles Revenue Market Share Forecast by Region (2025-2030)

Figure 76. Global Arch Support Orthotic Insoles Sales Market Share Forecast by Type (2025-2030)

Figure 77. Global Arch Support Orthotic Insoles Revenue Market Share Forecast by Type (2025-2030)

Figure 78. Global Arch Support Orthotic Insoles Sales Market Share Forecast by Application (2025-2030)

Figure 79. Global Arch Support Orthotic Insoles Revenue Market Share Forecast by Application (2025-2030)



I would like to order

Product name: Global Arch Support Orthotic Insoles Market Growth 2024-2030

Product link: https://marketpublishers.com/r/G0BC9AD2812DEN.html

Price: US\$ 3,660.00 (Single User License / Electronic Delivery)

If you want to order Corporate License or Hard Copy, please, contact our Customer

Service:

info@marketpublishers.com

Payment

To pay by Credit Card (Visa, MasterCard, American Express, PayPal), please, click button on product page https://marketpublishers.com/r/G0BC9AD2812DEN.html

To pay by Wire Transfer, please, fill in your contact details in the form below:

First name:	
Last name:	
Email:	
Company:	
Address:	
City:	
Zip code:	
Country:	
Tel:	
Fax:	
Your message:	
	**All fields are required
	Custumer signature

Please, note that by ordering from marketpublishers.com you are agreeing to our Terms & Conditions at https://marketpublishers.com/docs/terms.html

To place an order via fax simply print this form, fill in the information below and fax the completed form to +44 20 7900 3970