

Global Anticorrosive Wood Lacquers Market Growth 2024-2030

https://marketpublishers.com/r/GF304FC9AA90EN.html

Date: February 2024

Pages: 127

Price: US\$ 3,660.00 (Single User License)

ID: GF304FC9AA90EN

Abstracts

The report requires updating with new data and is sent in 48 hours after order is placed.

According to our LPI (LP Information) latest study, the global Anticorrosive Wood Lacquers market size was valued at US\$ million in 2023. With growing demand in downstream market, the Anticorrosive Wood Lacquers is forecast to a readjusted size of US\$ million by 2030 with a CAGR of % during review period.

The research report highlights the growth potential of the global Anticorrosive Wood Lacquers market. Anticorrosive Wood Lacquers are expected to show stable growth in the future market. However, product differentiation, reducing costs, and supply chain optimization remain crucial for the widespread adoption of Anticorrosive Wood Lacquers. Market players need to invest in research and development, forge strategic partnerships, and align their offerings with evolving consumer preferences to capitalize on the immense opportunities presented by the Anticorrosive Wood Lacquers market.

Key Features:

The report on Anticorrosive Wood Lacquers market reflects various aspects and provide valuable insights into the industry.

Market Size and Growth: The research report provide an overview of the current size and growth of the Anticorrosive Wood Lacquers market. It may include historical data, market segmentation by Type (e.g., Water-Based, Solvent-Based), and regional breakdowns.

Market Drivers and Challenges: The report can identify and analyse the factors driving



the growth of the Anticorrosive Wood Lacquers market, such as government regulations, environmental concerns, technological advancements, and changing consumer preferences. It can also highlight the challenges faced by the industry, including infrastructure limitations, range anxiety, and high upfront costs.

Competitive Landscape: The research report provides analysis of the competitive landscape within the Anticorrosive Wood Lacquers market. It includes profiles of key players, their market share, strategies, and product offerings. The report can also highlight emerging players and their potential impact on the market.

Technological Developments: The research report can delve into the latest technological developments in the Anticorrosive Wood Lacquers industry. This include advancements in Anticorrosive Wood Lacquers technology, Anticorrosive Wood Lacquers new entrants, Anticorrosive Wood Lacquers new investment, and other innovations that are shaping the future of Anticorrosive Wood Lacquers.

Downstream Procumbent Preference: The report can shed light on customer procumbent behaviour and adoption trends in the Anticorrosive Wood Lacquers market. It includes factors influencing customer 'purchasing decisions, preferences for Anticorrosive Wood Lacquers product.

Government Policies and Incentives: The research report analyse the impact of government policies and incentives on the Anticorrosive Wood Lacquers market. This may include an assessment of regulatory frameworks, subsidies, tax incentives, and other measures aimed at promoting Anticorrosive Wood Lacquers market. The report also evaluates the effectiveness of these policies in driving market growth.

Environmental Impact and Sustainability: The research report assess the environmental impact and sustainability aspects of the Anticorrosive Wood Lacquers market.

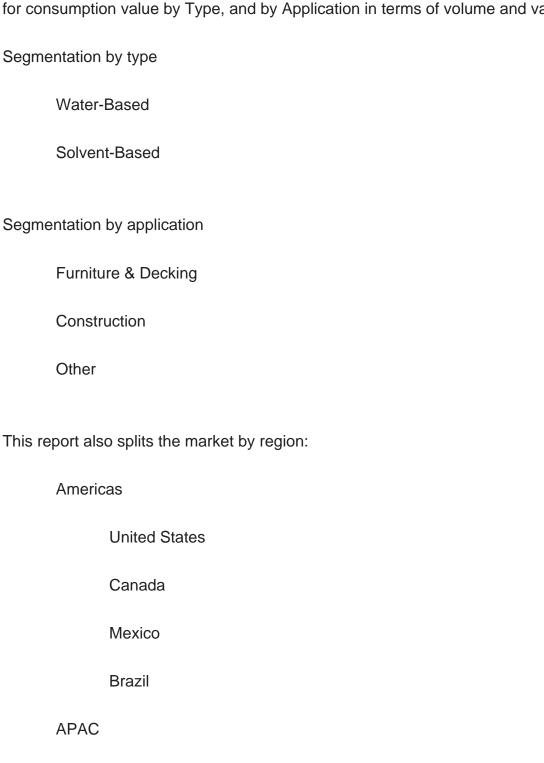
Market Forecasts and Future Outlook: Based on the analysis conducted, the research report provide market forecasts and outlook for the Anticorrosive Wood Lacquers industry. This includes projections of market size, growth rates, regional trends, and predictions on technological advancements and policy developments.

Recommendations and Opportunities: The report conclude with recommendations for industry stakeholders, policymakers, and investors. It highlights potential opportunities for market players to capitalize on emerging trends, overcome challenges, and contribute to the growth and development of the Anticorrosive Wood Lacquers market.



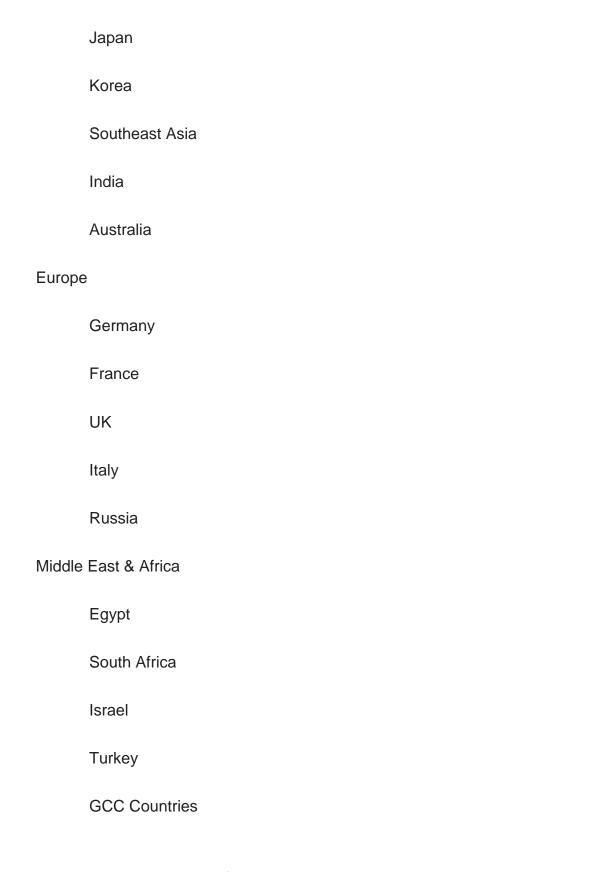
Market Segmentation:

Anticorrosive Wood Lacquers market is split by Type and by Application. For the period 2019-2030, the growth among segments provides accurate calculations and forecasts for consumption value by Type, and by Application in terms of volume and value.




China





The below companies that are profiled have been selected based on inputs gathered from primary experts and analyzing the company's coverage, product portfolio, its market penetration.





Key Questions Addressed in this Report



What is the 10-year outlook for the global Anticorrosive Wood Lacquers market?

What factors are driving Anticorrosive Wood Lacquers market growth, globally and by region?

Which technologies are poised for the fastest growth by market and region?

How do Anticorrosive Wood Lacquers market opportunities vary by end market size?

How does Anticorrosive Wood Lacquers break out type, application?



Contents

1 SCOPE OF THE REPORT

- 1.1 Market Introduction
- 1.2 Years Considered
- 1.3 Research Objectives
- 1.4 Market Research Methodology
- 1.5 Research Process and Data Source
- 1.6 Economic Indicators
- 1.7 Currency Considered
- 1.8 Market Estimation Caveats

2 EXECUTIVE SUMMARY

- 2.1 World Market Overview
 - 2.1.1 Global Anticorrosive Wood Lacquers Annual Sales 2019-2030
- 2.1.2 World Current & Future Analysis for Anticorrosive Wood Lacquers by Geographic Region, 2019, 2023 & 2030
- 2.1.3 World Current & Future Analysis for Anticorrosive Wood Lacquers by Country/Region, 2019, 2023 & 2030
- 2.2 Anticorrosive Wood Lacquers Segment by Type
 - 2.2.1 Water-Based
 - 2.2.2 Solvent-Based
- 2.3 Anticorrosive Wood Lacquers Sales by Type
 - 2.3.1 Global Anticorrosive Wood Lacquers Sales Market Share by Type (2019-2024)
- 2.3.2 Global Anticorrosive Wood Lacquers Revenue and Market Share by Type (2019-2024)
- 2.3.3 Global Anticorrosive Wood Lacquers Sale Price by Type (2019-2024)
- 2.4 Anticorrosive Wood Lacquers Segment by Application
 - 2.4.1 Furniture & Decking
 - 2.4.2 Construction
 - 2.4.3 Other
- 2.5 Anticorrosive Wood Lacquers Sales by Application
- 2.5.1 Global Anticorrosive Wood Lacquers Sale Market Share by Application (2019-2024)
- 2.5.2 Global Anticorrosive Wood Lacquers Revenue and Market Share by Application (2019-2024)
- 2.5.3 Global Anticorrosive Wood Lacquers Sale Price by Application (2019-2024)



3 GLOBAL ANTICORROSIVE WOOD LACQUERS BY COMPANY

- 3.1 Global Anticorrosive Wood Lacquers Breakdown Data by Company
 - 3.1.1 Global Anticorrosive Wood Lacquers Annual Sales by Company (2019-2024)
- 3.1.2 Global Anticorrosive Wood Lacquers Sales Market Share by Company (2019-2024)
- 3.2 Global Anticorrosive Wood Lacquers Annual Revenue by Company (2019-2024)
- 3.2.1 Global Anticorrosive Wood Lacquers Revenue by Company (2019-2024)
- 3.2.2 Global Anticorrosive Wood Lacquers Revenue Market Share by Company (2019-2024)
- 3.3 Global Anticorrosive Wood Lacquers Sale Price by Company
- 3.4 Key Manufacturers Anticorrosive Wood Lacquers Producing Area Distribution, Sales Area, Product Type
 - 3.4.1 Key Manufacturers Anticorrosive Wood Lacquers Product Location Distribution
 - 3.4.2 Players Anticorrosive Wood Lacquers Products Offered
- 3.5 Market Concentration Rate Analysis
 - 3.5.1 Competition Landscape Analysis
 - 3.5.2 Concentration Ratio (CR3, CR5 and CR10) & (2019-2024)
- 3.6 New Products and Potential Entrants
- 3.7 Mergers & Acquisitions, Expansion

4 WORLD HISTORIC REVIEW FOR ANTICORROSIVE WOOD LACQUERS BY GEOGRAPHIC REGION

- 4.1 World Historic Anticorrosive Wood Lacquers Market Size by Geographic Region (2019-2024)
- 4.1.1 Global Anticorrosive Wood Lacquers Annual Sales by Geographic Region (2019-2024)
- 4.1.2 Global Anticorrosive Wood Lacquers Annual Revenue by Geographic Region (2019-2024)
- 4.2 World Historic Anticorrosive Wood Lacquers Market Size by Country/Region (2019-2024)
- 4.2.1 Global Anticorrosive Wood Lacquers Annual Sales by Country/Region (2019-2024)
- 4.2.2 Global Anticorrosive Wood Lacquers Annual Revenue by Country/Region (2019-2024)
- 4.3 Americas Anticorrosive Wood Lacquers Sales Growth
- 4.4 APAC Anticorrosive Wood Lacquers Sales Growth



- 4.5 Europe Anticorrosive Wood Lacquers Sales Growth
- 4.6 Middle East & Africa Anticorrosive Wood Lacquers Sales Growth

5 AMERICAS

- 5.1 Americas Anticorrosive Wood Lacquers Sales by Country
 - 5.1.1 Americas Anticorrosive Wood Lacquers Sales by Country (2019-2024)
- 5.1.2 Americas Anticorrosive Wood Lacquers Revenue by Country (2019-2024)
- 5.2 Americas Anticorrosive Wood Lacquers Sales by Type
- 5.3 Americas Anticorrosive Wood Lacquers Sales by Application
- 5.4 United States
- 5.5 Canada
- 5.6 Mexico
- 5.7 Brazil

6 APAC

- 6.1 APAC Anticorrosive Wood Lacquers Sales by Region
 - 6.1.1 APAC Anticorrosive Wood Lacquers Sales by Region (2019-2024)
 - 6.1.2 APAC Anticorrosive Wood Lacquers Revenue by Region (2019-2024)
- 6.2 APAC Anticorrosive Wood Lacquers Sales by Type
- 6.3 APAC Anticorrosive Wood Lacquers Sales by Application
- 6.4 China
- 6.5 Japan
- 6.6 South Korea
- 6.7 Southeast Asia
- 6.8 India
- 6.9 Australia
- 6.10 China Taiwan

7 EUROPE

- 7.1 Europe Anticorrosive Wood Lacquers by Country
- 7.1.1 Europe Anticorrosive Wood Lacquers Sales by Country (2019-2024)
- 7.1.2 Europe Anticorrosive Wood Lacquers Revenue by Country (2019-2024)
- 7.2 Europe Anticorrosive Wood Lacquers Sales by Type
- 7.3 Europe Anticorrosive Wood Lacquers Sales by Application
- 7.4 Germany
- 7.5 France



- 7.6 UK
- 7.7 Italy
- 7.8 Russia

8 MIDDLE EAST & AFRICA

- 8.1 Middle East & Africa Anticorrosive Wood Lacquers by Country
- 8.1.1 Middle East & Africa Anticorrosive Wood Lacquers Sales by Country (2019-2024)
- 8.1.2 Middle East & Africa Anticorrosive Wood Lacquers Revenue by Country (2019-2024)
- 8.2 Middle East & Africa Anticorrosive Wood Lacquers Sales by Type
- 8.3 Middle East & Africa Anticorrosive Wood Lacquers Sales by Application
- 8.4 Egypt
- 8.5 South Africa
- 8.6 Israel
- 8.7 Turkey
- 8.8 GCC Countries

9 MARKET DRIVERS, CHALLENGES AND TRENDS

- 9.1 Market Drivers & Growth Opportunities
- 9.2 Market Challenges & Risks
- 9.3 Industry Trends

10 MANUFACTURING COST STRUCTURE ANALYSIS

- 10.1 Raw Material and Suppliers
- 10.2 Manufacturing Cost Structure Analysis of Anticorrosive Wood Lacquers
- 10.3 Manufacturing Process Analysis of Anticorrosive Wood Lacquers
- 10.4 Industry Chain Structure of Anticorrosive Wood Lacquers

11 MARKETING, DISTRIBUTORS AND CUSTOMER

- 11.1 Sales Channel
 - 11.1.1 Direct Channels
 - 11.1.2 Indirect Channels
- 11.2 Anticorrosive Wood Lacquers Distributors
- 11.3 Anticorrosive Wood Lacquers Customer



12 WORLD FORECAST REVIEW FOR ANTICORROSIVE WOOD LACQUERS BY GEOGRAPHIC REGION

- 12.1 Global Anticorrosive Wood Lacquers Market Size Forecast by Region
 - 12.1.1 Global Anticorrosive Wood Lacquers Forecast by Region (2025-2030)
- 12.1.2 Global Anticorrosive Wood Lacquers Annual Revenue Forecast by Region (2025-2030)
- 12.2 Americas Forecast by Country
- 12.3 APAC Forecast by Region
- 12.4 Europe Forecast by Country
- 12.5 Middle East & Africa Forecast by Country
- 12.6 Global Anticorrosive Wood Lacquers Forecast by Type
- 12.7 Global Anticorrosive Wood Lacquers Forecast by Application

13 KEY PLAYERS ANALYSIS

- 13.1 NipponPaint
 - 13.1.1 NipponPaint Company Information
 - 13.1.2 NipponPaint Anticorrosive Wood Lacquers Product Portfolios and Specifications
- 13.1.3 NipponPaint Anticorrosive Wood Lacquers Sales, Revenue, Price and Gross Margin (2019-2024)
 - 13.1.4 NipponPaint Main Business Overview
 - 13.1.5 NipponPaint Latest Developments
- 13.2 Akzo Nobel
 - 13.2.1 Akzo Nobel Company Information
 - 13.2.2 Akzo Nobel Anticorrosive Wood Lacquers Product Portfolios and Specifications
- 13.2.3 Akzo Nobel Anticorrosive Wood Lacquers Sales, Revenue, Price and Gross Margin (2019-2024)
 - 13.2.4 Akzo Nobel Main Business Overview
 - 13.2.5 Akzo Nobel Latest Developments
- 13.3 Henkel
 - 13.3.1 Henkel Company Information
 - 13.3.2 Henkel Anticorrosive Wood Lacquers Product Portfolios and Specifications
- 13.3.3 Henkel Anticorrosive Wood Lacquers Sales, Revenue, Price and Gross Margin (2019-2024)
 - 13.3.4 Henkel Main Business Overview
 - 13.3.5 Henkel Latest Developments
- 13.4 PPG



- 13.4.1 PPG Company Information
- 13.4.2 PPG Anticorrosive Wood Lacquers Product Portfolios and Specifications
- 13.4.3 PPG Anticorrosive Wood Lacquers Sales, Revenue, Price and Gross Margin (2019-2024)
 - 13.4.4 PPG Main Business Overview
 - 13.4.5 PPG Latest Developments
- 13.5 BASF
 - 13.5.1 BASF Company Information
 - 13.5.2 BASF Anticorrosive Wood Lacquers Product Portfolios and Specifications
- 13.5.3 BASF Anticorrosive Wood Lacquers Sales, Revenue, Price and Gross Margin (2019-2024)
 - 13.5.4 BASF Main Business Overview
- 13.5.5 BASF Latest Developments
- 13.6 3M
 - 13.6.1 3M Company Information
 - 13.6.2 3M Anticorrosive Wood Lacquers Product Portfolios and Specifications
- 13.6.3 3M Anticorrosive Wood Lacquers Sales, Revenue, Price and Gross Margin (2019-2024)
 - 13.6.4 3M Main Business Overview
 - 13.6.5 3M Latest Developments
- 13.7 Sherwin-Williams
 - 13.7.1 Sherwin-Williams Company Information
- 13.7.2 Sherwin-Williams Anticorrosive Wood Lacquers Product Portfolios and Specifications
- 13.7.3 Sherwin-Williams Anticorrosive Wood Lacquers Sales, Revenue, Price and Gross Margin (2019-2024)
 - 13.7.4 Sherwin-Williams Main Business Overview
 - 13.7.5 Sherwin-Williams Latest Developments
- 13.8 Valspar
 - 13.8.1 Valspar Company Information
 - 13.8.2 Valspar Anticorrosive Wood Lacquers Product Portfolios and Specifications
- 13.8.3 Valspar Anticorrosive Wood Lacquers Sales, Revenue, Price and Gross Margin (2019-2024)
 - 13.8.4 Valspar Main Business Overview
 - 13.8.5 Valspar Latest Developments
- 13.9 Jotun
 - 13.9.1 Jotun Company Information
- 13.9.2 Jotun Anticorrosive Wood Lacquers Product Portfolios and Specifications
- 13.9.3 Jotun Anticorrosive Wood Lacquers Sales, Revenue, Price and Gross Margin



(2019-2024)

13.9.4 Jotun Main Business Overview

13.9.5 Jotun Latest Developments

13.10 RPM International

13.10.1 RPM International Company Information

13.10.2 RPM International Anticorrosive Wood Lacquers Product Portfolios and Specifications

13.10.3 RPM International Anticorrosive Wood Lacquers Sales, Revenue, Price and Gross Margin (2019-2024)

13.10.4 RPM International Main Business Overview

13.10.5 RPM International Latest Developments

13.11 Sika

13.11.1 Sika Company Information

13.11.2 Sika Anticorrosive Wood Lacquers Product Portfolios and Specifications

13.11.3 Sika Anticorrosive Wood Lacquers Sales, Revenue, Price and Gross Margin (2019-2024)

13.11.4 Sika Main Business Overview

13.11.5 Sika Latest Developments

13.12 Kansai Paint

13.12.1 Kansai Paint Company Information

13.12.2 Kansai Paint Anticorrosive Wood Lacquers Product Portfolios and Specifications

13.12.3 Kansai Paint Anticorrosive Wood Lacquers Sales, Revenue, Price and Gross Margin (2019-2024)

13.12.4 Kansai Paint Main Business Overview

13.12.5 Kansai Paint Latest Developments

13.13 HB Fuller

13.13.1 HB Fuller Company Information

13.13.2 HB Fuller Anticorrosive Wood Lacquers Product Portfolios and Specifications

13.13.3 HB Fuller Anticorrosive Wood Lacquers Sales, Revenue, Price and Gross Margin (2019-2024)

13.13.4 HB Fuller Main Business Overview

13.13.5 HB Fuller Latest Developments

13.14 Carpoly

13.14.1 Carpoly Company Information

13.14.2 Carpoly Anticorrosive Wood Lacquers Product Portfolios and Specifications

13.14.3 Carpoly Anticorrosive Wood Lacquers Sales, Revenue, Price and Gross

Margin (2019-2024)

13.14.4 Carpoly Main Business Overview



- 13.14.5 Carpoly Latest Developments
- 13.15 Bauhinia
- 13.15.1 Bauhinia Company Information
- 13.15.2 Bauhinia Anticorrosive Wood Lacquers Product Portfolios and Specifications
- 13.15.3 Bauhinia Anticorrosive Wood Lacquers Sales, Revenue, Price and Gross Margin (2019-2024)
 - 13.15.4 Bauhinia Main Business Overview
 - 13.15.5 Bauhinia Latest Developments
- 13.16 Maydos
 - 13.16.1 Maydos Company Information
 - 13.16.2 Maydos Anticorrosive Wood Lacquers Product Portfolios and Specifications
- 13.16.3 Maydos Anticorrosive Wood Lacquers Sales, Revenue, Price and Gross Margin (2019-2024)
 - 13.16.4 Maydos Main Business Overview
 - 13.16.5 Maydos Latest Developments
- 13.17 Taiho
 - 13.17.1 Taiho Company Information
 - 13.17.2 Taiho Anticorrosive Wood Lacquers Product Portfolios and Specifications
- 13.17.3 Taiho Anticorrosive Wood Lacquers Sales, Revenue, Price and Gross Margin (2019-2024)
 - 13.17.4 Taiho Main Business Overview
 - 13.17.5 Taiho Latest Developments
- 13.18 Huarun
 - 13.18.1 Huarun Company Information
 - 13.18.2 Huarun Anticorrosive Wood Lacquers Product Portfolios and Specifications
- 13.18.3 Huarun Anticorrosive Wood Lacquers Sales, Revenue, Price and Gross Margin (2019-2024)
 - 13.18.4 Huarun Main Business Overview
 - 13.18.5 Huarun Latest Developments

14 RESEARCH FINDINGS AND CONCLUSION



List Of Tables

LIST OF TABLES

- Table 1. Anticorrosive Wood Lacquers Annual Sales CAGR by Geographic Region (2019, 2023 & 2030) & (\$ millions)
- Table 2. Anticorrosive Wood Lacquers Annual Sales CAGR by Country/Region (2019, 2023 & 2030) & (\$ millions)
- Table 3. Major Players of Water-Based
- Table 4. Major Players of Solvent-Based
- Table 5. Global Anticorrosive Wood Lacquers Sales by Type (2019-2024) & (K MT)
- Table 6. Global Anticorrosive Wood Lacquers Sales Market Share by Type (2019-2024)
- Table 7. Global Anticorrosive Wood Lacquers Revenue by Type (2019-2024) & (\$ million)
- Table 8. Global Anticorrosive Wood Lacquers Revenue Market Share by Type (2019-2024)
- Table 9. Global Anticorrosive Wood Lacquers Sale Price by Type (2019-2024) & (USD/MT)
- Table 10. Global Anticorrosive Wood Lacquers Sales by Application (2019-2024) & (K MT)
- Table 11. Global Anticorrosive Wood Lacquers Sales Market Share by Application (2019-2024)
- Table 12. Global Anticorrosive Wood Lacquers Revenue by Application (2019-2024)
- Table 13. Global Anticorrosive Wood Lacquers Revenue Market Share by Application (2019-2024)
- Table 14. Global Anticorrosive Wood Lacquers Sale Price by Application (2019-2024) & (USD/MT)
- Table 15. Global Anticorrosive Wood Lacquers Sales by Company (2019-2024) & (K MT)
- Table 16. Global Anticorrosive Wood Lacquers Sales Market Share by Company (2019-2024)
- Table 17. Global Anticorrosive Wood Lacquers Revenue by Company (2019-2024) (\$ Millions)
- Table 18. Global Anticorrosive Wood Lacquers Revenue Market Share by Company (2019-2024)
- Table 19. Global Anticorrosive Wood Lacquers Sale Price by Company (2019-2024) & (USD/MT)
- Table 20. Key Manufacturers Anticorrosive Wood Lacquers Producing Area Distribution and Sales Area



- Table 21. Players Anticorrosive Wood Lacquers Products Offered
- Table 22. Anticorrosive Wood Lacquers Concentration Ratio (CR3, CR5 and CR10) & (2019-2024)
- Table 23. New Products and Potential Entrants
- Table 24. Mergers & Acquisitions, Expansion
- Table 25. Global Anticorrosive Wood Lacquers Sales by Geographic Region (2019-2024) & (K MT)
- Table 26. Global Anticorrosive Wood Lacquers Sales Market Share Geographic Region (2019-2024)
- Table 27. Global Anticorrosive Wood Lacquers Revenue by Geographic Region (2019-2024) & (\$ millions)
- Table 28. Global Anticorrosive Wood Lacquers Revenue Market Share by Geographic Region (2019-2024)
- Table 29. Global Anticorrosive Wood Lacquers Sales by Country/Region (2019-2024) & (K MT)
- Table 30. Global Anticorrosive Wood Lacquers Sales Market Share by Country/Region (2019-2024)
- Table 31. Global Anticorrosive Wood Lacquers Revenue by Country/Region (2019-2024) & (\$ millions)
- Table 32. Global Anticorrosive Wood Lacquers Revenue Market Share by Country/Region (2019-2024)
- Table 33. Americas Anticorrosive Wood Lacquers Sales by Country (2019-2024) & (K MT)
- Table 34. Americas Anticorrosive Wood Lacquers Sales Market Share by Country (2019-2024)
- Table 35. Americas Anticorrosive Wood Lacquers Revenue by Country (2019-2024) & (\$ Millions)
- Table 36. Americas Anticorrosive Wood Lacquers Revenue Market Share by Country (2019-2024)
- Table 37. Americas Anticorrosive Wood Lacquers Sales by Type (2019-2024) & (K MT)
- Table 38. Americas Anticorrosive Wood Lacquers Sales by Application (2019-2024) & (K MT)
- Table 39. APAC Anticorrosive Wood Lacquers Sales by Region (2019-2024) & (K MT)
- Table 40. APAC Anticorrosive Wood Lacquers Sales Market Share by Region (2019-2024)
- Table 41. APAC Anticorrosive Wood Lacquers Revenue by Region (2019-2024) & (\$ Millions)
- Table 42. APAC Anticorrosive Wood Lacquers Revenue Market Share by Region (2019-2024)



- Table 43. APAC Anticorrosive Wood Lacquers Sales by Type (2019-2024) & (K MT)
- Table 44. APAC Anticorrosive Wood Lacquers Sales by Application (2019-2024) & (K MT)
- Table 45. Europe Anticorrosive Wood Lacquers Sales by Country (2019-2024) & (K MT)
- Table 46. Europe Anticorrosive Wood Lacquers Sales Market Share by Country (2019-2024)
- Table 47. Europe Anticorrosive Wood Lacquers Revenue by Country (2019-2024) & (\$ Millions)
- Table 48. Europe Anticorrosive Wood Lacquers Revenue Market Share by Country (2019-2024)
- Table 49. Europe Anticorrosive Wood Lacquers Sales by Type (2019-2024) & (K MT)
- Table 50. Europe Anticorrosive Wood Lacquers Sales by Application (2019-2024) & (K MT)
- Table 51. Middle East & Africa Anticorrosive Wood Lacquers Sales by Country (2019-2024) & (K MT)
- Table 52. Middle East & Africa Anticorrosive Wood Lacquers Sales Market Share by Country (2019-2024)
- Table 53. Middle East & Africa Anticorrosive Wood Lacquers Revenue by Country (2019-2024) & (\$ Millions)
- Table 54. Middle East & Africa Anticorrosive Wood Lacquers Revenue Market Share by Country (2019-2024)
- Table 55. Middle East & Africa Anticorrosive Wood Lacquers Sales by Type (2019-2024) & (K MT)
- Table 56. Middle East & Africa Anticorrosive Wood Lacquers Sales by Application (2019-2024) & (K MT)
- Table 57. Key Market Drivers & Growth Opportunities of Anticorrosive Wood Lacquers
- Table 58. Key Market Challenges & Risks of Anticorrosive Wood Lacquers
- Table 59. Key Industry Trends of Anticorrosive Wood Lacquers
- Table 60. Anticorrosive Wood Lacquers Raw Material
- Table 61. Key Suppliers of Raw Materials
- Table 62. Anticorrosive Wood Lacquers Distributors List
- Table 63. Anticorrosive Wood Lacquers Customer List
- Table 64. Global Anticorrosive Wood Lacquers Sales Forecast by Region (2025-2030) & (K MT)
- Table 65. Global Anticorrosive Wood Lacquers Revenue Forecast by Region (2025-2030) & (\$ millions)
- Table 66. Americas Anticorrosive Wood Lacquers Sales Forecast by Country (2025-2030) & (K MT)
- Table 67. Americas Anticorrosive Wood Lacquers Revenue Forecast by Country



(2025-2030) & (\$ millions)

Table 68. APAC Anticorrosive Wood Lacquers Sales Forecast by Region (2025-2030) & (K MT)

Table 69. APAC Anticorrosive Wood Lacquers Revenue Forecast by Region (2025-2030) & (\$ millions)

Table 70. Europe Anticorrosive Wood Lacquers Sales Forecast by Country (2025-2030) & (K MT)

Table 71. Europe Anticorrosive Wood Lacquers Revenue Forecast by Country (2025-2030) & (\$ millions)

Table 72. Middle East & Africa Anticorrosive Wood Lacquers Sales Forecast by Country (2025-2030) & (K MT)

Table 73. Middle East & Africa Anticorrosive Wood Lacquers Revenue Forecast by Country (2025-2030) & (\$ millions)

Table 74. Global Anticorrosive Wood Lacquers Sales Forecast by Type (2025-2030) & (K MT)

Table 75. Global Anticorrosive Wood Lacquers Revenue Forecast by Type (2025-2030) & (\$ Millions)

Table 76. Global Anticorrosive Wood Lacquers Sales Forecast by Application (2025-2030) & (K MT)

Table 77. Global Anticorrosive Wood Lacquers Revenue Forecast by Application (2025-2030) & (\$ Millions)

Table 78. NipponPaint Basic Information, Anticorrosive Wood Lacquers Manufacturing Base, Sales Area and Its Competitors

Table 79. NipponPaint Anticorrosive Wood Lacquers Product Portfolios and Specifications

Table 80. NipponPaint Anticorrosive Wood Lacquers Sales (K MT), Revenue (\$ Million), Price (USD/MT) and Gross Margin (2019-2024)

Table 81. NipponPaint Main Business

Table 82. NipponPaint Latest Developments

Table 83. Akzo Nobel Basic Information, Anticorrosive Wood Lacquers Manufacturing Base, Sales Area and Its Competitors

Table 84. Akzo Nobel Anticorrosive Wood Lacquers Product Portfolios and Specifications

Table 85. Akzo Nobel Anticorrosive Wood Lacquers Sales (K MT), Revenue (\$ Million), Price (USD/MT) and Gross Margin (2019-2024)

Table 86. Akzo Nobel Main Business

Table 87. Akzo Nobel Latest Developments

Table 88. Henkel Basic Information, Anticorrosive Wood Lacquers Manufacturing Base, Sales Area and Its Competitors



Table 89. Henkel Anticorrosive Wood Lacquers Product Portfolios and Specifications

Table 90. Henkel Anticorrosive Wood Lacquers Sales (K MT), Revenue (\$ Million),

Price (USD/MT) and Gross Margin (2019-2024)

Table 91. Henkel Main Business

Table 92. Henkel Latest Developments

Table 93. PPG Basic Information, Anticorrosive Wood Lacquers Manufacturing Base,

Sales Area and Its Competitors

Table 94. PPG Anticorrosive Wood Lacquers Product Portfolios and Specifications

Table 95. PPG Anticorrosive Wood Lacquers Sales (K MT), Revenue (\$ Million), Price

(USD/MT) and Gross Margin (2019-2024)

Table 96. PPG Main Business

Table 97. PPG Latest Developments

Table 98. BASF Basic Information, Anticorrosive Wood Lacquers Manufacturing Base,

Sales Area and Its Competitors

Table 99. BASF Anticorrosive Wood Lacquers Product Portfolios and Specifications

Table 100. BASF Anticorrosive Wood Lacquers Sales (K MT), Revenue (\$ Million),

Price (USD/MT) and Gross Margin (2019-2024)

Table 101. BASF Main Business

Table 102. BASF Latest Developments

Table 103. 3M Basic Information, Anticorrosive Wood Lacquers Manufacturing Base,

Sales Area and Its Competitors

Table 104. 3M Anticorrosive Wood Lacquers Product Portfolios and Specifications

Table 105. 3M Anticorrosive Wood Lacquers Sales (K MT), Revenue (\$ Million), Price

(USD/MT) and Gross Margin (2019-2024)

Table 106. 3M Main Business

Table 107. 3M Latest Developments

Table 108. Sherwin-Williams Basic Information, Anticorrosive Wood Lacquers

Manufacturing Base, Sales Area and Its Competitors

Table 109. Sherwin-Williams Anticorrosive Wood Lacquers Product Portfolios and

Specifications

Table 110. Sherwin-Williams Anticorrosive Wood Lacquers Sales (K MT), Revenue (\$

Million), Price (USD/MT) and Gross Margin (2019-2024)

Table 111. Sherwin-Williams Main Business

Table 112. Sherwin-Williams Latest Developments

Table 113. Valspar Basic Information, Anticorrosive Wood Lacquers Manufacturing

Base, Sales Area and Its Competitors

Table 114. Valspar Anticorrosive Wood Lacquers Product Portfolios and Specifications

Table 115. Valspar Anticorrosive Wood Lacquers Sales (K MT), Revenue (\$ Million),

Price (USD/MT) and Gross Margin (2019-2024)



Table 116. Valspar Main Business

Table 117. Valspar Latest Developments

Table 118. Jotun Basic Information, Anticorrosive Wood Lacquers Manufacturing Base,

Sales Area and Its Competitors

Table 119. Jotun Anticorrosive Wood Lacquers Product Portfolios and Specifications

Table 120. Jotun Anticorrosive Wood Lacquers Sales (K MT), Revenue (\$ Million), Price

(USD/MT) and Gross Margin (2019-2024)

Table 121. Jotun Main Business

Table 122. Jotun Latest Developments

Table 123. RPM International Basic Information, Anticorrosive Wood Lacquers

Manufacturing Base, Sales Area and Its Competitors

Table 124. RPM International Anticorrosive Wood Lacquers Product Portfolios and Specifications

Table 125. RPM International Anticorrosive Wood Lacquers Sales (K MT), Revenue (\$

Million), Price (USD/MT) and Gross Margin (2019-2024)

Table 126. RPM International Main Business

Table 127. RPM International Latest Developments

Table 128. Sika Basic Information, Anticorrosive Wood Lacquers Manufacturing Base,

Sales Area and Its Competitors

Table 129. Sika Anticorrosive Wood Lacquers Product Portfolios and Specifications

Table 130. Sika Anticorrosive Wood Lacquers Sales (K MT), Revenue (\$ Million), Price

(USD/MT) and Gross Margin (2019-2024)

Table 131. Sika Main Business

Table 132. Sika Latest Developments

Table 133. Kansai Paint Basic Information, Anticorrosive Wood Lacquers Manufacturing

Base, Sales Area and Its Competitors

Table 134. Kansai Paint Anticorrosive Wood Lacquers Product Portfolios and

Specifications

Table 135. Kansai Paint Anticorrosive Wood Lacquers Sales (K MT), Revenue (\$

Million), Price (USD/MT) and Gross Margin (2019-2024)

Table 136. Kansai Paint Main Business

Table 137. Kansai Paint Latest Developments

Table 138. HB Fuller Basic Information, Anticorrosive Wood Lacquers Manufacturing

Base, Sales Area and Its Competitors

Table 139. HB Fuller Anticorrosive Wood Lacquers Product Portfolios and

Specifications

Table 140. HB Fuller Anticorrosive Wood Lacquers Sales (K MT), Revenue (\$ Million),

Price (USD/MT) and Gross Margin (2019-2024)

Table 141. HB Fuller Main Business



Table 142. HB Fuller Latest Developments

Table 143. Carpoly Basic Information, Anticorrosive Wood Lacquers Manufacturing

Base, Sales Area and Its Competitors

Table 144. Carpoly Anticorrosive Wood Lacquers Product Portfolios and Specifications

Table 145. Carpoly Anticorrosive Wood Lacquers Sales (K MT), Revenue (\$ Million),

Price (USD/MT) and Gross Margin (2019-2024)

Table 146. Carpoly Main Business

Table 147. Carpoly Latest Developments

Table 148. Bauhinia Basic Information, Anticorrosive Wood Lacquers Manufacturing

Base, Sales Area and Its Competitors

Table 149. Bauhinia Anticorrosive Wood Lacquers Product Portfolios and Specifications

Table 150. Bauhinia Anticorrosive Wood Lacquers Sales (K MT), Revenue (\$ Million),

Price (USD/MT) and Gross Margin (2019-2024)

Table 151. Bauhinia Main Business

Table 152. Bauhinia Latest Developments

Table 153. Maydos Basic Information, Anticorrosive Wood Lacquers Manufacturing

Base, Sales Area and Its Competitors

Table 154. Maydos Anticorrosive Wood Lacquers Product Portfolios and Specifications

Table 155. Maydos Anticorrosive Wood Lacquers Sales (K MT), Revenue (\$ Million),

Price (USD/MT) and Gross Margin (2019-2024)

Table 156. Maydos Main Business

Table 157. Maydos Latest Developments

Table 158. Taiho Basic Information, Anticorrosive Wood Lacquers Manufacturing Base,

Sales Area and Its Competitors

Table 159. Taiho Anticorrosive Wood Lacquers Product Portfolios and Specifications

Table 160. Taiho Anticorrosive Wood Lacquers Sales (K MT), Revenue (\$ Million), Price

(USD/MT) and Gross Margin (2019-2024)

Table 161. Taiho Main Business

Table 162. Taiho Latest Developments

Table 163. Huarun Basic Information, Anticorrosive Wood Lacquers Manufacturing

Base, Sales Area and Its Competitors

Table 164. Huarun Anticorrosive Wood Lacquers Product Portfolios and Specifications

Table 165. Huarun Anticorrosive Wood Lacquers Sales (K MT), Revenue (\$ Million),

Price (USD/MT) and Gross Margin (2019-2024)

Table 166. Huarun Main Business

Table 167. Huarun Latest Developments



List Of Figures

LIST OF FIGURES

- Figure 1. Picture of Anticorrosive Wood Lacquers
- Figure 2. Anticorrosive Wood Lacquers Report Years Considered
- Figure 3. Research Objectives
- Figure 4. Research Methodology
- Figure 5. Research Process and Data Source
- Figure 6. Global Anticorrosive Wood Lacquers Sales Growth Rate 2019-2030 (K MT)
- Figure 7. Global Anticorrosive Wood Lacquers Revenue Growth Rate 2019-2030 (\$ Millions)
- Figure 8. Anticorrosive Wood Lacquers Sales by Region (2019, 2023 & 2030) & (\$ Millions)
- Figure 9. Product Picture of Water-Based
- Figure 10. Product Picture of Solvent-Based
- Figure 11. Global Anticorrosive Wood Lacquers Sales Market Share by Type in 2023
- Figure 12. Global Anticorrosive Wood Lacquers Revenue Market Share by Type (2019-2024)
- Figure 13. Anticorrosive Wood Lacquers Consumed in Furniture & Decking
- Figure 14. Global Anticorrosive Wood Lacquers Market: Furniture & Decking (2019-2024) & (K MT)
- Figure 15. Anticorrosive Wood Lacquers Consumed in Construction
- Figure 16. Global Anticorrosive Wood Lacquers Market: Construction (2019-2024) & (K MT)
- Figure 17. Anticorrosive Wood Lacquers Consumed in Other
- Figure 18. Global Anticorrosive Wood Lacquers Market: Other (2019-2024) & (K MT)
- Figure 19. Global Anticorrosive Wood Lacquers Sales Market Share by Application (2023)
- Figure 20. Global Anticorrosive Wood Lacquers Revenue Market Share by Application in 2023
- Figure 21. Anticorrosive Wood Lacquers Sales Market by Company in 2023 (K MT)
- Figure 22. Global Anticorrosive Wood Lacquers Sales Market Share by Company in 2023
- Figure 23. Anticorrosive Wood Lacquers Revenue Market by Company in 2023 (\$ Million)
- Figure 24. Global Anticorrosive Wood Lacquers Revenue Market Share by Company in 2023
- Figure 25. Global Anticorrosive Wood Lacquers Sales Market Share by Geographic



- Region (2019-2024)
- Figure 26. Global Anticorrosive Wood Lacquers Revenue Market Share by Geographic Region in 2023
- Figure 27. Americas Anticorrosive Wood Lacquers Sales 2019-2024 (K MT)
- Figure 28. Americas Anticorrosive Wood Lacquers Revenue 2019-2024 (\$ Millions)
- Figure 29. APAC Anticorrosive Wood Lacquers Sales 2019-2024 (K MT)
- Figure 30. APAC Anticorrosive Wood Lacquers Revenue 2019-2024 (\$ Millions)
- Figure 31. Europe Anticorrosive Wood Lacquers Sales 2019-2024 (K MT)
- Figure 32. Europe Anticorrosive Wood Lacquers Revenue 2019-2024 (\$ Millions)
- Figure 33. Middle East & Africa Anticorrosive Wood Lacquers Sales 2019-2024 (K MT)
- Figure 34. Middle East & Africa Anticorrosive Wood Lacquers Revenue 2019-2024 (\$ Millions)
- Figure 35. Americas Anticorrosive Wood Lacquers Sales Market Share by Country in 2023
- Figure 36. Americas Anticorrosive Wood Lacquers Revenue Market Share by Country in 2023
- Figure 37. Americas Anticorrosive Wood Lacquers Sales Market Share by Type (2019-2024)
- Figure 38. Americas Anticorrosive Wood Lacquers Sales Market Share by Application (2019-2024)
- Figure 39. United States Anticorrosive Wood Lacquers Revenue Growth 2019-2024 (\$ Millions)
- Figure 40. Canada Anticorrosive Wood Lacquers Revenue Growth 2019-2024 (\$ Millions)
- Figure 41. Mexico Anticorrosive Wood Lacquers Revenue Growth 2019-2024 (\$ Millions)
- Figure 42. Brazil Anticorrosive Wood Lacquers Revenue Growth 2019-2024 (\$ Millions)
- Figure 43. APAC Anticorrosive Wood Lacquers Sales Market Share by Region in 2023
- Figure 44. APAC Anticorrosive Wood Lacquers Revenue Market Share by Regions in 2023
- Figure 45. APAC Anticorrosive Wood Lacquers Sales Market Share by Type (2019-2024)
- Figure 46. APAC Anticorrosive Wood Lacquers Sales Market Share by Application (2019-2024)
- Figure 47. China Anticorrosive Wood Lacquers Revenue Growth 2019-2024 (\$ Millions)
- Figure 48. Japan Anticorrosive Wood Lacquers Revenue Growth 2019-2024 (\$ Millions)
- Figure 49. South Korea Anticorrosive Wood Lacquers Revenue Growth 2019-2024 (\$ Millions)
- Figure 50. Southeast Asia Anticorrosive Wood Lacquers Revenue Growth 2019-2024 (\$



Millions)

- Figure 51. India Anticorrosive Wood Lacquers Revenue Growth 2019-2024 (\$ Millions)
- Figure 52. Australia Anticorrosive Wood Lacquers Revenue Growth 2019-2024 (\$ Millions)
- Figure 53. China Taiwan Anticorrosive Wood Lacquers Revenue Growth 2019-2024 (\$ Millions)
- Figure 54. Europe Anticorrosive Wood Lacquers Sales Market Share by Country in 2023
- Figure 55. Europe Anticorrosive Wood Lacquers Revenue Market Share by Country in 2023
- Figure 56. Europe Anticorrosive Wood Lacquers Sales Market Share by Type (2019-2024)
- Figure 57. Europe Anticorrosive Wood Lacquers Sales Market Share by Application (2019-2024)
- Figure 58. Germany Anticorrosive Wood Lacquers Revenue Growth 2019-2024 (\$ Millions)
- Figure 59. France Anticorrosive Wood Lacquers Revenue Growth 2019-2024 (\$ Millions)
- Figure 60. UK Anticorrosive Wood Lacquers Revenue Growth 2019-2024 (\$ Millions)
- Figure 61. Italy Anticorrosive Wood Lacquers Revenue Growth 2019-2024 (\$ Millions)
- Figure 62. Russia Anticorrosive Wood Lacquers Revenue Growth 2019-2024 (\$ Millions)
- Figure 63. Middle East & Africa Anticorrosive Wood Lacquers Sales Market Share by Country in 2023
- Figure 64. Middle East & Africa Anticorrosive Wood Lacquers Revenue Market Share by Country in 2023
- Figure 65. Middle East & Africa Anticorrosive Wood Lacquers Sales Market Share by Type (2019-2024)
- Figure 66. Middle East & Africa Anticorrosive Wood Lacquers Sales Market Share by Application (2019-2024)
- Figure 67. Egypt Anticorrosive Wood Lacquers Revenue Growth 2019-2024 (\$ Millions)
- Figure 68. South Africa Anticorrosive Wood Lacquers Revenue Growth 2019-2024 (\$ Millions)
- Figure 69. Israel Anticorrosive Wood Lacquers Revenue Growth 2019-2024 (\$ Millions)
- Figure 70. Turkey Anticorrosive Wood Lacquers Revenue Growth 2019-2024 (\$ Millions)
- Figure 71. GCC Country Anticorrosive Wood Lacquers Revenue Growth 2019-2024 (\$ Millions)
- Figure 72. Manufacturing Cost Structure Analysis of Anticorrosive Wood Lacquers in



2023

Figure 73. Manufacturing Process Analysis of Anticorrosive Wood Lacquers

Figure 74. Industry Chain Structure of Anticorrosive Wood Lacquers

Figure 75. Channels of Distribution

Figure 76. Global Anticorrosive Wood Lacquers Sales Market Forecast by Region (2025-2030)

Figure 77. Global Anticorrosive Wood Lacquers Revenue Market Share Forecast by Region (2025-2030)

Figure 78. Global Anticorrosive Wood Lacquers Sales Market Share Forecast by Type (2025-2030)

Figure 79. Global Anticorrosive Wood Lacquers Revenue Market Share Forecast by Type (2025-2030)

Figure 80. Global Anticorrosive Wood Lacquers Sales Market Share Forecast by Application (2025-2030)

Figure 81. Global Anticorrosive Wood Lacquers Revenue Market Share Forecast by Application (2025-2030)



I would like to order

Product name: Global Anticorrosive Wood Lacquers Market Growth 2024-2030

Product link: https://marketpublishers.com/r/GF304FC9AA90EN.html

Price: US\$ 3,660.00 (Single User License / Electronic Delivery)

If you want to order Corporate License or Hard Copy, please, contact our Customer

Service:

info@marketpublishers.com

Payment

To pay by Credit Card (Visa, MasterCard, American Express, PayPal), please, click button on product page https://marketpublishers.com/r/GF304FC9AA90EN.html

To pay by Wire Transfer, please, fill in your contact details in the form below:

First name:	
Last name:	
Email:	
Company:	
Address:	
City:	
Zip code:	
Country:	
Tel:	
Fax:	
Your message:	
	**All fields are required
	Custumer signature

Please, note that by ordering from marketpublishers.com you are agreeing to our Terms & Conditions at https://marketpublishers.com/docs/terms.html

To place an order via fax simply print this form, fill in the information below and fax the completed form to +44 20 7900 3970