

# Global Anti-virus Hand Sanitizer Market Growth 2023-2029

https://marketpublishers.com/r/G19E3DC66A3AEN.html

Date: February 2023

Pages: 129

Price: US\$ 3,660.00 (Single User License)

ID: G19E3DC66A3AEN

# **Abstracts**

The report requires updating with new data and is sent in 48 hours after order is placed.

LPI (LP Information)' newest research report, the "Anti-virus Hand Sanitizer Industry Forecast" looks at past sales and reviews total world Anti-virus Hand Sanitizer sales in 2022, providing a comprehensive analysis by region and market sector of projected Anti-virus Hand Sanitizer sales for 2023 through 2029. With Anti-virus Hand Sanitizer sales broken down by region, market sector and sub-sector, this report provides a detailed analysis in US\$ millions of the world Anti-virus Hand Sanitizer industry.

This Insight Report provides a comprehensive analysis of the global Anti-virus Hand Sanitizer landscape and highlights key trends related to product segmentation, company formation, revenue, and market share, latest development, and M&A activity. This report also analyzes the strategies of leading global companies with a focus on Anti-virus Hand Sanitizer portfolios and capabilities, market entry strategies, market positions, and geographic footprints, to better understand these firms' unique position in an accelerating global Anti-virus Hand Sanitizer market.

This Insight Report evaluates the key market trends, drivers, and affecting factors shaping the global outlook for Anti-virus Hand Sanitizer and breaks down the forecast by type, by application, geography, and market size to highlight emerging pockets of opportunity. With a transparent methodology based on hundreds of bottom-up qualitative and quantitative market inputs, this study forecast offers a highly nuanced view of the current state and future trajectory in the global Anti-virus Hand Sanitizer.

The global Anti-virus Hand Sanitizer market size is projected to grow from US\$ million in 2022 to US\$ million in 2029; it is expected to grow at a CAGR of % from 2023 to 2029.



United States market for Anti-virus Hand Sanitizer is estimated to increase from US\$ million in 2022 to US\$ million by 2029, at a CAGR of % from 2023 through 2029.

China market for Anti-virus Hand Sanitizer is estimated to increase from US\$ million in 2022 to US\$ million by 2029, at a CAGR of % from 2023 through 2029.


Europe market for Anti-virus Hand Sanitizer is estimated to increase from US\$ million in 2022 to US\$ million by 2029, at a CAGR of % from 2023 through 2029.

Global key Anti-virus Hand Sanitizer players cover Procter & Gamble, Unilever, 3M, Henkel, Kao Corporation, Reckitt Benckiser, L'Occitane, Medline Industries and Amway, etc. In terms of revenue, the global two largest companies occupied for a share nearly % in 2022.

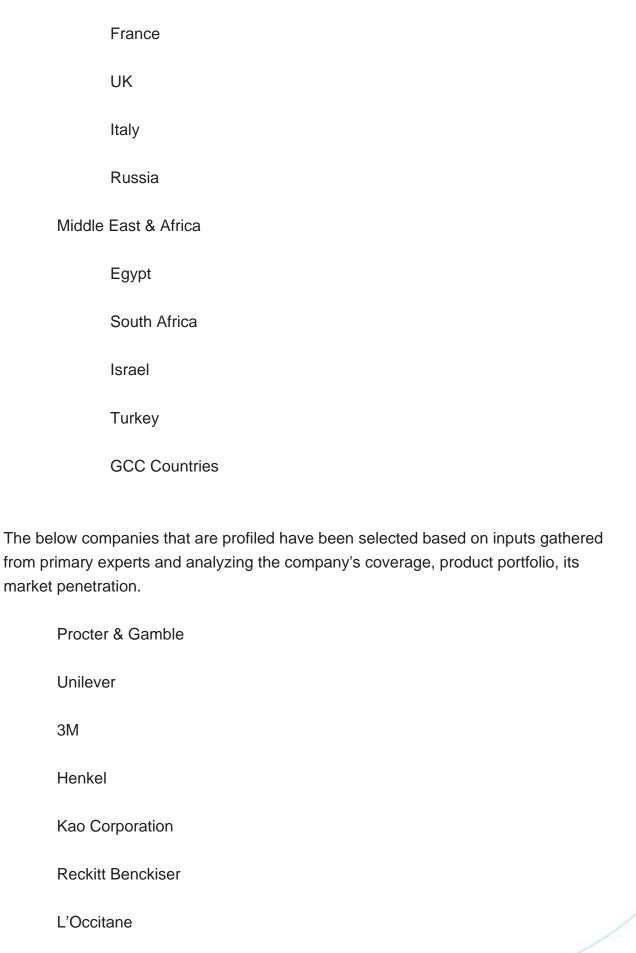
This report presents a comprehensive overview, market shares, and growth opportunities of Anti-virus Hand Sanitizer market by product type, application, key manufacturers and key regions and countries.

Market Segmentation:		
Segmentat	tion by type	
Foa	am	
Soa	ар	
Ge	I	
Oth	ner (Spray etc.)	
Segmentat	tion by application	
Ind	lustrial	
Ed	ucation	
Off	ice Buildings	

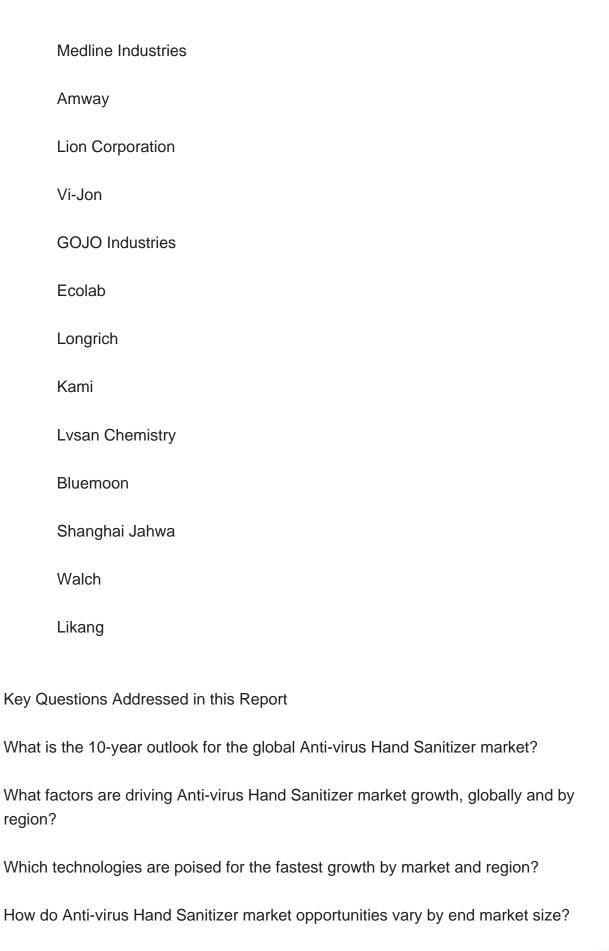














How does Anti-virus Hand Sanitizer break out type, application?

What are the influences of COVID-19 and Russia-Ukraine war?



# **Contents**

#### 1 SCOPE OF THE REPORT

- 1.1 Market Introduction
- 1.2 Years Considered
- 1.3 Research Objectives
- 1.4 Market Research Methodology
- 1.5 Research Process and Data Source
- 1.6 Economic Indicators
- 1.7 Currency Considered
- 1.8 Market Estimation Caveats

### **2 EXECUTIVE SUMMARY**

- 2.1 World Market Overview
  - 2.1.1 Global Anti-virus Hand Sanitizer Annual Sales 2018-2029
- 2.1.2 World Current & Future Analysis for Anti-virus Hand Sanitizer by Geographic Region, 2018, 2022 & 2029
- 2.1.3 World Current & Future Analysis for Anti-virus Hand Sanitizer by Country/Region, 2018, 2022 & 2029
- 2.2 Anti-virus Hand Sanitizer Segment by Type
  - 2.2.1 Foam
  - 2.2.2 Soap
  - 2.2.3 Gel
  - 2.2.4 Other (Spray etc.)
- 2.3 Anti-virus Hand Sanitizer Sales by Type
- 2.3.1 Global Anti-virus Hand Sanitizer Sales Market Share by Type (2018-2023)
- 2.3.2 Global Anti-virus Hand Sanitizer Revenue and Market Share by Type (2018-2023)
  - 2.3.3 Global Anti-virus Hand Sanitizer Sale Price by Type (2018-2023)
- 2.4 Anti-virus Hand Sanitizer Segment by Application
  - 2.4.1 Industrial
  - 2.4.2 Education
  - 2.4.3 Office Buildings
  - 2.4.4 Health Care
  - 2.4.5 Food Handling
  - 2.4.6 Hotel
  - 2.4.7 Other



- 2.5 Anti-virus Hand Sanitizer Sales by Application
- 2.5.1 Global Anti-virus Hand Sanitizer Sale Market Share by Application (2018-2023)
- 2.5.2 Global Anti-virus Hand Sanitizer Revenue and Market Share by Application (2018-2023)
- 2.5.3 Global Anti-virus Hand Sanitizer Sale Price by Application (2018-2023)

### 3 GLOBAL ANTI-VIRUS HAND SANITIZER BY COMPANY

- 3.1 Global Anti-virus Hand Sanitizer Breakdown Data by Company
  - 3.1.1 Global Anti-virus Hand Sanitizer Annual Sales by Company (2018-2023)
  - 3.1.2 Global Anti-virus Hand Sanitizer Sales Market Share by Company (2018-2023)
- 3.2 Global Anti-virus Hand Sanitizer Annual Revenue by Company (2018-2023)
  - 3.2.1 Global Anti-virus Hand Sanitizer Revenue by Company (2018-2023)
- 3.2.2 Global Anti-virus Hand Sanitizer Revenue Market Share by Company (2018-2023)
- 3.3 Global Anti-virus Hand Sanitizer Sale Price by Company
- 3.4 Key Manufacturers Anti-virus Hand Sanitizer Producing Area Distribution, Sales Area, Product Type
  - 3.4.1 Key Manufacturers Anti-virus Hand Sanitizer Product Location Distribution
  - 3.4.2 Players Anti-virus Hand Sanitizer Products Offered
- 3.5 Market Concentration Rate Analysis
  - 3.5.1 Competition Landscape Analysis
  - 3.5.2 Concentration Ratio (CR3, CR5 and CR10) & (2018-2023)
- 3.6 New Products and Potential Entrants
- 3.7 Mergers & Acquisitions, Expansion

# 4 WORLD HISTORIC REVIEW FOR ANTI-VIRUS HAND SANITIZER BY GEOGRAPHIC REGION

- 4.1 World Historic Anti-virus Hand Sanitizer Market Size by Geographic Region (2018-2023)
- 4.1.1 Global Anti-virus Hand Sanitizer Annual Sales by Geographic Region (2018-2023)
- 4.1.2 Global Anti-virus Hand Sanitizer Annual Revenue by Geographic Region (2018-2023)
- 4.2 World Historic Anti-virus Hand Sanitizer Market Size by Country/Region (2018-2023)
  - 4.2.1 Global Anti-virus Hand Sanitizer Annual Sales by Country/Region (2018-2023)
  - 4.2.2 Global Anti-virus Hand Sanitizer Annual Revenue by Country/Region



# (2018-2023)

- 4.3 Americas Anti-virus Hand Sanitizer Sales Growth
- 4.4 APAC Anti-virus Hand Sanitizer Sales Growth
- 4.5 Europe Anti-virus Hand Sanitizer Sales Growth
- 4.6 Middle East & Africa Anti-virus Hand Sanitizer Sales Growth

#### **5 AMERICAS**

- 5.1 Americas Anti-virus Hand Sanitizer Sales by Country
  - 5.1.1 Americas Anti-virus Hand Sanitizer Sales by Country (2018-2023)
  - 5.1.2 Americas Anti-virus Hand Sanitizer Revenue by Country (2018-2023)
- 5.2 Americas Anti-virus Hand Sanitizer Sales by Type
- 5.3 Americas Anti-virus Hand Sanitizer Sales by Application
- 5.4 United States
- 5.5 Canada
- 5.6 Mexico
- 5.7 Brazil

#### 6 APAC

- 6.1 APAC Anti-virus Hand Sanitizer Sales by Region
  - 6.1.1 APAC Anti-virus Hand Sanitizer Sales by Region (2018-2023)
  - 6.1.2 APAC Anti-virus Hand Sanitizer Revenue by Region (2018-2023)
- 6.2 APAC Anti-virus Hand Sanitizer Sales by Type
- 6.3 APAC Anti-virus Hand Sanitizer Sales by Application
- 6.4 China
- 6.5 Japan
- 6.6 South Korea
- 6.7 Southeast Asia
- 6.8 India
- 6.9 Australia
- 6.10 China Taiwan

#### **7 EUROPE**

- 7.1 Europe Anti-virus Hand Sanitizer by Country
- 7.1.1 Europe Anti-virus Hand Sanitizer Sales by Country (2018-2023)
- 7.1.2 Europe Anti-virus Hand Sanitizer Revenue by Country (2018-2023)
- 7.2 Europe Anti-virus Hand Sanitizer Sales by Type



- 7.3 Europe Anti-virus Hand Sanitizer Sales by Application
- 7.4 Germany
- 7.5 France
- 7.6 UK
- 7.7 Italy
- 7.8 Russia

# **8 MIDDLE EAST & AFRICA**

- 8.1 Middle East & Africa Anti-virus Hand Sanitizer by Country
  - 8.1.1 Middle East & Africa Anti-virus Hand Sanitizer Sales by Country (2018-2023)
- 8.1.2 Middle East & Africa Anti-virus Hand Sanitizer Revenue by Country (2018-2023)
- 8.2 Middle East & Africa Anti-virus Hand Sanitizer Sales by Type
- 8.3 Middle East & Africa Anti-virus Hand Sanitizer Sales by Application
- 8.4 Egypt
- 8.5 South Africa
- 8.6 Israel
- 8.7 Turkey
- 8.8 GCC Countries

# 9 MARKET DRIVERS, CHALLENGES AND TRENDS

- 9.1 Market Drivers & Growth Opportunities
- 9.2 Market Challenges & Risks
- 9.3 Industry Trends

# 10 MANUFACTURING COST STRUCTURE ANALYSIS

- 10.1 Raw Material and Suppliers
- 10.2 Manufacturing Cost Structure Analysis of Anti-virus Hand Sanitizer
- 10.3 Manufacturing Process Analysis of Anti-virus Hand Sanitizer
- 10.4 Industry Chain Structure of Anti-virus Hand Sanitizer

# 11 MARKETING, DISTRIBUTORS AND CUSTOMER

- 11.1 Sales Channel
  - 11.1.1 Direct Channels
  - 11.1.2 Indirect Channels
- 11.2 Anti-virus Hand Sanitizer Distributors



## 11.3 Anti-virus Hand Sanitizer Customer

# 12 WORLD FORECAST REVIEW FOR ANTI-VIRUS HAND SANITIZER BY GEOGRAPHIC REGION

- 12.1 Global Anti-virus Hand Sanitizer Market Size Forecast by Region
  - 12.1.1 Global Anti-virus Hand Sanitizer Forecast by Region (2024-2029)
- 12.1.2 Global Anti-virus Hand Sanitizer Annual Revenue Forecast by Region (2024-2029)
- 12.2 Americas Forecast by Country
- 12.3 APAC Forecast by Region
- 12.4 Europe Forecast by Country
- 12.5 Middle East & Africa Forecast by Country
- 12.6 Global Anti-virus Hand Sanitizer Forecast by Type
- 12.7 Global Anti-virus Hand Sanitizer Forecast by Application

#### 13 KEY PLAYERS ANALYSIS

- 13.1 Procter & Gamble
  - 13.1.1 Procter & Gamble Company Information
- 13.1.2 Procter & Gamble Anti-virus Hand Sanitizer Product Portfolios and Specifications
- 13.1.3 Procter & Gamble Anti-virus Hand Sanitizer Sales, Revenue, Price and Gross Margin (2018-2023)
  - 13.1.4 Procter & Gamble Main Business Overview
  - 13.1.5 Procter & Gamble Latest Developments
- 13.2 Unilever
  - 13.2.1 Unilever Company Information
  - 13.2.2 Unilever Anti-virus Hand Sanitizer Product Portfolios and Specifications
- 13.2.3 Unilever Anti-virus Hand Sanitizer Sales, Revenue, Price and Gross Margin (2018-2023)
  - 13.2.4 Unilever Main Business Overview
  - 13.2.5 Unilever Latest Developments
- 13.3 3M
- 13.3.1 3M Company Information
- 13.3.2 3M Anti-virus Hand Sanitizer Product Portfolios and Specifications
- 13.3.3 3M Anti-virus Hand Sanitizer Sales, Revenue, Price and Gross Margin (2018-2023)
  - 13.3.4 3M Main Business Overview



- 13.3.5 3M Latest Developments
- 13.4 Henkel
  - 13.4.1 Henkel Company Information
  - 13.4.2 Henkel Anti-virus Hand Sanitizer Product Portfolios and Specifications
- 13.4.3 Henkel Anti-virus Hand Sanitizer Sales, Revenue, Price and Gross Margin (2018-2023)
  - 13.4.4 Henkel Main Business Overview
  - 13.4.5 Henkel Latest Developments
- 13.5 Kao Corporation
  - 13.5.1 Kao Corporation Company Information
  - 13.5.2 Kao Corporation Anti-virus Hand Sanitizer Product Portfolios and Specifications
- 13.5.3 Kao Corporation Anti-virus Hand Sanitizer Sales, Revenue, Price and Gross Margin (2018-2023)
  - 13.5.4 Kao Corporation Main Business Overview
  - 13.5.5 Kao Corporation Latest Developments
- 13.6 Reckitt Benckiser
  - 13.6.1 Reckitt Benckiser Company Information
  - 13.6.2 Reckitt Benckiser Anti-virus Hand Sanitizer Product Portfolios and

# Specifications

- 13.6.3 Reckitt Benckiser Anti-virus Hand Sanitizer Sales, Revenue, Price and Gross Margin (2018-2023)
  - 13.6.4 Reckitt Benckiser Main Business Overview
  - 13.6.5 Reckitt Benckiser Latest Developments
- 13.7 L'Occitane
  - 13.7.1 L'Occitane Company Information
  - 13.7.2 L'Occitane Anti-virus Hand Sanitizer Product Portfolios and Specifications
- 13.7.3 L'Occitane Anti-virus Hand Sanitizer Sales, Revenue, Price and Gross Margin (2018-2023)
  - 13.7.4 L'Occitane Main Business Overview
  - 13.7.5 L'Occitane Latest Developments
- 13.8 Medline Industries
- 13.8.1 Medline Industries Company Information
- 13.8.2 Medline Industries Anti-virus Hand Sanitizer Product Portfolios and Specifications
- 13.8.3 Medline Industries Anti-virus Hand Sanitizer Sales, Revenue, Price and Gross Margin (2018-2023)
  - 13.8.4 Medline Industries Main Business Overview
  - 13.8.5 Medline Industries Latest Developments
- 13.9 Amway



- 13.9.1 Amway Company Information
- 13.9.2 Amway Anti-virus Hand Sanitizer Product Portfolios and Specifications
- 13.9.3 Amway Anti-virus Hand Sanitizer Sales, Revenue, Price and Gross Margin (2018-2023)
  - 13.9.4 Amway Main Business Overview
  - 13.9.5 Amway Latest Developments
- 13.10 Lion Corporation
  - 13.10.1 Lion Corporation Company Information
- 13.10.2 Lion Corporation Anti-virus Hand Sanitizer Product Portfolios and Specifications
- 13.10.3 Lion Corporation Anti-virus Hand Sanitizer Sales, Revenue, Price and Gross Margin (2018-2023)
  - 13.10.4 Lion Corporation Main Business Overview
  - 13.10.5 Lion Corporation Latest Developments
- 13.11 Vi-Jon
  - 13.11.1 Vi-Jon Company Information
  - 13.11.2 Vi-Jon Anti-virus Hand Sanitizer Product Portfolios and Specifications
- 13.11.3 Vi-Jon Anti-virus Hand Sanitizer Sales, Revenue, Price and Gross Margin (2018-2023)
  - 13.11.4 Vi-Jon Main Business Overview
  - 13.11.5 Vi-Jon Latest Developments
- 13.12 GOJO Industries
  - 13.12.1 GOJO Industries Company Information
- 13.12.2 GOJO Industries Anti-virus Hand Sanitizer Product Portfolios and Specifications
- 13.12.3 GOJO Industries Anti-virus Hand Sanitizer Sales, Revenue, Price and Gross Margin (2018-2023)
  - 13.12.4 GOJO Industries Main Business Overview
  - 13.12.5 GOJO Industries Latest Developments
- 13.13 Ecolab
  - 13.13.1 Ecolab Company Information
  - 13.13.2 Ecolab Anti-virus Hand Sanitizer Product Portfolios and Specifications
- 13.13.3 Ecolab Anti-virus Hand Sanitizer Sales, Revenue, Price and Gross Margin (2018-2023)
  - 13.13.4 Ecolab Main Business Overview
  - 13.13.5 Ecolab Latest Developments
- 13.14 Longrich
  - 13.14.1 Longrich Company Information
  - 13.14.2 Longrich Anti-virus Hand Sanitizer Product Portfolios and Specifications



- 13.14.3 Longrich Anti-virus Hand Sanitizer Sales, Revenue, Price and Gross Margin (2018-2023)
  - 13.14.4 Longrich Main Business Overview
  - 13.14.5 Longrich Latest Developments
- 13.15 Kami
- 13.15.1 Kami Company Information
- 13.15.2 Kami Anti-virus Hand Sanitizer Product Portfolios and Specifications
- 13.15.3 Kami Anti-virus Hand Sanitizer Sales, Revenue, Price and Gross Margin (2018-2023)
  - 13.15.4 Kami Main Business Overview
  - 13.15.5 Kami Latest Developments
- 13.16 Lysan Chemistry
  - 13.16.1 Lvsan Chemistry Company Information
- 13.16.2 Lvsan Chemistry Anti-virus Hand Sanitizer Product Portfolios and Specifications
- 13.16.3 Lvsan Chemistry Anti-virus Hand Sanitizer Sales, Revenue, Price and Gross Margin (2018-2023)
  - 13.16.4 Lvsan Chemistry Main Business Overview
  - 13.16.5 Lvsan Chemistry Latest Developments
- 13.17 Bluemoon
  - 13.17.1 Bluemoon Company Information
  - 13.17.2 Bluemoon Anti-virus Hand Sanitizer Product Portfolios and Specifications
- 13.17.3 Bluemoon Anti-virus Hand Sanitizer Sales, Revenue, Price and Gross Margin (2018-2023)
  - 13.17.4 Bluemoon Main Business Overview
  - 13.17.5 Bluemoon Latest Developments
- 13.18 Shanghai Jahwa
  - 13.18.1 Shanghai Jahwa Company Information
- 13.18.2 Shanghai Jahwa Anti-virus Hand Sanitizer Product Portfolios and Specifications
- 13.18.3 Shanghai Jahwa Anti-virus Hand Sanitizer Sales, Revenue, Price and Gross Margin (2018-2023)
  - 13.18.4 Shanghai Jahwa Main Business Overview
  - 13.18.5 Shanghai Jahwa Latest Developments
- 13.19 Walch
  - 13.19.1 Walch Company Information
  - 13.19.2 Walch Anti-virus Hand Sanitizer Product Portfolios and Specifications
- 13.19.3 Walch Anti-virus Hand Sanitizer Sales, Revenue, Price and Gross Margin (2018-2023)



- 13.19.4 Walch Main Business Overview
- 13.19.5 Walch Latest Developments
- 13.20 Likang
  - 13.20.1 Likang Company Information
  - 13.20.2 Likang Anti-virus Hand Sanitizer Product Portfolios and Specifications
- 13.20.3 Likang Anti-virus Hand Sanitizer Sales, Revenue, Price and Gross Margin (2018-2023)
  - 13.20.4 Likang Main Business Overview
  - 13.20.5 Likang Latest Developments

# 14 RESEARCH FINDINGS AND CONCLUSION



# **List Of Tables**

### LIST OF TABLES

- Table 1. Anti-virus Hand Sanitizer Annual Sales CAGR by Geographic Region (2018, 2022 & 2029) & (\$ millions)
- Table 2. Anti-virus Hand Sanitizer Annual Sales CAGR by Country/Region (2018, 2022 & 2029) & (\$ millions)
- Table 3. Major Players of Foam
- Table 4. Major Players of Soap
- Table 5. Major Players of Gel
- Table 6. Major Players of Other (Spray etc.)
- Table 7. Global Anti-virus Hand Sanitizer Sales by Type (2018-2023) & (K MT)
- Table 8. Global Anti-virus Hand Sanitizer Sales Market Share by Type (2018-2023)
- Table 9. Global Anti-virus Hand Sanitizer Revenue by Type (2018-2023) & (\$ million)
- Table 10. Global Anti-virus Hand Sanitizer Revenue Market Share by Type (2018-2023)
- Table 11. Global Anti-virus Hand Sanitizer Sale Price by Type (2018-2023) & (USD/MT)
- Table 12. Global Anti-virus Hand Sanitizer Sales by Application (2018-2023) & (K MT)
- Table 13. Global Anti-virus Hand Sanitizer Sales Market Share by Application (2018-2023)
- Table 14. Global Anti-virus Hand Sanitizer Revenue by Application (2018-2023)
- Table 15. Global Anti-virus Hand Sanitizer Revenue Market Share by Application (2018-2023)
- Table 16. Global Anti-virus Hand Sanitizer Sale Price by Application (2018-2023) & (USD/MT)
- Table 17. Global Anti-virus Hand Sanitizer Sales by Company (2018-2023) & (K MT)
- Table 18. Global Anti-virus Hand Sanitizer Sales Market Share by Company (2018-2023)
- Table 19. Global Anti-virus Hand Sanitizer Revenue by Company (2018-2023) (\$ Millions)
- Table 20. Global Anti-virus Hand Sanitizer Revenue Market Share by Company (2018-2023)
- Table 21. Global Anti-virus Hand Sanitizer Sale Price by Company (2018-2023) & (USD/MT)
- Table 22. Key Manufacturers Anti-virus Hand Sanitizer Producing Area Distribution and Sales Area
- Table 23. Players Anti-virus Hand Sanitizer Products Offered
- Table 24. Anti-virus Hand Sanitizer Concentration Ratio (CR3, CR5 and CR10) & (2018-2023)



- Table 25. New Products and Potential Entrants
- Table 26. Mergers & Acquisitions, Expansion
- Table 27. Global Anti-virus Hand Sanitizer Sales by Geographic Region (2018-2023) & (K MT)
- Table 28. Global Anti-virus Hand Sanitizer Sales Market Share Geographic Region (2018-2023)
- Table 29. Global Anti-virus Hand Sanitizer Revenue by Geographic Region (2018-2023) & (\$ millions)
- Table 30. Global Anti-virus Hand Sanitizer Revenue Market Share by Geographic Region (2018-2023)
- Table 31. Global Anti-virus Hand Sanitizer Sales by Country/Region (2018-2023) & (K MT)
- Table 32. Global Anti-virus Hand Sanitizer Sales Market Share by Country/Region (2018-2023)
- Table 33. Global Anti-virus Hand Sanitizer Revenue by Country/Region (2018-2023) & (\$ millions)
- Table 34. Global Anti-virus Hand Sanitizer Revenue Market Share by Country/Region (2018-2023)
- Table 35. Americas Anti-virus Hand Sanitizer Sales by Country (2018-2023) & (K MT)
- Table 36. Americas Anti-virus Hand Sanitizer Sales Market Share by Country (2018-2023)
- Table 37. Americas Anti-virus Hand Sanitizer Revenue by Country (2018-2023) & (\$ Millions)
- Table 38. Americas Anti-virus Hand Sanitizer Revenue Market Share by Country (2018-2023)
- Table 39. Americas Anti-virus Hand Sanitizer Sales by Type (2018-2023) & (K MT)
- Table 40. Americas Anti-virus Hand Sanitizer Sales by Application (2018-2023) & (K MT)
- Table 41. APAC Anti-virus Hand Sanitizer Sales by Region (2018-2023) & (K MT)
- Table 42. APAC Anti-virus Hand Sanitizer Sales Market Share by Region (2018-2023)
- Table 43. APAC Anti-virus Hand Sanitizer Revenue by Region (2018-2023) & (\$ Millions)
- Table 44. APAC Anti-virus Hand Sanitizer Revenue Market Share by Region (2018-2023)
- Table 45. APAC Anti-virus Hand Sanitizer Sales by Type (2018-2023) & (K MT)
- Table 46. APAC Anti-virus Hand Sanitizer Sales by Application (2018-2023) & (K MT)
- Table 47. Europe Anti-virus Hand Sanitizer Sales by Country (2018-2023) & (K MT)
- Table 48. Europe Anti-virus Hand Sanitizer Sales Market Share by Country (2018-2023)
- Table 49. Europe Anti-virus Hand Sanitizer Revenue by Country (2018-2023) & (\$



# Millions)

- Table 50. Europe Anti-virus Hand Sanitizer Revenue Market Share by Country (2018-2023)
- Table 51. Europe Anti-virus Hand Sanitizer Sales by Type (2018-2023) & (K MT)
- Table 52. Europe Anti-virus Hand Sanitizer Sales by Application (2018-2023) & (K MT)
- Table 53. Middle East & Africa Anti-virus Hand Sanitizer Sales by Country (2018-2023) & (K MT)
- Table 54. Middle East & Africa Anti-virus Hand Sanitizer Sales Market Share by Country (2018-2023)
- Table 55. Middle East & Africa Anti-virus Hand Sanitizer Revenue by Country (2018-2023) & (\$ Millions)
- Table 56. Middle East & Africa Anti-virus Hand Sanitizer Revenue Market Share by Country (2018-2023)
- Table 57. Middle East & Africa Anti-virus Hand Sanitizer Sales by Type (2018-2023) & (K MT)
- Table 58. Middle East & Africa Anti-virus Hand Sanitizer Sales by Application (2018-2023) & (K MT)
- Table 59. Key Market Drivers & Growth Opportunities of Anti-virus Hand Sanitizer
- Table 60. Key Market Challenges & Risks of Anti-virus Hand Sanitizer
- Table 61. Key Industry Trends of Anti-virus Hand Sanitizer
- Table 62. Anti-virus Hand Sanitizer Raw Material
- Table 63. Key Suppliers of Raw Materials
- Table 64. Anti-virus Hand Sanitizer Distributors List
- Table 65. Anti-virus Hand Sanitizer Customer List
- Table 66. Global Anti-virus Hand Sanitizer Sales Forecast by Region (2024-2029) & (K MT)
- Table 67. Global Anti-virus Hand Sanitizer Revenue Forecast by Region (2024-2029) & (\$ millions)
- Table 68. Americas Anti-virus Hand Sanitizer Sales Forecast by Country (2024-2029) & (K MT)
- Table 69. Americas Anti-virus Hand Sanitizer Revenue Forecast by Country (2024-2029) & (\$ millions)
- Table 70. APAC Anti-virus Hand Sanitizer Sales Forecast by Region (2024-2029) & (K MT)
- Table 71. APAC Anti-virus Hand Sanitizer Revenue Forecast by Region (2024-2029) & (\$ millions)
- Table 72. Europe Anti-virus Hand Sanitizer Sales Forecast by Country (2024-2029) & (K MT)
- Table 73. Europe Anti-virus Hand Sanitizer Revenue Forecast by Country (2024-2029)



& (\$ millions)

Table 74. Middle East & Africa Anti-virus Hand Sanitizer Sales Forecast by Country (2024-2029) & (K MT)

Table 75. Middle East & Africa Anti-virus Hand Sanitizer Revenue Forecast by Country (2024-2029) & (\$ millions)

Table 76. Global Anti-virus Hand Sanitizer Sales Forecast by Type (2024-2029) & (K MT)

Table 77. Global Anti-virus Hand Sanitizer Revenue Forecast by Type (2024-2029) & (\$ Millions)

Table 78. Global Anti-virus Hand Sanitizer Sales Forecast by Application (2024-2029) & (K MT)

Table 79. Global Anti-virus Hand Sanitizer Revenue Forecast by Application (2024-2029) & (\$ Millions)

Table 80. Procter & Gamble Basic Information, Anti-virus Hand Sanitizer Manufacturing Base, Sales Area and Its Competitors

Table 81. Procter & Gamble Anti-virus Hand Sanitizer Product Portfolios and Specifications

Table 82. Procter & Gamble Anti-virus Hand Sanitizer Sales (K MT), Revenue (\$ Million), Price (USD/MT) and Gross Margin (2018-2023)

Table 83. Procter & Gamble Main Business

Table 84. Procter & Gamble Latest Developments

Table 85. Unilever Basic Information, Anti-virus Hand Sanitizer Manufacturing Base, Sales Area and Its Competitors

Table 86. Unilever Anti-virus Hand Sanitizer Product Portfolios and Specifications

Table 87. Unilever Anti-virus Hand Sanitizer Sales (K MT), Revenue (\$ Million), Price (USD/MT) and Gross Margin (2018-2023)

Table 88. Unilever Main Business

Table 89. Unilever Latest Developments

Table 90. 3M Basic Information, Anti-virus Hand Sanitizer Manufacturing Base, Sales Area and Its Competitors

Table 91. 3M Anti-virus Hand Sanitizer Product Portfolios and Specifications

Table 92. 3M Anti-virus Hand Sanitizer Sales (K MT), Revenue (\$ Million), Price (USD/MT) and Gross Margin (2018-2023)

Table 93. 3M Main Business

Table 94. 3M Latest Developments

Table 95. Henkel Basic Information, Anti-virus Hand Sanitizer Manufacturing Base,

Sales Area and Its Competitors

Table 96. Henkel Anti-virus Hand Sanitizer Product Portfolios and Specifications

Table 97. Henkel Anti-virus Hand Sanitizer Sales (K MT), Revenue (\$ Million), Price



(USD/MT) and Gross Margin (2018-2023)

Table 98. Henkel Main Business

Table 99. Henkel Latest Developments

Table 100. Kao Corporation Basic Information, Anti-virus Hand Sanitizer Manufacturing

Base, Sales Area and Its Competitors

Table 101. Kao Corporation Anti-virus Hand Sanitizer Product Portfolios and Specifications

Table 102. Kao Corporation Anti-virus Hand Sanitizer Sales (K MT), Revenue (\$

Million), Price (USD/MT) and Gross Margin (2018-2023)

Table 103. Kao Corporation Main Business

Table 104. Kao Corporation Latest Developments

Table 105. Reckitt Benckiser Basic Information, Anti-virus Hand Sanitizer Manufacturing

Base, Sales Area and Its Competitors

Table 106. Reckitt Benckiser Anti-virus Hand Sanitizer Product Portfolios and Specifications

Table 107. Reckitt Benckiser Anti-virus Hand Sanitizer Sales (K MT), Revenue (\$

Million), Price (USD/MT) and Gross Margin (2018-2023)

Table 108. Reckitt Benckiser Main Business

Table 109. Reckitt Benckiser Latest Developments

Table 110. L'Occitane Basic Information, Anti-virus Hand Sanitizer Manufacturing

Base, Sales Area and Its Competitors

Table 111. L'Occitane Anti-virus Hand Sanitizer Product Portfolios and Specifications

Table 112. L'Occitane Anti-virus Hand Sanitizer Sales (K MT), Revenue (\$ Million),

Price (USD/MT) and Gross Margin (2018-2023)

Table 113. L'Occitane Main Business

Table 114. L'Occitane Latest Developments

Table 115. Medline Industries Basic Information, Anti-virus Hand Sanitizer

Manufacturing Base, Sales Area and Its Competitors

Table 116. Medline Industries Anti-virus Hand Sanitizer Product Portfolios and Specifications

Table 117. Medline Industries Anti-virus Hand Sanitizer Sales (K MT), Revenue (\$

Million), Price (USD/MT) and Gross Margin (2018-2023)

Table 118. Medline Industries Main Business

Table 119. Medline Industries Latest Developments

Table 120. Amway Basic Information, Anti-virus Hand Sanitizer Manufacturing Base,

Sales Area and Its Competitors

Table 121. Amway Anti-virus Hand Sanitizer Product Portfolios and Specifications

Table 122. Amway Anti-virus Hand Sanitizer Sales (K MT), Revenue (\$ Million), Price

(USD/MT) and Gross Margin (2018-2023)



Table 123. Amway Main Business

Table 124. Amway Latest Developments

Table 125. Lion Corporation Basic Information, Anti-virus Hand Sanitizer Manufacturing

Base, Sales Area and Its Competitors

Table 126. Lion Corporation Anti-virus Hand Sanitizer Product Portfolios and

Specifications

Table 127. Lion Corporation Anti-virus Hand Sanitizer Sales (K MT), Revenue (\$

Million), Price (USD/MT) and Gross Margin (2018-2023)

Table 128. Lion Corporation Main Business

Table 129. Lion Corporation Latest Developments

Table 130. Vi-Jon Basic Information, Anti-virus Hand Sanitizer Manufacturing Base,

Sales Area and Its Competitors

Table 131. Vi-Jon Anti-virus Hand Sanitizer Product Portfolios and Specifications

Table 132. Vi-Jon Anti-virus Hand Sanitizer Sales (K MT), Revenue (\$ Million), Price

(USD/MT) and Gross Margin (2018-2023)

Table 133. Vi-Jon Main Business

Table 134. Vi-Jon Latest Developments

Table 135. GOJO Industries Basic Information, Anti-virus Hand Sanitizer Manufacturing

Base, Sales Area and Its Competitors

Table 136. GOJO Industries Anti-virus Hand Sanitizer Product Portfolios and

**Specifications** 

Table 137. GOJO Industries Anti-virus Hand Sanitizer Sales (K MT), Revenue (\$

Million), Price (USD/MT) and Gross Margin (2018-2023)

Table 138. GOJO Industries Main Business

Table 139. GOJO Industries Latest Developments

Table 140. Ecolab Basic Information, Anti-virus Hand Sanitizer Manufacturing Base,

Sales Area and Its Competitors

Table 141. Ecolab Anti-virus Hand Sanitizer Product Portfolios and Specifications

Table 142. Ecolab Anti-virus Hand Sanitizer Sales (K MT), Revenue (\$ Million), Price

(USD/MT) and Gross Margin (2018-2023)

Table 143. Ecolab Main Business

Table 144. Ecolab Latest Developments

Table 145. Longrich Basic Information, Anti-virus Hand Sanitizer Manufacturing Base,

Sales Area and Its Competitors

Table 146. Longrich Anti-virus Hand Sanitizer Product Portfolios and Specifications

Table 147. Longrich Anti-virus Hand Sanitizer Sales (K MT), Revenue (\$ Million), Price

(USD/MT) and Gross Margin (2018-2023)

Table 148. Longrich Main Business

Table 149. Longrich Latest Developments



Table 150. Kami Basic Information, Anti-virus Hand Sanitizer Manufacturing Base, Sales Area and Its Competitors

Table 151. Kami Anti-virus Hand Sanitizer Product Portfolios and Specifications

Table 152. Kami Anti-virus Hand Sanitizer Sales (K MT), Revenue (\$ Million), Price

(USD/MT) and Gross Margin (2018-2023)

Table 153. Kami Main Business

Table 154. Kami Latest Developments

Table 155. Lvsan Chemistry Basic Information, Anti-virus Hand Sanitizer Manufacturing

Base, Sales Area and Its Competitors

Table 156. Lvsan Chemistry Anti-virus Hand Sanitizer Product Portfolios and Specifications

Table 157. Lvsan Chemistry Anti-virus Hand Sanitizer Sales (K MT), Revenue (\$

Million), Price (USD/MT) and Gross Margin (2018-2023)

Table 158. Lvsan Chemistry Main Business

Table 159. Lvsan Chemistry Latest Developments

Table 160. Bluemoon Basic Information, Anti-virus Hand Sanitizer Manufacturing Base,

Sales Area and Its Competitors

Table 161. Bluemoon Anti-virus Hand Sanitizer Product Portfolios and Specifications

Table 162. Bluemoon Anti-virus Hand Sanitizer Sales (K MT), Revenue (\$ Million), Price

(USD/MT) and Gross Margin (2018-2023)

Table 163. Bluemoon Main Business

Table 164. Bluemoon Latest Developments

Table 165. Shanghai Jahwa Basic Information, Anti-virus Hand Sanitizer Manufacturing

Base, Sales Area and Its Competitors

Table 166. Shanghai Jahwa Anti-virus Hand Sanitizer Product Portfolios and

**Specifications** 

Table 167. Shanghai Jahwa Anti-virus Hand Sanitizer Sales (K MT), Revenue (\$

Million), Price (USD/MT) and Gross Margin (2018-2023)

Table 168. Shanghai Jahwa Main Business

Table 169. Shanghai Jahwa Latest Developments

Table 170. Walch Basic Information, Anti-virus Hand Sanitizer Manufacturing Base,

Sales Area and Its Competitors

Table 171. Walch Anti-virus Hand Sanitizer Product Portfolios and Specifications

Table 172. Walch Anti-virus Hand Sanitizer Sales (K MT), Revenue (\$ Million), Price

(USD/MT) and Gross Margin (2018-2023)

Table 173. Walch Main Business

Table 174. Walch Latest Developments

Table 175. Likang Basic Information, Anti-virus Hand Sanitizer Manufacturing Base,

Sales Area and Its Competitors



Table 176. Likang Anti-virus Hand Sanitizer Product Portfolios and Specifications

Table 177. Likang Anti-virus Hand Sanitizer Sales (K MT), Revenue (\$ Million), Price

(USD/MT) and Gross Margin (2018-2023)

Table 178. Likang Main Business

Table 179. Likang Latest Developments



# **List Of Figures**

### **LIST OF FIGURES**

- Figure 1. Picture of Anti-virus Hand Sanitizer
- Figure 2. Anti-virus Hand Sanitizer Report Years Considered
- Figure 3. Research Objectives
- Figure 4. Research Methodology
- Figure 5. Research Process and Data Source
- Figure 6. Global Anti-virus Hand Sanitizer Sales Growth Rate 2018-2029 (K MT)
- Figure 7. Global Anti-virus Hand Sanitizer Revenue Growth Rate 2018-2029 (\$ Millions)
- Figure 8. Anti-virus Hand Sanitizer Sales by Region (2018, 2022 & 2029) & (\$ Millions)
- Figure 9. Product Picture of Foam
- Figure 10. Product Picture of Soap
- Figure 11. Product Picture of Gel
- Figure 12. Product Picture of Other (Spray etc.)
- Figure 13. Global Anti-virus Hand Sanitizer Sales Market Share by Type in 2022
- Figure 14. Global Anti-virus Hand Sanitizer Revenue Market Share by Type (2018-2023)
- Figure 15. Anti-virus Hand Sanitizer Consumed in Industrial
- Figure 16. Global Anti-virus Hand Sanitizer Market: Industrial (2018-2023) & (K MT)
- Figure 17. Anti-virus Hand Sanitizer Consumed in Education
- Figure 18. Global Anti-virus Hand Sanitizer Market: Education (2018-2023) & (K MT)
- Figure 19. Anti-virus Hand Sanitizer Consumed in Office Buildings
- Figure 20. Global Anti-virus Hand Sanitizer Market: Office Buildings (2018-2023) & (K MT)
- Figure 21. Anti-virus Hand Sanitizer Consumed in Health Care
- Figure 22. Global Anti-virus Hand Sanitizer Market: Health Care (2018-2023) & (K MT)
- Figure 23. Anti-virus Hand Sanitizer Consumed in Food Handling
- Figure 24. Global Anti-virus Hand Sanitizer Market: Food Handling (2018-2023) & (K MT)
- Figure 25. Anti-virus Hand Sanitizer Consumed in Hotel
- Figure 26. Global Anti-virus Hand Sanitizer Market: Hotel (2018-2023) & (K MT)
- Figure 27. Anti-virus Hand Sanitizer Consumed in Other
- Figure 28. Global Anti-virus Hand Sanitizer Market: Other (2018-2023) & (K MT)
- Figure 29. Global Anti-virus Hand Sanitizer Sales Market Share by Application (2022)
- Figure 30. Global Anti-virus Hand Sanitizer Revenue Market Share by Application in 2022
- Figure 31. Anti-virus Hand Sanitizer Sales Market by Company in 2022 (K MT)



- Figure 32. Global Anti-virus Hand Sanitizer Sales Market Share by Company in 2022
- Figure 33. Anti-virus Hand Sanitizer Revenue Market by Company in 2022 (\$ Million)
- Figure 34. Global Anti-virus Hand Sanitizer Revenue Market Share by Company in 2022
- Figure 35. Global Anti-virus Hand Sanitizer Sales Market Share by Geographic Region (2018-2023)
- Figure 36. Global Anti-virus Hand Sanitizer Revenue Market Share by Geographic Region in 2022
- Figure 37. Americas Anti-virus Hand Sanitizer Sales 2018-2023 (K MT)
- Figure 38. Americas Anti-virus Hand Sanitizer Revenue 2018-2023 (\$ Millions)
- Figure 39. APAC Anti-virus Hand Sanitizer Sales 2018-2023 (K MT)
- Figure 40. APAC Anti-virus Hand Sanitizer Revenue 2018-2023 (\$ Millions)
- Figure 41. Europe Anti-virus Hand Sanitizer Sales 2018-2023 (K MT)
- Figure 42. Europe Anti-virus Hand Sanitizer Revenue 2018-2023 (\$ Millions)
- Figure 43. Middle East & Africa Anti-virus Hand Sanitizer Sales 2018-2023 (K MT)
- Figure 44. Middle East & Africa Anti-virus Hand Sanitizer Revenue 2018-2023 (\$ Millions)
- Figure 45. Americas Anti-virus Hand Sanitizer Sales Market Share by Country in 2022
- Figure 46. Americas Anti-virus Hand Sanitizer Revenue Market Share by Country in 2022
- Figure 47. Americas Anti-virus Hand Sanitizer Sales Market Share by Type (2018-2023)
- Figure 48. Americas Anti-virus Hand Sanitizer Sales Market Share by Application (2018-2023)
- Figure 49. United States Anti-virus Hand Sanitizer Revenue Growth 2018-2023 (\$ Millions)
- Figure 50. Canada Anti-virus Hand Sanitizer Revenue Growth 2018-2023 (\$ Millions)
- Figure 51. Mexico Anti-virus Hand Sanitizer Revenue Growth 2018-2023 (\$ Millions)
- Figure 52. Brazil Anti-virus Hand Sanitizer Revenue Growth 2018-2023 (\$ Millions)
- Figure 53. APAC Anti-virus Hand Sanitizer Sales Market Share by Region in 2022
- Figure 54. APAC Anti-virus Hand Sanitizer Revenue Market Share by Regions in 2022
- Figure 55. APAC Anti-virus Hand Sanitizer Sales Market Share by Type (2018-2023)
- Figure 56. APAC Anti-virus Hand Sanitizer Sales Market Share by Application (2018-2023)
- Figure 57. China Anti-virus Hand Sanitizer Revenue Growth 2018-2023 (\$ Millions)
- Figure 58. Japan Anti-virus Hand Sanitizer Revenue Growth 2018-2023 (\$ Millions)
- Figure 59. South Korea Anti-virus Hand Sanitizer Revenue Growth 2018-2023 (\$ Millions)
- Figure 60. Southeast Asia Anti-virus Hand Sanitizer Revenue Growth 2018-2023 (\$ Millions)
- Figure 61. India Anti-virus Hand Sanitizer Revenue Growth 2018-2023 (\$ Millions)



- Figure 62. Australia Anti-virus Hand Sanitizer Revenue Growth 2018-2023 (\$ Millions)
- Figure 63. China Taiwan Anti-virus Hand Sanitizer Revenue Growth 2018-2023 (\$ Millions)
- Figure 64. Europe Anti-virus Hand Sanitizer Sales Market Share by Country in 2022
- Figure 65. Europe Anti-virus Hand Sanitizer Revenue Market Share by Country in 2022
- Figure 66. Europe Anti-virus Hand Sanitizer Sales Market Share by Type (2018-2023)
- Figure 67. Europe Anti-virus Hand Sanitizer Sales Market Share by Application (2018-2023)
- Figure 68. Germany Anti-virus Hand Sanitizer Revenue Growth 2018-2023 (\$ Millions)
- Figure 69. France Anti-virus Hand Sanitizer Revenue Growth 2018-2023 (\$ Millions)
- Figure 70. UK Anti-virus Hand Sanitizer Revenue Growth 2018-2023 (\$ Millions)
- Figure 71. Italy Anti-virus Hand Sanitizer Revenue Growth 2018-2023 (\$ Millions)
- Figure 72. Russia Anti-virus Hand Sanitizer Revenue Growth 2018-2023 (\$ Millions)
- Figure 73. Middle East & Africa Anti-virus Hand Sanitizer Sales Market Share by Country in 2022
- Figure 74. Middle East & Africa Anti-virus Hand Sanitizer Revenue Market Share by Country in 2022
- Figure 75. Middle East & Africa Anti-virus Hand Sanitizer Sales Market Share by Type (2018-2023)
- Figure 76. Middle East & Africa Anti-virus Hand Sanitizer Sales Market Share by Application (2018-2023)
- Figure 77. Egypt Anti-virus Hand Sanitizer Revenue Growth 2018-2023 (\$ Millions)
- Figure 78. South Africa Anti-virus Hand Sanitizer Revenue Growth 2018-2023 (\$ Millions)
- Figure 79. Israel Anti-virus Hand Sanitizer Revenue Growth 2018-2023 (\$ Millions)
- Figure 80. Turkey Anti-virus Hand Sanitizer Revenue Growth 2018-2023 (\$ Millions)
- Figure 81. GCC Country Anti-virus Hand Sanitizer Revenue Growth 2018-2023 (\$ Millions)
- Figure 82. Manufacturing Cost Structure Analysis of Anti-virus Hand Sanitizer in 2022
- Figure 83. Manufacturing Process Analysis of Anti-virus Hand Sanitizer
- Figure 84. Industry Chain Structure of Anti-virus Hand Sanitizer
- Figure 85. Channels of Distribution
- Figure 86. Global Anti-virus Hand Sanitizer Sales Market Forecast by Region (2024-2029)
- Figure 87. Global Anti-virus Hand Sanitizer Revenue Market Share Forecast by Region (2024-2029)
- Figure 88. Global Anti-virus Hand Sanitizer Sales Market Share Forecast by Type (2024-2029)
- Figure 89. Global Anti-virus Hand Sanitizer Revenue Market Share Forecast by Type



(2024-2029)

Figure 90. Global Anti-virus Hand Sanitizer Sales Market Share Forecast by Application (2024-2029)

Figure 91. Global Anti-virus Hand Sanitizer Revenue Market Share Forecast by Application (2024-2029)



# I would like to order

Product name: Global Anti-virus Hand Sanitizer Market Growth 2023-2029

Product link: <a href="https://marketpublishers.com/r/G19E3DC66A3AEN.html">https://marketpublishers.com/r/G19E3DC66A3AEN.html</a>

Price: US\$ 3,660.00 (Single User License / Electronic Delivery)

If you want to order Corporate License or Hard Copy, please, contact our Customer

Service:

info@marketpublishers.com

# **Payment**

To pay by Credit Card (Visa, MasterCard, American Express, PayPal), please, click button on product page <a href="https://marketpublishers.com/r/G19E3DC66A3AEN.html">https://marketpublishers.com/r/G19E3DC66A3AEN.html</a>

To pay by Wire Transfer, please, fill in your contact details in the form below:

First name:		
Last name:		
Email:		
Company:		
Address:		
City:		
Zip code:		
Country:		
Tel:		
Fax:		
Your message:		
	**All fields are required	
	Custumer signature	

Please, note that by ordering from marketpublishers.com you are agreeing to our Terms & Conditions at <a href="https://marketpublishers.com/docs/terms.html">https://marketpublishers.com/docs/terms.html</a>

To place an order via fax simply print this form, fill in the information below and fax the completed form to +44 20 7900 3970