

Global Anti-Slip Tapes Market Growth 2024-2030

https://marketpublishers.com/r/GD64F279B3E7EN.html

Date: June 2024

Pages: 113

Price: US\$ 3,660.00 (Single User License)

ID: GD64F279B3E7EN

Abstracts

The report requires updating with new data and is sent in 48 hours after order is placed.

According to our LPI (LP Information) latest study, the global Anti-Slip Tapes market size was valued at US\$ million in 2023. With growing demand in downstream market, the Anti-Slip Tapes is forecast to a readjusted size of US\$ million by 2030 with a CAGR of % during review period.

The research report highlights the growth potential of the global Anti-Slip Tapes market. Anti-Slip Tapes are expected to show stable growth in the future market. However, product differentiation, reducing costs, and supply chain optimization remain crucial for the widespread adoption of Anti-Slip Tapes. Market players need to invest in research and development, forge strategic partnerships, and align their offerings with evolving consumer preferences to capitalize on the immense opportunities presented by the Anti-Slip Tapes market.

Effectively increase the friction of any surface with self-adhesive grip tape. Grip tapes can be cut to size and be attached to wheelchair arms, walking frames, pens and cutlery for added stability and comfort.

Key Features:

The report on Anti-Slip Tapes market reflects various aspects and provide valuable insights into the industry.

Market Size and Growth: The research report provide an overview of the current size and growth of the Anti-Slip Tapes market. It may include historical data, market segmentation by Type (e.g., Width 1', Width 2'), and regional breakdowns.



Market Drivers and Challenges: The report can identify and analyse the factors driving the growth of the Anti-Slip Tapes market, such as government regulations, environmental concerns, technological advancements, and changing consumer preferences. It can also highlight the challenges faced by the industry, including infrastructure limitations, range anxiety, and high upfront costs.

Competitive Landscape: The research report provides analysis of the competitive landscape within the Anti-Slip Tapes market. It includes profiles of key players, their market share, strategies, and product offerings. The report can also highlight emerging players and their potential impact on the market.

Technological Developments: The research report can delve into the latest technological developments in the Anti-Slip Tapes industry. This include advancements in Anti-Slip Tapes technology, Anti-Slip Tapes new entrants, Anti-Slip Tapes new investment, and other innovations that are shaping the future of Anti-Slip Tapes.

Downstream Procumbent Preference: The report can shed light on customer procumbent behaviour and adoption trends in the Anti-Slip Tapes market. It includes factors influencing customer 'purchasing decisions, preferences for Anti-Slip Tapes product.

Government Policies and Incentives: The research report analyse the impact of government policies and incentives on the Anti-Slip Tapes market. This may include an assessment of regulatory frameworks, subsidies, tax incentives, and other measures aimed at promoting Anti-Slip Tapes market. The report also evaluates the effectiveness of these policies in driving market growth.

Environmental Impact and Sustainability: The research report assess the environmental impact and sustainability aspects of the Anti-Slip Tapes market.

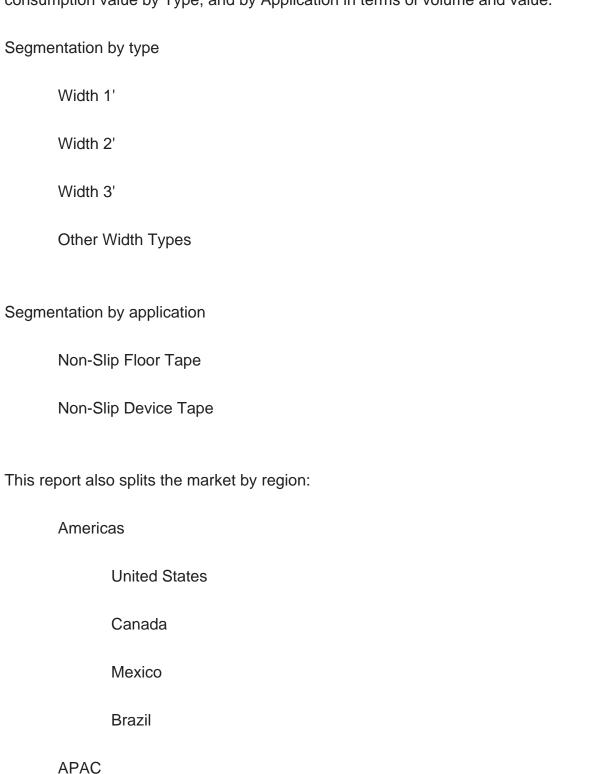
Market Forecasts and Future Outlook: Based on the analysis conducted, the research report provide market forecasts and outlook for the Anti-Slip Tapes industry. This includes projections of market size, growth rates, regional trends, and predictions on technological advancements and policy developments.

Recommendations and Opportunities: The report conclude with recommendations for industry stakeholders, policymakers, and investors. It highlights potential opportunities for market players to capitalize on emerging trends, overcome challenges, and contribute to the growth and development of the Anti-Slip Tapes market.

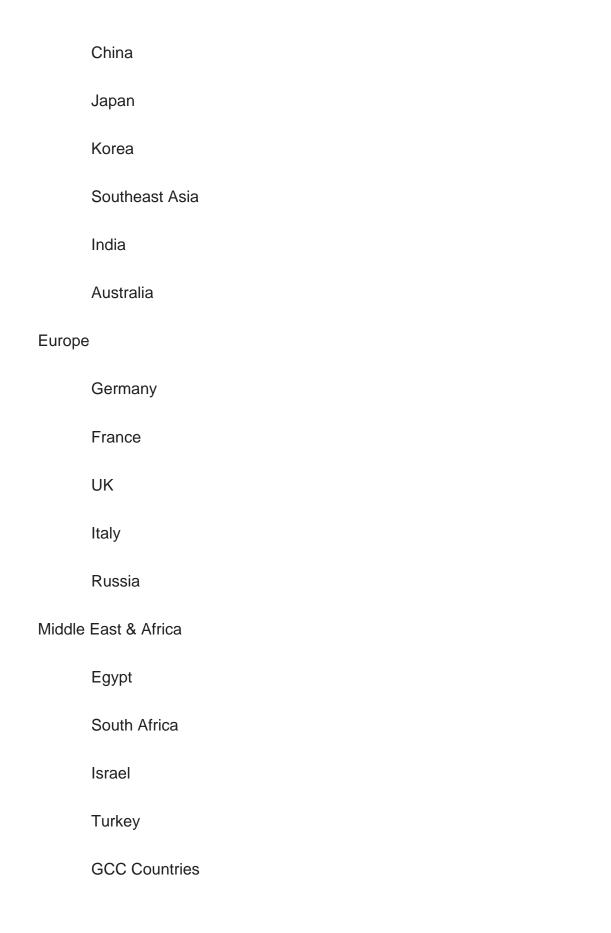


Market Segmentation:

Anti-Slip Tapes market is split by Type and by Application. For the period 2019-2030, the growth among segments provides accurate calculations and forecasts for consumption value by Type, and by Application in terms of volume and value.

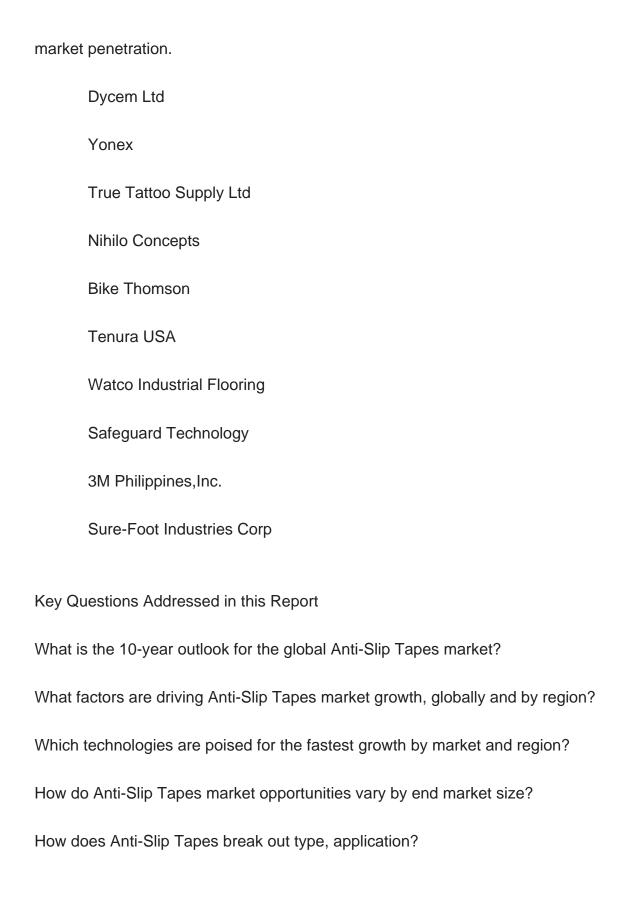






The below companies that are profiled have been selected based on inputs gathered from primary experts and analyzing the company's coverage, product portfolio, its







Contents

1 SCOPE OF THE REPORT

- 1.1 Market Introduction
- 1.2 Years Considered
- 1.3 Research Objectives
- 1.4 Market Research Methodology
- 1.5 Research Process and Data Source
- 1.6 Economic Indicators
- 1.7 Currency Considered
- 1.8 Market Estimation Caveats

2 EXECUTIVE SUMMARY

- 2.1 World Market Overview
 - 2.1.1 Global Anti-Slip Tapes Annual Sales 2019-2030
- 2.1.2 World Current & Future Analysis for Anti-Slip Tapes by Geographic Region, 2019, 2023 & 2030
- 2.1.3 World Current & Future Analysis for Anti-Slip Tapes by Country/Region, 2019, 2023 & 2030
- 2.2 Anti-Slip Tapes Segment by Type
 - 2.2.1 Width 1'
 - 2.2.2 Width 2'
 - 2.2.3 Width 3'
 - 2.2.4 Other Width Types
- 2.3 Anti-Slip Tapes Sales by Type
 - 2.3.1 Global Anti-Slip Tapes Sales Market Share by Type (2019-2024)
 - 2.3.2 Global Anti-Slip Tapes Revenue and Market Share by Type (2019-2024)
 - 2.3.3 Global Anti-Slip Tapes Sale Price by Type (2019-2024)
- 2.4 Anti-Slip Tapes Segment by Application
 - 2.4.1 Non-Slip Floor Tape
 - 2.4.2 Non-Slip Device Tape
- 2.5 Anti-Slip Tapes Sales by Application
- 2.5.1 Global Anti-Slip Tapes Sale Market Share by Application (2019-2024)
- 2.5.2 Global Anti-Slip Tapes Revenue and Market Share by Application (2019-2024)
- 2.5.3 Global Anti-Slip Tapes Sale Price by Application (2019-2024)

3 GLOBAL ANTI-SLIP TAPES BY COMPANY



- 3.1 Global Anti-Slip Tapes Breakdown Data by Company
 - 3.1.1 Global Anti-Slip Tapes Annual Sales by Company (2019-2024)
 - 3.1.2 Global Anti-Slip Tapes Sales Market Share by Company (2019-2024)
- 3.2 Global Anti-Slip Tapes Annual Revenue by Company (2019-2024)
 - 3.2.1 Global Anti-Slip Tapes Revenue by Company (2019-2024)
 - 3.2.2 Global Anti-Slip Tapes Revenue Market Share by Company (2019-2024)
- 3.3 Global Anti-Slip Tapes Sale Price by Company
- 3.4 Key Manufacturers Anti-Slip Tapes Producing Area Distribution, Sales Area, Product Type
 - 3.4.1 Key Manufacturers Anti-Slip Tapes Product Location Distribution
 - 3.4.2 Players Anti-Slip Tapes Products Offered
- 3.5 Market Concentration Rate Analysis
 - 3.5.1 Competition Landscape Analysis
 - 3.5.2 Concentration Ratio (CR3, CR5 and CR10) & (2019-2024)
- 3.6 New Products and Potential Entrants
- 3.7 Mergers & Acquisitions, Expansion

4 WORLD HISTORIC REVIEW FOR ANTI-SLIP TAPES BY GEOGRAPHIC REGION

- 4.1 World Historic Anti-Slip Tapes Market Size by Geographic Region (2019-2024)
 - 4.1.1 Global Anti-Slip Tapes Annual Sales by Geographic Region (2019-2024)
 - 4.1.2 Global Anti-Slip Tapes Annual Revenue by Geographic Region (2019-2024)
- 4.2 World Historic Anti-Slip Tapes Market Size by Country/Region (2019-2024)
 - 4.2.1 Global Anti-Slip Tapes Annual Sales by Country/Region (2019-2024)
 - 4.2.2 Global Anti-Slip Tapes Annual Revenue by Country/Region (2019-2024)
- 4.3 Americas Anti-Slip Tapes Sales Growth
- 4.4 APAC Anti-Slip Tapes Sales Growth
- 4.5 Europe Anti-Slip Tapes Sales Growth
- 4.6 Middle East & Africa Anti-Slip Tapes Sales Growth

5 AMERICAS

- 5.1 Americas Anti-Slip Tapes Sales by Country
 - 5.1.1 Americas Anti-Slip Tapes Sales by Country (2019-2024)
 - 5.1.2 Americas Anti-Slip Tapes Revenue by Country (2019-2024)
- 5.2 Americas Anti-Slip Tapes Sales by Type
- 5.3 Americas Anti-Slip Tapes Sales by Application
- 5.4 United States



- 5.5 Canada
- 5.6 Mexico
- 5.7 Brazil

6 APAC

- 6.1 APAC Anti-Slip Tapes Sales by Region
 - 6.1.1 APAC Anti-Slip Tapes Sales by Region (2019-2024)
 - 6.1.2 APAC Anti-Slip Tapes Revenue by Region (2019-2024)
- 6.2 APAC Anti-Slip Tapes Sales by Type
- 6.3 APAC Anti-Slip Tapes Sales by Application
- 6.4 China
- 6.5 Japan
- 6.6 South Korea
- 6.7 Southeast Asia
- 6.8 India
- 6.9 Australia
- 6.10 China Taiwan

7 EUROPE

- 7.1 Europe Anti-Slip Tapes by Country
 - 7.1.1 Europe Anti-Slip Tapes Sales by Country (2019-2024)
 - 7.1.2 Europe Anti-Slip Tapes Revenue by Country (2019-2024)
- 7.2 Europe Anti-Slip Tapes Sales by Type
- 7.3 Europe Anti-Slip Tapes Sales by Application
- 7.4 Germany
- 7.5 France
- 7.6 UK
- 7.7 Italy
- 7.8 Russia

8 MIDDLE EAST & AFRICA

- 8.1 Middle East & Africa Anti-Slip Tapes by Country
 - 8.1.1 Middle East & Africa Anti-Slip Tapes Sales by Country (2019-2024)
 - 8.1.2 Middle East & Africa Anti-Slip Tapes Revenue by Country (2019-2024)
- 8.2 Middle East & Africa Anti-Slip Tapes Sales by Type
- 8.3 Middle East & Africa Anti-Slip Tapes Sales by Application



- 8.4 Egypt
- 8.5 South Africa
- 8.6 Israel
- 8.7 Turkey
- 8.8 GCC Countries

9 MARKET DRIVERS, CHALLENGES AND TRENDS

- 9.1 Market Drivers & Growth Opportunities
- 9.2 Market Challenges & Risks
- 9.3 Industry Trends

10 MANUFACTURING COST STRUCTURE ANALYSIS

- 10.1 Raw Material and Suppliers
- 10.2 Manufacturing Cost Structure Analysis of Anti-Slip Tapes
- 10.3 Manufacturing Process Analysis of Anti-Slip Tapes
- 10.4 Industry Chain Structure of Anti-Slip Tapes

11 MARKETING, DISTRIBUTORS AND CUSTOMER

- 11.1 Sales Channel
 - 11.1.1 Direct Channels
- 11.1.2 Indirect Channels
- 11.2 Anti-Slip Tapes Distributors
- 11.3 Anti-Slip Tapes Customer

12 WORLD FORECAST REVIEW FOR ANTI-SLIP TAPES BY GEOGRAPHIC REGION

- 12.1 Global Anti-Slip Tapes Market Size Forecast by Region
 - 12.1.1 Global Anti-Slip Tapes Forecast by Region (2025-2030)
- 12.1.2 Global Anti-Slip Tapes Annual Revenue Forecast by Region (2025-2030)
- 12.2 Americas Forecast by Country
- 12.3 APAC Forecast by Region
- 12.4 Europe Forecast by Country
- 12.5 Middle East & Africa Forecast by Country
- 12.6 Global Anti-Slip Tapes Forecast by Type
- 12.7 Global Anti-Slip Tapes Forecast by Application



13 KEY PLAYERS ANALYSIS

1	3.	1	D١	/cem	Ltd
---	----	---	----	------	-----

- 13.1.1 Dycem Ltd Company Information
- 13.1.2 Dycem Ltd Anti-Slip Tapes Product Portfolios and Specifications
- 13.1.3 Dycem Ltd Anti-Slip Tapes Sales, Revenue, Price and Gross Margin (2019-2024)
 - 13.1.4 Dycem Ltd Main Business Overview
 - 13.1.5 Dycem Ltd Latest Developments

13.2 Yonex

- 13.2.1 Yonex Company Information
- 13.2.2 Yonex Anti-Slip Tapes Product Portfolios and Specifications
- 13.2.3 Yonex Anti-Slip Tapes Sales, Revenue, Price and Gross Margin (2019-2024)
- 13.2.4 Yonex Main Business Overview
- 13.2.5 Yonex Latest Developments
- 13.3 True Tattoo Supply Ltd
 - 13.3.1 True Tattoo Supply Ltd Company Information
 - 13.3.2 True Tattoo Supply Ltd Anti-Slip Tapes Product Portfolios and Specifications
- 13.3.3 True Tattoo Supply Ltd Anti-Slip Tapes Sales, Revenue, Price and Gross Margin (2019-2024)
 - 13.3.4 True Tattoo Supply Ltd Main Business Overview
 - 13.3.5 True Tattoo Supply Ltd Latest Developments

13.4 Nihilo Concepts

- 13.4.1 Nihilo Concepts Company Information
- 13.4.2 Nihilo Concepts Anti-Slip Tapes Product Portfolios and Specifications
- 13.4.3 Nihilo Concepts Anti-Slip Tapes Sales, Revenue, Price and Gross Margin (2019-2024)
 - 13.4.4 Nihilo Concepts Main Business Overview
 - 13.4.5 Nihilo Concepts Latest Developments

13.5 Bike Thomson

- 13.5.1 Bike Thomson Company Information
- 13.5.2 Bike Thomson Anti-Slip Tapes Product Portfolios and Specifications
- 13.5.3 Bike Thomson Anti-Slip Tapes Sales, Revenue, Price and Gross Margin (2019-2024)
 - 13.5.4 Bike Thomson Main Business Overview
 - 13.5.5 Bike Thomson Latest Developments
- 13.6 Tenura USA
 - 13.6.1 Tenura USA Company Information



- 13.6.2 Tenura USA Anti-Slip Tapes Product Portfolios and Specifications
- 13.6.3 Tenura USA Anti-Slip Tapes Sales, Revenue, Price and Gross Margin (2019-2024)
 - 13.6.4 Tenura USA Main Business Overview
 - 13.6.5 Tenura USA Latest Developments
- 13.7 Watco Industrial Flooring
 - 13.7.1 Watco Industrial Flooring Company Information
- 13.7.2 Watco Industrial Flooring Anti-Slip Tapes Product Portfolios and Specifications
- 13.7.3 Watco Industrial Flooring Anti-Slip Tapes Sales, Revenue, Price and Gross Margin (2019-2024)
 - 13.7.4 Watco Industrial Flooring Main Business Overview
 - 13.7.5 Watco Industrial Flooring Latest Developments
- 13.8 Safeguard Technology
 - 13.8.1 Safeguard Technology Company Information
 - 13.8.2 Safeguard Technology Anti-Slip Tapes Product Portfolios and Specifications
- 13.8.3 Safeguard Technology Anti-Slip Tapes Sales, Revenue, Price and Gross Margin (2019-2024)
 - 13.8.4 Safeguard Technology Main Business Overview
 - 13.8.5 Safeguard Technology Latest Developments
- 13.9 3M Philippines, Inc.
 - 13.9.1 3M Philippines, Inc. Company Information
 - 13.9.2 3M Philippines, Inc. Anti-Slip Tapes Product Portfolios and Specifications
- 13.9.3 3M Philippines, Inc. Anti-Slip Tapes Sales, Revenue, Price and Gross Margin (2019-2024)
 - 13.9.4 3M Philippines, Inc. Main Business Overview
 - 13.9.5 3M Philippines, Inc. Latest Developments
- 13.10 Sure-Foot Industries Corp
 - 13.10.1 Sure-Foot Industries Corp Company Information
- 13.10.2 Sure-Foot Industries Corp Anti-Slip Tapes Product Portfolios and Specifications
- 13.10.3 Sure-Foot Industries Corp Anti-Slip Tapes Sales, Revenue, Price and Gross Margin (2019-2024)
 - 13.10.4 Sure-Foot Industries Corp Main Business Overview
 - 13.10.5 Sure-Foot Industries Corp Latest Developments

14 RESEARCH FINDINGS AND CONCLUSION



List Of Tables

LIST OF TABLES

- Table 1. Anti-Slip Tapes Annual Sales CAGR by Geographic Region (2019, 2023 &
- 2030) & (\$ millions)
- Table 2. Anti-Slip Tapes Annual Sales CAGR by Country/Region (2019, 2023 & 2030) & (\$ millions)
- Table 3. Major Players of Width 1"
- Table 4. Major Players of Width 2"
- Table 5. Major Players of Width 3"
- Table 6. Major Players of Other Width Types
- Table 7. Global Anti-Slip Tapes Sales by Type (2019-2024) & (K Units)
- Table 8. Global Anti-Slip Tapes Sales Market Share by Type (2019-2024)
- Table 9. Global Anti-Slip Tapes Revenue by Type (2019-2024) & (\$ million)
- Table 10. Global Anti-Slip Tapes Revenue Market Share by Type (2019-2024)
- Table 11. Global Anti-Slip Tapes Sale Price by Type (2019-2024) & (US\$/Unit)
- Table 12. Global Anti-Slip Tapes Sales by Application (2019-2024) & (K Units)
- Table 13. Global Anti-Slip Tapes Sales Market Share by Application (2019-2024)
- Table 14. Global Anti-Slip Tapes Revenue by Application (2019-2024)
- Table 15. Global Anti-Slip Tapes Revenue Market Share by Application (2019-2024)
- Table 16. Global Anti-Slip Tapes Sale Price by Application (2019-2024) & (US\$/Unit)
- Table 17. Global Anti-Slip Tapes Sales by Company (2019-2024) & (K Units)
- Table 18. Global Anti-Slip Tapes Sales Market Share by Company (2019-2024)
- Table 19. Global Anti-Slip Tapes Revenue by Company (2019-2024) (\$ Millions)
- Table 20. Global Anti-Slip Tapes Revenue Market Share by Company (2019-2024)
- Table 21. Global Anti-Slip Tapes Sale Price by Company (2019-2024) & (US\$/Unit)
- Table 22. Key Manufacturers Anti-Slip Tapes Producing Area Distribution and Sales Area
- Table 23. Players Anti-Slip Tapes Products Offered
- Table 24. Anti-Slip Tapes Concentration Ratio (CR3, CR5 and CR10) & (2019-2024)
- Table 25. New Products and Potential Entrants
- Table 26. Mergers & Acquisitions, Expansion
- Table 27. Global Anti-Slip Tapes Sales by Geographic Region (2019-2024) & (K Units)
- Table 28. Global Anti-Slip Tapes Sales Market Share Geographic Region (2019-2024)
- Table 29. Global Anti-Slip Tapes Revenue by Geographic Region (2019-2024) & (\$ millions)
- Table 30. Global Anti-Slip Tapes Revenue Market Share by Geographic Region (2019-2024)



- Table 31. Global Anti-Slip Tapes Sales by Country/Region (2019-2024) & (K Units)
- Table 32. Global Anti-Slip Tapes Sales Market Share by Country/Region (2019-2024)
- Table 33. Global Anti-Slip Tapes Revenue by Country/Region (2019-2024) & (\$ millions)
- Table 34. Global Anti-Slip Tapes Revenue Market Share by Country/Region (2019-2024)
- Table 35. Americas Anti-Slip Tapes Sales by Country (2019-2024) & (K Units)
- Table 36. Americas Anti-Slip Tapes Sales Market Share by Country (2019-2024)
- Table 37. Americas Anti-Slip Tapes Revenue by Country (2019-2024) & (\$ Millions)
- Table 38. Americas Anti-Slip Tapes Revenue Market Share by Country (2019-2024)
- Table 39. Americas Anti-Slip Tapes Sales by Type (2019-2024) & (K Units)
- Table 40. Americas Anti-Slip Tapes Sales by Application (2019-2024) & (K Units)
- Table 41. APAC Anti-Slip Tapes Sales by Region (2019-2024) & (K Units)
- Table 42. APAC Anti-Slip Tapes Sales Market Share by Region (2019-2024)
- Table 43. APAC Anti-Slip Tapes Revenue by Region (2019-2024) & (\$ Millions)
- Table 44. APAC Anti-Slip Tapes Revenue Market Share by Region (2019-2024)
- Table 45. APAC Anti-Slip Tapes Sales by Type (2019-2024) & (K Units)
- Table 46. APAC Anti-Slip Tapes Sales by Application (2019-2024) & (K Units)
- Table 47. Europe Anti-Slip Tapes Sales by Country (2019-2024) & (K Units)
- Table 48. Europe Anti-Slip Tapes Sales Market Share by Country (2019-2024)
- Table 49. Europe Anti-Slip Tapes Revenue by Country (2019-2024) & (\$ Millions)
- Table 50. Europe Anti-Slip Tapes Revenue Market Share by Country (2019-2024)
- Table 51. Europe Anti-Slip Tapes Sales by Type (2019-2024) & (K Units)
- Table 52. Europe Anti-Slip Tapes Sales by Application (2019-2024) & (K Units)
- Table 53. Middle East & Africa Anti-Slip Tapes Sales by Country (2019-2024) & (K Units)
- Table 54. Middle East & Africa Anti-Slip Tapes Sales Market Share by Country (2019-2024)
- Table 55. Middle East & Africa Anti-Slip Tapes Revenue by Country (2019-2024) & (\$ Millions)
- Table 56. Middle East & Africa Anti-Slip Tapes Revenue Market Share by Country (2019-2024)
- Table 57. Middle East & Africa Anti-Slip Tapes Sales by Type (2019-2024) & (K Units)
- Table 58. Middle East & Africa Anti-Slip Tapes Sales by Application (2019-2024) & (K Units)
- Table 59. Key Market Drivers & Growth Opportunities of Anti-Slip Tapes
- Table 60. Key Market Challenges & Risks of Anti-Slip Tapes
- Table 61. Key Industry Trends of Anti-Slip Tapes
- Table 62. Anti-Slip Tapes Raw Material



- Table 63. Key Suppliers of Raw Materials
- Table 64. Anti-Slip Tapes Distributors List
- Table 65. Anti-Slip Tapes Customer List
- Table 66. Global Anti-Slip Tapes Sales Forecast by Region (2025-2030) & (K Units)
- Table 67. Global Anti-Slip Tapes Revenue Forecast by Region (2025-2030) & (\$ millions)
- Table 68. Americas Anti-Slip Tapes Sales Forecast by Country (2025-2030) & (K Units)
- Table 69. Americas Anti-Slip Tapes Revenue Forecast by Country (2025-2030) & (\$ millions)
- Table 70. APAC Anti-Slip Tapes Sales Forecast by Region (2025-2030) & (K Units)
- Table 71. APAC Anti-Slip Tapes Revenue Forecast by Region (2025-2030) & (\$ millions)
- Table 72. Europe Anti-Slip Tapes Sales Forecast by Country (2025-2030) & (K Units)
- Table 73. Europe Anti-Slip Tapes Revenue Forecast by Country (2025-2030) & (\$ millions)
- Table 74. Middle East & Africa Anti-Slip Tapes Sales Forecast by Country (2025-2030) & (K Units)
- Table 75. Middle East & Africa Anti-Slip Tapes Revenue Forecast by Country (2025-2030) & (\$ millions)
- Table 76. Global Anti-Slip Tapes Sales Forecast by Type (2025-2030) & (K Units)
- Table 77. Global Anti-Slip Tapes Revenue Forecast by Type (2025-2030) & (\$ Millions)
- Table 78. Global Anti-Slip Tapes Sales Forecast by Application (2025-2030) & (K Units)
- Table 79. Global Anti-Slip Tapes Revenue Forecast by Application (2025-2030) & (\$ Millions)
- Table 80. Dycem Ltd Basic Information, Anti-Slip Tapes Manufacturing Base, Sales Area and Its Competitors
- Table 81. Dycem Ltd Anti-Slip Tapes Product Portfolios and Specifications
- Table 82. Dycem Ltd Anti-Slip Tapes Sales (K Units), Revenue (\$ Million), Price (US\$/Unit) and Gross Margin (2019-2024)
- Table 83. Dycem Ltd Main Business
- Table 84. Dycem Ltd Latest Developments
- Table 85. Yonex Basic Information, Anti-Slip Tapes Manufacturing Base, Sales Area and Its Competitors
- Table 86. Yonex Anti-Slip Tapes Product Portfolios and Specifications
- Table 87. Yonex Anti-Slip Tapes Sales (K Units), Revenue (\$ Million), Price (US\$/Unit) and Gross Margin (2019-2024)
- Table 88. Yonex Main Business
- Table 89. Yonex Latest Developments
- Table 90. True Tattoo Supply Ltd Basic Information, Anti-Slip Tapes Manufacturing



Base, Sales Area and Its Competitors

Table 91. True Tattoo Supply Ltd Anti-Slip Tapes Product Portfolios and Specifications

Table 92. True Tattoo Supply Ltd Anti-Slip Tapes Sales (K Units), Revenue (\$ Million),

Price (US\$/Unit) and Gross Margin (2019-2024)

Table 93. True Tattoo Supply Ltd Main Business

Table 94. True Tattoo Supply Ltd Latest Developments

Table 95. Nihilo Concepts Basic Information, Anti-Slip Tapes Manufacturing Base,

Sales Area and Its Competitors

Table 96. Nihilo Concepts Anti-Slip Tapes Product Portfolios and Specifications

Table 97. Nihilo Concepts Anti-Slip Tapes Sales (K Units), Revenue (\$ Million), Price

(US\$/Unit) and Gross Margin (2019-2024)

Table 98. Nihilo Concepts Main Business

Table 99. Nihilo Concepts Latest Developments

Table 100. Bike Thomson Basic Information, Anti-Slip Tapes Manufacturing Base, Sales Area and Its Competitors

Table 101. Bike Thomson Anti-Slip Tapes Product Portfolios and Specifications

Table 102. Bike Thomson Anti-Slip Tapes Sales (K Units), Revenue (\$ Million), Price

(US\$/Unit) and Gross Margin (2019-2024)

Table 103. Bike Thomson Main Business

Table 104. Bike Thomson Latest Developments

Table 105. Tenura USA Basic Information, Anti-Slip Tapes Manufacturing Base, Sales Area and Its Competitors

Table 106. Tenura USA Anti-Slip Tapes Product Portfolios and Specifications

Table 107. Tenura USA Anti-Slip Tapes Sales (K Units), Revenue (\$ Million), Price

(US\$/Unit) and Gross Margin (2019-2024)

Table 108. Tenura USA Main Business

Table 109. Tenura USA Latest Developments

Table 110. Watco Industrial Flooring Basic Information, Anti-Slip Tapes Manufacturing

Base, Sales Area and Its Competitors

Table 111. Watco Industrial Flooring Anti-Slip Tapes Product Portfolios and

Specifications

Table 112. Watco Industrial Flooring Anti-Slip Tapes Sales (K Units), Revenue (\$

Million), Price (US\$/Unit) and Gross Margin (2019-2024)

Table 113. Watco Industrial Flooring Main Business

Table 114. Watco Industrial Flooring Latest Developments

Table 115. Safeguard Technology Basic Information, Anti-Slip Tapes Manufacturing

Base, Sales Area and Its Competitors

Table 116. Safeguard Technology Anti-Slip Tapes Product Portfolios and Specifications

Table 117. Safeguard Technology Anti-Slip Tapes Sales (K Units), Revenue (\$ Million),



Price (US\$/Unit) and Gross Margin (2019-2024)

Table 118. Safeguard Technology Main Business

Table 119. Safeguard Technology Latest Developments

Table 120. 3M Philippines, Inc. Basic Information, Anti-Slip Tapes Manufacturing Base,

Sales Area and Its Competitors

Table 121. 3M Philippines, Inc. Anti-Slip Tapes Product Portfolios and Specifications

Table 122. 3M Philippines, Inc. Anti-Slip Tapes Sales (K Units), Revenue (\$ Million),

Price (US\$/Unit) and Gross Margin (2019-2024)

Table 123. 3M Philippines, Inc. Main Business

Table 124. 3M Philippines, Inc. Latest Developments

Table 125. Sure-Foot Industries Corp Basic Information, Anti-Slip Tapes Manufacturing

Base, Sales Area and Its Competitors

Table 126. Sure-Foot Industries Corp Anti-Slip Tapes Product Portfolios and

Specifications

Table 127. Sure-Foot Industries Corp Anti-Slip Tapes Sales (K Units), Revenue (\$

Million), Price (US\$/Unit) and Gross Margin (2019-2024)

Table 128. Sure-Foot Industries Corp Main Business

Table 129. Sure-Foot Industries Corp Latest Developments



List Of Figures

LIST OF FIGURES

- Figure 1. Picture of Anti-Slip Tapes
- Figure 2. Anti-Slip Tapes Report Years Considered
- Figure 3. Research Objectives
- Figure 4. Research Methodology
- Figure 5. Research Process and Data Source
- Figure 6. Global Anti-Slip Tapes Sales Growth Rate 2019-2030 (K Units)
- Figure 7. Global Anti-Slip Tapes Revenue Growth Rate 2019-2030 (\$ Millions)
- Figure 8. Anti-Slip Tapes Sales by Region (2019, 2023 & 2030) & (\$ Millions)
- Figure 9. Product Picture of Width 1"
- Figure 10. Product Picture of Width 2"
- Figure 11. Product Picture of Width 3"
- Figure 12. Product Picture of Other Width Types
- Figure 13. Global Anti-Slip Tapes Sales Market Share by Type in 2023
- Figure 14. Global Anti-Slip Tapes Revenue Market Share by Type (2019-2024)
- Figure 15. Anti-Slip Tapes Consumed in Non-Slip Floor Tape
- Figure 16. Global Anti-Slip Tapes Market: Non-Slip Floor Tape (2019-2024) & (K Units)
- Figure 17. Anti-Slip Tapes Consumed in Non-Slip Device Tape
- Figure 18. Global Anti-Slip Tapes Market: Non-Slip Device Tape (2019-2024) & (K Units)
- Figure 19. Global Anti-Slip Tapes Sales Market Share by Application (2023)
- Figure 20. Global Anti-Slip Tapes Revenue Market Share by Application in 2023
- Figure 21. Anti-Slip Tapes Sales Market by Company in 2023 (K Units)
- Figure 22. Global Anti-Slip Tapes Sales Market Share by Company in 2023
- Figure 23. Anti-Slip Tapes Revenue Market by Company in 2023 (\$ Million)
- Figure 24. Global Anti-Slip Tapes Revenue Market Share by Company in 2023
- Figure 25. Global Anti-Slip Tapes Sales Market Share by Geographic Region (2019-2024)
- Figure 26. Global Anti-Slip Tapes Revenue Market Share by Geographic Region in 2023
- Figure 27. Americas Anti-Slip Tapes Sales 2019-2024 (K Units)
- Figure 28. Americas Anti-Slip Tapes Revenue 2019-2024 (\$ Millions)
- Figure 29. APAC Anti-Slip Tapes Sales 2019-2024 (K Units)
- Figure 30. APAC Anti-Slip Tapes Revenue 2019-2024 (\$ Millions)
- Figure 31. Europe Anti-Slip Tapes Sales 2019-2024 (K Units)
- Figure 32. Europe Anti-Slip Tapes Revenue 2019-2024 (\$ Millions)



- Figure 33. Middle East & Africa Anti-Slip Tapes Sales 2019-2024 (K Units)
- Figure 34. Middle East & Africa Anti-Slip Tapes Revenue 2019-2024 (\$ Millions)
- Figure 35. Americas Anti-Slip Tapes Sales Market Share by Country in 2023
- Figure 36. Americas Anti-Slip Tapes Revenue Market Share by Country in 2023
- Figure 37. Americas Anti-Slip Tapes Sales Market Share by Type (2019-2024)
- Figure 38. Americas Anti-Slip Tapes Sales Market Share by Application (2019-2024)
- Figure 39. United States Anti-Slip Tapes Revenue Growth 2019-2024 (\$ Millions)
- Figure 40. Canada Anti-Slip Tapes Revenue Growth 2019-2024 (\$ Millions)
- Figure 41. Mexico Anti-Slip Tapes Revenue Growth 2019-2024 (\$ Millions)
- Figure 42. Brazil Anti-Slip Tapes Revenue Growth 2019-2024 (\$ Millions)
- Figure 43. APAC Anti-Slip Tapes Sales Market Share by Region in 2023
- Figure 44. APAC Anti-Slip Tapes Revenue Market Share by Regions in 2023
- Figure 45. APAC Anti-Slip Tapes Sales Market Share by Type (2019-2024)
- Figure 46. APAC Anti-Slip Tapes Sales Market Share by Application (2019-2024)
- Figure 47. China Anti-Slip Tapes Revenue Growth 2019-2024 (\$ Millions)
- Figure 48. Japan Anti-Slip Tapes Revenue Growth 2019-2024 (\$ Millions)
- Figure 49. South Korea Anti-Slip Tapes Revenue Growth 2019-2024 (\$ Millions)
- Figure 50. Southeast Asia Anti-Slip Tapes Revenue Growth 2019-2024 (\$ Millions)
- Figure 51. India Anti-Slip Tapes Revenue Growth 2019-2024 (\$ Millions)
- Figure 52. Australia Anti-Slip Tapes Revenue Growth 2019-2024 (\$ Millions)
- Figure 53. China Taiwan Anti-Slip Tapes Revenue Growth 2019-2024 (\$ Millions)
- Figure 54. Europe Anti-Slip Tapes Sales Market Share by Country in 2023
- Figure 55. Europe Anti-Slip Tapes Revenue Market Share by Country in 2023
- Figure 56. Europe Anti-Slip Tapes Sales Market Share by Type (2019-2024)
- Figure 57. Europe Anti-Slip Tapes Sales Market Share by Application (2019-2024)
- Figure 58. Germany Anti-Slip Tapes Revenue Growth 2019-2024 (\$ Millions)
- Figure 59. France Anti-Slip Tapes Revenue Growth 2019-2024 (\$ Millions)
- Figure 60. UK Anti-Slip Tapes Revenue Growth 2019-2024 (\$ Millions)
- Figure 61. Italy Anti-Slip Tapes Revenue Growth 2019-2024 (\$ Millions)
- Figure 62. Russia Anti-Slip Tapes Revenue Growth 2019-2024 (\$ Millions)
- Figure 63. Middle East & Africa Anti-Slip Tapes Sales Market Share by Country in 2023
- Figure 64. Middle East & Africa Anti-Slip Tapes Revenue Market Share by Country in 2023
- Figure 65. Middle East & Africa Anti-Slip Tapes Sales Market Share by Type (2019-2024)
- Figure 66. Middle East & Africa Anti-Slip Tapes Sales Market Share by Application (2019-2024)
- Figure 67. Egypt Anti-Slip Tapes Revenue Growth 2019-2024 (\$ Millions)
- Figure 68. South Africa Anti-Slip Tapes Revenue Growth 2019-2024 (\$ Millions)



- Figure 69. Israel Anti-Slip Tapes Revenue Growth 2019-2024 (\$ Millions)
- Figure 70. Turkey Anti-Slip Tapes Revenue Growth 2019-2024 (\$ Millions)
- Figure 71. GCC Country Anti-Slip Tapes Revenue Growth 2019-2024 (\$ Millions)
- Figure 72. Manufacturing Cost Structure Analysis of Anti-Slip Tapes in 2023
- Figure 73. Manufacturing Process Analysis of Anti-Slip Tapes
- Figure 74. Industry Chain Structure of Anti-Slip Tapes
- Figure 75. Channels of Distribution
- Figure 76. Global Anti-Slip Tapes Sales Market Forecast by Region (2025-2030)
- Figure 77. Global Anti-Slip Tapes Revenue Market Share Forecast by Region (2025-2030)
- Figure 78. Global Anti-Slip Tapes Sales Market Share Forecast by Type (2025-2030)
- Figure 79. Global Anti-Slip Tapes Revenue Market Share Forecast by Type (2025-2030)
- Figure 80. Global Anti-Slip Tapes Sales Market Share Forecast by Application (2025-2030)
- Figure 81. Global Anti-Slip Tapes Revenue Market Share Forecast by Application (2025-2030)



I would like to order

Product name: Global Anti-Slip Tapes Market Growth 2024-2030

Product link: https://marketpublishers.com/r/GD64F279B3E7EN.html

Price: US\$ 3,660.00 (Single User License / Electronic Delivery)

If you want to order Corporate License or Hard Copy, please, contact our Customer

Service:

info@marketpublishers.com

Payment

To pay by Credit Card (Visa, MasterCard, American Express, PayPal), please, click button on product page https://marketpublishers.com/r/GD64F279B3E7EN.html

To pay by Wire Transfer, please, fill in your contact details in the form below:

First name:	
Last name:	
Email:	
Company:	
Address:	
City:	
Zip code:	
Country:	
Tel:	
Fax:	
Your message:	
	**All fields are required
	Custumer signature

Please, note that by ordering from marketpublishers.com you are agreeing to our Terms & Conditions at https://marketpublishers.com/docs/terms.html

To place an order via fax simply print this form, fill in the information below and fax the completed form to +44 20 7900 3970