

Global Anti-puncture Hunting Apparel Market Growth 2024-2030

https://marketpublishers.com/r/G375EDD98E7BEN.html

Date: July 2024

Pages: 115

Price: US\$ 3,660.00 (Single User License)

ID: G375EDD98E7BEN

Abstracts

The report requires updating with new data and is sent in 48 hours after order is placed.

Anti-puncture hunting apparel refers to clothing designed to protect hunters from puncture wounds and injuries caused by sharp objects such as thorns, branches, or barbed wire encountered while navigating through dense vegetation or rugged terrain during hunting expeditions. These garments are typically constructed from durable and abrasion-resistant materials such as ripstop nylon, Kevlar, or heavy-duty canvas, which can withstand punctures and tears from sharp objects. Anti-puncture hunting apparel may include reinforced panels or layers in high-risk areas such as knees, elbows, and lower legs to provide additional protection against puncture wounds. Additionally, some garments may feature integrated padding or inserts to absorb impact and reduce the risk of injury. These protective features help hunters navigate challenging terrain with confidence, minimizing the risk of puncture wounds and ensuring a safer and more enjoyable hunting experience.

The global Anti-puncture Hunting Apparel market size is projected to grow from US\$ million in 2024 to US\$ million in 2030; it is expected to grow at a CAGR of %from 2024 to 2030.

LP Information, Inc. (LPI) 'newest research report, the "Anti-puncture Hunting Apparel Industry Forecast" looks at past sales and reviews total world Anti-puncture Hunting Apparel sales in 2023, providing a comprehensive analysis by region and market sector of projected Anti-puncture Hunting Apparel sales for 2024 through 2030. With Anti-puncture Hunting Apparel sales broken down by region, market sector and sub-sector, this report provides a detailed analysis in US\$ millions of the world Anti-puncture Hunting Apparel industry.



This Insight Report provides a comprehensive analysis of the global Anti-puncture Hunting Apparel landscape and highlights key trends related to product segmentation, company formation, revenue, and market share, latest development, and M&A activity. This report also analyzes the strategies of leading global companies with a focus on Anti-puncture Hunting Apparel portfolios and capabilities, market entry strategies, market positions, and geographic footprints, to better understand these firms' unique position in an accelerating global Anti-puncture Hunting Apparel market.

This Insight Report evaluates the key market trends, drivers, and affecting factors shaping the global outlook for Anti-puncture Hunting Apparel and breaks down the forecast by Type, by Application, geography, and market size to highlight emerging pockets of opportunity. With a transparent methodology based on hundreds of bottom-up qualitative and quantitative market inputs, this study forecast offers a highly nuanced view of the current state and future trajectory in the global Anti-puncture Hunting Apparel.

United States market for Anti-puncture Hunting Apparel is estimated to increase from US\$ million in 2023 to US\$ million by 2030, at a CAGR of % from 2024 through 2030.

China market for Anti-puncture Hunting Apparel is estimated to increase from US\$ million in 2023 to US\$ million by 2030, at a CAGR of % from 2024 through 2030.

Europe market for Anti-puncture Hunting Apparel is estimated to increase from US\$ million in 2023 to US\$ million by 2030, at a CAGR of % from 2024 through 2030.

Global key Anti-puncture Hunting Apparel players cover Cabela, Under Armour, WL Gore, Williamson-Dickie, Intradeco, etc. In terms of revenue, the global two largest companies occupied for a share nearly

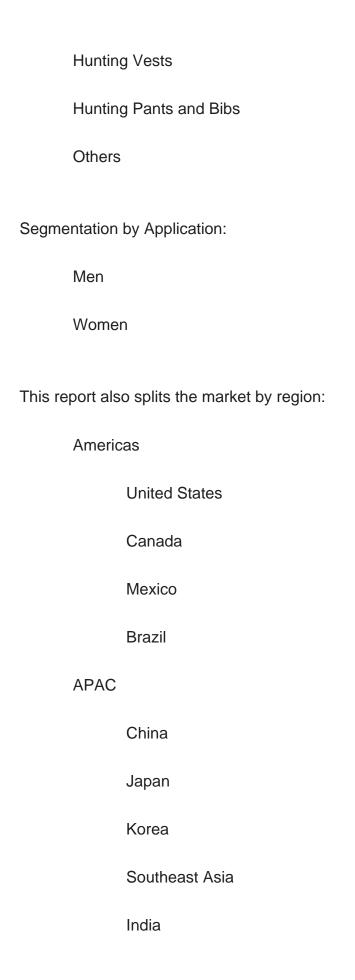
% in 2023.

This report presents a comprehensive overview, market shares, and growth opportunities of Anti-puncture Hunting Apparel market by product type, application, key manufacturers and key regions and countries.

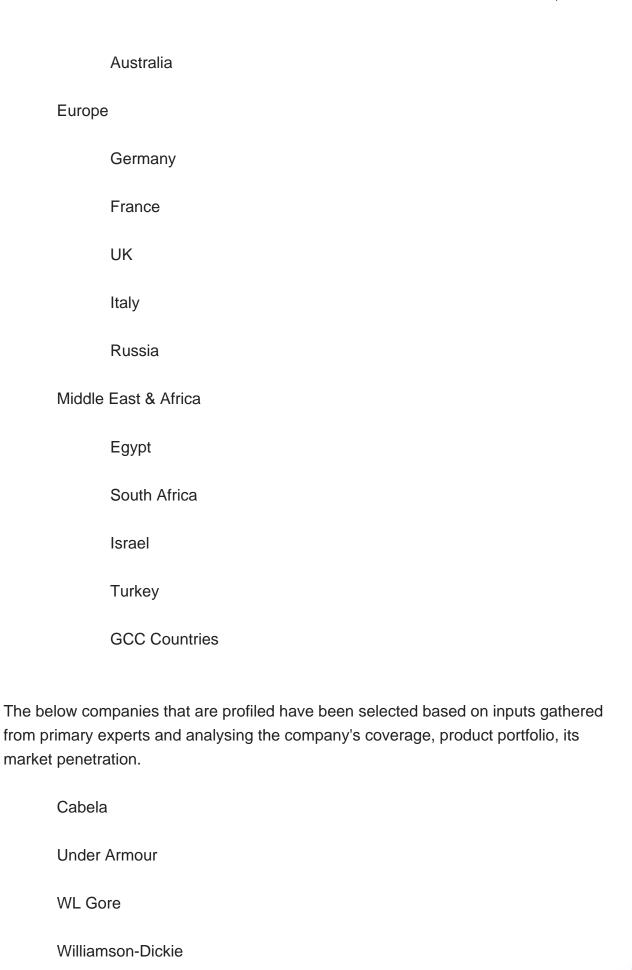
Segmentation by Type:

Hunting Jackets

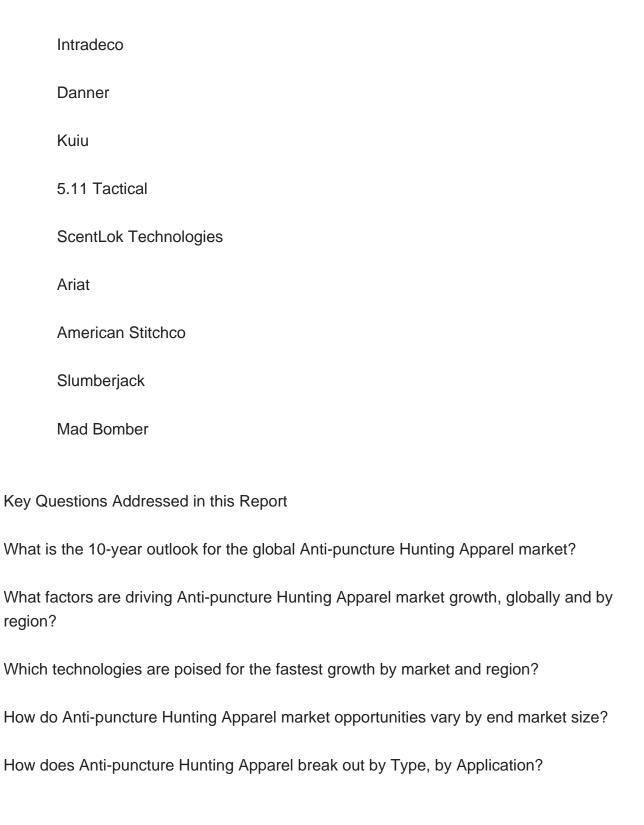














Contents

1 SCOPE OF THE REPORT

- 1.1 Market Introduction
- 1.2 Years Considered
- 1.3 Research Objectives
- 1.4 Market Research Methodology
- 1.5 Research Process and Data Source
- 1.6 Economic Indicators
- 1.7 Currency Considered
- 1.8 Market Estimation Caveats

2 EXECUTIVE SUMMARY

- 2.1 World Market Overview
 - 2.1.1 Global Anti-puncture Hunting Apparel Annual Sales 2019-2030
- 2.1.2 World Current & Future Analysis for Anti-puncture Hunting Apparel by Geographic Region, 2019, 2023 & 2030
- 2.1.3 World Current & Future Analysis for Anti-puncture Hunting Apparel by Country/Region, 2019, 2023 & 2030
- 2.2 Anti-puncture Hunting Apparel Segment by Type
 - 2.2.1 Hunting Jackets
 - 2.2.2 Hunting Vests
 - 2.2.3 Hunting Pants and Bibs
 - 2.2.4 Others
- 2.3 Anti-puncture Hunting Apparel Sales by Type
 - 2.3.1 Global Anti-puncture Hunting Apparel Sales Market Share by Type (2019-2024)
- 2.3.2 Global Anti-puncture Hunting Apparel Revenue and Market Share by Type (2019-2024)
- 2.3.3 Global Anti-puncture Hunting Apparel Sale Price by Type (2019-2024)
- 2.4 Anti-puncture Hunting Apparel Segment by Application
 - 2.4.1 Men
 - 2.4.2 Women
- 2.5 Anti-puncture Hunting Apparel Sales by Application
- 2.5.1 Global Anti-puncture Hunting Apparel Sale Market Share by Application (2019-2024)
- 2.5.2 Global Anti-puncture Hunting Apparel Revenue and Market Share by Application (2019-2024)



2.5.3 Global Anti-puncture Hunting Apparel Sale Price by Application (2019-2024)

3 GLOBAL BY COMPANY

- 3.1 Global Anti-puncture Hunting Apparel Breakdown Data by Company
 - 3.1.1 Global Anti-puncture Hunting Apparel Annual Sales by Company (2019-2024)
- 3.1.2 Global Anti-puncture Hunting Apparel Sales Market Share by Company (2019-2024)
- 3.2 Global Anti-puncture Hunting Apparel Annual Revenue by Company (2019-2024)
 - 3.2.1 Global Anti-puncture Hunting Apparel Revenue by Company (2019-2024)
- 3.2.2 Global Anti-puncture Hunting Apparel Revenue Market Share by Company (2019-2024)
- 3.3 Global Anti-puncture Hunting Apparel Sale Price by Company
- 3.4 Key Manufacturers Anti-puncture Hunting Apparel Producing Area Distribution, Sales Area, Product Type
 - 3.4.1 Key Manufacturers Anti-puncture Hunting Apparel Product Location Distribution
 - 3.4.2 Players Anti-puncture Hunting Apparel Products Offered
- 3.5 Market Concentration Rate Analysis
 - 3.5.1 Competition Landscape Analysis
 - 3.5.2 Concentration Ratio (CR3, CR5 and CR10) & (2019-2024)
- 3.6 New Products and Potential Entrants
- 3.7 Market M&A Activity & Strategy

4 WORLD HISTORIC REVIEW FOR ANTI-PUNCTURE HUNTING APPAREL BY GEOGRAPHIC REGION

- 4.1 World Historic Anti-puncture Hunting Apparel Market Size by Geographic Region (2019-2024)
- 4.1.1 Global Anti-puncture Hunting Apparel Annual Sales by Geographic Region (2019-2024)
- 4.1.2 Global Anti-puncture Hunting Apparel Annual Revenue by Geographic Region (2019-2024)
- 4.2 World Historic Anti-puncture Hunting Apparel Market Size by Country/Region (2019-2024)
- 4.2.1 Global Anti-puncture Hunting Apparel Annual Sales by Country/Region (2019-2024)
- 4.2.2 Global Anti-puncture Hunting Apparel Annual Revenue by Country/Region (2019-2024)
- 4.3 Americas Anti-puncture Hunting Apparel Sales Growth



- 4.4 APAC Anti-puncture Hunting Apparel Sales Growth
- 4.5 Europe Anti-puncture Hunting Apparel Sales Growth
- 4.6 Middle East & Africa Anti-puncture Hunting Apparel Sales Growth

5 AMERICAS

- 5.1 Americas Anti-puncture Hunting Apparel Sales by Country
 - 5.1.1 Americas Anti-puncture Hunting Apparel Sales by Country (2019-2024)
 - 5.1.2 Americas Anti-puncture Hunting Apparel Revenue by Country (2019-2024)
- 5.2 Americas Anti-puncture Hunting Apparel Sales by Type (2019-2024)
- 5.3 Americas Anti-puncture Hunting Apparel Sales by Application (2019-2024)
- 5.4 United States
- 5.5 Canada
- 5.6 Mexico
- 5.7 Brazil

6 APAC

- 6.1 APAC Anti-puncture Hunting Apparel Sales by Region
 - 6.1.1 APAC Anti-puncture Hunting Apparel Sales by Region (2019-2024)
 - 6.1.2 APAC Anti-puncture Hunting Apparel Revenue by Region (2019-2024)
- 6.2 APAC Anti-puncture Hunting Apparel Sales by Type (2019-2024)
- 6.3 APAC Anti-puncture Hunting Apparel Sales by Application (2019-2024)
- 6.4 China
- 6.5 Japan
- 6.6 South Korea
- 6.7 Southeast Asia
- 6.8 India
- 6.9 Australia
- 6.10 China Taiwan

7 EUROPE

- 7.1 Europe Anti-puncture Hunting Apparel by Country
 - 7.1.1 Europe Anti-puncture Hunting Apparel Sales by Country (2019-2024)
 - 7.1.2 Europe Anti-puncture Hunting Apparel Revenue by Country (2019-2024)
- 7.2 Europe Anti-puncture Hunting Apparel Sales by Type (2019-2024)
- 7.3 Europe Anti-puncture Hunting Apparel Sales by Application (2019-2024)
- 7.4 Germany



- 7.5 France
- 7.6 UK
- 7.7 Italy
- 7.8 Russia

8 MIDDLE EAST & AFRICA

- 8.1 Middle East & Africa Anti-puncture Hunting Apparel by Country
- 8.1.1 Middle East & Africa Anti-puncture Hunting Apparel Sales by Country (2019-2024)
- 8.1.2 Middle East & Africa Anti-puncture Hunting Apparel Revenue by Country (2019-2024)
- 8.2 Middle East & Africa Anti-puncture Hunting Apparel Sales by Type (2019-2024)
- 8.3 Middle East & Africa Anti-puncture Hunting Apparel Sales by Application (2019-2024)
- 8.4 Egypt
- 8.5 South Africa
- 8.6 Israel
- 8.7 Turkey
- 8.8 GCC Countries

9 MARKET DRIVERS, CHALLENGES AND TRENDS

- 9.1 Market Drivers & Growth Opportunities
- 9.2 Market Challenges & Risks
- 9.3 Industry Trends

10 MANUFACTURING COST STRUCTURE ANALYSIS

- 10.1 Raw Material and Suppliers
- 10.2 Manufacturing Cost Structure Analysis of Anti-puncture Hunting Apparel
- 10.3 Manufacturing Process Analysis of Anti-puncture Hunting Apparel
- 10.4 Industry Chain Structure of Anti-puncture Hunting Apparel

11 MARKETING, DISTRIBUTORS AND CUSTOMER

- 11.1 Sales Channel
 - 11.1.1 Direct Channels
 - 11.1.2 Indirect Channels



- 11.2 Anti-puncture Hunting Apparel Distributors
- 11.3 Anti-puncture Hunting Apparel Customer

12 WORLD FORECAST REVIEW FOR ANTI-PUNCTURE HUNTING APPAREL BY GEOGRAPHIC REGION

- 12.1 Global Anti-puncture Hunting Apparel Market Size Forecast by Region
 - 12.1.1 Global Anti-puncture Hunting Apparel Forecast by Region (2025-2030)
- 12.1.2 Global Anti-puncture Hunting Apparel Annual Revenue Forecast by Region (2025-2030)
- 12.2 Americas Forecast by Country (2025-2030)
- 12.3 APAC Forecast by Region (2025-2030)
- 12.4 Europe Forecast by Country (2025-2030)
- 12.5 Middle East & Africa Forecast by Country (2025-2030)
- 12.6 Global Anti-puncture Hunting Apparel Forecast by Type (2025-2030)
- 12.7 Global Anti-puncture Hunting Apparel Forecast by Application (2025-2030)

13 KEY PLAYERS ANALYSIS

- 13.1 Cabela
 - 13.1.1 Cabela Company Information
 - 13.1.2 Cabela Anti-puncture Hunting Apparel Product Portfolios and Specifications
- 13.1.3 Cabela Anti-puncture Hunting Apparel Sales, Revenue, Price and Gross Margin (2019-2024)
 - 13.1.4 Cabela Main Business Overview
 - 13.1.5 Cabela Latest Developments
- 13.2 Under Armour
 - 13.2.1 Under Armour Company Information
- 13.2.2 Under Armour Anti-puncture Hunting Apparel Product Portfolios and Specifications
- 13.2.3 Under Armour Anti-puncture Hunting Apparel Sales, Revenue, Price and Gross Margin (2019-2024)
 - 13.2.4 Under Armour Main Business Overview
 - 13.2.5 Under Armour Latest Developments
- 13.3 WL Gore
 - 13.3.1 WL Gore Company Information
 - 13.3.2 WL Gore Anti-puncture Hunting Apparel Product Portfolios and Specifications
- 13.3.3 WL Gore Anti-puncture Hunting Apparel Sales, Revenue, Price and Gross Margin (2019-2024)



- 13.3.4 WL Gore Main Business Overview
- 13.3.5 WL Gore Latest Developments
- 13.4 Williamson-Dickie
 - 13.4.1 Williamson-Dickie Company Information
- 13.4.2 Williamson-Dickie Anti-puncture Hunting Apparel Product Portfolios and Specifications
- 13.4.3 Williamson-Dickie Anti-puncture Hunting Apparel Sales, Revenue, Price and Gross Margin (2019-2024)
 - 13.4.4 Williamson-Dickie Main Business Overview
 - 13.4.5 Williamson-Dickie Latest Developments
- 13.5 Intradeco
 - 13.5.1 Intradeco Company Information
 - 13.5.2 Intradeco Anti-puncture Hunting Apparel Product Portfolios and Specifications
- 13.5.3 Intradeco Anti-puncture Hunting Apparel Sales, Revenue, Price and Gross Margin (2019-2024)
 - 13.5.4 Intradeco Main Business Overview
 - 13.5.5 Intradeco Latest Developments
- 13.6 Danner
 - 13.6.1 Danner Company Information
 - 13.6.2 Danner Anti-puncture Hunting Apparel Product Portfolios and Specifications
- 13.6.3 Danner Anti-puncture Hunting Apparel Sales, Revenue, Price and Gross Margin (2019-2024)
 - 13.6.4 Danner Main Business Overview
 - 13.6.5 Danner Latest Developments
- 13.7 Kuiu
 - 13.7.1 Kuiu Company Information
 - 13.7.2 Kuiu Anti-puncture Hunting Apparel Product Portfolios and Specifications
- 13.7.3 Kuiu Anti-puncture Hunting Apparel Sales, Revenue, Price and Gross Margin (2019-2024)
 - 13.7.4 Kuiu Main Business Overview
 - 13.7.5 Kuiu Latest Developments
- 13.8 5.11 Tactical
 - 13.8.1 5.11 Tactical Company Information
 - 13.8.2 5.11 Tactical Anti-puncture Hunting Apparel Product Portfolios and

Specifications

- 13.8.3 5.11 Tactical Anti-puncture Hunting Apparel Sales, Revenue, Price and Gross Margin (2019-2024)
 - 13.8.4 5.11 Tactical Main Business Overview
 - 13.8.5 5.11 Tactical Latest Developments



- 13.9 ScentLok Technologies
 - 13.9.1 ScentLok Technologies Company Information
- 13.9.2 ScentLok Technologies Anti-puncture Hunting Apparel Product Portfolios and Specifications
- 13.9.3 ScentLok Technologies Anti-puncture Hunting Apparel Sales, Revenue, Price and Gross Margin (2019-2024)
 - 13.9.4 ScentLok Technologies Main Business Overview
 - 13.9.5 ScentLok Technologies Latest Developments
- 13.10 Ariat
 - 13.10.1 Ariat Company Information
 - 13.10.2 Ariat Anti-puncture Hunting Apparel Product Portfolios and Specifications
- 13.10.3 Ariat Anti-puncture Hunting Apparel Sales, Revenue, Price and Gross Margin (2019-2024)
 - 13.10.4 Ariat Main Business Overview
 - 13.10.5 Ariat Latest Developments
- 13.11 American Stitchco
 - 13.11.1 American Stitchco Company Information
- 13.11.2 American Stitchco Anti-puncture Hunting Apparel Product Portfolios and Specifications
- 13.11.3 American Stitchco Anti-puncture Hunting Apparel Sales, Revenue, Price and Gross Margin (2019-2024)
 - 13.11.4 American Stitchco Main Business Overview
 - 13.11.5 American Stitchco Latest Developments
- 13.12 Slumberjack
 - 13.12.1 Slumberjack Company Information
- 13.12.2 Slumberjack Anti-puncture Hunting Apparel Product Portfolios and Specifications
- 13.12.3 Slumberjack Anti-puncture Hunting Apparel Sales, Revenue, Price and Gross Margin (2019-2024)
 - 13.12.4 Slumberjack Main Business Overview
 - 13.12.5 Slumberjack Latest Developments
- 13.13 Mad Bomber
 - 13.13.1 Mad Bomber Company Information
- 13.13.2 Mad Bomber Anti-puncture Hunting Apparel Product Portfolios and Specifications
- 13.13.3 Mad Bomber Anti-puncture Hunting Apparel Sales, Revenue, Price and Gross Margin (2019-2024)
 - 13.13.4 Mad Bomber Main Business Overview
 - 13.13.5 Mad Bomber Latest Developments



14 RESEARCH FINDINGS AND CONCLUSION



List Of Tables

LIST OF TABLES

- Table 1. Anti-puncture Hunting Apparel Annual Sales CAGR by Geographic Region (2019, 2023 & 2030) & (\$ millions)
- Table 2. Anti-puncture Hunting Apparel Annual Sales CAGR by Country/Region (2019, 2023 & 2030) & (\$ millions)
- Table 3. Major Players of Hunting Jackets
- Table 4. Major Players of Hunting Vests
- Table 5. Major Players of Hunting Pants and Bibs
- Table 6. Major Players of Others
- Table 7. Global Anti-puncture Hunting Apparel Sales by Type (2019-2024) & (K Units)
- Table 8. Global Anti-puncture Hunting Apparel Sales Market Share by Type (2019-2024)
- Table 9. Global Anti-puncture Hunting Apparel Revenue by Type (2019-2024) & (\$ million)
- Table 10. Global Anti-puncture Hunting Apparel Revenue Market Share by Type (2019-2024)
- Table 11. Global Anti-puncture Hunting Apparel Sale Price by Type (2019-2024) & (US\$/Unit)
- Table 12. Global Anti-puncture Hunting Apparel Sale by Application (2019-2024) & (K Units)
- Table 13. Global Anti-puncture Hunting Apparel Sale Market Share by Application (2019-2024)
- Table 14. Global Anti-puncture Hunting Apparel Revenue by Application (2019-2024) & (\$ million)
- Table 15. Global Anti-puncture Hunting Apparel Revenue Market Share by Application (2019-2024)
- Table 16. Global Anti-puncture Hunting Apparel Sale Price by Application (2019-2024) & (US\$/Unit)
- Table 17. Global Anti-puncture Hunting Apparel Sales by Company (2019-2024) & (K Units)
- Table 18. Global Anti-puncture Hunting Apparel Sales Market Share by Company (2019-2024)
- Table 19. Global Anti-puncture Hunting Apparel Revenue by Company (2019-2024) & (\$ millions)
- Table 20. Global Anti-puncture Hunting Apparel Revenue Market Share by Company (2019-2024)



- Table 21. Global Anti-puncture Hunting Apparel Sale Price by Company (2019-2024) & (US\$/Unit)
- Table 22. Key Manufacturers Anti-puncture Hunting Apparel Producing Area Distribution and Sales Area
- Table 23. Players Anti-puncture Hunting Apparel Products Offered
- Table 24. Anti-puncture Hunting Apparel Concentration Ratio (CR3, CR5 and CR10) & (2019-2024)
- Table 25. New Products and Potential Entrants
- Table 26. Market M&A Activity & Strategy
- Table 27. Global Anti-puncture Hunting Apparel Sales by Geographic Region (2019-2024) & (K Units)
- Table 28. Global Anti-puncture Hunting Apparel Sales Market Share Geographic Region (2019-2024)
- Table 29. Global Anti-puncture Hunting Apparel Revenue by Geographic Region (2019-2024) & (\$ millions)
- Table 30. Global Anti-puncture Hunting Apparel Revenue Market Share by Geographic Region (2019-2024)
- Table 31. Global Anti-puncture Hunting Apparel Sales by Country/Region (2019-2024) & (K Units)
- Table 32. Global Anti-puncture Hunting Apparel Sales Market Share by Country/Region (2019-2024)
- Table 33. Global Anti-puncture Hunting Apparel Revenue by Country/Region (2019-2024) & (\$ millions)
- Table 34. Global Anti-puncture Hunting Apparel Revenue Market Share by Country/Region (2019-2024)
- Table 35. Americas Anti-puncture Hunting Apparel Sales by Country (2019-2024) & (K Units)
- Table 36. Americas Anti-puncture Hunting Apparel Sales Market Share by Country (2019-2024)
- Table 37. Americas Anti-puncture Hunting Apparel Revenue by Country (2019-2024) & (\$ millions)
- Table 38. Americas Anti-puncture Hunting Apparel Sales by Type (2019-2024) & (K Units)
- Table 39. Americas Anti-puncture Hunting Apparel Sales by Application (2019-2024) & (K Units)
- Table 40. APAC Anti-puncture Hunting Apparel Sales by Region (2019-2024) & (K Units)
- Table 41. APAC Anti-puncture Hunting Apparel Sales Market Share by Region (2019-2024)



- Table 42. APAC Anti-puncture Hunting Apparel Revenue by Region (2019-2024) & (\$ millions)
- Table 43. APAC Anti-puncture Hunting Apparel Sales by Type (2019-2024) & (K Units)
- Table 44. APAC Anti-puncture Hunting Apparel Sales by Application (2019-2024) & (K Units)
- Table 45. Europe Anti-puncture Hunting Apparel Sales by Country (2019-2024) & (K Units)
- Table 46. Europe Anti-puncture Hunting Apparel Revenue by Country (2019-2024) & (\$ millions)
- Table 47. Europe Anti-puncture Hunting Apparel Sales by Type (2019-2024) & (K Units)
- Table 48. Europe Anti-puncture Hunting Apparel Sales by Application (2019-2024) & (K Units)
- Table 49. Middle East & Africa Anti-puncture Hunting Apparel Sales by Country (2019-2024) & (K Units)
- Table 50. Middle East & Africa Anti-puncture Hunting Apparel Revenue Market Share by Country (2019-2024)
- Table 51. Middle East & Africa Anti-puncture Hunting Apparel Sales by Type (2019-2024) & (K Units)
- Table 52. Middle East & Africa Anti-puncture Hunting Apparel Sales by Application (2019-2024) & (K Units)
- Table 53. Key Market Drivers & Growth Opportunities of Anti-puncture Hunting Apparel
- Table 54. Key Market Challenges & Risks of Anti-puncture Hunting Apparel
- Table 55. Key Industry Trends of Anti-puncture Hunting Apparel
- Table 56. Anti-puncture Hunting Apparel Raw Material
- Table 57. Key Suppliers of Raw Materials
- Table 58. Anti-puncture Hunting Apparel Distributors List
- Table 59. Anti-puncture Hunting Apparel Customer List
- Table 60. Global Anti-puncture Hunting Apparel Sales Forecast by Region (2025-2030) & (K Units)
- Table 61. Global Anti-puncture Hunting Apparel Revenue Forecast by Region (2025-2030) & (\$ millions)
- Table 62. Americas Anti-puncture Hunting Apparel Sales Forecast by Country (2025-2030) & (K Units)
- Table 63. Americas Anti-puncture Hunting Apparel Annual Revenue Forecast by Country (2025-2030) & (\$ millions)
- Table 64. APAC Anti-puncture Hunting Apparel Sales Forecast by Region (2025-2030) & (K Units)
- Table 65. APAC Anti-puncture Hunting Apparel Annual Revenue Forecast by Region (2025-2030) & (\$ millions)



Table 66. Europe Anti-puncture Hunting Apparel Sales Forecast by Country (2025-2030) & (K Units)

Table 67. Europe Anti-puncture Hunting Apparel Revenue Forecast by Country (2025-2030) & (\$ millions)

Table 68. Middle East & Africa Anti-puncture Hunting Apparel Sales Forecast by Country (2025-2030) & (K Units)

Table 69. Middle East & Africa Anti-puncture Hunting Apparel Revenue Forecast by Country (2025-2030) & (\$ millions)

Table 70. Global Anti-puncture Hunting Apparel Sales Forecast by Type (2025-2030) & (K Units)

Table 71. Global Anti-puncture Hunting Apparel Revenue Forecast by Type (2025-2030) & (\$ millions)

Table 72. Global Anti-puncture Hunting Apparel Sales Forecast by Application (2025-2030) & (K Units)

Table 73. Global Anti-puncture Hunting Apparel Revenue Forecast by Application (2025-2030) & (\$ millions)

Table 74. Cabela Basic Information, Anti-puncture Hunting Apparel Manufacturing Base, Sales Area and Its Competitors

Table 75. Cabela Anti-puncture Hunting Apparel Product Portfolios and Specifications

Table 76. Cabela Anti-puncture Hunting Apparel Sales (K Units), Revenue (\$ Million),

Price (US\$/Unit) and Gross Margin (2019-2024)

Table 77. Cabela Main Business

Table 78. Cabela Latest Developments

Table 79. Under Armour Basic Information, Anti-puncture Hunting Apparel

Manufacturing Base, Sales Area and Its Competitors

Table 80. Under Armour Anti-puncture Hunting Apparel Product Portfolios and Specifications

Table 81. Under Armour Anti-puncture Hunting Apparel Sales (K Units), Revenue (\$ Million), Price (US\$/Unit) and Gross Margin (2019-2024)

Table 82. Under Armour Main Business

Table 83. Under Armour Latest Developments

Table 84. WL Gore Basic Information, Anti-puncture Hunting Apparel Manufacturing Base, Sales Area and Its Competitors

Table 85. WL Gore Anti-puncture Hunting Apparel Product Portfolios and Specifications

Table 86. WL Gore Anti-puncture Hunting Apparel Sales (K Units), Revenue (\$ Million),

Price (US\$/Unit) and Gross Margin (2019-2024)

Table 87. WL Gore Main Business

Table 88. WL Gore Latest Developments

Table 89. Williamson-Dickie Basic Information, Anti-puncture Hunting Apparel



Manufacturing Base, Sales Area and Its Competitors

Table 90. Williamson-Dickie Anti-puncture Hunting Apparel Product Portfolios and Specifications

Table 91. Williamson-Dickie Anti-puncture Hunting Apparel Sales (K Units), Revenue (\$ Million), Price (US\$/Unit) and Gross Margin (2019-2024)

Table 92. Williamson-Dickie Main Business

Table 93. Williamson-Dickie Latest Developments

Table 94. Intradeco Basic Information, Anti-puncture Hunting Apparel Manufacturing

Base, Sales Area and Its Competitors

Table 95. Intradeco Anti-puncture Hunting Apparel Product Portfolios and Specifications

Table 96. Intradeco Anti-puncture Hunting Apparel Sales (K Units), Revenue (\$ Million),

Price (US\$/Unit) and Gross Margin (2019-2024)

Table 97. Intradeco Main Business

Table 98. Intradeco Latest Developments

Table 99. Danner Basic Information, Anti-puncture Hunting Apparel Manufacturing

Base, Sales Area and Its Competitors

Table 100. Danner Anti-puncture Hunting Apparel Product Portfolios and Specifications

Table 101. Danner Anti-puncture Hunting Apparel Sales (K Units), Revenue (\$ Million),

Price (US\$/Unit) and Gross Margin (2019-2024)

Table 102. Danner Main Business

Table 103. Danner Latest Developments

Table 104. Kuiu Basic Information, Anti-puncture Hunting Apparel Manufacturing Base,

Sales Area and Its Competitors

Table 105. Kuiu Anti-puncture Hunting Apparel Product Portfolios and Specifications

Table 106. Kuiu Anti-puncture Hunting Apparel Sales (K Units), Revenue (\$ Million),

Price (US\$/Unit) and Gross Margin (2019-2024)

Table 107. Kuiu Main Business

Table 108. Kuiu Latest Developments

Table 109. 5.11 Tactical Basic Information, Anti-puncture Hunting Apparel

Manufacturing Base, Sales Area and Its Competitors

Table 110. 5.11 Tactical Anti-puncture Hunting Apparel Product Portfolios and Specifications

Table 111. 5.11 Tactical Anti-puncture Hunting Apparel Sales (K Units), Revenue (\$ Million), Price (US\$/Unit) and Gross Margin (2019-2024)

Table 112. 5.11 Tactical Main Business

Table 113. 5.11 Tactical Latest Developments

Table 114. ScentLok Technologies Basic Information, Anti-puncture Hunting Apparel Manufacturing Base, Sales Area and Its Competitors

Table 115. ScentLok Technologies Anti-puncture Hunting Apparel Product Portfolios



and Specifications

Table 116. ScentLok Technologies Anti-puncture Hunting Apparel Sales (K Units),

Revenue (\$ Million), Price (US\$/Unit) and Gross Margin (2019-2024)

Table 117. ScentLok Technologies Main Business

Table 118. ScentLok Technologies Latest Developments

Table 119. Ariat Basic Information, Anti-puncture Hunting Apparel Manufacturing Base,

Sales Area and Its Competitors

Table 120. Ariat Anti-puncture Hunting Apparel Product Portfolios and Specifications

Table 121. Ariat Anti-puncture Hunting Apparel Sales (K Units), Revenue (\$ Million),

Price (US\$/Unit) and Gross Margin (2019-2024)

Table 122. Ariat Main Business

Table 123. Ariat Latest Developments

Table 124. American Stitchco Basic Information, Anti-puncture Hunting Apparel

Manufacturing Base, Sales Area and Its Competitors

Table 125. American Stitchco Anti-puncture Hunting Apparel Product Portfolios and Specifications

Table 126. American Stitchco Anti-puncture Hunting Apparel Sales (K Units), Revenue

(\$ Million), Price (US\$/Unit) and Gross Margin (2019-2024)

Table 127. American Stitchco Main Business

Table 128. American Stitchco Latest Developments

Table 129. Slumberjack Basic Information, Anti-puncture Hunting Apparel

Manufacturing Base, Sales Area and Its Competitors

Table 130. Slumberjack Anti-puncture Hunting Apparel Product Portfolios and Specifications

Table 131. Slumberjack Anti-puncture Hunting Apparel Sales (K Units), Revenue (\$

Million), Price (US\$/Unit) and Gross Margin (2019-2024)

Table 132. Slumberjack Main Business

Table 133. Slumberjack Latest Developments

Table 134. Mad Bomber Basic Information, Anti-puncture Hunting Apparel

Manufacturing Base, Sales Area and Its Competitors

Table 135. Mad Bomber Anti-puncture Hunting Apparel Product Portfolios and Specifications

Table 136. Mad Bomber Anti-puncture Hunting Apparel Sales (K Units), Revenue (\$

Million), Price (US\$/Unit) and Gross Margin (2019-2024)

Table 137. Mad Bomber Main Business

Table 138. Mad Bomber Latest Developments



List Of Figures

LIST OF FIGURES

- Figure 1. Picture of Anti-puncture Hunting Apparel
- Figure 2. Anti-puncture Hunting Apparel Report Years Considered
- Figure 3. Research Objectives
- Figure 4. Research Methodology
- Figure 5. Research Process and Data Source
- Figure 6. Global Anti-puncture Hunting Apparel Sales Growth Rate 2019-2030 (K Units)
- Figure 7. Global Anti-puncture Hunting Apparel Revenue Growth Rate 2019-2030 (\$ millions)
- Figure 8. Anti-puncture Hunting Apparel Sales by Geographic Region (2019, 2023 & 2030) & (\$ millions)
- Figure 9. Anti-puncture Hunting Apparel Sales Market Share by Country/Region (2023)
- Figure 10. Anti-puncture Hunting Apparel Sales Market Share by Country/Region (2019, 2023 & 2030)
- Figure 11. Product Picture of Hunting Jackets
- Figure 12. Product Picture of Hunting Vests
- Figure 13. Product Picture of Hunting Pants and Bibs
- Figure 14. Product Picture of Others
- Figure 15. Global Anti-puncture Hunting Apparel Sales Market Share by Type in 2023
- Figure 16. Global Anti-puncture Hunting Apparel Revenue Market Share by Type (2019-2024)
- Figure 17. Anti-puncture Hunting Apparel Consumed in Men
- Figure 18. Global Anti-puncture Hunting Apparel Market: Men (2019-2024) & (K Units)
- Figure 19. Anti-puncture Hunting Apparel Consumed in Women
- Figure 20. Global Anti-puncture Hunting Apparel Market: Women (2019-2024) & (K Units)
- Figure 21. Global Anti-puncture Hunting Apparel Sale Market Share by Application (2023)
- Figure 22. Global Anti-puncture Hunting Apparel Revenue Market Share by Application in 2023
- Figure 23. Anti-puncture Hunting Apparel Sales by Company in 2023 (K Units)
- Figure 24. Global Anti-puncture Hunting Apparel Sales Market Share by Company in 2023
- Figure 25. Anti-puncture Hunting Apparel Revenue by Company in 2023 (\$ millions)
- Figure 26. Global Anti-puncture Hunting Apparel Revenue Market Share by Company in 2023



- Figure 27. Global Anti-puncture Hunting Apparel Sales Market Share by Geographic Region (2019-2024)
- Figure 28. Global Anti-puncture Hunting Apparel Revenue Market Share by Geographic Region in 2023
- Figure 29. Americas Anti-puncture Hunting Apparel Sales 2019-2024 (K Units)
- Figure 30. Americas Anti-puncture Hunting Apparel Revenue 2019-2024 (\$ millions)
- Figure 31. APAC Anti-puncture Hunting Apparel Sales 2019-2024 (K Units)
- Figure 32. APAC Anti-puncture Hunting Apparel Revenue 2019-2024 (\$ millions)
- Figure 33. Europe Anti-puncture Hunting Apparel Sales 2019-2024 (K Units)
- Figure 34. Europe Anti-puncture Hunting Apparel Revenue 2019-2024 (\$ millions)
- Figure 35. Middle East & Africa Anti-puncture Hunting Apparel Sales 2019-2024 (K Units)
- Figure 36. Middle East & Africa Anti-puncture Hunting Apparel Revenue 2019-2024 (\$ millions)
- Figure 37. Americas Anti-puncture Hunting Apparel Sales Market Share by Country in 2023
- Figure 38. Americas Anti-puncture Hunting Apparel Revenue Market Share by Country (2019-2024)
- Figure 39. Americas Anti-puncture Hunting Apparel Sales Market Share by Type (2019-2024)
- Figure 40. Americas Anti-puncture Hunting Apparel Sales Market Share by Application (2019-2024)
- Figure 41. United States Anti-puncture Hunting Apparel Revenue Growth 2019-2024 (\$ millions)
- Figure 42. Canada Anti-puncture Hunting Apparel Revenue Growth 2019-2024 (\$ millions)
- Figure 43. Mexico Anti-puncture Hunting Apparel Revenue Growth 2019-2024 (\$ millions)
- Figure 44. Brazil Anti-puncture Hunting Apparel Revenue Growth 2019-2024 (\$ millions)
- Figure 45. APAC Anti-puncture Hunting Apparel Sales Market Share by Region in 2023
- Figure 46. APAC Anti-puncture Hunting Apparel Revenue Market Share by Region (2019-2024)
- Figure 47. APAC Anti-puncture Hunting Apparel Sales Market Share by Type (2019-2024)
- Figure 48. APAC Anti-puncture Hunting Apparel Sales Market Share by Application (2019-2024)
- Figure 49. China Anti-puncture Hunting Apparel Revenue Growth 2019-2024 (\$ millions)
- Figure 50. Japan Anti-puncture Hunting Apparel Revenue Growth 2019-2024 (\$



millions)

Figure 51. South Korea Anti-puncture Hunting Apparel Revenue Growth 2019-2024 (\$ millions)

Figure 52. Southeast Asia Anti-puncture Hunting Apparel Revenue Growth 2019-2024 (\$ millions)

Figure 53. India Anti-puncture Hunting Apparel Revenue Growth 2019-2024 (\$ millions)

Figure 54. Australia Anti-puncture Hunting Apparel Revenue Growth 2019-2024 (\$ millions)

Figure 55. China Taiwan Anti-puncture Hunting Apparel Revenue Growth 2019-2024 (\$ millions)

Figure 56. Europe Anti-puncture Hunting Apparel Sales Market Share by Country in 2023

Figure 57. Europe Anti-puncture Hunting Apparel Revenue Market Share by Country (2019-2024)

Figure 58. Europe Anti-puncture Hunting Apparel Sales Market Share by Type (2019-2024)

Figure 59. Europe Anti-puncture Hunting Apparel Sales Market Share by Application (2019-2024)

Figure 60. Germany Anti-puncture Hunting Apparel Revenue Growth 2019-2024 (\$ millions)

Figure 61. France Anti-puncture Hunting Apparel Revenue Growth 2019-2024 (\$ millions)

Figure 62. UK Anti-puncture Hunting Apparel Revenue Growth 2019-2024 (\$ millions)

Figure 63. Italy Anti-puncture Hunting Apparel Revenue Growth 2019-2024 (\$ millions)

Figure 64. Russia Anti-puncture Hunting Apparel Revenue Growth 2019-2024 (\$ millions)

Figure 65. Middle East & Africa Anti-puncture Hunting Apparel Sales Market Share by Country (2019-2024)

Figure 66. Middle East & Africa Anti-puncture Hunting Apparel Sales Market Share by Type (2019-2024)

Figure 67. Middle East & Africa Anti-puncture Hunting Apparel Sales Market Share by Application (2019-2024)

Figure 68. Egypt Anti-puncture Hunting Apparel Revenue Growth 2019-2024 (\$ millions)

Figure 69. South Africa Anti-puncture Hunting Apparel Revenue Growth 2019-2024 (\$ millions)

Figure 70. Israel Anti-puncture Hunting Apparel Revenue Growth 2019-2024 (\$ millions)

Figure 71. Turkey Anti-puncture Hunting Apparel Revenue Growth 2019-2024 (\$ millions)

Figure 72. GCC Countries Anti-puncture Hunting Apparel Revenue Growth 2019-2024



(\$ millions)

Figure 73. Manufacturing Cost Structure Analysis of Anti-puncture Hunting Apparel in 2023

Figure 74. Manufacturing Process Analysis of Anti-puncture Hunting Apparel

Figure 75. Industry Chain Structure of Anti-puncture Hunting Apparel

Figure 76. Channels of Distribution

Figure 77. Global Anti-puncture Hunting Apparel Sales Market Forecast by Region (2025-2030)

Figure 78. Global Anti-puncture Hunting Apparel Revenue Market Share Forecast by Region (2025-2030)

Figure 79. Global Anti-puncture Hunting Apparel Sales Market Share Forecast by Type (2025-2030)

Figure 80. Global Anti-puncture Hunting Apparel Revenue Market Share Forecast by Type (2025-2030)

Figure 81. Global Anti-puncture Hunting Apparel Sales Market Share Forecast by Application (2025-2030)

Figure 82. Global Anti-puncture Hunting Apparel Revenue Market Share Forecast by Application (2025-2030)



I would like to order

Product name: Global Anti-puncture Hunting Apparel Market Growth 2024-2030

Product link: https://marketpublishers.com/r/G375EDD98E7BEN.html

Price: US\$ 3,660.00 (Single User License / Electronic Delivery)

If you want to order Corporate License or Hard Copy, please, contact our Customer

Service:

info@marketpublishers.com

Payment

First name:

To pay by Credit Card (Visa, MasterCard, American Express, PayPal), please, click button on product page https://marketpublishers.com/r/G375EDD98E7BEN.html

To pay by Wire Transfer, please, fill in your contact details in the form below:

Last name:	
Email:	
Company:	
Address:	
City:	
Zip code:	
Country:	
Tel:	
Fax:	
Your message:	
	**All fields are required
	Custumer signature

Please, note that by ordering from marketpublishers.com you are agreeing to our Terms & Conditions at https://marketpublishers.com/docs/terms.html

To place an order via fax simply print this form, fill in the information below and fax the completed form to +44 20 7900 3970