

Global Anti-noise Earplugs Market Growth 2024-2030

https://marketpublishers.com/r/G6E85645B79CEN.html

Date: February 2024

Pages: 156

Price: US\$ 3,660.00 (Single User License)

ID: G6E85645B79CEN

Abstracts

The report requires updating with new data and is sent in 48 hours after order is placed.

According to our LPI (LP Information) latest study, the global Anti-noise Earplugs market size was valued at US\$ 1048.5 million in 2023. With growing demand in downstream market, the Anti-noise Earplugs is forecast to a readjusted size of US\$ 1701.1 million by 2030 with a CAGR of 7.2% during review period.

The research report highlights the growth potential of the global Anti-noise Earplugs market. Anti-noise Earplugs are expected to show stable growth in the future market. However, product differentiation, reducing costs, and supply chain optimization remain crucial for the widespread adoption of Anti-noise Earplugs. Market players need to invest in research and development, forge strategic partnerships, and align their offerings with evolving consumer preferences to capitalize on the immense opportunities presented by the Anti-noise Earplugs market.

An earplug is a device that is meant to be inserted in the ear canal to protect the user's ears from loud noises or the intrusion of water, foreign bodies, dust or excessive wind.

Growing Awareness of Hearing Health: Increasing awareness of the detrimental effects of noise pollution on hearing health has led to a rising demand for noise-canceling earplugs. Consumers are seeking effective ways to protect their hearing from loud and harmful sounds in various environments.

Workplace Safety Regulations: In industries with high noise levels, such as construction, manufacturing, and aviation, there are stringent safety regulations that mandate the use of hearing protection. Noise-canceling earplugs provide a convenient and efficient solution for workers to comply with these regulations.



Travel and Commuting: Travelers and commuters often encounter loud and disruptive noises in airports, airplanes, trains, and busy urban areas. Noise-canceling earplugs offer a way to block out unwanted sounds and create a more peaceful travel experience.

Concerts and Events: Attendees of concerts, music festivals, and other events often face exposure to extremely loud music. Noise-canceling earplugs with music filtering capabilities allow users to enjoy the event without compromising their hearing.

Improved Sleep Quality: Noise-canceling earplugs can help improve sleep quality by blocking out ambient noises that may disturb sleep, such as traffic, snoring, or noisy neighbors. The demand for earplugs with sleep-enhancing features has increased as people prioritize better sleep hygiene.

Key Features:

The report on Anti-noise Earplugs market reflects various aspects and provide valuable insights into the industry.

Market Size and Growth: The research report provide an overview of the current size and growth of the Anti-noise Earplugs market. It may include historical data, market segmentation by Type (e.g., Foam Earplugs, Silicone Earplugs), and regional breakdowns.

Market Drivers and Challenges: The report can identify and analyse the factors driving the growth of the Anti-noise Earplugs market, such as government regulations, environmental concerns, technological advancements, and changing consumer preferences. It can also highlight the challenges faced by the industry, including infrastructure limitations, range anxiety, and high upfront costs.

Competitive Landscape: The research report provides analysis of the competitive landscape within the Anti-noise Earplugs market. It includes profiles of key players, their market share, strategies, and product offerings. The report can also highlight emerging players and their potential impact on the market.

Technological Developments: The research report can delve into the latest technological developments in the Anti-noise Earplugs industry. This include advancements in Anti-noise Earplugs technology, Anti-noise Earplugs new entrants, Anti-noise Earplugs new investment, and other innovations that are shaping the future



of Anti-noise Earplugs.

Downstream Procumbent Preference: The report can shed light on customer procumbent behaviour and adoption trends in the Anti-noise Earplugs market. It includes factors influencing customer 'purchasing decisions, preferences for Anti-noise Earplugs product.

Government Policies and Incentives: The research report analyse the impact of government policies and incentives on the Anti-noise Earplugs market. This may include an assessment of regulatory frameworks, subsidies, tax incentives, and other measures aimed at promoting Anti-noise Earplugs market. The report also evaluates the effectiveness of these policies in driving market growth.

Environmental Impact and Sustainability: The research report assess the environmental impact and sustainability aspects of the Anti-noise Earplugs market.

Market Forecasts and Future Outlook: Based on the analysis conducted, the research report provide market forecasts and outlook for the Anti-noise Earplugs industry. This includes projections of market size, growth rates, regional trends, and predictions on technological advancements and policy developments.

Recommendations and Opportunities: The report conclude with recommendations for industry stakeholders, policymakers, and investors. It highlights potential opportunities for market players to capitalize on emerging trends, overcome challenges, and contribute to the growth and development of the Anti-noise Earplugs market.

Market Segmentation:

Anti-noise Earplugs market is split by Type and by Application. For the period 2019-2030, the growth among segments provides accurate calculations and forecasts for consumption value by Type, and by Application in terms of volume and value.

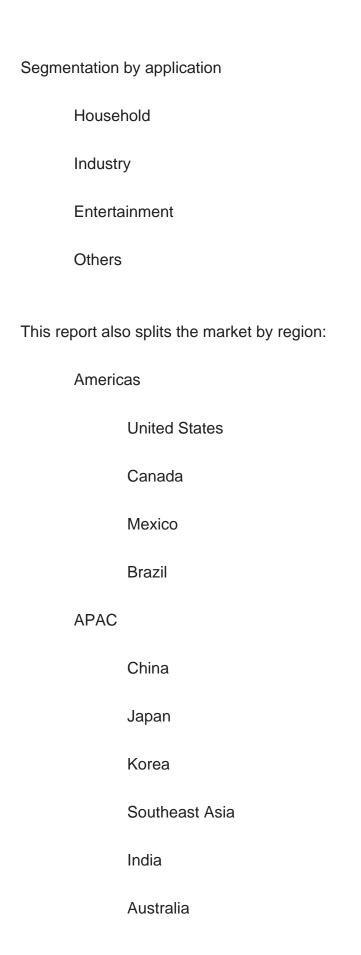
Segmentation by type

Foam Earplugs

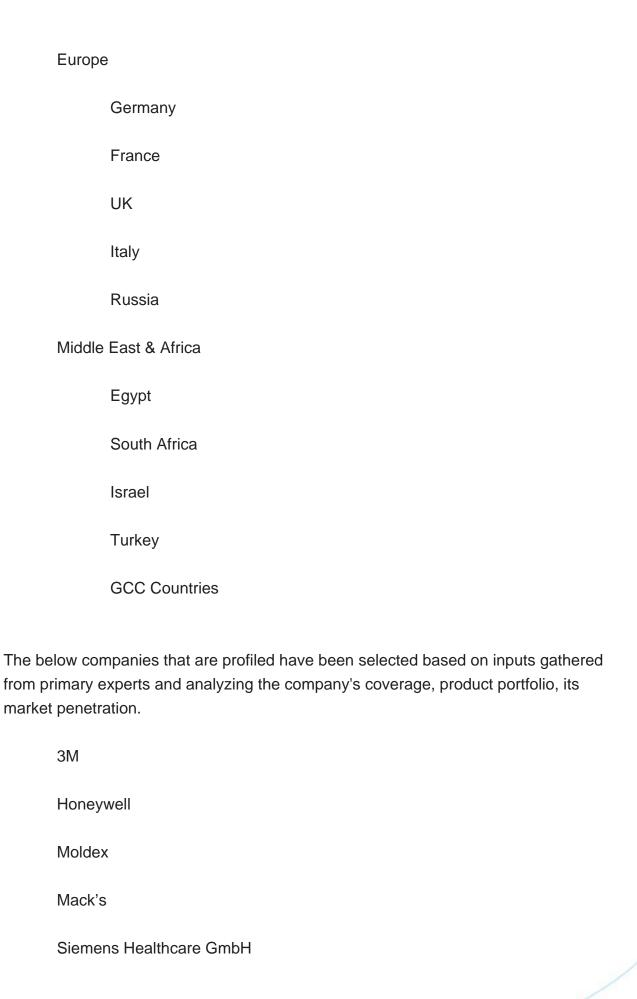
Silicone Earplugs

Wax Earplugs

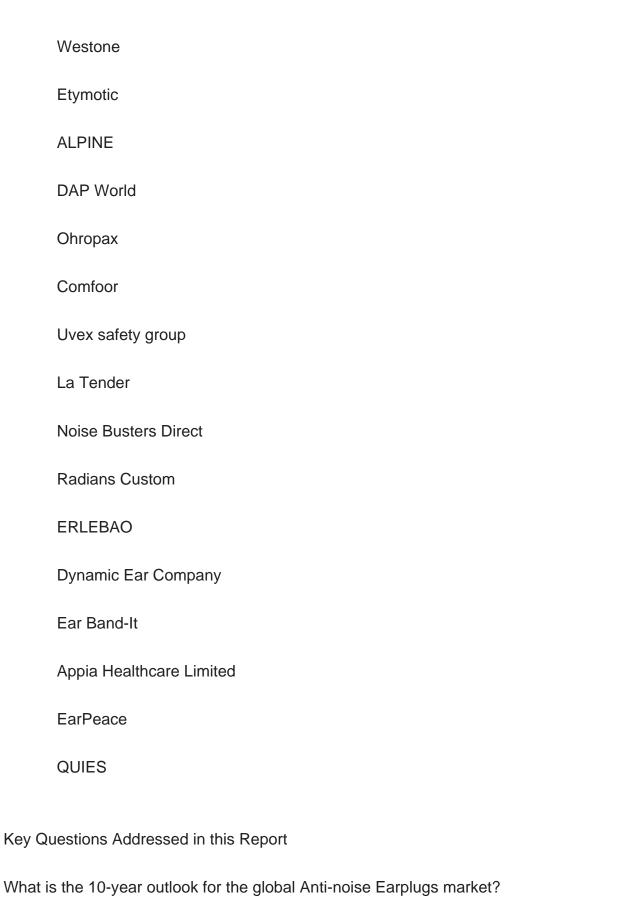












What factors are driving Anti-noise Earplugs market growth, globally and by region?

Global Anti-noise Earplugs Market Growth 2024-2030



Which technologies are poised for the fastest growth by market and region?

How do Anti-noise Earplugs market opportunities vary by end market size?

How does Anti-noise Earplugs break out type, application?



Contents

1 SCOPE OF THE REPORT

- 1.1 Market Introduction
- 1.2 Years Considered
- 1.3 Research Objectives
- 1.4 Market Research Methodology
- 1.5 Research Process and Data Source
- 1.6 Economic Indicators
- 1.7 Currency Considered
- 1.8 Market Estimation Caveats

2 EXECUTIVE SUMMARY

- 2.1 World Market Overview
 - 2.1.1 Global Anti-noise Earplugs Annual Sales 2019-2030
- 2.1.2 World Current & Future Analysis for Anti-noise Earplugs by Geographic Region, 2019, 2023 & 2030
- 2.1.3 World Current & Future Analysis for Anti-noise Earplugs by Country/Region, 2019, 2023 & 2030
- 2.2 Anti-noise Earplugs Segment by Type
 - 2.2.1 Foam Earplugs
 - 2.2.2 Silicone Earplugs
 - 2.2.3 Wax Earplugs
- 2.3 Anti-noise Earplugs Sales by Type
 - 2.3.1 Global Anti-noise Earplugs Sales Market Share by Type (2019-2024)
 - 2.3.2 Global Anti-noise Earplugs Revenue and Market Share by Type (2019-2024)
 - 2.3.3 Global Anti-noise Earplugs Sale Price by Type (2019-2024)
- 2.4 Anti-noise Earplugs Segment by Application
 - 2.4.1 Household
 - 2.4.2 Industry
 - 2.4.3 Entertainment
 - 2.4.4 Others
- 2.5 Anti-noise Earplugs Sales by Application
 - 2.5.1 Global Anti-noise Earplugs Sale Market Share by Application (2019-2024)
- 2.5.2 Global Anti-noise Earplugs Revenue and Market Share by Application (2019-2024)
- 2.5.3 Global Anti-noise Earplugs Sale Price by Application (2019-2024)



3 GLOBAL ANTI-NOISE EARPLUGS BY COMPANY

- 3.1 Global Anti-noise Earplugs Breakdown Data by Company
 - 3.1.1 Global Anti-noise Earplugs Annual Sales by Company (2019-2024)
 - 3.1.2 Global Anti-noise Earplugs Sales Market Share by Company (2019-2024)
- 3.2 Global Anti-noise Earplugs Annual Revenue by Company (2019-2024)
 - 3.2.1 Global Anti-noise Earplugs Revenue by Company (2019-2024)
 - 3.2.2 Global Anti-noise Earplugs Revenue Market Share by Company (2019-2024)
- 3.3 Global Anti-noise Earplugs Sale Price by Company
- 3.4 Key Manufacturers Anti-noise Earplugs Producing Area Distribution, Sales Area, Product Type
- 3.4.1 Key Manufacturers Anti-noise Earplugs Product Location Distribution
- 3.4.2 Players Anti-noise Earplugs Products Offered
- 3.5 Market Concentration Rate Analysis
 - 3.5.1 Competition Landscape Analysis
 - 3.5.2 Concentration Ratio (CR3, CR5 and CR10) & (2019-2024)
- 3.6 New Products and Potential Entrants
- 3.7 Mergers & Acquisitions, Expansion

4 WORLD HISTORIC REVIEW FOR ANTI-NOISE EARPLUGS BY GEOGRAPHIC REGION

- 4.1 World Historic Anti-noise Earplugs Market Size by Geographic Region (2019-2024)
- 4.1.1 Global Anti-noise Earplugs Annual Sales by Geographic Region (2019-2024)
- 4.1.2 Global Anti-noise Earplugs Annual Revenue by Geographic Region (2019-2024)
- 4.2 World Historic Anti-noise Earplugs Market Size by Country/Region (2019-2024)
 - 4.2.1 Global Anti-noise Earplugs Annual Sales by Country/Region (2019-2024)
- 4.2.2 Global Anti-noise Earplugs Annual Revenue by Country/Region (2019-2024)
- 4.3 Americas Anti-noise Earplugs Sales Growth
- 4.4 APAC Anti-noise Earplugs Sales Growth
- 4.5 Europe Anti-noise Earplugs Sales Growth
- 4.6 Middle East & Africa Anti-noise Earplugs Sales Growth

5 AMERICAS

- 5.1 Americas Anti-noise Earplugs Sales by Country
- 5.1.1 Americas Anti-noise Earplugs Sales by Country (2019-2024)
- 5.1.2 Americas Anti-noise Earplugs Revenue by Country (2019-2024)



- 5.2 Americas Anti-noise Earplugs Sales by Type
- 5.3 Americas Anti-noise Earplugs Sales by Application
- 5.4 United States
- 5.5 Canada
- 5.6 Mexico
- 5.7 Brazil

6 APAC

- 6.1 APAC Anti-noise Earplugs Sales by Region
- 6.1.1 APAC Anti-noise Earplugs Sales by Region (2019-2024)
- 6.1.2 APAC Anti-noise Earplugs Revenue by Region (2019-2024)
- 6.2 APAC Anti-noise Earplugs Sales by Type
- 6.3 APAC Anti-noise Earplugs Sales by Application
- 6.4 China
- 6.5 Japan
- 6.6 South Korea
- 6.7 Southeast Asia
- 6.8 India
- 6.9 Australia
- 6.10 China Taiwan

7 EUROPE

- 7.1 Europe Anti-noise Earplugs by Country
- 7.1.1 Europe Anti-noise Earplugs Sales by Country (2019-2024)
- 7.1.2 Europe Anti-noise Earplugs Revenue by Country (2019-2024)
- 7.2 Europe Anti-noise Earplugs Sales by Type
- 7.3 Europe Anti-noise Earplugs Sales by Application
- 7.4 Germany
- 7.5 France
- 7.6 UK
- 7.7 Italy
- 7.8 Russia

8 MIDDLE EAST & AFRICA

- 8.1 Middle East & Africa Anti-noise Earplugs by Country
 - 8.1.1 Middle East & Africa Anti-noise Earplugs Sales by Country (2019-2024)



- 8.1.2 Middle East & Africa Anti-noise Earplugs Revenue by Country (2019-2024)
- 8.2 Middle East & Africa Anti-noise Earplugs Sales by Type
- 8.3 Middle East & Africa Anti-noise Earplugs Sales by Application
- 8.4 Egypt
- 8.5 South Africa
- 8.6 Israel
- 8.7 Turkey
- 8.8 GCC Countries

9 MARKET DRIVERS, CHALLENGES AND TRENDS

- 9.1 Market Drivers & Growth Opportunities
- 9.2 Market Challenges & Risks
- 9.3 Industry Trends

10 MANUFACTURING COST STRUCTURE ANALYSIS

- 10.1 Raw Material and Suppliers
- 10.2 Manufacturing Cost Structure Analysis of Anti-noise Earplugs
- 10.3 Manufacturing Process Analysis of Anti-noise Earplugs
- 10.4 Industry Chain Structure of Anti-noise Earplugs

11 MARKETING, DISTRIBUTORS AND CUSTOMER

- 11.1 Sales Channel
 - 11.1.1 Direct Channels
 - 11.1.2 Indirect Channels
- 11.2 Anti-noise Earplugs Distributors
- 11.3 Anti-noise Earplugs Customer

12 WORLD FORECAST REVIEW FOR ANTI-NOISE EARPLUGS BY GEOGRAPHIC REGION

- 12.1 Global Anti-noise Earplugs Market Size Forecast by Region
 - 12.1.1 Global Anti-noise Earplugs Forecast by Region (2025-2030)
 - 12.1.2 Global Anti-noise Earplugs Annual Revenue Forecast by Region (2025-2030)
- 12.2 Americas Forecast by Country
- 12.3 APAC Forecast by Region
- 12.4 Europe Forecast by Country



- 12.5 Middle East & Africa Forecast by Country
- 12.6 Global Anti-noise Earplugs Forecast by Type
- 12.7 Global Anti-noise Earplugs Forecast by Application

13 KEY PLAYERS ANALYSIS

- 13.1 3M
 - 13.1.1 3M Company Information
 - 13.1.2 3M Anti-noise Earplugs Product Portfolios and Specifications
 - 13.1.3 3M Anti-noise Earplugs Sales, Revenue, Price and Gross Margin (2019-2024)
 - 13.1.4 3M Main Business Overview
 - 13.1.5 3M Latest Developments
- 13.2 Honeywell
- 13.2.1 Honeywell Company Information
- 13.2.2 Honeywell Anti-noise Earplugs Product Portfolios and Specifications
- 13.2.3 Honeywell Anti-noise Earplugs Sales, Revenue, Price and Gross Margin (2019-2024)
 - 13.2.4 Honeywell Main Business Overview
 - 13.2.5 Honeywell Latest Developments
- 13.3 Moldex
 - 13.3.1 Moldex Company Information
 - 13.3.2 Moldex Anti-noise Earplugs Product Portfolios and Specifications
- 13.3.3 Moldex Anti-noise Earplugs Sales, Revenue, Price and Gross Margin (2019-2024)
 - 13.3.4 Moldex Main Business Overview
 - 13.3.5 Moldex Latest Developments
- 13.4 Mack's
 - 13.4.1 Mack's Company Information
 - 13.4.2 Mack's Anti-noise Earplugs Product Portfolios and Specifications
- 13.4.3 Mack's Anti-noise Earplugs Sales, Revenue, Price and Gross Margin (2019-2024)
 - 13.4.4 Mack's Main Business Overview
 - 13.4.5 Mack's Latest Developments
- 13.5 Siemens Healthcare GmbH
 - 13.5.1 Siemens Healthcare GmbH Company Information
- 13.5.2 Siemens Healthcare GmbH Anti-noise Earplugs Product Portfolios and Specifications
- 13.5.3 Siemens Healthcare GmbH Anti-noise Earplugs Sales, Revenue, Price and Gross Margin (2019-2024)



- 13.5.4 Siemens Healthcare GmbH Main Business Overview
- 13.5.5 Siemens Healthcare GmbH Latest Developments
- 13.6 Westone
 - 13.6.1 Westone Company Information
 - 13.6.2 Westone Anti-noise Earplugs Product Portfolios and Specifications
- 13.6.3 Westone Anti-noise Earplugs Sales, Revenue, Price and Gross Margin (2019-2024)
 - 13.6.4 Westone Main Business Overview
 - 13.6.5 Westone Latest Developments
- 13.7 Etymotic
- 13.7.1 Etymotic Company Information
- 13.7.2 Etymotic Anti-noise Earplugs Product Portfolios and Specifications
- 13.7.3 Etymotic Anti-noise Earplugs Sales, Revenue, Price and Gross Margin (2019-2024)
 - 13.7.4 Etymotic Main Business Overview
 - 13.7.5 Etymotic Latest Developments
- **13.8 ALPINE**
 - 13.8.1 ALPINE Company Information
 - 13.8.2 ALPINE Anti-noise Earplugs Product Portfolios and Specifications
- 13.8.3 ALPINE Anti-noise Earplugs Sales, Revenue, Price and Gross Margin (2019-2024)
 - 13.8.4 ALPINE Main Business Overview
 - 13.8.5 ALPINE Latest Developments
- 13.9 DAP World
 - 13.9.1 DAP World Company Information
 - 13.9.2 DAP World Anti-noise Earplugs Product Portfolios and Specifications
- 13.9.3 DAP World Anti-noise Earplugs Sales, Revenue, Price and Gross Margin (2019-2024)
 - 13.9.4 DAP World Main Business Overview
 - 13.9.5 DAP World Latest Developments
- 13.10 Ohropax
 - 13.10.1 Ohropax Company Information
 - 13.10.2 Ohropax Anti-noise Earplugs Product Portfolios and Specifications
- 13.10.3 Ohropax Anti-noise Earplugs Sales, Revenue, Price and Gross Margin (2019-2024)
 - 13.10.4 Ohropax Main Business Overview
 - 13.10.5 Ohropax Latest Developments
- 13.11 Comfoor
- 13.11.1 Comfoor Company Information



- 13.11.2 Comfoor Anti-noise Earplugs Product Portfolios and Specifications
- 13.11.3 Comfoor Anti-noise Earplugs Sales, Revenue, Price and Gross Margin (2019-2024)
 - 13.11.4 Comfoor Main Business Overview
 - 13.11.5 Comfoor Latest Developments
- 13.12 Uvex safety group
 - 13.12.1 Uvex safety group Company Information
 - 13.12.2 Uvex safety group Anti-noise Earplugs Product Portfolios and Specifications
- 13.12.3 Uvex safety group Anti-noise Earplugs Sales, Revenue, Price and Gross Margin (2019-2024)
 - 13.12.4 Uvex safety group Main Business Overview
 - 13.12.5 Uvex safety group Latest Developments
- 13.13 La Tender
 - 13.13.1 La Tender Company Information
 - 13.13.2 La Tender Anti-noise Earplugs Product Portfolios and Specifications
- 13.13.3 La Tender Anti-noise Earplugs Sales, Revenue, Price and Gross Margin (2019-2024)
 - 13.13.4 La Tender Main Business Overview
 - 13.13.5 La Tender Latest Developments
- 13.14 Noise Busters Direct
 - 13.14.1 Noise Busters Direct Company Information
 - 13.14.2 Noise Busters Direct Anti-noise Earplugs Product Portfolios and Specifications
- 13.14.3 Noise Busters Direct Anti-noise Earplugs Sales, Revenue, Price and Gross Margin (2019-2024)
 - 13.14.4 Noise Busters Direct Main Business Overview
 - 13.14.5 Noise Busters Direct Latest Developments
- 13.15 Radians Custom
- 13.15.1 Radians Custom Company Information
- 13.15.2 Radians Custom Anti-noise Earplugs Product Portfolios and Specifications
- 13.15.3 Radians Custom Anti-noise Earplugs Sales, Revenue, Price and Gross Margin (2019-2024)
 - 13.15.4 Radians Custom Main Business Overview
 - 13.15.5 Radians Custom Latest Developments
- **13.16 ERLEBAO**
- 13.16.1 ERLEBAO Company Information
- 13.16.2 ERLEBAO Anti-noise Earplugs Product Portfolios and Specifications
- 13.16.3 ERLEBAO Anti-noise Earplugs Sales, Revenue, Price and Gross Margin (2019-2024)
 - 13.16.4 ERLEBAO Main Business Overview



- 13.16.5 ERLEBAO Latest Developments
- 13.17 Dynamic Ear Company
 - 13.17.1 Dynamic Ear Company Company Information
- 13.17.2 Dynamic Ear Company Anti-noise Earplugs Product Portfolios and Specifications
- 13.17.3 Dynamic Ear Company Anti-noise Earplugs Sales, Revenue, Price and Gross Margin (2019-2024)
 - 13.17.4 Dynamic Ear Company Main Business Overview
 - 13.17.5 Dynamic Ear Company Latest Developments
- 13.18 Ear Band-It
 - 13.18.1 Ear Band-It Company Information
- 13.18.2 Ear Band-It Anti-noise Earplugs Product Portfolios and Specifications
- 13.18.3 Ear Band-It Anti-noise Earplugs Sales, Revenue, Price and Gross Margin (2019-2024)
 - 13.18.4 Ear Band-It Main Business Overview
 - 13.18.5 Ear Band-It Latest Developments
- 13.19 Appia Healthcare Limited
- 13.19.1 Appia Healthcare Limited Company Information
- 13.19.2 Appia Healthcare Limited Anti-noise Earplugs Product Portfolios and Specifications
- 13.19.3 Appia Healthcare Limited Anti-noise Earplugs Sales, Revenue, Price and Gross Margin (2019-2024)
 - 13.19.4 Appia Healthcare Limited Main Business Overview
 - 13.19.5 Appia Healthcare Limited Latest Developments
- 13.20 EarPeace
 - 13.20.1 EarPeace Company Information
 - 13.20.2 EarPeace Anti-noise Earplugs Product Portfolios and Specifications
- 13.20.3 EarPeace Anti-noise Earplugs Sales, Revenue, Price and Gross Margin (2019-2024)
 - 13.20.4 EarPeace Main Business Overview
 - 13.20.5 EarPeace Latest Developments
- 13.21 QUIES
 - 13.21.1 QUIES Company Information
 - 13.21.2 QUIES Anti-noise Earplugs Product Portfolios and Specifications
- 13.21.3 QUIES Anti-noise Earplugs Sales, Revenue, Price and Gross Margin (2019-2024)
 - 13.21.4 QUIES Main Business Overview
 - 13.21.5 QUIES Latest Developments



14 RESEARCH FINDINGS AND CONCLUSION



List Of Tables

LIST OF TABLES

- Table 1. Anti-noise Earplugs Annual Sales CAGR by Geographic Region (2019, 2023 &
- 2030) & (\$ millions)
- Table 2. Anti-noise Earplugs Annual Sales CAGR by Country/Region (2019, 2023 &
- 2030) & (\$ millions)
- Table 3. Major Players of Foam Earplugs
- Table 4. Major Players of Silicone Earplugs
- Table 5. Major Players of Wax Earplugs
- Table 6. Global Anti-noise Earplugs Sales by Type (2019-2024) & (K Units)
- Table 7. Global Anti-noise Earplugs Sales Market Share by Type (2019-2024)
- Table 8. Global Anti-noise Earplugs Revenue by Type (2019-2024) & (\$ million)
- Table 9. Global Anti-noise Earplugs Revenue Market Share by Type (2019-2024)
- Table 10. Global Anti-noise Earplugs Sale Price by Type (2019-2024) & (USD/Unit)
- Table 11. Global Anti-noise Earplugs Sales by Application (2019-2024) & (K Units)
- Table 12. Global Anti-noise Earplugs Sales Market Share by Application (2019-2024)
- Table 13. Global Anti-noise Earplugs Revenue by Application (2019-2024)
- Table 14. Global Anti-noise Earplugs Revenue Market Share by Application (2019-2024)
- Table 15. Global Anti-noise Earplugs Sale Price by Application (2019-2024) & (USD/Unit)
- Table 16. Global Anti-noise Earplugs Sales by Company (2019-2024) & (K Units)
- Table 17. Global Anti-noise Earplugs Sales Market Share by Company (2019-2024)
- Table 18. Global Anti-noise Earplugs Revenue by Company (2019-2024) (\$ Millions)
- Table 19. Global Anti-noise Earplugs Revenue Market Share by Company (2019-2024)
- Table 20. Global Anti-noise Earplugs Sale Price by Company (2019-2024) & (USD/Unit)
- Table 21. Key Manufacturers Anti-noise Earplugs Producing Area Distribution and Sales Area
- Table 22. Players Anti-noise Earplugs Products Offered
- Table 23. Anti-noise Earplugs Concentration Ratio (CR3, CR5 and CR10) & (2019-2024)
- Table 24. New Products and Potential Entrants
- Table 25. Mergers & Acquisitions, Expansion
- Table 26. Global Anti-noise Earplugs Sales by Geographic Region (2019-2024) & (K Units)
- Table 27. Global Anti-noise Earplugs Sales Market Share Geographic Region (2019-2024)



- Table 28. Global Anti-noise Earplugs Revenue by Geographic Region (2019-2024) & (\$ millions)
- Table 29. Global Anti-noise Earplugs Revenue Market Share by Geographic Region (2019-2024)
- Table 30. Global Anti-noise Earplugs Sales by Country/Region (2019-2024) & (K Units)
- Table 31. Global Anti-noise Earplugs Sales Market Share by Country/Region (2019-2024)
- Table 32. Global Anti-noise Earplugs Revenue by Country/Region (2019-2024) & (\$ millions)
- Table 33. Global Anti-noise Earplugs Revenue Market Share by Country/Region (2019-2024)
- Table 34. Americas Anti-noise Earplugs Sales by Country (2019-2024) & (K Units)
- Table 35. Americas Anti-noise Earplugs Sales Market Share by Country (2019-2024)
- Table 36. Americas Anti-noise Earplugs Revenue by Country (2019-2024) & (\$ Millions)
- Table 37. Americas Anti-noise Earplugs Revenue Market Share by Country (2019-2024)
- Table 38. Americas Anti-noise Earplugs Sales by Type (2019-2024) & (K Units)
- Table 39. Americas Anti-noise Earplugs Sales by Application (2019-2024) & (K Units)
- Table 40. APAC Anti-noise Earplugs Sales by Region (2019-2024) & (K Units)
- Table 41. APAC Anti-noise Earplugs Sales Market Share by Region (2019-2024)
- Table 42. APAC Anti-noise Earplugs Revenue by Region (2019-2024) & (\$ Millions)
- Table 43. APAC Anti-noise Earplugs Revenue Market Share by Region (2019-2024)
- Table 44. APAC Anti-noise Earplugs Sales by Type (2019-2024) & (K Units)
- Table 45. APAC Anti-noise Earplugs Sales by Application (2019-2024) & (K Units)
- Table 46. Europe Anti-noise Earplugs Sales by Country (2019-2024) & (K Units)
- Table 47. Europe Anti-noise Earplugs Sales Market Share by Country (2019-2024)
- Table 48. Europe Anti-noise Earplugs Revenue by Country (2019-2024) & (\$ Millions)
- Table 49. Europe Anti-noise Earplugs Revenue Market Share by Country (2019-2024)
- Table 50. Europe Anti-noise Earplugs Sales by Type (2019-2024) & (K Units)
- Table 51. Europe Anti-noise Earplugs Sales by Application (2019-2024) & (K Units)
- Table 52. Middle East & Africa Anti-noise Earplugs Sales by Country (2019-2024) & (K Units)
- Table 53. Middle East & Africa Anti-noise Earplugs Sales Market Share by Country (2019-2024)
- Table 54. Middle East & Africa Anti-noise Earplugs Revenue by Country (2019-2024) & (\$ Millions)
- Table 55. Middle East & Africa Anti-noise Earplugs Revenue Market Share by Country (2019-2024)
- Table 56. Middle East & Africa Anti-noise Earplugs Sales by Type (2019-2024) & (K Units)



- Table 57. Middle East & Africa Anti-noise Earplugs Sales by Application (2019-2024) & (K Units)
- Table 58. Key Market Drivers & Growth Opportunities of Anti-noise Earplugs
- Table 59. Key Market Challenges & Risks of Anti-noise Earplugs
- Table 60. Key Industry Trends of Anti-noise Earplugs
- Table 61. Anti-noise Earplugs Raw Material
- Table 62. Key Suppliers of Raw Materials
- Table 63. Anti-noise Earplugs Distributors List
- Table 64. Anti-noise Earplugs Customer List
- Table 65. Global Anti-noise Earplugs Sales Forecast by Region (2025-2030) & (K Units)
- Table 66. Global Anti-noise Earplugs Revenue Forecast by Region (2025-2030) & (\$ millions)
- Table 67. Americas Anti-noise Earplugs Sales Forecast by Country (2025-2030) & (K Units)
- Table 68. Americas Anti-noise Earplugs Revenue Forecast by Country (2025-2030) & (\$ millions)
- Table 69. APAC Anti-noise Earplugs Sales Forecast by Region (2025-2030) & (K Units)
- Table 70. APAC Anti-noise Earplugs Revenue Forecast by Region (2025-2030) & (\$ millions)
- Table 71. Europe Anti-noise Earplugs Sales Forecast by Country (2025-2030) & (K Units)
- Table 72. Europe Anti-noise Earplugs Revenue Forecast by Country (2025-2030) & (\$ millions)
- Table 73. Middle East & Africa Anti-noise Earplugs Sales Forecast by Country (2025-2030) & (K Units)
- Table 74. Middle East & Africa Anti-noise Earplugs Revenue Forecast by Country (2025-2030) & (\$ millions)
- Table 75. Global Anti-noise Earplugs Sales Forecast by Type (2025-2030) & (K Units)
- Table 76. Global Anti-noise Earplugs Revenue Forecast by Type (2025-2030) & (\$ Millions)
- Table 77. Global Anti-noise Earplugs Sales Forecast by Application (2025-2030) & (K Units)
- Table 78. Global Anti-noise Earplugs Revenue Forecast by Application (2025-2030) & (\$ Millions)
- Table 79. 3M Basic Information, Anti-noise Earplugs Manufacturing Base, Sales Area and Its Competitors
- Table 80. 3M Anti-noise Earplugs Product Portfolios and Specifications
- Table 81. 3M Anti-noise Earplugs Sales (K Units), Revenue (\$ Million), Price (USD/Unit) and Gross Margin (2019-2024)



- Table 82. 3M Main Business
- Table 83. 3M Latest Developments
- Table 84. Honeywell Basic Information, Anti-noise Earplugs Manufacturing Base, Sales Area and Its Competitors
- Table 85. Honeywell Anti-noise Earplugs Product Portfolios and Specifications
- Table 86. Honeywell Anti-noise Earplugs Sales (K Units), Revenue (\$ Million), Price (USD/Unit) and Gross Margin (2019-2024)
- Table 87. Honeywell Main Business
- Table 88. Honeywell Latest Developments
- Table 89. Moldex Basic Information, Anti-noise Earplugs Manufacturing Base, Sales Area and Its Competitors
- Table 90. Moldex Anti-noise Earplugs Product Portfolios and Specifications
- Table 91. Moldex Anti-noise Earplugs Sales (K Units), Revenue (\$ Million), Price (USD/Unit) and Gross Margin (2019-2024)
- Table 92. Moldex Main Business
- Table 93. Moldex Latest Developments
- Table 94. Mack's Basic Information, Anti-noise Earplugs Manufacturing Base, Sales Area and Its Competitors
- Table 95. Mack's Anti-noise Earplugs Product Portfolios and Specifications
- Table 96. Mack's Anti-noise Earplugs Sales (K Units), Revenue (\$ Million), Price (USD/Unit) and Gross Margin (2019-2024)
- Table 97. Mack's Main Business
- Table 98. Mack's Latest Developments
- Table 99. Siemens Healthcare GmbH Basic Information, Anti-noise Earplugs

Manufacturing Base, Sales Area and Its Competitors

- Table 100. Siemens Healthcare GmbH Anti-noise Earplugs Product Portfolios and Specifications
- Table 101. Siemens Healthcare GmbH Anti-noise Earplugs Sales (K Units), Revenue (\$ Million), Price (USD/Unit) and Gross Margin (2019-2024)
- Table 102. Siemens Healthcare GmbH Main Business
- Table 103. Siemens Healthcare GmbH Latest Developments
- Table 104. Westone Basic Information, Anti-noise Earplugs Manufacturing Base, Sales Area and Its Competitors
- Table 105. Westone Anti-noise Earplugs Product Portfolios and Specifications
- Table 106. Westone Anti-noise Earplugs Sales (K Units), Revenue (\$ Million), Price (USD/Unit) and Gross Margin (2019-2024)
- Table 107. Westone Main Business
- Table 108. Westone Latest Developments
- Table 109. Etymotic Basic Information, Anti-noise Earplugs Manufacturing Base, Sales



Area and Its Competitors

Table 110. Etymotic Anti-noise Earplugs Product Portfolios and Specifications

Table 111. Etymotic Anti-noise Earplugs Sales (K Units), Revenue (\$ Million), Price (USD/Unit) and Gross Margin (2019-2024)

Table 112. Etymotic Main Business

Table 113. Etymotic Latest Developments

Table 114. ALPINE Basic Information, Anti-noise Earplugs Manufacturing Base, Sales Area and Its Competitors

Table 115. ALPINE Anti-noise Earplugs Product Portfolios and Specifications

Table 116. ALPINE Anti-noise Earplugs Sales (K Units), Revenue (\$ Million), Price (USD/Unit) and Gross Margin (2019-2024)

Table 117. ALPINE Main Business

Table 118. ALPINE Latest Developments

Table 119. DAP World Basic Information, Anti-noise Earplugs Manufacturing Base,

Sales Area and Its Competitors

Table 120. DAP World Anti-noise Earplugs Product Portfolios and Specifications

Table 121. DAP World Anti-noise Earplugs Sales (K Units), Revenue (\$ Million), Price (USD/Unit) and Gross Margin (2019-2024)

Table 122. DAP World Main Business

Table 123. DAP World Latest Developments

Table 124. Ohropax Basic Information, Anti-noise Earplugs Manufacturing Base, Sales Area and Its Competitors

Table 125. Ohropax Anti-noise Earplugs Product Portfolios and Specifications

Table 126. Ohropax Anti-noise Earplugs Sales (K Units), Revenue (\$ Million), Price (USD/Unit) and Gross Margin (2019-2024)

Table 127. Ohropax Main Business

Table 128. Ohropax Latest Developments

Table 129. Comfoor Basic Information, Anti-noise Earplugs Manufacturing Base, Sales Area and Its Competitors

Table 130. Comfoor Anti-noise Earplugs Product Portfolios and Specifications

Table 131. Comfoor Anti-noise Earplugs Sales (K Units), Revenue (\$ Million), Price (USD/Unit) and Gross Margin (2019-2024)

Table 132. Comfoor Main Business

Table 133. Comfoor Latest Developments

Table 134. Uvex safety group Basic Information, Anti-noise Earplugs Manufacturing

Base, Sales Area and Its Competitors

Table 135. Uvex safety group Anti-noise Earplugs Product Portfolios and Specifications

Table 136. Uvex safety group Anti-noise Earplugs Sales (K Units), Revenue (\$ Million),

Price (USD/Unit) and Gross Margin (2019-2024)



Table 137. Uvex safety group Main Business

Table 138. Uvex safety group Latest Developments

Table 139. La Tender Basic Information, Anti-noise Earplugs Manufacturing Base,

Sales Area and Its Competitors

Table 140. La Tender Anti-noise Earplugs Product Portfolios and Specifications

Table 141. La Tender Anti-noise Earplugs Sales (K Units), Revenue (\$ Million), Price

(USD/Unit) and Gross Margin (2019-2024)

Table 142. La Tender Main Business

Table 143. La Tender Latest Developments

Table 144. Noise Busters Direct Basic Information, Anti-noise Earplugs Manufacturing

Base, Sales Area and Its Competitors

Table 145. Noise Busters Direct Anti-noise Earplugs Product Portfolios and

Specifications

Table 146. Noise Busters Direct Anti-noise Earplugs Sales (K Units), Revenue (\$

Million), Price (USD/Unit) and Gross Margin (2019-2024)

Table 147. Noise Busters Direct Main Business

Table 148. Noise Busters Direct Latest Developments

Table 149. Radians Custom Basic Information, Anti-noise Earplugs Manufacturing

Base, Sales Area and Its Competitors

Table 150. Radians Custom Anti-noise Earplugs Product Portfolios and Specifications

Table 151. Radians Custom Anti-noise Earplugs Sales (K Units), Revenue (\$ Million),

Price (USD/Unit) and Gross Margin (2019-2024)

Table 152. Radians Custom Main Business

Table 153. Radians Custom Latest Developments

Table 154. ERLEBAO Basic Information, Anti-noise Earplugs Manufacturing Base,

Sales Area and Its Competitors

Table 155. ERLEBAO Anti-noise Earplugs Product Portfolios and Specifications

Table 156. ERLEBAO Anti-noise Earplugs Sales (K Units), Revenue (\$ Million), Price

(USD/Unit) and Gross Margin (2019-2024)

Table 157. ERLEBAO Main Business

Table 158. ERLEBAO Latest Developments

Table 159. Dynamic Ear Company Basic Information, Anti-noise Earplugs

Manufacturing Base, Sales Area and Its Competitors

Table 160. Dynamic Ear Company Anti-noise Earplugs Product Portfolios and

Specifications

Table 161. Dynamic Ear Company Anti-noise Earplugs Sales (K Units), Revenue (\$

Million), Price (USD/Unit) and Gross Margin (2019-2024)

Table 162. Dynamic Ear Company Main Business

Table 163. Dynamic Ear Company Latest Developments



Table 164. Ear Band-It Basic Information, Anti-noise Earplugs Manufacturing Base, Sales Area and Its Competitors

Table 165. Ear Band-It Anti-noise Earplugs Product Portfolios and Specifications

Table 166. Ear Band-It Anti-noise Earplugs Sales (K Units), Revenue (\$ Million), Price (USD/Unit) and Gross Margin (2019-2024)

Table 167. Ear Band-It Main Business

Table 168. Ear Band-It Latest Developments

Table 169. Appia Healthcare Limited Basic Information, Anti-noise Earplugs

Manufacturing Base, Sales Area and Its Competitors

Table 170. Appia Healthcare Limited Anti-noise Earplugs Product Portfolios and Specifications

Table 171. Appia Healthcare Limited Anti-noise Earplugs Sales (K Units), Revenue (\$ Million), Price (USD/Unit) and Gross Margin (2019-2024)

Table 172. Appia Healthcare Limited Main Business

Table 173. Appia Healthcare Limited Latest Developments

Table 174. EarPeace Basic Information, Anti-noise Earplugs Manufacturing Base, Sales Area and Its Competitors

Table 175. EarPeace Anti-noise Earplugs Product Portfolios and Specifications

Table 176. EarPeace Anti-noise Earplugs Sales (K Units), Revenue (\$ Million), Price (USD/Unit) and Gross Margin (2019-2024)

Table 177. EarPeace Main Business

Table 178. EarPeace Latest Developments

Table 179. QUIES Basic Information, Anti-noise Earplugs Manufacturing Base, Sales Area and Its Competitors

Table 180. QUIES Anti-noise Earplugs Product Portfolios and Specifications

Table 181. QUIES Anti-noise Earplugs Sales (K Units), Revenue (\$ Million), Price

(USD/Unit) and Gross Margin (2019-2024)

Table 182. QUIES Main Business

Table 183. QUIES Latest Developments



List Of Figures

LIST OF FIGURES

- Figure 1. Picture of Anti-noise Earplugs
- Figure 2. Anti-noise Earplugs Report Years Considered
- Figure 3. Research Objectives
- Figure 4. Research Methodology
- Figure 5. Research Process and Data Source
- Figure 6. Global Anti-noise Earplugs Sales Growth Rate 2019-2030 (K Units)
- Figure 7. Global Anti-noise Earplugs Revenue Growth Rate 2019-2030 (\$ Millions)
- Figure 8. Anti-noise Earplugs Sales by Region (2019, 2023 & 2030) & (\$ Millions)
- Figure 9. Product Picture of Foam Earplugs
- Figure 10. Product Picture of Silicone Earplugs
- Figure 11. Product Picture of Wax Earplugs
- Figure 12. Global Anti-noise Earplugs Sales Market Share by Type in 2023
- Figure 13. Global Anti-noise Earplugs Revenue Market Share by Type (2019-2024)
- Figure 14. Anti-noise Earplugs Consumed in Household
- Figure 15. Global Anti-noise Earplugs Market: Household (2019-2024) & (K Units)
- Figure 16. Anti-noise Earplugs Consumed in Industry
- Figure 17. Global Anti-noise Earplugs Market: Industry (2019-2024) & (K Units)
- Figure 18. Anti-noise Earplugs Consumed in Entertainment
- Figure 19. Global Anti-noise Earplugs Market: Entertainment (2019-2024) & (K Units)
- Figure 20. Anti-noise Earplugs Consumed in Others
- Figure 21. Global Anti-noise Earplugs Market: Others (2019-2024) & (K Units)
- Figure 22. Global Anti-noise Earplugs Sales Market Share by Application (2023)
- Figure 23. Global Anti-noise Earplugs Revenue Market Share by Application in 2023
- Figure 24. Anti-noise Earplugs Sales Market by Company in 2023 (K Units)
- Figure 25. Global Anti-noise Earplugs Sales Market Share by Company in 2023
- Figure 26. Anti-noise Earplugs Revenue Market by Company in 2023 (\$ Million)
- Figure 27. Global Anti-noise Earplugs Revenue Market Share by Company in 2023
- Figure 28. Global Anti-noise Earplugs Sales Market Share by Geographic Region (2019-2024)
- Figure 29. Global Anti-noise Earplugs Revenue Market Share by Geographic Region in 2023
- Figure 30. Americas Anti-noise Earplugs Sales 2019-2024 (K Units)
- Figure 31. Americas Anti-noise Earplugs Revenue 2019-2024 (\$ Millions)
- Figure 32. APAC Anti-noise Earplugs Sales 2019-2024 (K Units)
- Figure 33. APAC Anti-noise Earplugs Revenue 2019-2024 (\$ Millions)



- Figure 34. Europe Anti-noise Earplugs Sales 2019-2024 (K Units)
- Figure 35. Europe Anti-noise Earplugs Revenue 2019-2024 (\$ Millions)
- Figure 36. Middle East & Africa Anti-noise Earplugs Sales 2019-2024 (K Units)
- Figure 37. Middle East & Africa Anti-noise Earplugs Revenue 2019-2024 (\$ Millions)
- Figure 38. Americas Anti-noise Earplugs Sales Market Share by Country in 2023
- Figure 39. Americas Anti-noise Earplugs Revenue Market Share by Country in 2023
- Figure 40. Americas Anti-noise Earplugs Sales Market Share by Type (2019-2024)
- Figure 41. Americas Anti-noise Earplugs Sales Market Share by Application (2019-2024)
- Figure 42. United States Anti-noise Earplugs Revenue Growth 2019-2024 (\$ Millions)
- Figure 43. Canada Anti-noise Earplugs Revenue Growth 2019-2024 (\$ Millions)
- Figure 44. Mexico Anti-noise Earplugs Revenue Growth 2019-2024 (\$ Millions)
- Figure 45. Brazil Anti-noise Earplugs Revenue Growth 2019-2024 (\$ Millions)
- Figure 46. APAC Anti-noise Earplugs Sales Market Share by Region in 2023
- Figure 47. APAC Anti-noise Earplugs Revenue Market Share by Regions in 2023
- Figure 48. APAC Anti-noise Earplugs Sales Market Share by Type (2019-2024)
- Figure 49. APAC Anti-noise Earplugs Sales Market Share by Application (2019-2024)
- Figure 50. China Anti-noise Earplugs Revenue Growth 2019-2024 (\$ Millions)
- Figure 51. Japan Anti-noise Earplugs Revenue Growth 2019-2024 (\$ Millions)
- Figure 52. South Korea Anti-noise Earplugs Revenue Growth 2019-2024 (\$ Millions)
- Figure 53. Southeast Asia Anti-noise Earplugs Revenue Growth 2019-2024 (\$ Millions)
- Figure 54. India Anti-noise Earplugs Revenue Growth 2019-2024 (\$ Millions)
- Figure 55. Australia Anti-noise Earplugs Revenue Growth 2019-2024 (\$ Millions)
- Figure 56. China Taiwan Anti-noise Earplugs Revenue Growth 2019-2024 (\$ Millions)
- Figure 57. Europe Anti-noise Earplugs Sales Market Share by Country in 2023
- Figure 58. Europe Anti-noise Earplugs Revenue Market Share by Country in 2023
- Figure 59. Europe Anti-noise Earplugs Sales Market Share by Type (2019-2024)
- Figure 60. Europe Anti-noise Earplugs Sales Market Share by Application (2019-2024)
- Figure 61. Germany Anti-noise Earplugs Revenue Growth 2019-2024 (\$ Millions)
- Figure 62. France Anti-noise Earplugs Revenue Growth 2019-2024 (\$ Millions)
- Figure 63. UK Anti-noise Earplugs Revenue Growth 2019-2024 (\$ Millions)
- Figure 64. Italy Anti-noise Earplugs Revenue Growth 2019-2024 (\$ Millions)
- Figure 65. Russia Anti-noise Earplugs Revenue Growth 2019-2024 (\$ Millions)
- Figure 66. Middle East & Africa Anti-noise Earplugs Sales Market Share by Country in 2023
- Figure 67. Middle East & Africa Anti-noise Earplugs Revenue Market Share by Country in 2023
- Figure 68. Middle East & Africa Anti-noise Earplugs Sales Market Share by Type (2019-2024)



- Figure 69. Middle East & Africa Anti-noise Earplugs Sales Market Share by Application (2019-2024)
- Figure 70. Egypt Anti-noise Earplugs Revenue Growth 2019-2024 (\$ Millions)
- Figure 71. South Africa Anti-noise Earplugs Revenue Growth 2019-2024 (\$ Millions)
- Figure 72. Israel Anti-noise Earplugs Revenue Growth 2019-2024 (\$ Millions)
- Figure 73. Turkey Anti-noise Earplugs Revenue Growth 2019-2024 (\$ Millions)
- Figure 74. GCC Country Anti-noise Earplugs Revenue Growth 2019-2024 (\$ Millions)
- Figure 75. Manufacturing Cost Structure Analysis of Anti-noise Earplugs in 2023
- Figure 76. Manufacturing Process Analysis of Anti-noise Earplugs
- Figure 77. Industry Chain Structure of Anti-noise Earplugs
- Figure 78. Channels of Distribution
- Figure 79. Global Anti-noise Earplugs Sales Market Forecast by Region (2025-2030)
- Figure 80. Global Anti-noise Earplugs Revenue Market Share Forecast by Region (2025-2030)
- Figure 81. Global Anti-noise Earplugs Sales Market Share Forecast by Type (2025-2030)
- Figure 82. Global Anti-noise Earplugs Revenue Market Share Forecast by Type (2025-2030)
- Figure 83. Global Anti-noise Earplugs Sales Market Share Forecast by Application (2025-2030)
- Figure 84. Global Anti-noise Earplugs Revenue Market Share Forecast by Application (2025-2030)



I would like to order

Product name: Global Anti-noise Earplugs Market Growth 2024-2030

Product link: https://marketpublishers.com/r/G6E85645B79CEN.html

Price: US\$ 3,660.00 (Single User License / Electronic Delivery)

If you want to order Corporate License or Hard Copy, please, contact our Customer

Service:

info@marketpublishers.com

Payment

To pay by Credit Card (Visa, MasterCard, American Express, PayPal), please, click button on product page https://marketpublishers.com/r/G6E85645B79CEN.html

To pay by Wire Transfer, please, fill in your contact details in the form below:

First name:	
Last name:	
Email:	
Company:	
Address:	
City:	
Zip code:	
Country:	
Tel:	
Fax:	
Your message:	
	**All fields are required
	Custumer signature

Please, note that by ordering from marketpublishers.com you are agreeing to our Terms & Conditions at https://marketpublishers.com/docs/terms.html

To place an order via fax simply print this form, fill in the information below and fax the completed form to +44 20 7900 3970