

Global Anodized Aluminum Sheet Plate Market Growth 2023-2029

https://marketpublishers.com/r/G3A919E72327EN.html

Date: November 2023

Pages: 131

Price: US\$ 3,660.00 (Single User License)

ID: G3A919E72327EN

Abstracts

The report requires updating with new data and is sent in 48 hours after order is placed.

According to our LPI (LP Information) latest study, the global Anodized Aluminum Sheet Plate market size was valued at US\$ million in 2022. With growing demand in downstream market, the Anodized Aluminum Sheet Plate is forecast to a readjusted size of US\$ million by 2029 with a CAGR of % during review period.

The research report highlights the growth potential of the global Anodized Aluminum Sheet Plate market. Anodized Aluminum Sheet Plate are expected to show stable growth in the future market. However, product differentiation, reducing costs, and supply chain optimization remain crucial for the widespread adoption of Anodized Aluminum Sheet Plate. Market players need to invest in research and development, forge strategic partnerships, and align their offerings with evolving consumer preferences to capitalize on the immense opportunities presented by the Anodized Aluminum Sheet Plate market.

Key Features:

The report on Anodized Aluminum Sheet Plate market reflects various aspects and provide valuable insights into the industry.

Market Size and Growth: The research report provide an overview of the current size and growth of the Anodized Aluminum Sheet Plate market. It may include historical data, market segmentation by Type (e.g., Satin Alumina Plate, Brushed Alumina Plate), and regional breakdowns.



Market Drivers and Challenges: The report can identify and analyse the factors driving the growth of the Anodized Aluminum Sheet Plate market, such as government regulations, environmental concerns, technological advancements, and changing consumer preferences. It can also highlight the challenges faced by the industry, including infrastructure limitations, range anxiety, and high upfront costs.

Competitive Landscape: The research report provides analysis of the competitive landscape within the Anodized Aluminum Sheet Plate market. It includes profiles of key players, their market share, strategies, and product offerings. The report can also highlight emerging players and their potential impact on the market.

Technological Developments: The research report can delve into the latest technological developments in the Anodized Aluminum Sheet Plate industry. This include advancements in Anodized Aluminum Sheet Plate technology, Anodized Aluminum Sheet Plate new entrants, Anodized Aluminum Sheet Plate new investment, and other innovations that are shaping the future of Anodized Aluminum Sheet Plate.

Downstream Procumbent Preference: The report can shed light on customer procumbent behaviour and adoption trends in the Anodized Aluminum Sheet Plate market. It includes factors influencing customer ' purchasing decisions, preferences for Anodized Aluminum Sheet Plate product.

Government Policies and Incentives: The research report analyse the impact of government policies and incentives on the Anodized Aluminum Sheet Plate market. This may include an assessment of regulatory frameworks, subsidies, tax incentives, and other measures aimed at promoting Anodized Aluminum Sheet Plate market. The report also evaluates the effectiveness of these policies in driving market growth.

Environmental Impact and Sustainability: The research report assess the environmental impact and sustainability aspects of the Anodized Aluminum Sheet Plate market.

Market Forecasts and Future Outlook: Based on the analysis conducted, the research report provide market forecasts and outlook for the Anodized Aluminum Sheet Plate industry. This includes projections of market size, growth rates, regional trends, and predictions on technological advancements and policy developments.

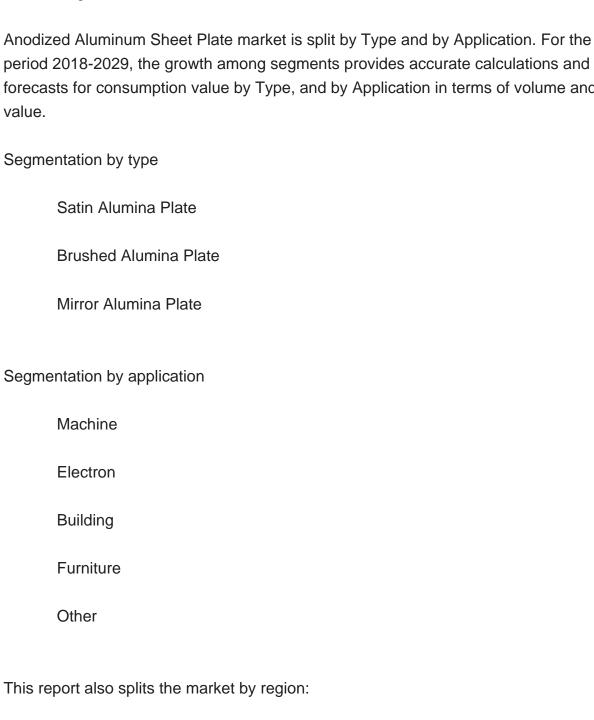
Recommendations and Opportunities: The report conclude with recommendations for industry stakeholders, policymakers, and investors. It highlights potential opportunities for market players to capitalize on emerging trends, overcome challenges, and



contribute to the growth and development of the Anodized Aluminum Sheet Plate market.

Market Segmentation:

forecasts for consumption value by Type, and by Application in terms of volume and



Americas

United States

Canada



	Mexico	
	Brazil	
APAC		
	China	
	Japan	
	Korea	
	Southeast Asia	
	India	
	Australia	
Europe		
	Germany	
	France	
	UK	
	Italy	
	Russia	
Middle East & Africa		
	Egypt	
	South Africa	
	Israel	



Turkey

GCC Countries

The below companies that are profiled have been selected based on inputs gathered from primary experts and analyzing the company's coverage, product portfolio, its market penetration.

Systeal
Wrisco
SAF
Lorin Industries
XiaaluPlate
YABAO
Anometal
Novelis
Riverside Sheet Metal & Contracting
Millennium Specialty Alloys
Sanlev Aluminium
Inventables
Old World Distributors
M&K Metal
Embury Company



Key Questions Addressed in this Report

What is the 10-year outlook for the global Anodized Aluminum Sheet Plate market?

What factors are driving Anodized Aluminum Sheet Plate market growth, globally and by region?

Which technologies are poised for the fastest growth by market and region?

How do Anodized Aluminum Sheet Plate market opportunities vary by end market size?

How does Anodized Aluminum Sheet Plate break out type, application?



Contents

The report requires updating with new data and is sent in 48 hours after order is placed.

According to our LPI (LP Information) latest study, the global Anodized Aluminum Sheet Plate market size was valued at US\$ million in 2022. With growing demand in downstream market, the Anodized Aluminum Sheet Plate is forecast to a readjusted size of US\$ million by 2029 with a CAGR of % during review period.

The research report highlights the growth potential of the global Anodized Aluminum Sheet Plate market. Anodized Aluminum Sheet Plate are expected to show stable growth in the future market. However, product differentiation, reducing costs, and supply chain optimization remain crucial for the widespread adoption of Anodized Aluminum Sheet Plate. Market players need to invest in research and development, forge strategic partnerships, and align their offerings with evolving consumer preferences to capitalize on the immense opportunities presented by the Anodized Aluminum Sheet Plate market.

Key Features:

The report on Anodized Aluminum Sheet Plate market reflects various aspects and provide valuable insights into the industry.

Market Size and Growth: The research report provide an overview of the current size and growth of the Anodized Aluminum Sheet Plate market. It may include historical data, market segmentation by Type (e.g., Satin Alumina Plate, Brushed Alumina Plate), and regional breakdowns.

Market Drivers and Challenges: The report can identify and analyse the factors driving the growth of the Anodized Aluminum Sheet Plate market, such as government regulations, environmental concerns, technological advancements, and changing consumer preferences. It can also highlight the challenges faced by the industry, including infrastructure limitations, range anxiety, and high upfront costs.

Competitive Landscape: The research report provides analysis of the competitive landscape within the Anodized Aluminum Sheet Plate market. It includes profiles of key players, their market share, strategies, and product offerings. The report can also highlight emerging players and their potential impact on the market.



Technological Developments: The research report can delve into the latest technological developments in the Anodized Aluminum Sheet Plate industry. This include advancements in Anodized Aluminum Sheet Plate technology, Anodized Aluminum Sheet Plate new entrants, Anodized Aluminum Sheet Plate new investment, and other innovations that are shaping the future of Anodized Aluminum Sheet Plate.

Downstream Procumbent Preference: The report can shed light on customer procumbent behaviour and adoption trends in the Anodized Aluminum Sheet Plate market. It includes factors influencing customer ' purchasing decisions, preferences for Anodized Aluminum Sheet Plate product.

Government Policies and Incentives: The research report analyse the impact of government policies and incentives on the Anodized Aluminum Sheet Plate market. This may include an assessment of regulatory frameworks, subsidies, tax incentives, and other measures aimed at promoting Anodized Aluminum Sheet Plate market. The report also evaluates the effectiveness of these policies in driving market growth.

Environmental Impact and Sustainability: The research report assess the environmental impact and sustainability aspects of the Anodized Aluminum Sheet Plate market.

Market Forecasts and Future Outlook: Based on the analysis conducted, the research report provide market forecasts and outlook for the Anodized Aluminum Sheet Plate industry. This includes projections of market size, growth rates, regional trends, and predictions on technological advancements and policy developments.

Recommendations and Opportunities: The report conclude with recommendations for industry stakeholders, policymakers, and investors. It highlights potential opportunities for market players to capitalize on emerging trends, overcome challenges, and contribute to the growth and development of the Anodized Aluminum Sheet Plate market.

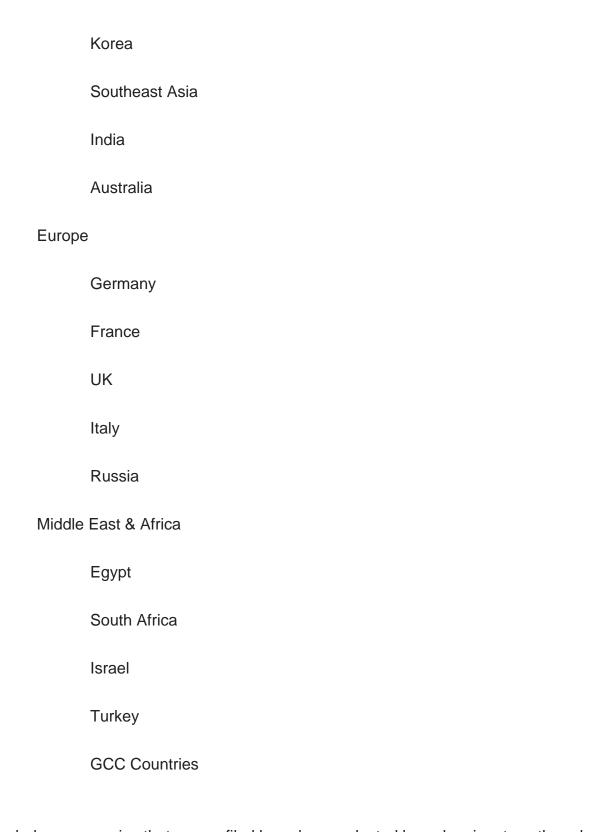
Market Segmentation:

Anodized Aluminum Sheet Plate market is split by Type and by Application. For the period 2018-2029, the growth among segments provides accurate calculations and forecasts for consumption value by Type, and by Application in terms of volume and value.



Segmentation by type				
Satin A	Alumina Plate			
Brushe	ed Alumina Plate			
Mirror	Alumina Plate			
Segmentation by application				
Machir	ne			
Electro	on			
Buildin	g			
Furnitu	ure			
Other				
This report also splits the market by region:				
Americ	cas			
	United States			
	Canada			
	Mexico			
	Brazil			
APAC				
	China			
	Japan			

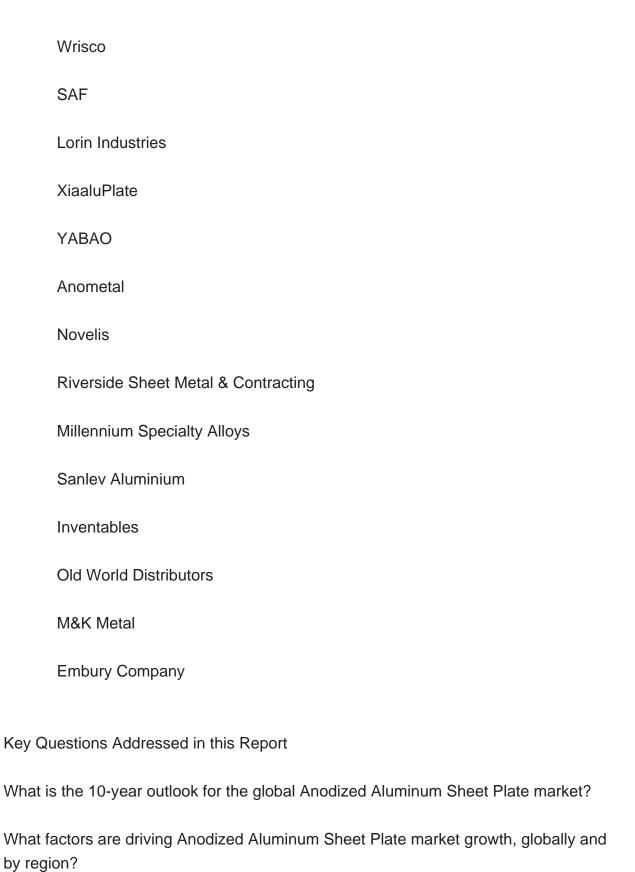




The below companies that are profiled have been selected based on inputs gathered from primary experts and analyzing the company's coverage, product portfolio, its market penetration.

Systeal





Which technologies are poised for the fastest growth by market and region?



How do Anodized Aluminum Sheet Plate market opportunities vary by end market size?

How does Anodized Aluminum Sheet Plate break out type, application?



List Of Tables

LIST OF TABLES

- Table 1. Anodized Aluminum Sheet Plate Annual Sales CAGR by Geographic Region (2018, 2022 & 2029) & (\$ millions)
- Table 2. Anodized Aluminum Sheet Plate Annual Sales CAGR by Country/Region (2018, 2022 & 2029) & (\$ millions)
- Table 3. Major Players of Satin Alumina Plate
- Table 4. Major Players of Brushed Alumina Plate
- Table 5. Major Players of Mirror Alumina Plate
- Table 6. Global Anodized Aluminum Sheet Plate Sales by Type (2018-2023) & (Tons)
- Table 7. Global Anodized Aluminum Sheet Plate Sales Market Share by Type (2018-2023)
- Table 8. Global Anodized Aluminum Sheet Plate Revenue by Type (2018-2023) & (\$ million)
- Table 9. Global Anodized Aluminum Sheet Plate Revenue Market Share by Type (2018-2023)
- Table 10. Global Anodized Aluminum Sheet Plate Sale Price by Type (2018-2023) & (US\$/Ton)
- Table 11. Global Anodized Aluminum Sheet Plate Sales by Application (2018-2023) & (Tons)
- Table 12. Global Anodized Aluminum Sheet Plate Sales Market Share by Application (2018-2023)
- Table 13. Global Anodized Aluminum Sheet Plate Revenue by Application (2018-2023)
- Table 14. Global Anodized Aluminum Sheet Plate Revenue Market Share by Application (2018-2023)
- Table 15. Global Anodized Aluminum Sheet Plate Sale Price by Application (2018-2023) & (US\$/Ton)
- Table 16. Global Anodized Aluminum Sheet Plate Sales by Company (2018-2023) & (Tons)
- Table 17. Global Anodized Aluminum Sheet Plate Sales Market Share by Company (2018-2023)
- Table 18. Global Anodized Aluminum Sheet Plate Revenue by Company (2018-2023) (\$ Millions)
- Table 19. Global Anodized Aluminum Sheet Plate Revenue Market Share by Company (2018-2023)
- Table 20. Global Anodized Aluminum Sheet Plate Sale Price by Company (2018-2023) & (US\$/Ton)



- Table 21. Key Manufacturers Anodized Aluminum Sheet Plate Producing Area Distribution and Sales Area
- Table 22. Players Anodized Aluminum Sheet Plate Products Offered
- Table 23. Anodized Aluminum Sheet Plate Concentration Ratio (CR3, CR5 and CR10) & (2018-2023)
- Table 24. New Products and Potential Entrants
- Table 25. Mergers & Acquisitions, Expansion
- Table 26. Global Anodized Aluminum Sheet Plate Sales by Geographic Region (2018-2023) & (Tons)
- Table 27. Global Anodized Aluminum Sheet Plate Sales Market Share Geographic Region (2018-2023)
- Table 28. Global Anodized Aluminum Sheet Plate Revenue by Geographic Region (2018-2023) & (\$ millions)
- Table 29. Global Anodized Aluminum Sheet Plate Revenue Market Share by Geographic Region (2018-2023)
- Table 30. Global Anodized Aluminum Sheet Plate Sales by Country/Region (2018-2023) & (Tons)
- Table 31. Global Anodized Aluminum Sheet Plate Sales Market Share by Country/Region (2018-2023)
- Table 32. Global Anodized Aluminum Sheet Plate Revenue by Country/Region (2018-2023) & (\$ millions)
- Table 33. Global Anodized Aluminum Sheet Plate Revenue Market Share by Country/Region (2018-2023)
- Table 34. Americas Anodized Aluminum Sheet Plate Sales by Country (2018-2023) & (Tons)
- Table 35. Americas Anodized Aluminum Sheet Plate Sales Market Share by Country (2018-2023)
- Table 36. Americas Anodized Aluminum Sheet Plate Revenue by Country (2018-2023) & (\$ Millions)
- Table 37. Americas Anodized Aluminum Sheet Plate Revenue Market Share by Country (2018-2023)
- Table 38. Americas Anodized Aluminum Sheet Plate Sales by Type (2018-2023) & (Tons)
- Table 39. Americas Anodized Aluminum Sheet Plate Sales by Application (2018-2023) & (Tons)
- Table 40. APAC Anodized Aluminum Sheet Plate Sales by Region (2018-2023) & (Tons)
- Table 41. APAC Anodized Aluminum Sheet Plate Sales Market Share by Region (2018-2023)



- Table 42. APAC Anodized Aluminum Sheet Plate Revenue by Region (2018-2023) & (\$ Millions)
- Table 43. APAC Anodized Aluminum Sheet Plate Revenue Market Share by Region (2018-2023)
- Table 44. APAC Anodized Aluminum Sheet Plate Sales by Type (2018-2023) & (Tons)
- Table 45. APAC Anodized Aluminum Sheet Plate Sales by Application (2018-2023) & (Tons)
- Table 46. Europe Anodized Aluminum Sheet Plate Sales by Country (2018-2023) & (Tons)
- Table 47. Europe Anodized Aluminum Sheet Plate Sales Market Share by Country (2018-2023)
- Table 48. Europe Anodized Aluminum Sheet Plate Revenue by Country (2018-2023) & (\$ Millions)
- Table 49. Europe Anodized Aluminum Sheet Plate Revenue Market Share by Country (2018-2023)
- Table 50. Europe Anodized Aluminum Sheet Plate Sales by Type (2018-2023) & (Tons)
- Table 51. Europe Anodized Aluminum Sheet Plate Sales by Application (2018-2023) & (Tons)
- Table 52. Middle East & Africa Anodized Aluminum Sheet Plate Sales by Country (2018-2023) & (Tons)
- Table 53. Middle East & Africa Anodized Aluminum Sheet Plate Sales Market Share by Country (2018-2023)
- Table 54. Middle East & Africa Anodized Aluminum Sheet Plate Revenue by Country (2018-2023) & (\$ Millions)
- Table 55. Middle East & Africa Anodized Aluminum Sheet Plate Revenue Market Share by Country (2018-2023)
- Table 56. Middle East & Africa Anodized Aluminum Sheet Plate Sales by Type (2018-2023) & (Tons)
- Table 57. Middle East & Africa Anodized Aluminum Sheet Plate Sales by Application (2018-2023) & (Tons)
- Table 58. Key Market Drivers & Growth Opportunities of Anodized Aluminum Sheet Plate
- Table 59. Key Market Challenges & Risks of Anodized Aluminum Sheet Plate
- Table 60. Key Industry Trends of Anodized Aluminum Sheet Plate
- Table 61. Anodized Aluminum Sheet Plate Raw Material
- Table 62. Key Suppliers of Raw Materials
- Table 63. Anodized Aluminum Sheet Plate Distributors List
- Table 64. Anodized Aluminum Sheet Plate Customer List
- Table 65. Global Anodized Aluminum Sheet Plate Sales Forecast by Region



(2024-2029) & (Tons)

Table 66. Global Anodized Aluminum Sheet Plate Revenue Forecast by Region (2024-2029) & (\$ millions)

Table 67. Americas Anodized Aluminum Sheet Plate Sales Forecast by Country (2024-2029) & (Tons)

Table 68. Americas Anodized Aluminum Sheet Plate Revenue Forecast by Country (2024-2029) & (\$ millions)

Table 69. APAC Anodized Aluminum Sheet Plate Sales Forecast by Region (2024-2029) & (Tons)

Table 70. APAC Anodized Aluminum Sheet Plate Revenue Forecast by Region (2024-2029) & (\$ millions)

Table 71. Europe Anodized Aluminum Sheet Plate Sales Forecast by Country (2024-2029) & (Tons)

Table 72. Europe Anodized Aluminum Sheet Plate Revenue Forecast by Country (2024-2029) & (\$ millions)

Table 73. Middle East & Africa Anodized Aluminum Sheet Plate Sales Forecast by Country (2024-2029) & (Tons)

Table 74. Middle East & Africa Anodized Aluminum Sheet Plate Revenue Forecast by Country (2024-2029) & (\$ millions)

Table 75. Global Anodized Aluminum Sheet Plate Sales Forecast by Type (2024-2029) & (Tons)

Table 76. Global Anodized Aluminum Sheet Plate Revenue Forecast by Type (2024-2029) & (\$ Millions)

Table 77. Global Anodized Aluminum Sheet Plate Sales Forecast by Application (2024-2029) & (Tons)

Table 78. Global Anodized Aluminum Sheet Plate Revenue Forecast by Application (2024-2029) & (\$ Millions)

Table 79. Systeal Basic Information, Anodized Aluminum Sheet Plate Manufacturing Base, Sales Area and Its Competitors

Table 80. Systeal Anodized Aluminum Sheet Plate Product Portfolios and Specifications

Table 81. Systeal Anodized Aluminum Sheet Plate Sales (Tons), Revenue (\$ Million),

Price (US\$/Ton) and Gross Margin (2018-2023)

Table 82. Systeal Main Business

Table 83. Systeal Latest Developments

Table 84. Wrisco Basic Information, Anodized Aluminum Sheet Plate Manufacturing Base, Sales Area and Its Competitors

Table 85. Wrisco Anodized Aluminum Sheet Plate Product Portfolios and Specifications

Table 86. Wrisco Anodized Aluminum Sheet Plate Sales (Tons), Revenue (\$ Million),

Price (US\$/Ton) and Gross Margin (2018-2023)



Table 87. Wrisco Main Business

Table 88. Wrisco Latest Developments

Table 89. SAF Basic Information, Anodized Aluminum Sheet Plate Manufacturing Base,

Sales Area and Its Competitors

Table 90. SAF Anodized Aluminum Sheet Plate Product Portfolios and Specifications

Table 91. SAF Anodized Aluminum Sheet Plate Sales (Tons), Revenue (\$ Million), Price

(US\$/Ton) and Gross Margin (2018-2023)

Table 92. SAF Main Business

Table 93. SAF Latest Developments

Table 94. Lorin Industries Basic Information, Anodized Aluminum Sheet Plate

Manufacturing Base, Sales Area and Its Competitors

Table 95. Lorin Industries Anodized Aluminum Sheet Plate Product Portfolios and Specifications

Table 96. Lorin Industries Anodized Aluminum Sheet Plate Sales (Tons), Revenue (\$

Million), Price (US\$/Ton) and Gross Margin (2018-2023)

Table 97. Lorin Industries Main Business

Table 98. Lorin Industries Latest Developments

Table 99. XiaaluPlate Basic Information, Anodized Aluminum Sheet Plate

Manufacturing Base, Sales Area and Its Competitors

Table 100. XiaaluPlate Anodized Aluminum Sheet Plate Product Portfolios and

Specifications

Table 101. XiaaluPlate Anodized Aluminum Sheet Plate Sales (Tons), Revenue (\$

Million), Price (US\$/Ton) and Gross Margin (2018-2023)

Table 102. XiaaluPlate Main Business

Table 103. XiaaluPlate Latest Developments

Table 104. YABAO Basic Information, Anodized Aluminum Sheet Plate Manufacturing

Base, Sales Area and Its Competitors

Table 105. YABAO Anodized Aluminum Sheet Plate Product Portfolios and

Specifications

Table 106. YABAO Anodized Aluminum Sheet Plate Sales (Tons), Revenue (\$ Million),

Price (US\$/Ton) and Gross Margin (2018-2023)

Table 107. YABAO Main Business

Table 108. YABAO Latest Developments

Table 109. Anometal Basic Information, Anodized Aluminum Sheet Plate Manufacturing

Base, Sales Area and Its Competitors

Table 110. Anometal Anodized Aluminum Sheet Plate Product Portfolios and

Specifications

Table 111. Anometal Anodized Aluminum Sheet Plate Sales (Tons), Revenue (\$

Million), Price (US\$/Ton) and Gross Margin (2018-2023)



Table 112. Anometal Main Business

Table 113. Anometal Latest Developments

Table 114. Novelis Basic Information, Anodized Aluminum Sheet Plate Manufacturing

Base, Sales Area and Its Competitors

Table 115. Novelis Anodized Aluminum Sheet Plate Product Portfolios and **Specifications**

Table 116. Novelis Anodized Aluminum Sheet Plate Sales (Tons), Revenue (\$ Million),

Price (US\$/Ton) and Gross Margin (2018-2023)

Table 117. Novelis Main Business

Table 118. Novelis Latest Developments

Table 119. Riverside Sheet Metal & Contracting Basic Information, Anodized Aluminum

Sheet Plate Manufacturing Base, Sales Area and Its Competitors

Table 120. Riverside Sheet Metal & Contracting Anodized Aluminum Sheet Plate

Product Portfolios and Specifications

Table 121. Riverside Sheet Metal & Contracting Anodized Aluminum Sheet Plate Sales

(Tons), Revenue (\$ Million), Price (US\$/Ton) and Gross Margin (2018-2023)

Table 122. Riverside Sheet Metal & Contracting Main Business

Table 123. Riverside Sheet Metal & Contracting Latest Developments

Table 124. Millennium Specialty Alloys Basic Information, Anodized Aluminum Sheet

Plate Manufacturing Base, Sales Area and Its Competitors

Table 125. Millennium Specialty Alloys Anodized Aluminum Sheet Plate Product

Portfolios and Specifications

Table 126. Millennium Specialty Alloys Anodized Aluminum Sheet Plate Sales (Tons),

Revenue (\$ Million), Price (US\$/Ton) and Gross Margin (2018-2023)

Table 127. Millennium Specialty Alloys Main Business

Table 128. Millennium Specialty Alloys Latest Developments

Table 129. Sanlev Aluminium Basic Information, Anodized Aluminum Sheet Plate

Manufacturing Base, Sales Area and Its Competitors

Table 130. Sanlev Aluminium Anodized Aluminum Sheet Plate Product Portfolios and

Specifications

Table 131. Sanlev Aluminium Anodized Aluminum Sheet Plate Sales (Tons), Revenue

(\$ Million), Price (US\$/Ton) and Gross Margin (2018-2023)

Table 132. Sanley Aluminium Main Business

Table 133. Sanlev Aluminium Latest Developments

Table 134. Inventables Basic Information, Anodized Aluminum Sheet Plate

Manufacturing Base, Sales Area and Its Competitors

Table 135. Inventables Anodized Aluminum Sheet Plate Product Portfolios and

Specifications

Table 136. Inventables Anodized Aluminum Sheet Plate Sales (Tons), Revenue (\$



Million), Price (US\$/Ton) and Gross Margin (2018-2023)

Table 137. Inventables Main Business

Table 138. Inventables Latest Developments

Table 139. Old World Distributors Basic Information, Anodized Aluminum Sheet Plate Manufacturing Base, Sales Area and Its Competitors

Table 140. Old World Distributors Anodized Aluminum Sheet Plate Product Portfolios and Specifications

Table 141. Old World Distributors Anodized Aluminum Sheet Plate Sales (Tons),

Revenue (\$ Million), Price (US\$/Ton) and Gross Margin (2018-2023)

Table 142. Old World Distributors Main Business

Table 143. Old World Distributors Latest Developments

Table 144. M&K Metal Basic Information, Anodized Aluminum Sheet Plate

Manufacturing Base, Sales Area and Its Competitors

Table 145. M&K Metal Anodized Aluminum Sheet Plate Product Portfolios and Specifications

Table 146. M&K Metal Anodized Aluminum Sheet Plate Sales (Tons), Revenue (\$ Million), Price (US\$/Ton) and Gross Margin (2018-2023)

Table 147. M&K Metal Main Business

Table 148. M&K Metal Latest Developments

Table 149. Embury Company Basic Information, Anodized Aluminum Sheet Plate Manufacturing Base, Sales Area and Its Competitors

Table 150. Embury Company Anodized Aluminum Sheet Plate Product Portfolios and Specifications

Table 151. Embury Company Anodized Aluminum Sheet Plate Sales (Tons), Revenue (\$ Million), Price (US\$/Ton) and Gross Margin (2018-2023)

Table 152. Embury Company Main Business

Table 153. Embury Company Latest Developments



List Of Figures

LIST OF FIGURES

- Figure 1. Picture of Anodized Aluminum Sheet Plate
- Figure 2. Anodized Aluminum Sheet Plate Report Years Considered
- Figure 3. Research Objectives
- Figure 4. Research Methodology
- Figure 5. Research Process and Data Source
- Figure 6. Global Anodized Aluminum Sheet Plate Sales Growth Rate 2018-2029 (Tons)
- Figure 7. Global Anodized Aluminum Sheet Plate Revenue Growth Rate 2018-2029 (\$ Millions)
- Figure 8. Anodized Aluminum Sheet Plate Sales by Region (2018, 2022 & 2029) & (\$ Millions)
- Figure 9. Product Picture of Satin Alumina Plate
- Figure 10. Product Picture of Brushed Alumina Plate
- Figure 11. Product Picture of Mirror Alumina Plate
- Figure 12. Global Anodized Aluminum Sheet Plate Sales Market Share by Type in 2022
- Figure 13. Global Anodized Aluminum Sheet Plate Revenue Market Share by Type (2018-2023)
- Figure 14. Anodized Aluminum Sheet Plate Consumed in Machine
- Figure 15. Global Anodized Aluminum Sheet Plate Market: Machine (2018-2023) & (Tons)
- Figure 16. Anodized Aluminum Sheet Plate Consumed in Electron
- Figure 17. Global Anodized Aluminum Sheet Plate Market: Electron (2018-2023) & (Tons)
- Figure 18. Anodized Aluminum Sheet Plate Consumed in Building
- Figure 19. Global Anodized Aluminum Sheet Plate Market: Building (2018-2023) & (Tons)
- Figure 20. Anodized Aluminum Sheet Plate Consumed in Furniture
- Figure 21. Global Anodized Aluminum Sheet Plate Market: Furniture (2018-2023) & (Tons)
- Figure 22. Anodized Aluminum Sheet Plate Consumed in Other
- Figure 23. Global Anodized Aluminum Sheet Plate Market: Other (2018-2023) & (Tons)
- Figure 24. Global Anodized Aluminum Sheet Plate Sales Market Share by Application (2022)
- Figure 25. Global Anodized Aluminum Sheet Plate Revenue Market Share by Application in 2022
- Figure 26. Anodized Aluminum Sheet Plate Sales Market by Company in 2022 (Tons)



- Figure 27. Global Anodized Aluminum Sheet Plate Sales Market Share by Company in 2022
- Figure 28. Anodized Aluminum Sheet Plate Revenue Market by Company in 2022 (\$ Million)
- Figure 29. Global Anodized Aluminum Sheet Plate Revenue Market Share by Company in 2022
- Figure 30. Global Anodized Aluminum Sheet Plate Sales Market Share by Geographic Region (2018-2023)
- Figure 31. Global Anodized Aluminum Sheet Plate Revenue Market Share by Geographic Region in 2022
- Figure 32. Americas Anodized Aluminum Sheet Plate Sales 2018-2023 (Tons)
- Figure 33. Americas Anodized Aluminum Sheet Plate Revenue 2018-2023 (\$ Millions)
- Figure 34. APAC Anodized Aluminum Sheet Plate Sales 2018-2023 (Tons)
- Figure 35. APAC Anodized Aluminum Sheet Plate Revenue 2018-2023 (\$ Millions)
- Figure 36. Europe Anodized Aluminum Sheet Plate Sales 2018-2023 (Tons)
- Figure 37. Europe Anodized Aluminum Sheet Plate Revenue 2018-2023 (\$ Millions)
- Figure 38. Middle East & Africa Anodized Aluminum Sheet Plate Sales 2018-2023 (Tons)
- Figure 39. Middle East & Africa Anodized Aluminum Sheet Plate Revenue 2018-2023 (\$ Millions)
- Figure 40. Americas Anodized Aluminum Sheet Plate Sales Market Share by Country in 2022
- Figure 41. Americas Anodized Aluminum Sheet Plate Revenue Market Share by Country in 2022
- Figure 42. Americas Anodized Aluminum Sheet Plate Sales Market Share by Type (2018-2023)
- Figure 43. Americas Anodized Aluminum Sheet Plate Sales Market Share by Application (2018-2023)
- Figure 44. United States Anodized Aluminum Sheet Plate Revenue Growth 2018-2023 (\$ Millions)
- Figure 45. Canada Anodized Aluminum Sheet Plate Revenue Growth 2018-2023 (\$ Millions)
- Figure 46. Mexico Anodized Aluminum Sheet Plate Revenue Growth 2018-2023 (\$ Millions)
- Figure 47. Brazil Anodized Aluminum Sheet Plate Revenue Growth 2018-2023 (\$ Millions)
- Figure 48. APAC Anodized Aluminum Sheet Plate Sales Market Share by Region in 2022
- Figure 49. APAC Anodized Aluminum Sheet Plate Revenue Market Share by Regions



in 2022

Figure 50. APAC Anodized Aluminum Sheet Plate Sales Market Share by Type (2018-2023)

Figure 51. APAC Anodized Aluminum Sheet Plate Sales Market Share by Application (2018-2023)

Figure 52. China Anodized Aluminum Sheet Plate Revenue Growth 2018-2023 (\$ Millions)

Figure 53. Japan Anodized Aluminum Sheet Plate Revenue Growth 2018-2023 (\$ Millions)

Figure 54. South Korea Anodized Aluminum Sheet Plate Revenue Growth 2018-2023 (\$ Millions)

Figure 55. Southeast Asia Anodized Aluminum Sheet Plate Revenue Growth 2018-2023 (\$ Millions)

Figure 56. India Anodized Aluminum Sheet Plate Revenue Growth 2018-2023 (\$ Millions)

Figure 57. Australia Anodized Aluminum Sheet Plate Revenue Growth 2018-2023 (\$ Millions)

Figure 58. China Taiwan Anodized Aluminum Sheet Plate Revenue Growth 2018-2023 (\$ Millions)

Figure 59. Europe Anodized Aluminum Sheet Plate Sales Market Share by Country in 2022

Figure 60. Europe Anodized Aluminum Sheet Plate Revenue Market Share by Country in 2022

Figure 61. Europe Anodized Aluminum Sheet Plate Sales Market Share by Type (2018-2023)

Figure 62. Europe Anodized Aluminum Sheet Plate Sales Market Share by Application (2018-2023)

Figure 63. Germany Anodized Aluminum Sheet Plate Revenue Growth 2018-2023 (\$ Millions)

Figure 64. France Anodized Aluminum Sheet Plate Revenue Growth 2018-2023 (\$ Millions)

Figure 65. UK Anodized Aluminum Sheet Plate Revenue Growth 2018-2023 (\$ Millions)

Figure 66. Italy Anodized Aluminum Sheet Plate Revenue Growth 2018-2023 (\$ Millions)

Figure 67. Russia Anodized Aluminum Sheet Plate Revenue Growth 2018-2023 (\$ Millions)

Figure 68. Middle East & Africa Anodized Aluminum Sheet Plate Sales Market Share by Country in 2022

Figure 69. Middle East & Africa Anodized Aluminum Sheet Plate Revenue Market Share



by Country in 2022

Figure 70. Middle East & Africa Anodized Aluminum Sheet Plate Sales Market Share by Type (2018-2023)

Figure 71. Middle East & Africa Anodized Aluminum Sheet Plate Sales Market Share by Application (2018-2023)

Figure 72. Egypt Anodized Aluminum Sheet Plate Revenue Growth 2018-2023 (\$ Millions)

Figure 73. South Africa Anodized Aluminum Sheet Plate Revenue Growth 2018-2023 (\$ Millions)

Figure 74. Israel Anodized Aluminum Sheet Plate Revenue Growth 2018-2023 (\$ Millions)

Figure 75. Turkey Anodized Aluminum Sheet Plate Revenue Growth 2018-2023 (\$ Millions)

Figure 76. GCC Country Anodized Aluminum Sheet Plate Revenue Growth 2018-2023 (\$ Millions)

Figure 77. Manufacturing Cost Structure Analysis of Anodized Aluminum Sheet Plate in 2022

Figure 78. Manufacturing Process Analysis of Anodized Aluminum Sheet Plate

Figure 79. Industry Chain Structure of Anodized Aluminum Sheet Plate

Figure 80. Channels of Distribution

Figure 81. Global Anodized Aluminum Sheet Plate Sales Market Forecast by Region (2024-2029)

Figure 82. Global Anodized Aluminum Sheet Plate Revenue Market Share Forecast by Region (2024-2029)

Figure 83. Global Anodized Aluminum Sheet Plate Sales Market Share Forecast by Type (2024-2029)

Figure 84. Global Anodized Aluminum Sheet Plate Revenue Market Share Forecast by Type (2024-2029)

Figure 85. Global Anodized Aluminum Sheet Plate Sales Market Share Forecast by Application (2024-2029)

Figure 86. Global Anodized Aluminum Sheet Plate Revenue Market Share Forecast by Application (2024-2029)



I would like to order

Product name: Global Anodized Aluminum Sheet Plate Market Growth 2023-2029

Product link: https://marketpublishers.com/r/G3A919E72327EN.html

Price: US\$ 3,660.00 (Single User License / Electronic Delivery)

If you want to order Corporate License or Hard Copy, please, contact our Customer

Service:

info@marketpublishers.com

Payment

To pay by Credit Card (Visa, MasterCard, American Express, PayPal), please, click button on product page https://marketpublishers.com/r/G3A919E72327EN.html

To pay by Wire Transfer, please, fill in your contact details in the form below:

First name:	
Last name:	
Email:	
Company:	
Address:	
City:	
Zip code:	
Country:	
Tel:	
Fax:	
Your message:	
	**All fields are required
	Custumer signature

Please, note that by ordering from marketpublishers.com you are agreeing to our Terms & Conditions at https://marketpublishers.com/docs/terms.html

To place an order via fax simply print this form, fill in the information below and fax the completed form to +44 20 7900 3970