

# Global Amino Acid Body Lotion Market Growth 2023-2029

https://marketpublishers.com/r/G7659E89C56CEN.html

Date: October 2023

Pages: 104

Price: US\$ 3,660.00 (Single User License)

ID: G7659E89C56CEN

# **Abstracts**

The report requires updating with new data and is sent in 48 hours after order is placed.

According to our LPI (LP Information) latest study, the global Amino Acid Body Lotion market size was valued at US\$ million in 2022. With growing demand in downstream market, the Amino Acid Body Lotion is forecast to a readjusted size of US\$ million by 2029 with a CAGR of % during review period.

The research report highlights the growth potential of the global Amino Acid Body Lotion market. Amino Acid Body Lotion are expected to show stable growth in the future market. However, product differentiation, reducing costs, and supply chain optimization remain crucial for the widespread adoption of Amino Acid Body Lotion. Market players need to invest in research and development, forge strategic partnerships, and align their offerings with evolving consumer preferences to capitalize on the immense opportunities presented by the Amino Acid Body Lotion market.

#### Key Features:

The report on Amino Acid Body Lotion market reflects various aspects and provide valuable insights into the industry.

Market Size and Growth: The research report provide an overview of the current size and growth of the Amino Acid Body Lotion market. It may include historical data, market segmentation by Type (e.g., Floral Fragrance, Fruity Aroma), and regional breakdowns.

Market Drivers and Challenges: The report can identify and analyse the factors driving the growth of the Amino Acid Body Lotion market, such as government regulations,



environmental concerns, technological advancements, and changing consumer preferences. It can also highlight the challenges faced by the industry, including infrastructure limitations, range anxiety, and high upfront costs.

Competitive Landscape: The research report provides analysis of the competitive landscape within the Amino Acid Body Lotion market. It includes profiles of key players, their market share, strategies, and product offerings. The report can also highlight emerging players and their potential impact on the market.

Technological Developments: The research report can delve into the latest technological developments in the Amino Acid Body Lotion industry. This include advancements in Amino Acid Body Lotion technology, Amino Acid Body Lotion new entrants, Amino Acid Body Lotion new investment, and other innovations that are shaping the future of Amino Acid Body Lotion.

Downstream Procumbent Preference: The report can shed light on customer procumbent behaviour and adoption trends in the Amino Acid Body Lotion market. It includes factors influencing customer 'purchasing decisions, preferences for Amino Acid Body Lotion product.

Government Policies and Incentives: The research report analyse the impact of government policies and incentives on the Amino Acid Body Lotion market. This may include an assessment of regulatory frameworks, subsidies, tax incentives, and other measures aimed at promoting Amino Acid Body Lotion market. The report also evaluates the effectiveness of these policies in driving market growth.

Environmental Impact and Sustainability: The research report assess the environmental impact and sustainability aspects of the Amino Acid Body Lotion market.

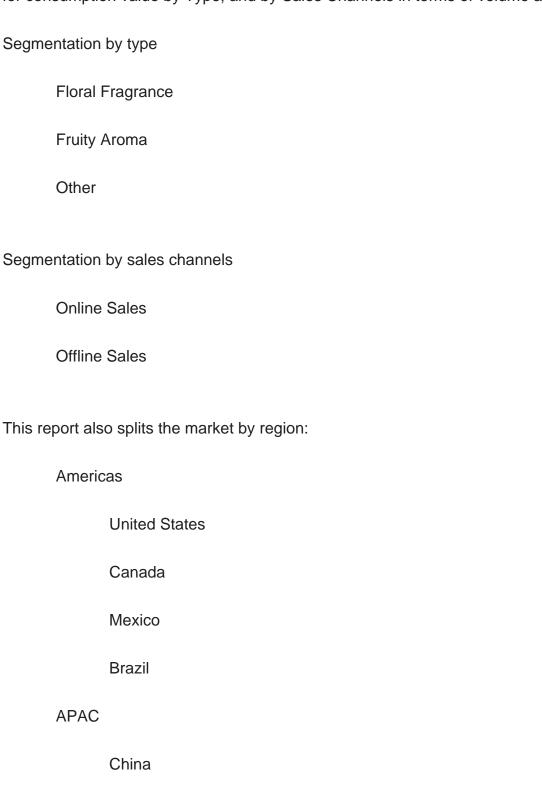
Market Forecasts and Future Outlook: Based on the analysis conducted, the research report provide market forecasts and outlook for the Amino Acid Body Lotion industry. This includes projections of market size, growth rates, regional trends, and predictions on technological advancements and policy developments.

Recommendations and Opportunities: The report conclude with recommendations for industry stakeholders, policymakers, and investors. It highlights potential opportunities for market players to capitalize on emerging trends, overcome challenges, and contribute to the growth and development of the Amino Acid Body Lotion market.



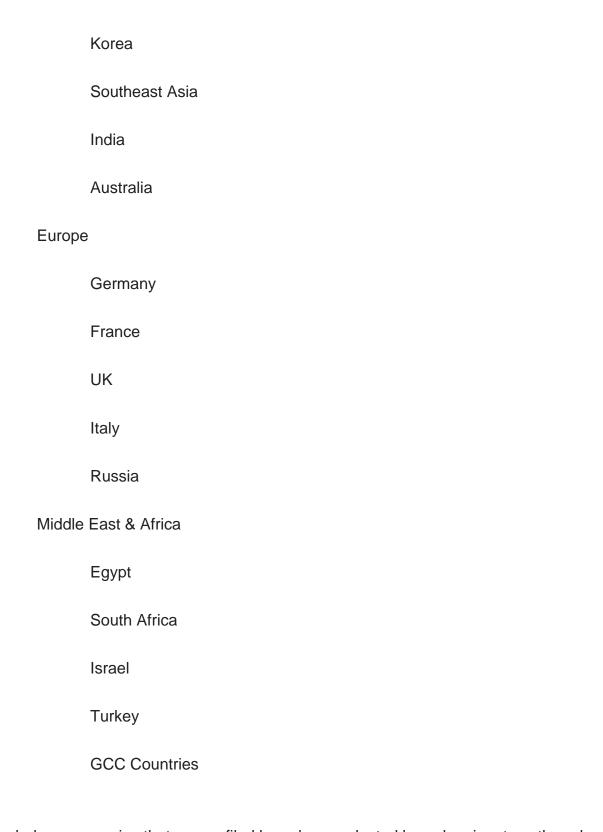
# Market Segmentation:

Amino Acid Body Lotion market is split by Type and by Sales Channels. For the period 2018-2029, the growth among segments provides accurate calculations and forecasts for consumption value by Type, and by Sales Channels in terms of volume and value.



Japan

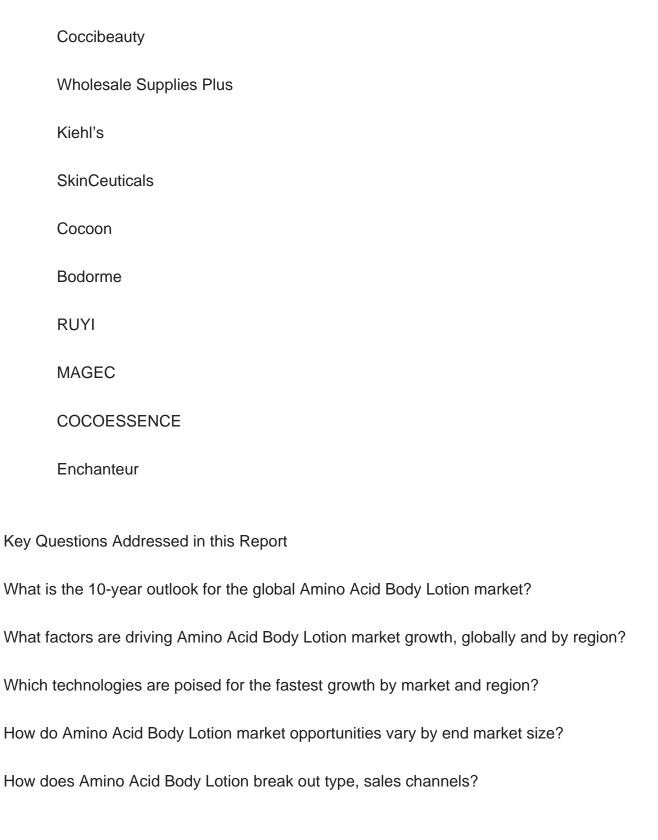




The below companies that are profiled have been selected based on inputs gathered from primary experts and analyzing the company's coverage, product portfolio, its market penetration.

Aminogenesis







### **Contents**

#### 1 SCOPE OF THE REPORT

- 1.1 Market Introduction
- 1.2 Years Considered
- 1.3 Research Objectives
- 1.4 Market Research Methodology
- 1.5 Research Process and Data Source
- 1.6 Economic Indicators
- 1.7 Currency Considered
- 1.8 Market Estimation Caveats

#### 2 EXECUTIVE SUMMARY

- 2.1 World Market Overview
  - 2.1.1 Global Amino Acid Body Lotion Annual Sales 2018-2029
- 2.1.2 World Current & Future Analysis for Amino Acid Body Lotion by Geographic Region, 2018, 2022 & 2029
- 2.1.3 World Current & Future Analysis for Amino Acid Body Lotion by Country/Region, 2018, 2022 & 2029
- 2.2 Amino Acid Body Lotion Segment by Type
  - 2.2.1 Floral Fragrance
  - 2.2.2 Fruity Aroma
  - 2.2.3 Other
- 2.3 Amino Acid Body Lotion Sales by Type
  - 2.3.1 Global Amino Acid Body Lotion Sales Market Share by Type (2018-2023)
  - 2.3.2 Global Amino Acid Body Lotion Revenue and Market Share by Type (2018-2023)
  - 2.3.3 Global Amino Acid Body Lotion Sale Price by Type (2018-2023)
- 2.4 Amino Acid Body Lotion Segment by Sales Channels
  - 2.4.1 Online Sales
  - 2.4.2 Offline Sales
- 2.5 Amino Acid Body Lotion Sales by Sales Channels
- 2.5.1 Global Amino Acid Body Lotion Sale Market Share by Sales Channels (2018-2023)
- 2.5.2 Global Amino Acid Body Lotion Revenue and Market Share by Sales Channels (2018-2023)
  - 2.5.3 Global Amino Acid Body Lotion Sale Price by Sales Channels (2018-2023)



#### 3 GLOBAL AMINO ACID BODY LOTION BY COMPANY

- 3.1 Global Amino Acid Body Lotion Breakdown Data by Company
  - 3.1.1 Global Amino Acid Body Lotion Annual Sales by Company (2018-2023)
  - 3.1.2 Global Amino Acid Body Lotion Sales Market Share by Company (2018-2023)
- 3.2 Global Amino Acid Body Lotion Annual Revenue by Company (2018-2023)
  - 3.2.1 Global Amino Acid Body Lotion Revenue by Company (2018-2023)
- 3.2.2 Global Amino Acid Body Lotion Revenue Market Share by Company (2018-2023)
- 3.3 Global Amino Acid Body Lotion Sale Price by Company
- 3.4 Key Manufacturers Amino Acid Body Lotion Producing Area Distribution, Sales Area, Product Type
- 3.4.1 Key Manufacturers Amino Acid Body Lotion Product Location Distribution
- 3.4.2 Players Amino Acid Body Lotion Products Offered
- 3.5 Market Concentration Rate Analysis
  - 3.5.1 Competition Landscape Analysis
  - 3.5.2 Concentration Ratio (CR3, CR5 and CR10) & (2018-2023)
- 3.6 New Products and Potential Entrants
- 3.7 Mergers & Acquisitions, Expansion

# 4 WORLD HISTORIC REVIEW FOR AMINO ACID BODY LOTION BY GEOGRAPHIC REGION

- 4.1 World Historic Amino Acid Body Lotion Market Size by Geographic Region (2018-2023)
  - 4.1.1 Global Amino Acid Body Lotion Annual Sales by Geographic Region (2018-2023)
- 4.1.2 Global Amino Acid Body Lotion Annual Revenue by Geographic Region (2018-2023)
- 4.2 World Historic Amino Acid Body Lotion Market Size by Country/Region (2018-2023)
  - 4.2.1 Global Amino Acid Body Lotion Annual Sales by Country/Region (2018-2023)
- 4.2.2 Global Amino Acid Body Lotion Annual Revenue by Country/Region (2018-2023)
- 4.3 Americas Amino Acid Body Lotion Sales Growth
- 4.4 APAC Amino Acid Body Lotion Sales Growth
- 4.5 Europe Amino Acid Body Lotion Sales Growth
- 4.6 Middle East & Africa Amino Acid Body Lotion Sales Growth

#### **5 AMERICAS**

5.1 Americas Amino Acid Body Lotion Sales by Country



- 5.1.1 Americas Amino Acid Body Lotion Sales by Country (2018-2023)
- 5.1.2 Americas Amino Acid Body Lotion Revenue by Country (2018-2023)
- 5.2 Americas Amino Acid Body Lotion Sales by Type
- 5.3 Americas Amino Acid Body Lotion Sales by Sales Channels
- 5.4 United States
- 5.5 Canada
- 5.6 Mexico
- 5.7 Brazil

#### 6 APAC

- 6.1 APAC Amino Acid Body Lotion Sales by Region
  - 6.1.1 APAC Amino Acid Body Lotion Sales by Region (2018-2023)
  - 6.1.2 APAC Amino Acid Body Lotion Revenue by Region (2018-2023)
- 6.2 APAC Amino Acid Body Lotion Sales by Type
- 6.3 APAC Amino Acid Body Lotion Sales by Sales Channels
- 6.4 China
- 6.5 Japan
- 6.6 South Korea
- 6.7 Southeast Asia
- 6.8 India
- 6.9 Australia
- 6.10 China Taiwan

#### **7 EUROPE**

- 7.1 Europe Amino Acid Body Lotion by Country
- 7.1.1 Europe Amino Acid Body Lotion Sales by Country (2018-2023)
- 7.1.2 Europe Amino Acid Body Lotion Revenue by Country (2018-2023)
- 7.2 Europe Amino Acid Body Lotion Sales by Type
- 7.3 Europe Amino Acid Body Lotion Sales by Sales Channels
- 7.4 Germany
- 7.5 France
- 7.6 UK
- 7.7 Italy
- 7.8 Russia

#### **8 MIDDLE EAST & AFRICA**



- 8.1 Middle East & Africa Amino Acid Body Lotion by Country
  - 8.1.1 Middle East & Africa Amino Acid Body Lotion Sales by Country (2018-2023)
  - 8.1.2 Middle East & Africa Amino Acid Body Lotion Revenue by Country (2018-2023)
- 8.2 Middle East & Africa Amino Acid Body Lotion Sales by Type
- 8.3 Middle East & Africa Amino Acid Body Lotion Sales by Sales Channels
- 8.4 Egypt
- 8.5 South Africa
- 8.6 Israel
- 8.7 Turkev
- 8.8 GCC Countries

### 9 MARKET DRIVERS, CHALLENGES AND TRENDS

- 9.1 Market Drivers & Growth Opportunities
- 9.2 Market Challenges & Risks
- 9.3 Industry Trends

#### 10 MANUFACTURING COST STRUCTURE ANALYSIS

- 10.1 Raw Material and Suppliers
- 10.2 Manufacturing Cost Structure Analysis of Amino Acid Body Lotion
- 10.3 Manufacturing Process Analysis of Amino Acid Body Lotion
- 10.4 Industry Chain Structure of Amino Acid Body Lotion

#### 11 MARKETING, DISTRIBUTORS AND CUSTOMER

- 11.1 Sales Channel
  - 11.1.1 Direct Channels
  - 11.1.2 Indirect Channels
- 11.2 Amino Acid Body Lotion Distributors
- 11.3 Amino Acid Body Lotion Customer

# 12 WORLD FORECAST REVIEW FOR AMINO ACID BODY LOTION BY GEOGRAPHIC REGION

- 12.1 Global Amino Acid Body Lotion Market Size Forecast by Region
  - 12.1.1 Global Amino Acid Body Lotion Forecast by Region (2024-2029)
- 12.1.2 Global Amino Acid Body Lotion Annual Revenue Forecast by Region (2024-2029)



- 12.2 Americas Forecast by Country
- 12.3 APAC Forecast by Region
- 12.4 Europe Forecast by Country
- 12.5 Middle East & Africa Forecast by Country
- 12.6 Global Amino Acid Body Lotion Forecast by Type
- 12.7 Global Amino Acid Body Lotion Forecast by Sales Channels

#### 13 KEY PLAYERS ANALYSIS

- 13.1 Aminogenesis
  - 13.1.1 Aminogenesis Company Information
  - 13.1.2 Aminogenesis Amino Acid Body Lotion Product Portfolios and Specifications
- 13.1.3 Aminogenesis Amino Acid Body Lotion Sales, Revenue, Price and Gross Margin (2018-2023)
  - 13.1.4 Aminogenesis Main Business Overview
  - 13.1.5 Aminogenesis Latest Developments
- 13.2 Coccibeauty
  - 13.2.1 Coccibeauty Company Information
  - 13.2.2 Coccibeauty Amino Acid Body Lotion Product Portfolios and Specifications
- 13.2.3 Coccibeauty Amino Acid Body Lotion Sales, Revenue, Price and Gross Margin (2018-2023)
  - 13.2.4 Coccibeauty Main Business Overview
  - 13.2.5 Coccibeauty Latest Developments
- 13.3 Wholesale Supplies Plus
  - 13.3.1 Wholesale Supplies Plus Company Information
- 13.3.2 Wholesale Supplies Plus Amino Acid Body Lotion Product Portfolios and Specifications
- 13.3.3 Wholesale Supplies Plus Amino Acid Body Lotion Sales, Revenue, Price and Gross Margin (2018-2023)
  - 13.3.4 Wholesale Supplies Plus Main Business Overview
  - 13.3.5 Wholesale Supplies Plus Latest Developments
- 13.4 Kiehl's
  - 13.4.1 Kiehl's Company Information
  - 13.4.2 Kiehl's Amino Acid Body Lotion Product Portfolios and Specifications
- 13.4.3 Kiehl's Amino Acid Body Lotion Sales, Revenue, Price and Gross Margin (2018-2023)
  - 13.4.4 Kiehl's Main Business Overview
  - 13.4.5 Kiehl's Latest Developments
- 13.5 SkinCeuticals



- 13.5.1 SkinCeuticals Company Information
- 13.5.2 SkinCeuticals Amino Acid Body Lotion Product Portfolios and Specifications
- 13.5.3 SkinCeuticals Amino Acid Body Lotion Sales, Revenue, Price and Gross Margin (2018-2023)
  - 13.5.4 SkinCeuticals Main Business Overview
  - 13.5.5 SkinCeuticals Latest Developments
- 13.6 Cocoon
  - 13.6.1 Cocoon Company Information
  - 13.6.2 Cocoon Amino Acid Body Lotion Product Portfolios and Specifications
- 13.6.3 Cocoon Amino Acid Body Lotion Sales, Revenue, Price and Gross Margin (2018-2023)
  - 13.6.4 Cocoon Main Business Overview
- 13.6.5 Cocoon Latest Developments
- 13.7 Bodorme
  - 13.7.1 Bodorme Company Information
  - 13.7.2 Bodorme Amino Acid Body Lotion Product Portfolios and Specifications
- 13.7.3 Bodorme Amino Acid Body Lotion Sales, Revenue, Price and Gross Margin (2018-2023)
  - 13.7.4 Bodorme Main Business Overview
  - 13.7.5 Bodorme Latest Developments
- 13.8 RUYI
  - 13.8.1 RUYI Company Information
  - 13.8.2 RUYI Amino Acid Body Lotion Product Portfolios and Specifications
- 13.8.3 RUYI Amino Acid Body Lotion Sales, Revenue, Price and Gross Margin (2018-2023)
  - 13.8.4 RUYI Main Business Overview
  - 13.8.5 RUYI Latest Developments
- **13.9 MAGEC** 
  - 13.9.1 MAGEC Company Information
  - 13.9.2 MAGEC Amino Acid Body Lotion Product Portfolios and Specifications
- 13.9.3 MAGEC Amino Acid Body Lotion Sales, Revenue, Price and Gross Margin (2018-2023)
  - 13.9.4 MAGEC Main Business Overview
  - 13.9.5 MAGEC Latest Developments
- 13.10 COCOESSENCE
  - 13.10.1 COCOESSENCE Company Information
  - 13.10.2 COCOESSENCE Amino Acid Body Lotion Product Portfolios and
- Specifications
  - 13.10.3 COCOESSENCE Amino Acid Body Lotion Sales, Revenue, Price and Gross



## Margin (2018-2023)

- 13.10.4 COCOESSENCE Main Business Overview
- 13.10.5 COCOESSENCE Latest Developments
- 13.11 Enchanteur
  - 13.11.1 Enchanteur Company Information
  - 13.11.2 Enchanteur Amino Acid Body Lotion Product Portfolios and Specifications
- 13.11.3 Enchanteur Amino Acid Body Lotion Sales, Revenue, Price and Gross Margin (2018-2023)
  - 13.11.4 Enchanteur Main Business Overview
  - 13.11.5 Enchanteur Latest Developments

#### 14 RESEARCH FINDINGS AND CONCLUSION



# **List Of Tables**

#### LIST OF TABLES

- Table 1. Amino Acid Body Lotion Annual Sales CAGR by Geographic Region (2018, 2022 & 2029) & (\$ millions)
- Table 2. Amino Acid Body Lotion Annual Sales CAGR by Country/Region (2018, 2022 & 2029) & (\$ millions)
- Table 3. Major Players of Floral Fragrance
- Table 4. Major Players of Fruity Aroma
- Table 5. Major Players of Other
- Table 6. Global Amino Acid Body Lotion Sales by Type (2018-2023) & (K Units)
- Table 7. Global Amino Acid Body Lotion Sales Market Share by Type (2018-2023)
- Table 8. Global Amino Acid Body Lotion Revenue by Type (2018-2023) & (\$ million)
- Table 9. Global Amino Acid Body Lotion Revenue Market Share by Type (2018-2023)
- Table 10. Global Amino Acid Body Lotion Sale Price by Type (2018-2023) & (US\$/Unit)
- Table 11. Global Amino Acid Body Lotion Sales by Sales Channels (2018-2023) & (K Units)
- Table 12. Global Amino Acid Body Lotion Sales Market Share by Sales Channels (2018-2023)
- Table 13. Global Amino Acid Body Lotion Revenue by Sales Channels (2018-2023)
- Table 14. Global Amino Acid Body Lotion Revenue Market Share by Sales Channels (2018-2023)
- Table 15. Global Amino Acid Body Lotion Sale Price by Sales Channels (2018-2023) & (US\$/Unit)
- Table 16. Global Amino Acid Body Lotion Sales by Company (2018-2023) & (K Units)
- Table 17. Global Amino Acid Body Lotion Sales Market Share by Company (2018-2023)
- Table 18. Global Amino Acid Body Lotion Revenue by Company (2018-2023) (\$ Millions)
- Table 19. Global Amino Acid Body Lotion Revenue Market Share by Company (2018-2023)
- Table 20. Global Amino Acid Body Lotion Sale Price by Company (2018-2023) & (US\$/Unit)
- Table 21. Key Manufacturers Amino Acid Body Lotion Producing Area Distribution and Sales Area
- Table 22. Players Amino Acid Body Lotion Products Offered
- Table 23. Amino Acid Body Lotion Concentration Ratio (CR3, CR5 and CR10) & (2018-2023)
- Table 24. New Products and Potential Entrants



- Table 25. Mergers & Acquisitions, Expansion
- Table 26. Global Amino Acid Body Lotion Sales by Geographic Region (2018-2023) & (K Units)
- Table 27. Global Amino Acid Body Lotion Sales Market Share Geographic Region (2018-2023)
- Table 28. Global Amino Acid Body Lotion Revenue by Geographic Region (2018-2023) & (\$ millions)
- Table 29. Global Amino Acid Body Lotion Revenue Market Share by Geographic Region (2018-2023)
- Table 30. Global Amino Acid Body Lotion Sales by Country/Region (2018-2023) & (K Units)
- Table 31. Global Amino Acid Body Lotion Sales Market Share by Country/Region (2018-2023)
- Table 32. Global Amino Acid Body Lotion Revenue by Country/Region (2018-2023) & (\$ millions)
- Table 33. Global Amino Acid Body Lotion Revenue Market Share by Country/Region (2018-2023)
- Table 34. Americas Amino Acid Body Lotion Sales by Country (2018-2023) & (K Units)
- Table 35. Americas Amino Acid Body Lotion Sales Market Share by Country (2018-2023)
- Table 36. Americas Amino Acid Body Lotion Revenue by Country (2018-2023) & (\$ Millions)
- Table 37. Americas Amino Acid Body Lotion Revenue Market Share by Country (2018-2023)
- Table 38. Americas Amino Acid Body Lotion Sales by Type (2018-2023) & (K Units)
- Table 39. Americas Amino Acid Body Lotion Sales by Sales Channels (2018-2023) & (K Units)
- Table 40. APAC Amino Acid Body Lotion Sales by Region (2018-2023) & (K Units)
- Table 41. APAC Amino Acid Body Lotion Sales Market Share by Region (2018-2023)
- Table 42. APAC Amino Acid Body Lotion Revenue by Region (2018-2023) & (\$ Millions)
- Table 43. APAC Amino Acid Body Lotion Revenue Market Share by Region (2018-2023)
- Table 44. APAC Amino Acid Body Lotion Sales by Type (2018-2023) & (K Units)
- Table 45. APAC Amino Acid Body Lotion Sales by Sales Channels (2018-2023) & (K Units)
- Table 46. Europe Amino Acid Body Lotion Sales by Country (2018-2023) & (K Units)
- Table 47. Europe Amino Acid Body Lotion Sales Market Share by Country (2018-2023)
- Table 48. Europe Amino Acid Body Lotion Revenue by Country (2018-2023) & (\$ Millions)



- Table 49. Europe Amino Acid Body Lotion Revenue Market Share by Country (2018-2023)
- Table 50. Europe Amino Acid Body Lotion Sales by Type (2018-2023) & (K Units)
- Table 51. Europe Amino Acid Body Lotion Sales by Sales Channels (2018-2023) & (K Units)
- Table 52. Middle East & Africa Amino Acid Body Lotion Sales by Country (2018-2023) & (K Units)
- Table 53. Middle East & Africa Amino Acid Body Lotion Sales Market Share by Country (2018-2023)
- Table 54. Middle East & Africa Amino Acid Body Lotion Revenue by Country (2018-2023) & (\$ Millions)
- Table 55. Middle East & Africa Amino Acid Body Lotion Revenue Market Share by Country (2018-2023)
- Table 56. Middle East & Africa Amino Acid Body Lotion Sales by Type (2018-2023) & (K Units)
- Table 57. Middle East & Africa Amino Acid Body Lotion Sales by Sales Channels (2018-2023) & (K Units)
- Table 58. Key Market Drivers & Growth Opportunities of Amino Acid Body Lotion
- Table 59. Key Market Challenges & Risks of Amino Acid Body Lotion
- Table 60. Key Industry Trends of Amino Acid Body Lotion
- Table 61. Amino Acid Body Lotion Raw Material
- Table 62. Key Suppliers of Raw Materials
- Table 63. Amino Acid Body Lotion Distributors List
- Table 64. Amino Acid Body Lotion Customer List
- Table 65. Global Amino Acid Body Lotion Sales Forecast by Region (2024-2029) & (K Units)
- Table 66. Global Amino Acid Body Lotion Revenue Forecast by Region (2024-2029) & (\$ millions)
- Table 67. Americas Amino Acid Body Lotion Sales Forecast by Country (2024-2029) & (K Units)
- Table 68. Americas Amino Acid Body Lotion Revenue Forecast by Country (2024-2029) & (\$ millions)
- Table 69. APAC Amino Acid Body Lotion Sales Forecast by Region (2024-2029) & (K Units)
- Table 70. APAC Amino Acid Body Lotion Revenue Forecast by Region (2024-2029) & (\$ millions)
- Table 71. Europe Amino Acid Body Lotion Sales Forecast by Country (2024-2029) & (K Units)
- Table 72. Europe Amino Acid Body Lotion Revenue Forecast by Country (2024-2029) &



(\$ millions)

Table 73. Middle East & Africa Amino Acid Body Lotion Sales Forecast by Country (2024-2029) & (K Units)

Table 74. Middle East & Africa Amino Acid Body Lotion Revenue Forecast by Country (2024-2029) & (\$ millions)

Table 75. Global Amino Acid Body Lotion Sales Forecast by Type (2024-2029) & (K Units)

Table 76. Global Amino Acid Body Lotion Revenue Forecast by Type (2024-2029) & (\$ Millions)

Table 77. Global Amino Acid Body Lotion Sales Forecast by Sales Channels (2024-2029) & (K Units)

Table 78. Global Amino Acid Body Lotion Revenue Forecast by Sales Channels (2024-2029) & (\$ Millions)

Table 79. Aminogenesis Basic Information, Amino Acid Body Lotion Manufacturing Base, Sales Area and Its Competitors

Table 80. Aminogenesis Amino Acid Body Lotion Product Portfolios and Specifications

Table 81. Aminogenesis Amino Acid Body Lotion Sales (K Units), Revenue (\$ Million), Price (US\$/Unit) and Gross Margin (2018-2023)

Table 82. Aminogenesis Main Business

Table 83. Aminogenesis Latest Developments

Table 84. Coccibeauty Basic Information, Amino Acid Body Lotion Manufacturing Base, Sales Area and Its Competitors

Table 85. Coccibeauty Amino Acid Body Lotion Product Portfolios and Specifications

Table 86. Coccibeauty Amino Acid Body Lotion Sales (K Units), Revenue (\$ Million),

Price (US\$/Unit) and Gross Margin (2018-2023)

Table 87. Coccibeauty Main Business

Table 88. Coccibeauty Latest Developments

Table 89. Wholesale Supplies Plus Basic Information, Amino Acid Body Lotion

Manufacturing Base, Sales Area and Its Competitors

Table 90. Wholesale Supplies Plus Amino Acid Body Lotion Product Portfolios and Specifications

Table 91. Wholesale Supplies Plus Amino Acid Body Lotion Sales (K Units), Revenue (\$ Million), Price (US\$/Unit) and Gross Margin (2018-2023)

Table 92. Wholesale Supplies Plus Main Business

Table 93. Wholesale Supplies Plus Latest Developments

Table 94. Kiehl's Basic Information, Amino Acid Body Lotion Manufacturing Base,

Sales Area and Its Competitors

Table 95. Kiehl's Amino Acid Body Lotion Product Portfolios and Specifications

Table 96. Kiehl's Amino Acid Body Lotion Sales (K Units), Revenue (\$ Million), Price



(US\$/Unit) and Gross Margin (2018-2023)

Table 97. Kiehl's Main Business

Table 98. Kiehl's Latest Developments

Table 99. SkinCeuticals Basic Information, Amino Acid Body Lotion Manufacturing

Base, Sales Area and Its Competitors

Table 100. SkinCeuticals Amino Acid Body Lotion Product Portfolios and Specifications

Table 101. SkinCeuticals Amino Acid Body Lotion Sales (K Units), Revenue (\$ Million),

Price (US\$/Unit) and Gross Margin (2018-2023)

Table 102. SkinCeuticals Main Business

Table 103. SkinCeuticals Latest Developments

Table 104. Cocoon Basic Information, Amino Acid Body Lotion Manufacturing Base,

Sales Area and Its Competitors

Table 105. Cocoon Amino Acid Body Lotion Product Portfolios and Specifications

Table 106. Cocoon Amino Acid Body Lotion Sales (K Units), Revenue (\$ Million), Price

(US\$/Unit) and Gross Margin (2018-2023)

Table 107. Cocoon Main Business

Table 108. Cocoon Latest Developments

Table 109. Bodorme Basic Information, Amino Acid Body Lotion Manufacturing Base,

Sales Area and Its Competitors

Table 110. Bodorme Amino Acid Body Lotion Product Portfolios and Specifications

Table 111. Bodorme Amino Acid Body Lotion Sales (K Units), Revenue (\$ Million), Price

(US\$/Unit) and Gross Margin (2018-2023)

Table 112. Bodorme Main Business

Table 113. Bodorme Latest Developments

Table 114. RUYI Basic Information, Amino Acid Body Lotion Manufacturing Base, Sales

Area and Its Competitors

Table 115. RUYI Amino Acid Body Lotion Product Portfolios and Specifications

Table 116. RUYI Amino Acid Body Lotion Sales (K Units), Revenue (\$ Million), Price

(US\$/Unit) and Gross Margin (2018-2023)

Table 117. RUYI Main Business

Table 118. RUYI Latest Developments

Table 119. MAGEC Basic Information, Amino Acid Body Lotion Manufacturing Base,

Sales Area and Its Competitors

Table 120. MAGEC Amino Acid Body Lotion Product Portfolios and Specifications

Table 121. MAGEC Amino Acid Body Lotion Sales (K Units), Revenue (\$ Million), Price

(US\$/Unit) and Gross Margin (2018-2023)

Table 122. MAGEC Main Business

Table 123. MAGEC Latest Developments

Table 124. COCOESSENCE Basic Information, Amino Acid Body Lotion Manufacturing



Base, Sales Area and Its Competitors

Table 125. COCOESSENCE Amino Acid Body Lotion Product Portfolios and Specifications

Table 126. COCOESSENCE Amino Acid Body Lotion Sales (K Units), Revenue (\$ Million), Price (US\$/Unit) and Gross Margin (2018-2023)

Table 127. COCOESSENCE Main Business

Table 128. COCOESSENCE Latest Developments

Table 129. Enchanteur Basic Information, Amino Acid Body Lotion Manufacturing Base,

Sales Area and Its Competitors

Table 130. Enchanteur Amino Acid Body Lotion Product Portfolios and Specifications

Table 131. Enchanteur Amino Acid Body Lotion Sales (K Units), Revenue (\$ Million),

Price (US\$/Unit) and Gross Margin (2018-2023)

Table 132. Enchanteur Main Business

Table 133. Enchanteur Latest Developments



# **List Of Figures**

#### LIST OF FIGURES

- Figure 1. Picture of Amino Acid Body Lotion
- Figure 2. Amino Acid Body Lotion Report Years Considered
- Figure 3. Research Objectives
- Figure 4. Research Methodology
- Figure 5. Research Process and Data Source
- Figure 6. Global Amino Acid Body Lotion Sales Growth Rate 2018-2029 (K Units)
- Figure 7. Global Amino Acid Body Lotion Revenue Growth Rate 2018-2029 (\$ Millions)
- Figure 8. Amino Acid Body Lotion Sales by Region (2018, 2022 & 2029) & (\$ Millions)
- Figure 9. Product Picture of Floral Fragrance
- Figure 10. Product Picture of Fruity Aroma
- Figure 11. Product Picture of Other
- Figure 12. Global Amino Acid Body Lotion Sales Market Share by Type in 2022
- Figure 13. Global Amino Acid Body Lotion Revenue Market Share by Type (2018-2023)
- Figure 14. Amino Acid Body Lotion Consumed in Online Sales
- Figure 15. Global Amino Acid Body Lotion Market: Online Sales (2018-2023) & (K Units)
- Figure 16. Amino Acid Body Lotion Consumed in Offline Sales
- Figure 17. Global Amino Acid Body Lotion Market: Offline Sales (2018-2023) & (K Units)
- Figure 18. Global Amino Acid Body Lotion Sales Market Share by Sales Channels (2022)
- Figure 19. Global Amino Acid Body Lotion Revenue Market Share by Sales Channels in 2022
- Figure 20. Amino Acid Body Lotion Sales Market by Company in 2022 (K Units)
- Figure 21. Global Amino Acid Body Lotion Sales Market Share by Company in 2022
- Figure 22. Amino Acid Body Lotion Revenue Market by Company in 2022 (\$ Million)
- Figure 23. Global Amino Acid Body Lotion Revenue Market Share by Company in 2022
- Figure 24. Global Amino Acid Body Lotion Sales Market Share by Geographic Region (2018-2023)
- Figure 25. Global Amino Acid Body Lotion Revenue Market Share by Geographic Region in 2022
- Figure 26. Americas Amino Acid Body Lotion Sales 2018-2023 (K Units)
- Figure 27. Americas Amino Acid Body Lotion Revenue 2018-2023 (\$ Millions)
- Figure 28. APAC Amino Acid Body Lotion Sales 2018-2023 (K Units)
- Figure 29. APAC Amino Acid Body Lotion Revenue 2018-2023 (\$ Millions)
- Figure 30. Europe Amino Acid Body Lotion Sales 2018-2023 (K Units)
- Figure 31. Europe Amino Acid Body Lotion Revenue 2018-2023 (\$ Millions)



- Figure 32. Middle East & Africa Amino Acid Body Lotion Sales 2018-2023 (K Units)
- Figure 33. Middle East & Africa Amino Acid Body Lotion Revenue 2018-2023 (\$ Millions)
- Figure 34. Americas Amino Acid Body Lotion Sales Market Share by Country in 2022
- Figure 35. Americas Amino Acid Body Lotion Revenue Market Share by Country in 2022
- Figure 36. Americas Amino Acid Body Lotion Sales Market Share by Type (2018-2023)
- Figure 37. Americas Amino Acid Body Lotion Sales Market Share by Sales Channels (2018-2023)
- Figure 38. United States Amino Acid Body Lotion Revenue Growth 2018-2023 (\$ Millions)
- Figure 39. Canada Amino Acid Body Lotion Revenue Growth 2018-2023 (\$ Millions)
- Figure 40. Mexico Amino Acid Body Lotion Revenue Growth 2018-2023 (\$ Millions)
- Figure 41. Brazil Amino Acid Body Lotion Revenue Growth 2018-2023 (\$ Millions)
- Figure 42. APAC Amino Acid Body Lotion Sales Market Share by Region in 2022
- Figure 43. APAC Amino Acid Body Lotion Revenue Market Share by Regions in 2022
- Figure 44. APAC Amino Acid Body Lotion Sales Market Share by Type (2018-2023)
- Figure 45. APAC Amino Acid Body Lotion Sales Market Share by Sales Channels (2018-2023)
- Figure 46. China Amino Acid Body Lotion Revenue Growth 2018-2023 (\$ Millions)
- Figure 47. Japan Amino Acid Body Lotion Revenue Growth 2018-2023 (\$ Millions)
- Figure 48. South Korea Amino Acid Body Lotion Revenue Growth 2018-2023 (\$ Millions)
- Figure 49. Southeast Asia Amino Acid Body Lotion Revenue Growth 2018-2023 (\$ Millions)
- Figure 50. India Amino Acid Body Lotion Revenue Growth 2018-2023 (\$ Millions)
- Figure 51. Australia Amino Acid Body Lotion Revenue Growth 2018-2023 (\$ Millions)
- Figure 52. China Taiwan Amino Acid Body Lotion Revenue Growth 2018-2023 (\$ Millions)
- Figure 53. Europe Amino Acid Body Lotion Sales Market Share by Country in 2022
- Figure 54. Europe Amino Acid Body Lotion Revenue Market Share by Country in 2022
- Figure 55. Europe Amino Acid Body Lotion Sales Market Share by Type (2018-2023)
- Figure 56. Europe Amino Acid Body Lotion Sales Market Share by Sales Channels (2018-2023)
- Figure 57. Germany Amino Acid Body Lotion Revenue Growth 2018-2023 (\$ Millions)
- Figure 58. France Amino Acid Body Lotion Revenue Growth 2018-2023 (\$ Millions)
- Figure 59. UK Amino Acid Body Lotion Revenue Growth 2018-2023 (\$ Millions)
- Figure 60. Italy Amino Acid Body Lotion Revenue Growth 2018-2023 (\$ Millions)
- Figure 61. Russia Amino Acid Body Lotion Revenue Growth 2018-2023 (\$ Millions)



Figure 62. Middle East & Africa Amino Acid Body Lotion Sales Market Share by Country in 2022

Figure 63. Middle East & Africa Amino Acid Body Lotion Revenue Market Share by Country in 2022

Figure 64. Middle East & Africa Amino Acid Body Lotion Sales Market Share by Type (2018-2023)

Figure 65. Middle East & Africa Amino Acid Body Lotion Sales Market Share by Sales Channels (2018-2023)

Figure 66. Egypt Amino Acid Body Lotion Revenue Growth 2018-2023 (\$ Millions)

Figure 67. South Africa Amino Acid Body Lotion Revenue Growth 2018-2023 (\$ Millions)

Figure 68. Israel Amino Acid Body Lotion Revenue Growth 2018-2023 (\$ Millions)

Figure 69. Turkey Amino Acid Body Lotion Revenue Growth 2018-2023 (\$ Millions)

Figure 70. GCC Country Amino Acid Body Lotion Revenue Growth 2018-2023 (\$ Millions)

Figure 71. Manufacturing Cost Structure Analysis of Amino Acid Body Lotion in 2022

Figure 72. Manufacturing Process Analysis of Amino Acid Body Lotion

Figure 73. Industry Chain Structure of Amino Acid Body Lotion

Figure 74. Channels of Distribution

Figure 75. Global Amino Acid Body Lotion Sales Market Forecast by Region (2024-2029)

Figure 76. Global Amino Acid Body Lotion Revenue Market Share Forecast by Region (2024-2029)

Figure 77. Global Amino Acid Body Lotion Sales Market Share Forecast by Type (2024-2029)

Figure 78. Global Amino Acid Body Lotion Revenue Market Share Forecast by Type (2024-2029)

Figure 79. Global Amino Acid Body Lotion Sales Market Share Forecast by Sales Channels (2024-2029)

Figure 80. Global Amino Acid Body Lotion Revenue Market Share Forecast by Sales Channels (2024-2029)



#### I would like to order

Product name: Global Amino Acid Body Lotion Market Growth 2023-2029

Product link: <a href="https://marketpublishers.com/r/G7659E89C56CEN.html">https://marketpublishers.com/r/G7659E89C56CEN.html</a>

Price: US\$ 3,660.00 (Single User License / Electronic Delivery)

If you want to order Corporate License or Hard Copy, please, contact our Customer

Service:

info@marketpublishers.com

# **Payment**

To pay by Credit Card (Visa, MasterCard, American Express, PayPal), please, click button on product page <a href="https://marketpublishers.com/r/G7659E89C56CEN.html">https://marketpublishers.com/r/G7659E89C56CEN.html</a>

To pay by Wire Transfer, please, fill in your contact details in the form below:

First name:	
Last name:	
Email:	
Company:	
Address:	
City:	
Zip code:	
Country:	
Tel:	
Fax:	
Your message:	
	**All fields are required
	Custumer signature

Please, note that by ordering from marketpublishers.com you are agreeing to our Terms & Conditions at <a href="https://marketpublishers.com/docs/terms.html">https://marketpublishers.com/docs/terms.html</a>

To place an order via fax simply print this form, fill in the information below and fax the completed form to +44 20 7900 3970