

Global Aluminum Snow Anchor Market Growth 2023-2029

https://marketpublishers.com/r/GB44E90832EBEN.html

Date: November 2023

Pages: 115

Price: US\$ 3,660.00 (Single User License)

ID: GB44E90832EBEN

Abstracts

The report requires updating with new data and is sent in 48 hours after order is placed.

According to our LPI (LP Information) latest study, the global Aluminum Snow Anchor market size was valued at US\$ million in 2022. With growing demand in downstream market, the Aluminum Snow Anchor is forecast to a readjusted size of US\$ million by 2029 with a CAGR of % during review period.

The research report highlights the growth potential of the global Aluminum Snow Anchor market. Aluminum Snow Anchor are expected to show stable growth in the future market. However, product differentiation, reducing costs, and supply chain optimization remain crucial for the widespread adoption of Aluminum Snow Anchor. Market players need to invest in research and development, forge strategic partnerships, and align their offerings with evolving consumer preferences to capitalize on the immense opportunities presented by the Aluminum Snow Anchor market.

Aluminum snow anchor is a type of natural or artificial protection used in mountaineering, alpine climbing and ice climbing as an anchor. A snow anchor is used both for climbing and for securing tents and other camping gear, that is designed for use in snow.

Key Features:

The report on Aluminum Snow Anchor market reflects various aspects and provide valuable insights into the industry.

Market Size and Growth: The research report provide an overview of the current size



and growth of the Aluminum Snow Anchor market. It may include historical data, market segmentation by Type (e.g., 18', 24'), and regional breakdowns.

Market Drivers and Challenges: The report can identify and analyse the factors driving the growth of the Aluminum Snow Anchor market, such as government regulations, environmental concerns, technological advancements, and changing consumer preferences. It can also highlight the challenges faced by the industry, including infrastructure limitations, range anxiety, and high upfront costs.

Competitive Landscape: The research report provides analysis of the competitive landscape within the Aluminum Snow Anchor market. It includes profiles of key players, their market share, strategies, and product offerings. The report can also highlight emerging players and their potential impact on the market.

Technological Developments: The research report can delve into the latest technological developments in the Aluminum Snow Anchor industry. This include advancements in Aluminum Snow Anchor technology, Aluminum Snow Anchor new entrants, Aluminum Snow Anchor new investment, and other innovations that are shaping the future of Aluminum Snow Anchor.

Downstream Procumbent Preference: The report can shed light on customer procumbent behaviour and adoption trends in the Aluminum Snow Anchor market. It includes factors influencing customer ' purchasing decisions, preferences for Aluminum Snow Anchor product.

Government Policies and Incentives: The research report analyse the impact of government policies and incentives on the Aluminum Snow Anchor market. This may include an assessment of regulatory frameworks, subsidies, tax incentives, and other measures aimed at promoting Aluminum Snow Anchor market. The report also evaluates the effectiveness of these policies in driving market growth.

Environmental Impact and Sustainability: The research report assess the environmental impact and sustainability aspects of the Aluminum Snow Anchor market.

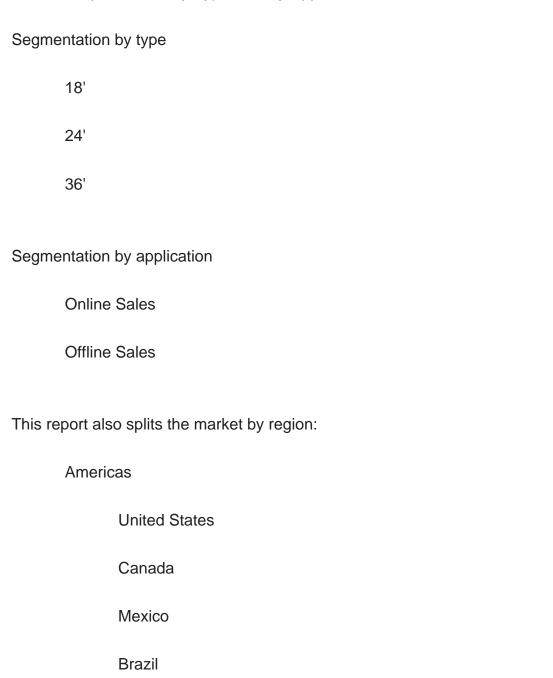
Market Forecasts and Future Outlook: Based on the analysis conducted, the research report provide market forecasts and outlook for the Aluminum Snow Anchor industry. This includes projections of market size, growth rates, regional trends, and predictions on technological advancements and policy developments.



Recommendations and Opportunities: The report conclude with recommendations for industry stakeholders, policymakers, and investors. It highlights potential opportunities for market players to capitalize on emerging trends, overcome challenges, and contribute to the growth and development of the Aluminum Snow Anchor market.

Market Segmentation:

Aluminum Snow Anchor market is split by Type and by Application. For the period 2018-2029, the growth among segments provides accurate calculations and forecasts for consumption value by Type, and by Application in terms of volume and value.





APAC	
	China
	Japan
	Korea
	Southeast Asia
	India
	Australia
Europe	е
	Germany
	France
	UK
	Italy
	Russia
Middle	East & Africa
	Egypt
	South Africa
	Israel
	Turkey
	GCC Countries



The below companies that are profiled have been selected based on inputs gathered from primary experts and analyzing the company's coverage, product portfolio, its market penetration.

MSR	
SMC	
Fixe	
Yates	
Climbing Technology	
DMM	
Gipfel	
Snow Peak	
Olympus	
Omega	
Petzl	
Arctic Anchor	
uestions Addressed in this Report	

Key Q

What is the 10-year outlook for the global Aluminum Snow Anchor market?

What factors are driving Aluminum Snow Anchor market growth, globally and by region?

Which technologies are poised for the fastest growth by market and region?

How do Aluminum Snow Anchor market opportunities vary by end market size?



How does Aluminum Snow Anchor break out type, application?



Contents

The report requires updating with new data and is sent in 48 hours after order is placed.

According to our LPI (LP Information) latest study, the global Aluminum Snow Anchor market size was valued at US\$ million in 2022. With growing demand in downstream market, the Aluminum Snow Anchor is forecast to a readjusted size of US\$ million by 2029 with a CAGR of % during review period.

The research report highlights the growth potential of the global Aluminum Snow Anchor market. Aluminum Snow Anchor are expected to show stable growth in the future market. However, product differentiation, reducing costs, and supply chain optimization remain crucial for the widespread adoption of Aluminum Snow Anchor. Market players need to invest in research and development, forge strategic partnerships, and align their offerings with evolving consumer preferences to capitalize on the immense opportunities presented by the Aluminum Snow Anchor market.

Aluminum snow anchor is a type of natural or artificial protection used in mountaineering, alpine climbing and ice climbing as an anchor. A snow anchor is used both for climbing and for securing tents and other camping gear, that is designed for use in snow.

Key Features:

The report on Aluminum Snow Anchor market reflects various aspects and provide valuable insights into the industry.

Market Size and Growth: The research report provide an overview of the current size and growth of the Aluminum Snow Anchor market. It may include historical data, market segmentation by Type (e.g., 18', 24'), and regional breakdowns.

Market Drivers and Challenges: The report can identify and analyse the factors driving the growth of the Aluminum Snow Anchor market, such as government regulations, environmental concerns, technological advancements, and changing consumer preferences. It can also highlight the challenges faced by the industry, including infrastructure limitations, range anxiety, and high upfront costs.

Competitive Landscape: The research report provides analysis of the competitive



landscape within the Aluminum Snow Anchor market. It includes profiles of key players, their market share, strategies, and product offerings. The report can also highlight emerging players and their potential impact on the market.

Technological Developments: The research report can delve into the latest technological developments in the Aluminum Snow Anchor industry. This include advancements in Aluminum Snow Anchor technology, Aluminum Snow Anchor new entrants, Aluminum Snow Anchor new investment, and other innovations that are shaping the future of Aluminum Snow Anchor.

Downstream Procumbent Preference: The report can shed light on customer procumbent behaviour and adoption trends in the Aluminum Snow Anchor market. It includes factors influencing customer ' purchasing decisions, preferences for Aluminum Snow Anchor product.

Government Policies and Incentives: The research report analyse the impact of government policies and incentives on the Aluminum Snow Anchor market. This may include an assessment of regulatory frameworks, subsidies, tax incentives, and other measures aimed at promoting Aluminum Snow Anchor market. The report also evaluates the effectiveness of these policies in driving market growth.

Environmental Impact and Sustainability: The research report assess the environmental impact and sustainability aspects of the Aluminum Snow Anchor market.

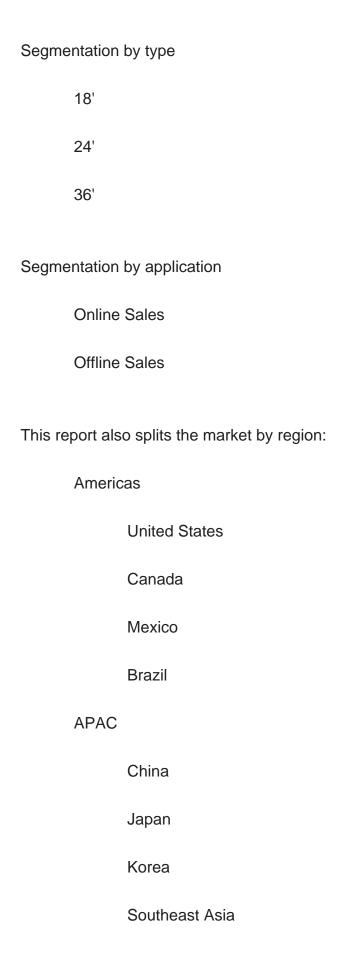
Market Forecasts and Future Outlook: Based on the analysis conducted, the research report provide market forecasts and outlook for the Aluminum Snow Anchor industry. This includes projections of market size, growth rates, regional trends, and predictions on technological advancements and policy developments.

Recommendations and Opportunities: The report conclude with recommendations for industry stakeholders, policymakers, and investors. It highlights potential opportunities for market players to capitalize on emerging trends, overcome challenges, and contribute to the growth and development of the Aluminum Snow Anchor market.

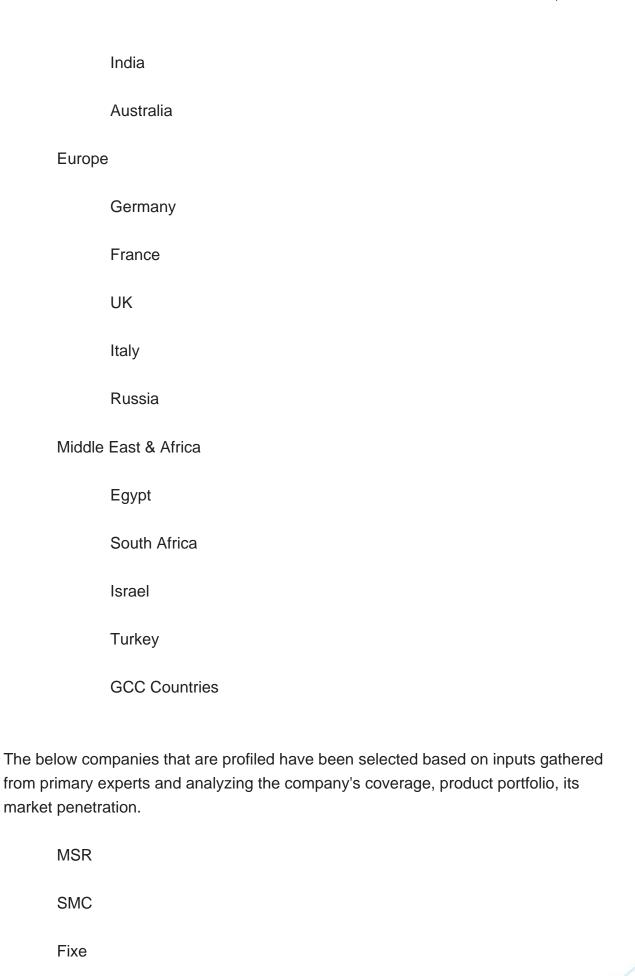
Market Segmentation:

Aluminum Snow Anchor market is split by Type and by Application. For the period 2018-2029, the growth among segments provides accurate calculations and forecasts for consumption value by Type, and by Application in terms of volume and value.











Yates		
Climbing Technology		
DMM		
Gipfel		
Snow Peak		
Olympus		
Omega		
Petzl		
Arctic Anchor		
Key Questions Addressed in this Report		
What is the 10-year outlook for the global Aluminum Snow Anchor market?		
What factors are driving Aluminum Snow Anchor market growth, globally and by region?		
Which technologies are poised for the fastest growth by market and region?		
How do Aluminum Snow Anchor market opportunities vary by end market size?		
How does Aluminum Snow Anchor break out type, application?		



List Of Tables

LIST OF TABLES

- Table 1. Aluminum Snow Anchor Annual Sales CAGR by Geographic Region (2018, 2022 & 2029) & (\$ millions)
- Table 2. Aluminum Snow Anchor Annual Sales CAGR by Country/Region (2018, 2022 & 2029) & (\$ millions)
- Table 3. Major Players of 18'
- Table 4. Major Players of 24'
- Table 5. Major Players of 36'
- Table 6. Global Aluminum Snow Anchor Sales by Type (2018-2023) & (K Units)
- Table 7. Global Aluminum Snow Anchor Sales Market Share by Type (2018-2023)
- Table 8. Global Aluminum Snow Anchor Revenue by Type (2018-2023) & (\$ million)
- Table 9. Global Aluminum Snow Anchor Revenue Market Share by Type (2018-2023)
- Table 10. Global Aluminum Snow Anchor Sale Price by Type (2018-2023) & (US\$/Unit)
- Table 11. Global Aluminum Snow Anchor Sales by Application (2018-2023) & (K Units)
- Table 12. Global Aluminum Snow Anchor Sales Market Share by Application (2018-2023)
- Table 13. Global Aluminum Snow Anchor Revenue by Application (2018-2023)
- Table 14. Global Aluminum Snow Anchor Revenue Market Share by Application (2018-2023)
- Table 15. Global Aluminum Snow Anchor Sale Price by Application (2018-2023) & (US\$/Unit)
- Table 16. Global Aluminum Snow Anchor Sales by Company (2018-2023) & (K Units)
- Table 17. Global Aluminum Snow Anchor Sales Market Share by Company (2018-2023)
- Table 18. Global Aluminum Snow Anchor Revenue by Company (2018-2023) (\$ Millions)
- Table 19. Global Aluminum Snow Anchor Revenue Market Share by Company (2018-2023)
- Table 20. Global Aluminum Snow Anchor Sale Price by Company (2018-2023) & (US\$/Unit)
- Table 21. Key Manufacturers Aluminum Snow Anchor Producing Area Distribution and Sales Area
- Table 22. Players Aluminum Snow Anchor Products Offered
- Table 23. Aluminum Snow Anchor Concentration Ratio (CR3, CR5 and CR10) & (2018-2023)
- Table 24. New Products and Potential Entrants
- Table 25. Mergers & Acquisitions, Expansion



- Table 26. Global Aluminum Snow Anchor Sales by Geographic Region (2018-2023) & (K Units)
- Table 27. Global Aluminum Snow Anchor Sales Market Share Geographic Region (2018-2023)
- Table 28. Global Aluminum Snow Anchor Revenue by Geographic Region (2018-2023) & (\$ millions)
- Table 29. Global Aluminum Snow Anchor Revenue Market Share by Geographic Region (2018-2023)
- Table 30. Global Aluminum Snow Anchor Sales by Country/Region (2018-2023) & (K Units)
- Table 31. Global Aluminum Snow Anchor Sales Market Share by Country/Region (2018-2023)
- Table 32. Global Aluminum Snow Anchor Revenue by Country/Region (2018-2023) & (\$ millions)
- Table 33. Global Aluminum Snow Anchor Revenue Market Share by Country/Region (2018-2023)
- Table 34. Americas Aluminum Snow Anchor Sales by Country (2018-2023) & (K Units)
- Table 35. Americas Aluminum Snow Anchor Sales Market Share by Country (2018-2023)
- Table 36. Americas Aluminum Snow Anchor Revenue by Country (2018-2023) & (\$ Millions)
- Table 37. Americas Aluminum Snow Anchor Revenue Market Share by Country (2018-2023)
- Table 38. Americas Aluminum Snow Anchor Sales by Type (2018-2023) & (K Units)
- Table 39. Americas Aluminum Snow Anchor Sales by Application (2018-2023) & (K Units)
- Table 40. APAC Aluminum Snow Anchor Sales by Region (2018-2023) & (K Units)
- Table 41. APAC Aluminum Snow Anchor Sales Market Share by Region (2018-2023)
- Table 42. APAC Aluminum Snow Anchor Revenue by Region (2018-2023) & (\$ Millions)
- Table 43. APAC Aluminum Snow Anchor Revenue Market Share by Region (2018-2023)
- Table 44. APAC Aluminum Snow Anchor Sales by Type (2018-2023) & (K Units)
- Table 45. APAC Aluminum Snow Anchor Sales by Application (2018-2023) & (K Units)
- Table 46. Europe Aluminum Snow Anchor Sales by Country (2018-2023) & (K Units)
- Table 47. Europe Aluminum Snow Anchor Sales Market Share by Country (2018-2023)
- Table 48. Europe Aluminum Snow Anchor Revenue by Country (2018-2023) & (\$ Millions)
- Table 49. Europe Aluminum Snow Anchor Revenue Market Share by Country (2018-2023)



- Table 50. Europe Aluminum Snow Anchor Sales by Type (2018-2023) & (K Units)
- Table 51. Europe Aluminum Snow Anchor Sales by Application (2018-2023) & (K Units)
- Table 52. Middle East & Africa Aluminum Snow Anchor Sales by Country (2018-2023) & (K Units)
- Table 53. Middle East & Africa Aluminum Snow Anchor Sales Market Share by Country (2018-2023)
- Table 54. Middle East & Africa Aluminum Snow Anchor Revenue by Country (2018-2023) & (\$ Millions)
- Table 55. Middle East & Africa Aluminum Snow Anchor Revenue Market Share by Country (2018-2023)
- Table 56. Middle East & Africa Aluminum Snow Anchor Sales by Type (2018-2023) & (K Units)
- Table 57. Middle East & Africa Aluminum Snow Anchor Sales by Application (2018-2023) & (K Units)
- Table 58. Key Market Drivers & Growth Opportunities of Aluminum Snow Anchor
- Table 59. Key Market Challenges & Risks of Aluminum Snow Anchor
- Table 60. Key Industry Trends of Aluminum Snow Anchor
- Table 61. Aluminum Snow Anchor Raw Material
- Table 62. Key Suppliers of Raw Materials
- Table 63. Aluminum Snow Anchor Distributors List
- Table 64. Aluminum Snow Anchor Customer List
- Table 65. Global Aluminum Snow Anchor Sales Forecast by Region (2024-2029) & (K Units)
- Table 66. Global Aluminum Snow Anchor Revenue Forecast by Region (2024-2029) & (\$ millions)
- Table 67. Americas Aluminum Snow Anchor Sales Forecast by Country (2024-2029) & (K Units)
- Table 68. Americas Aluminum Snow Anchor Revenue Forecast by Country (2024-2029) & (\$ millions)
- Table 69. APAC Aluminum Snow Anchor Sales Forecast by Region (2024-2029) & (K Units)
- Table 70. APAC Aluminum Snow Anchor Revenue Forecast by Region (2024-2029) & (\$ millions)
- Table 71. Europe Aluminum Snow Anchor Sales Forecast by Country (2024-2029) & (K Units)
- Table 72. Europe Aluminum Snow Anchor Revenue Forecast by Country (2024-2029) & (\$ millions)
- Table 73. Middle East & Africa Aluminum Snow Anchor Sales Forecast by Country (2024-2029) & (K Units)



Table 74. Middle East & Africa Aluminum Snow Anchor Revenue Forecast by Country (2024-2029) & (\$ millions)

Table 75. Global Aluminum Snow Anchor Sales Forecast by Type (2024-2029) & (K Units)

Table 76. Global Aluminum Snow Anchor Revenue Forecast by Type (2024-2029) & (\$ Millions)

Table 77. Global Aluminum Snow Anchor Sales Forecast by Application (2024-2029) & (K Units)

Table 78. Global Aluminum Snow Anchor Revenue Forecast by Application (2024-2029) & (\$ Millions)

Table 79. MSR Basic Information, Aluminum Snow Anchor Manufacturing Base, Sales Area and Its Competitors

Table 80. MSR Aluminum Snow Anchor Product Portfolios and Specifications

Table 81. MSR Aluminum Snow Anchor Sales (K Units), Revenue (\$ Million), Price (US\$/Unit) and Gross Margin (2018-2023)

Table 82. MSR Main Business

Table 83. MSR Latest Developments

Table 84. SMC Basic Information, Aluminum Snow Anchor Manufacturing Base, Sales Area and Its Competitors

Table 85. SMC Aluminum Snow Anchor Product Portfolios and Specifications

Table 86. SMC Aluminum Snow Anchor Sales (K Units), Revenue (\$ Million), Price (US\$/Unit) and Gross Margin (2018-2023)

Table 87. SMC Main Business

Table 88. SMC Latest Developments

Table 89. Fixe Basic Information, Aluminum Snow Anchor Manufacturing Base, Sales Area and Its Competitors

Table 90. Fixe Aluminum Snow Anchor Product Portfolios and Specifications

Table 91. Fixe Aluminum Snow Anchor Sales (K Units), Revenue (\$ Million), Price (US\$/Unit) and Gross Margin (2018-2023)

Table 92. Fixe Main Business

Table 93. Fixe Latest Developments

Table 94. Yates Basic Information, Aluminum Snow Anchor Manufacturing Base, Sales Area and Its Competitors

Table 95. Yates Aluminum Snow Anchor Product Portfolios and Specifications

Table 96. Yates Aluminum Snow Anchor Sales (K Units), Revenue (\$ Million), Price (US\$/Unit) and Gross Margin (2018-2023)

Table 97. Yates Main Business

Table 98. Yates Latest Developments

Table 99. Climbing Technology Basic Information, Aluminum Snow Anchor



Manufacturing Base, Sales Area and Its Competitors

Table 100. Climbing Technology Aluminum Snow Anchor Product Portfolios and Specifications

Table 101. Climbing Technology Aluminum Snow Anchor Sales (K Units), Revenue (\$ Million), Price (US\$/Unit) and Gross Margin (2018-2023)

Table 102. Climbing Technology Main Business

Table 103. Climbing Technology Latest Developments

Table 104. DMM Basic Information, Aluminum Snow Anchor Manufacturing Base, Sales Area and Its Competitors

Table 105. DMM Aluminum Snow Anchor Product Portfolios and Specifications

Table 106. DMM Aluminum Snow Anchor Sales (K Units), Revenue (\$ Million), Price (US\$/Unit) and Gross Margin (2018-2023)

Table 107. DMM Main Business

Table 108. DMM Latest Developments

Table 109. Gipfel Basic Information, Aluminum Snow Anchor Manufacturing Base,

Sales Area and Its Competitors

Table 110. Gipfel Aluminum Snow Anchor Product Portfolios and Specifications

Table 111. Gipfel Aluminum Snow Anchor Sales (K Units), Revenue (\$ Million), Price

(US\$/Unit) and Gross Margin (2018-2023)

Table 112. Gipfel Main Business

Table 113. Gipfel Latest Developments

Table 114. Snow Peak Basic Information, Aluminum Snow Anchor Manufacturing Base,

Sales Area and Its Competitors

Table 115. Snow Peak Aluminum Snow Anchor Product Portfolios and Specifications

Table 116. Snow Peak Aluminum Snow Anchor Sales (K Units), Revenue (\$ Million),

Price (US\$/Unit) and Gross Margin (2018-2023)

Table 117. Snow Peak Main Business

Table 118. Snow Peak Latest Developments

Table 119. Olympus Basic Information, Aluminum Snow Anchor Manufacturing Base,

Sales Area and Its Competitors

Table 120. Olympus Aluminum Snow Anchor Product Portfolios and Specifications

Table 121. Olympus Aluminum Snow Anchor Sales (K Units), Revenue (\$ Million), Price

(US\$/Unit) and Gross Margin (2018-2023)

Table 122. Olympus Main Business

Table 123. Olympus Latest Developments

Table 124. Omega Basic Information, Aluminum Snow Anchor Manufacturing Base,

Sales Area and Its Competitors

Table 125. Omega Aluminum Snow Anchor Product Portfolios and Specifications

Table 126. Omega Aluminum Snow Anchor Sales (K Units), Revenue (\$ Million), Price



(US\$/Unit) and Gross Margin (2018-2023)

Table 127. Omega Main Business

Table 128. Omega Latest Developments

Table 129. Petzl Basic Information, Aluminum Snow Anchor Manufacturing Base, Sales Area and Its Competitors

Table 130. Petzl Aluminum Snow Anchor Product Portfolios and Specifications

Table 131. Petzl Aluminum Snow Anchor Sales (K Units), Revenue (\$ Million), Price

(US\$/Unit) and Gross Margin (2018-2023)

Table 132. Petzl Main Business

Table 133. Petzl Latest Developments

Table 134. Arctic Anchor Basic Information, Aluminum Snow Anchor Manufacturing

Base, Sales Area and Its Competitors

Table 135. Arctic Anchor Aluminum Snow Anchor Product Portfolios and Specifications

Table 136. Arctic Anchor Aluminum Snow Anchor Sales (K Units), Revenue (\$ Million),

Price (US\$/Unit) and Gross Margin (2018-2023)

Table 137. Arctic Anchor Main Business

Table 138. Arctic Anchor Latest Developments



List Of Figures

LIST OF FIGURES

- Figure 1. Picture of Aluminum Snow Anchor
- Figure 2. Aluminum Snow Anchor Report Years Considered
- Figure 3. Research Objectives
- Figure 4. Research Methodology
- Figure 5. Research Process and Data Source
- Figure 6. Global Aluminum Snow Anchor Sales Growth Rate 2018-2029 (K Units)
- Figure 7. Global Aluminum Snow Anchor Revenue Growth Rate 2018-2029 (\$ Millions)
- Figure 8. Aluminum Snow Anchor Sales by Region (2018, 2022 & 2029) & (\$ Millions)
- Figure 9. Product Picture of 18'
- Figure 10. Product Picture of 24'
- Figure 11. Product Picture of 36'
- Figure 12. Global Aluminum Snow Anchor Sales Market Share by Type in 2022
- Figure 13. Global Aluminum Snow Anchor Revenue Market Share by Type (2018-2023)
- Figure 14. Aluminum Snow Anchor Consumed in Online Sales
- Figure 15. Global Aluminum Snow Anchor Market: Online Sales (2018-2023) & (K Units)
- Figure 16. Aluminum Snow Anchor Consumed in Offline Sales
- Figure 17. Global Aluminum Snow Anchor Market: Offline Sales (2018-2023) & (K Units)
- Figure 18. Global Aluminum Snow Anchor Sales Market Share by Application (2022)
- Figure 19. Global Aluminum Snow Anchor Revenue Market Share by Application in 2022
- Figure 20. Aluminum Snow Anchor Sales Market by Company in 2022 (K Units)
- Figure 21. Global Aluminum Snow Anchor Sales Market Share by Company in 2022
- Figure 22. Aluminum Snow Anchor Revenue Market by Company in 2022 (\$ Million)
- Figure 23. Global Aluminum Snow Anchor Revenue Market Share by Company in 2022
- Figure 24. Global Aluminum Snow Anchor Sales Market Share by Geographic Region (2018-2023)
- Figure 25. Global Aluminum Snow Anchor Revenue Market Share by Geographic Region in 2022
- Figure 26. Americas Aluminum Snow Anchor Sales 2018-2023 (K Units)
- Figure 27. Americas Aluminum Snow Anchor Revenue 2018-2023 (\$ Millions)
- Figure 28. APAC Aluminum Snow Anchor Sales 2018-2023 (K Units)
- Figure 29. APAC Aluminum Snow Anchor Revenue 2018-2023 (\$ Millions)
- Figure 30. Europe Aluminum Snow Anchor Sales 2018-2023 (K Units)



- Figure 31. Europe Aluminum Snow Anchor Revenue 2018-2023 (\$ Millions)
- Figure 32. Middle East & Africa Aluminum Snow Anchor Sales 2018-2023 (K Units)
- Figure 33. Middle East & Africa Aluminum Snow Anchor Revenue 2018-2023 (\$ Millions)
- Figure 34. Americas Aluminum Snow Anchor Sales Market Share by Country in 2022
- Figure 35. Americas Aluminum Snow Anchor Revenue Market Share by Country in 2022
- Figure 36. Americas Aluminum Snow Anchor Sales Market Share by Type (2018-2023)
- Figure 37. Americas Aluminum Snow Anchor Sales Market Share by Application (2018-2023)
- Figure 38. United States Aluminum Snow Anchor Revenue Growth 2018-2023 (\$ Millions)
- Figure 39. Canada Aluminum Snow Anchor Revenue Growth 2018-2023 (\$ Millions)
- Figure 40. Mexico Aluminum Snow Anchor Revenue Growth 2018-2023 (\$ Millions)
- Figure 41. Brazil Aluminum Snow Anchor Revenue Growth 2018-2023 (\$ Millions)
- Figure 42. APAC Aluminum Snow Anchor Sales Market Share by Region in 2022
- Figure 43. APAC Aluminum Snow Anchor Revenue Market Share by Regions in 2022
- Figure 44. APAC Aluminum Snow Anchor Sales Market Share by Type (2018-2023)
- Figure 45. APAC Aluminum Snow Anchor Sales Market Share by Application (2018-2023)
- Figure 46. China Aluminum Snow Anchor Revenue Growth 2018-2023 (\$ Millions)
- Figure 47. Japan Aluminum Snow Anchor Revenue Growth 2018-2023 (\$ Millions)
- Figure 48. South Korea Aluminum Snow Anchor Revenue Growth 2018-2023 (\$ Millions)
- Figure 49. Southeast Asia Aluminum Snow Anchor Revenue Growth 2018-2023 (\$ Millions)
- Figure 50. India Aluminum Snow Anchor Revenue Growth 2018-2023 (\$ Millions)
- Figure 51. Australia Aluminum Snow Anchor Revenue Growth 2018-2023 (\$ Millions)
- Figure 52. China Taiwan Aluminum Snow Anchor Revenue Growth 2018-2023 (\$ Millions)
- Figure 53. Europe Aluminum Snow Anchor Sales Market Share by Country in 2022
- Figure 54. Europe Aluminum Snow Anchor Revenue Market Share by Country in 2022
- Figure 55. Europe Aluminum Snow Anchor Sales Market Share by Type (2018-2023)
- Figure 56. Europe Aluminum Snow Anchor Sales Market Share by Application (2018-2023)
- Figure 57. Germany Aluminum Snow Anchor Revenue Growth 2018-2023 (\$ Millions)
- Figure 58. France Aluminum Snow Anchor Revenue Growth 2018-2023 (\$ Millions)
- Figure 59. UK Aluminum Snow Anchor Revenue Growth 2018-2023 (\$ Millions)
- Figure 60. Italy Aluminum Snow Anchor Revenue Growth 2018-2023 (\$ Millions)



- Figure 61. Russia Aluminum Snow Anchor Revenue Growth 2018-2023 (\$ Millions)
- Figure 62. Middle East & Africa Aluminum Snow Anchor Sales Market Share by Country in 2022
- Figure 63. Middle East & Africa Aluminum Snow Anchor Revenue Market Share by Country in 2022
- Figure 64. Middle East & Africa Aluminum Snow Anchor Sales Market Share by Type (2018-2023)
- Figure 65. Middle East & Africa Aluminum Snow Anchor Sales Market Share by Application (2018-2023)
- Figure 66. Egypt Aluminum Snow Anchor Revenue Growth 2018-2023 (\$ Millions)
- Figure 67. South Africa Aluminum Snow Anchor Revenue Growth 2018-2023 (\$ Millions)
- Figure 68. Israel Aluminum Snow Anchor Revenue Growth 2018-2023 (\$ Millions)
- Figure 69. Turkey Aluminum Snow Anchor Revenue Growth 2018-2023 (\$ Millions)
- Figure 70. GCC Country Aluminum Snow Anchor Revenue Growth 2018-2023 (\$ Millions)
- Figure 71. Manufacturing Cost Structure Analysis of Aluminum Snow Anchor in 2022
- Figure 72. Manufacturing Process Analysis of Aluminum Snow Anchor
- Figure 73. Industry Chain Structure of Aluminum Snow Anchor
- Figure 74. Channels of Distribution
- Figure 75. Global Aluminum Snow Anchor Sales Market Forecast by Region (2024-2029)
- Figure 76. Global Aluminum Snow Anchor Revenue Market Share Forecast by Region (2024-2029)
- Figure 77. Global Aluminum Snow Anchor Sales Market Share Forecast by Type (2024-2029)
- Figure 78. Global Aluminum Snow Anchor Revenue Market Share Forecast by Type (2024-2029)
- Figure 79. Global Aluminum Snow Anchor Sales Market Share Forecast by Application (2024-2029)
- Figure 80. Global Aluminum Snow Anchor Revenue Market Share Forecast by Application (2024-2029)



I would like to order

Product name: Global Aluminum Snow Anchor Market Growth 2023-2029
Product link: https://marketpublishers.com/r/GB44E90832EBEN.html

Price: US\$ 3,660.00 (Single User License / Electronic Delivery)

If you want to order Corporate License or Hard Copy, please, contact our Customer

Service:

info@marketpublishers.com

Payment

To pay by Credit Card (Visa, MasterCard, American Express, PayPal), please, click button on product page https://marketpublishers.com/r/GB44E90832EBEN.html

To pay by Wire Transfer, please, fill in your contact details in the form below:

First name:	
Last name:	
Email:	
Company:	
Address:	
City:	
Zip code:	
Country:	
Tel:	
Fax:	
Your message:	
	**All fields are required
	Custumer signature

Please, note that by ordering from marketpublishers.com you are agreeing to our Terms & Conditions at https://marketpublishers.com/docs/terms.html

To place an order via fax simply print this form, fill in the information below and fax the completed form to +44 20 7900 3970