

Global All-In-One Weighing and Labeling Machine Market Growth 2023-2029

https://marketpublishers.com/r/GFB8BB32247FEN.html

Date: January 2023

Pages: 100

Price: US\$ 3,660.00 (Single User License)

ID: GFB8BB32247FEN

Abstracts

The report requires updating with new data and is sent in 48 hours after order is placed.

The conventional label paper of automatic weighing labeling machine includes plain paper, coated paper, metal foil, and composite paper, which can be used to make labels. We can choose according to the printing method and the type of adhesive used, and the printing method should be based on Depending on the color requirements of the label pattern and the cost of printing, composite materials like metal boxes and it can produce labels that can be combined with recesses or patterns to form special decorative effects. For example, metallic luster, since the metal is affected by water washing, it is often used as a longevity label on the surface of products or containers. And our automatic weighing and labeling machine often uses plastic shrink film as armband for various packaging containers. It has the advantages of good decoration effect, convenient and reliable operation and large-scale production.

LPI (LP Information)' newest research report, the "All-In-One Weighing and Labeling Machine Industry Forecast" looks at past sales and reviews total world All-In-One Weighing and Labeling Machine sales in 2022, providing a comprehensive analysis by region and market sector of projected All-In-One Weighing and Labeling Machine sales for 2023 through 2029. With All-In-One Weighing and Labeling Machine sales broken down by region, market sector and sub-sector, this report provides a detailed analysis in US\$ millions of the world All-In-One Weighing and Labeling Machine industry.

This Insight Report provides a comprehensive analysis of the global All-In-One Weighing and Labeling Machine landscape and highlights key trends related to product segmentation, company formation, revenue, and market share, latest development, and M&A activity. This report also analyzes the strategies of leading global companies with



a focus on All-In-One Weighing and Labeling Machine portfolios and capabilities, market entry strategies, market positions, and geographic footprints, to better understand these firms' unique position in an accelerating global All-In-One Weighing and Labeling Machine market.

This Insight Report evaluates the key market trends, drivers, and affecting factors shaping the global outlook for All-In-One Weighing and Labeling Machine and breaks down the forecast by type, by application, geography, and market size to highlight emerging pockets of opportunity. With a transparent methodology based on hundreds of bottom-up qualitative and quantitative market inputs, this study forecast offers a highly nuanced view of the current state and future trajectory in the global All-In-One Weighing and Labeling Machine.

The global All-In-One Weighing and Labeling Machine market size is projected to grow from US\$ million in 2022 to US\$ million in 2029; it is expected to grow at a CAGR of % from 2023 to 2029.

United States market for All-In-One Weighing and Labeling Machine is estimated to increase from US\$ million in 2022 to US\$ million by 2029, at a CAGR of % from 2023 through 2029.

China market for All-In-One Weighing and Labeling Machine is estimated to increase from US\$ million in 2022 to US\$ million by 2029, at a CAGR of % from 2023 through 2029.

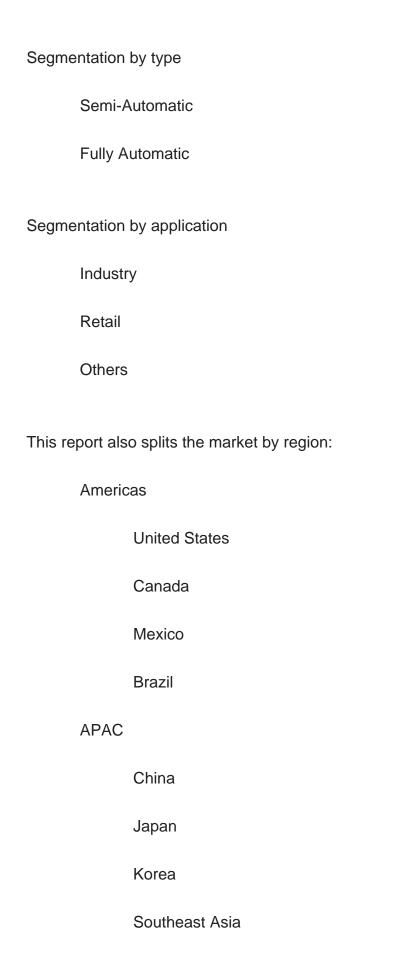
Europe market for All-In-One Weighing and Labeling Machine is estimated to increase from US\$ million in 2022 to US\$ million by 2029, at a CAGR of % from 2023 through 2029.

Global key All-In-One Weighing and Labeling Machine players cover Wedderburn, SF Engineering, Ossid, Ishida, Teraoka Seiko, BAYKON, Mettler Toledo, Minebea Intec and ESPERA-WERKE, etc. In terms of revenue, the global two largest companies occupied for a share nearly % in 2022.

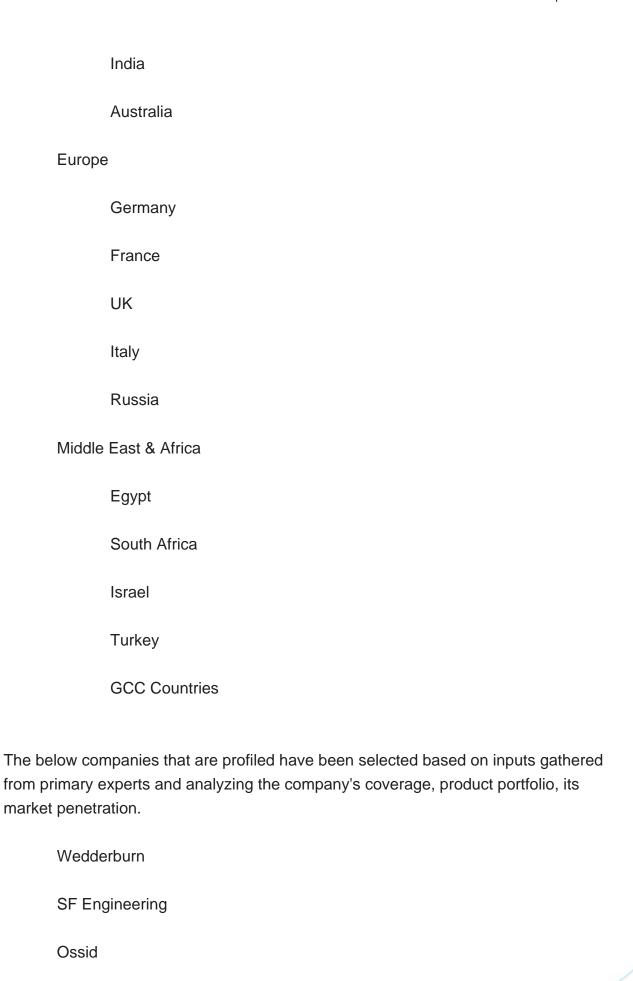
This report presents a comprehensive overview, market shares, and growth opportunities of All-In-One Weighing and Labeling Machine market by product type, application, key manufacturers and key regions and countries.

Market Segmentation:

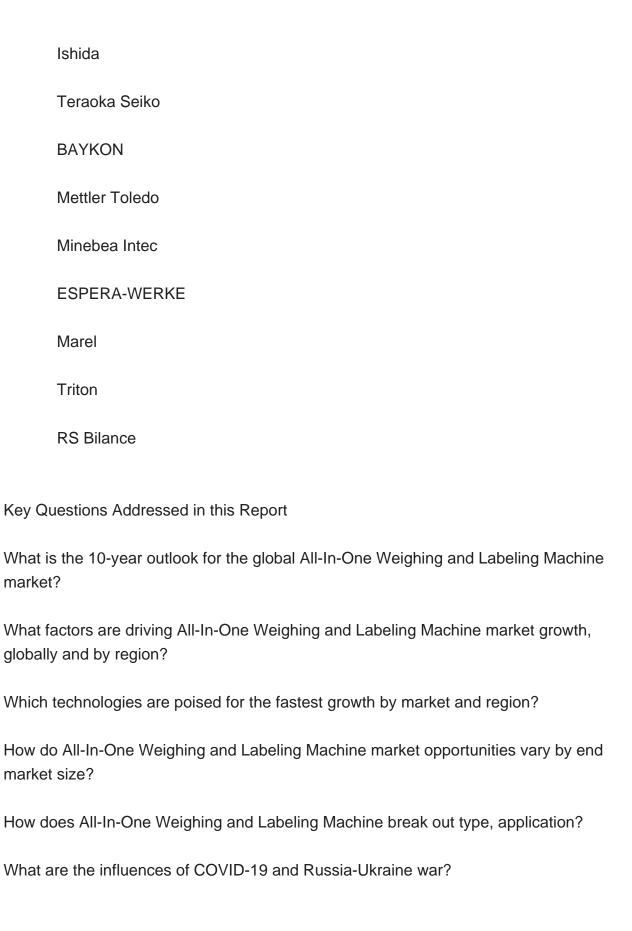














Contents

1 SCOPE OF THE REPORT

- 1.1 Market Introduction
- 1.2 Years Considered
- 1.3 Research Objectives
- 1.4 Market Research Methodology
- 1.5 Research Process and Data Source
- 1.6 Economic Indicators
- 1.7 Currency Considered
- 1.8 Market Estimation Caveats

2 EXECUTIVE SUMMARY

- 2.1 World Market Overview
 - 2.1.1 Global All-In-One Weighing and Labeling Machine Annual Sales 2018-2029
- 2.1.2 World Current & Future Analysis for All-In-One Weighing and Labeling Machine by Geographic Region, 2018, 2022 & 2029
- 2.1.3 World Current & Future Analysis for All-In-One Weighing and Labeling Machine by Country/Region, 2018, 2022 & 2029
- 2.2 All-In-One Weighing and Labeling Machine Segment by Type
 - 2.2.1 Semi-Automatic
 - 2.2.2 Fully Automatic
- 2.3 All-In-One Weighing and Labeling Machine Sales by Type
- 2.3.1 Global All-In-One Weighing and Labeling Machine Sales Market Share by Type (2018-2023)
- 2.3.2 Global All-In-One Weighing and Labeling Machine Revenue and Market Share by Type (2018-2023)
- 2.3.3 Global All-In-One Weighing and Labeling Machine Sale Price by Type (2018-2023)
- 2.4 All-In-One Weighing and Labeling Machine Segment by Application
 - 2.4.1 Industry
 - 2.4.2 Retail
 - 2.4.3 Others
- 2.5 All-In-One Weighing and Labeling Machine Sales by Application
- 2.5.1 Global All-In-One Weighing and Labeling Machine Sale Market Share by Application (2018-2023)
 - 2.5.2 Global All-In-One Weighing and Labeling Machine Revenue and Market Share



by Application (2018-2023)

2.5.3 Global All-In-One Weighing and Labeling Machine Sale Price by Application (2018-2023)

3 GLOBAL ALL-IN-ONE WEIGHING AND LABELING MACHINE BY COMPANY

- 3.1 Global All-In-One Weighing and Labeling Machine Breakdown Data by Company
- 3.1.1 Global All-In-One Weighing and Labeling Machine Annual Sales by Company (2018-2023)
- 3.1.2 Global All-In-One Weighing and Labeling Machine Sales Market Share by Company (2018-2023)
- 3.2 Global All-In-One Weighing and Labeling Machine Annual Revenue by Company (2018-2023)
- 3.2.1 Global All-In-One Weighing and Labeling Machine Revenue by Company (2018-2023)
- 3.2.2 Global All-In-One Weighing and Labeling Machine Revenue Market Share by Company (2018-2023)
- 3.3 Global All-In-One Weighing and Labeling Machine Sale Price by Company
- 3.4 Key Manufacturers All-In-One Weighing and Labeling Machine Producing Area Distribution, Sales Area, Product Type
- 3.4.1 Key Manufacturers All-In-One Weighing and Labeling Machine Product Location Distribution
- 3.4.2 Players All-In-One Weighing and Labeling Machine Products Offered
- 3.5 Market Concentration Rate Analysis
 - 3.5.1 Competition Landscape Analysis
 - 3.5.2 Concentration Ratio (CR3, CR5 and CR10) & (2018-2023)
- 3.6 New Products and Potential Entrants
- 3.7 Mergers & Acquisitions, Expansion

4 WORLD HISTORIC REVIEW FOR ALL-IN-ONE WEIGHING AND LABELING MACHINE BY GEOGRAPHIC REGION

- 4.1 World Historic All-In-One Weighing and Labeling Machine Market Size by Geographic Region (2018-2023)
- 4.1.1 Global All-In-One Weighing and Labeling Machine Annual Sales by Geographic Region (2018-2023)
- 4.1.2 Global All-In-One Weighing and Labeling Machine Annual Revenue by Geographic Region (2018-2023)
- 4.2 World Historic All-In-One Weighing and Labeling Machine Market Size by



Country/Region (2018-2023)

- 4.2.1 Global All-In-One Weighing and Labeling Machine Annual Sales by Country/Region (2018-2023)
- 4.2.2 Global All-In-One Weighing and Labeling Machine Annual Revenue by Country/Region (2018-2023)
- 4.3 Americas All-In-One Weighing and Labeling Machine Sales Growth
- 4.4 APAC All-In-One Weighing and Labeling Machine Sales Growth
- 4.5 Europe All-In-One Weighing and Labeling Machine Sales Growth
- 4.6 Middle East & Africa All-In-One Weighing and Labeling Machine Sales Growth

5 AMERICAS

- 5.1 Americas All-In-One Weighing and Labeling Machine Sales by Country
- 5.1.1 Americas All-In-One Weighing and Labeling Machine Sales by Country (2018-2023)
- 5.1.2 Americas All-In-One Weighing and Labeling Machine Revenue by Country (2018-2023)
- 5.2 Americas All-In-One Weighing and Labeling Machine Sales by Type
- 5.3 Americas All-In-One Weighing and Labeling Machine Sales by Application
- 5.4 United States
- 5.5 Canada
- 5.6 Mexico
- 5.7 Brazil

6 APAC

- 6.1 APAC All-In-One Weighing and Labeling Machine Sales by Region
- 6.1.1 APAC All-In-One Weighing and Labeling Machine Sales by Region (2018-2023)
- 6.1.2 APAC All-In-One Weighing and Labeling Machine Revenue by Region (2018-2023)
- 6.2 APAC All-In-One Weighing and Labeling Machine Sales by Type
- 6.3 APAC All-In-One Weighing and Labeling Machine Sales by Application
- 6.4 China
- 6.5 Japan
- 6.6 South Korea
- 6.7 Southeast Asia
- 6.8 India
- 6.9 Australia
- 6.10 China Taiwan



7 EUROPE

- 7.1 Europe All-In-One Weighing and Labeling Machine by Country
- 7.1.1 Europe All-In-One Weighing and Labeling Machine Sales by Country (2018-2023)
- 7.1.2 Europe All-In-One Weighing and Labeling Machine Revenue by Country (2018-2023)
- 7.2 Europe All-In-One Weighing and Labeling Machine Sales by Type
- 7.3 Europe All-In-One Weighing and Labeling Machine Sales by Application
- 7.4 Germany
- 7.5 France
- 7.6 UK
- 7.7 Italy
- 7.8 Russia

8 MIDDLE EAST & AFRICA

- 8.1 Middle East & Africa All-In-One Weighing and Labeling Machine by Country
- 8.1.1 Middle East & Africa All-In-One Weighing and Labeling Machine Sales by Country (2018-2023)
- 8.1.2 Middle East & Africa All-In-One Weighing and Labeling Machine Revenue by Country (2018-2023)
- 8.2 Middle East & Africa All-In-One Weighing and Labeling Machine Sales by Type
- 8.3 Middle East & Africa All-In-One Weighing and Labeling Machine Sales by Application
- 8.4 Egypt
- 8.5 South Africa
- 8.6 Israel
- 8.7 Turkey
- 8.8 GCC Countries

9 MARKET DRIVERS, CHALLENGES AND TRENDS

- 9.1 Market Drivers & Growth Opportunities
- 9.2 Market Challenges & Risks
- 9.3 Industry Trends

10 MANUFACTURING COST STRUCTURE ANALYSIS



- 10.1 Raw Material and Suppliers
- 10.2 Manufacturing Cost Structure Analysis of All-In-One Weighing and Labeling Machine
- 10.3 Manufacturing Process Analysis of All-In-One Weighing and Labeling Machine
- 10.4 Industry Chain Structure of All-In-One Weighing and Labeling Machine

11 MARKETING, DISTRIBUTORS AND CUSTOMER

- 11.1 Sales Channel
 - 11.1.1 Direct Channels
 - 11.1.2 Indirect Channels
- 11.2 All-In-One Weighing and Labeling Machine Distributors
- 11.3 All-In-One Weighing and Labeling Machine Customer

12 WORLD FORECAST REVIEW FOR ALL-IN-ONE WEIGHING AND LABELING MACHINE BY GEOGRAPHIC REGION

- 12.1 Global All-In-One Weighing and Labeling Machine Market Size Forecast by Region
- 12.1.1 Global All-In-One Weighing and Labeling Machine Forecast by Region (2024-2029)
- 12.1.2 Global All-In-One Weighing and Labeling Machine Annual Revenue Forecast by Region (2024-2029)
- 12.2 Americas Forecast by Country
- 12.3 APAC Forecast by Region
- 12.4 Europe Forecast by Country
- 12.5 Middle East & Africa Forecast by Country
- 12.6 Global All-In-One Weighing and Labeling Machine Forecast by Type
- 12.7 Global All-In-One Weighing and Labeling Machine Forecast by Application

13 KEY PLAYERS ANALYSIS

- 13.1 Wedderburn
 - 13.1.1 Wedderburn Company Information
- 13.1.2 Wedderburn All-In-One Weighing and Labeling Machine Product Portfolios and Specifications
- 13.1.3 Wedderburn All-In-One Weighing and Labeling Machine Sales, Revenue, Price and Gross Margin (2018-2023)
 - 13.1.4 Wedderburn Main Business Overview



- 13.1.5 Wedderburn Latest Developments
- 13.2 SF Engineering
- 13.2.1 SF Engineering Company Information
- 13.2.2 SF Engineering All-In-One Weighing and Labeling Machine Product Portfolios and Specifications
- 13.2.3 SF Engineering All-In-One Weighing and Labeling Machine Sales, Revenue, Price and Gross Margin (2018-2023)
 - 13.2.4 SF Engineering Main Business Overview
- 13.2.5 SF Engineering Latest Developments
- 13.3 Ossid
 - 13.3.1 Ossid Company Information
- 13.3.2 Ossid All-In-One Weighing and Labeling Machine Product Portfolios and Specifications
- 13.3.3 Ossid All-In-One Weighing and Labeling Machine Sales, Revenue, Price and Gross Margin (2018-2023)
 - 13.3.4 Ossid Main Business Overview
 - 13.3.5 Ossid Latest Developments
- 13.4 Ishida
 - 13.4.1 Ishida Company Information
- 13.4.2 Ishida All-In-One Weighing and Labeling Machine Product Portfolios and Specifications
- 13.4.3 Ishida All-In-One Weighing and Labeling Machine Sales, Revenue, Price and Gross Margin (2018-2023)
 - 13.4.4 Ishida Main Business Overview
 - 13.4.5 Ishida Latest Developments
- 13.5 Teraoka Seiko
 - 13.5.1 Teraoka Seiko Company Information
- 13.5.2 Teraoka Seiko All-In-One Weighing and Labeling Machine Product Portfolios and Specifications
- 13.5.3 Teraoka Seiko All-In-One Weighing and Labeling Machine Sales, Revenue, Price and Gross Margin (2018-2023)
 - 13.5.4 Teraoka Seiko Main Business Overview
 - 13.5.5 Teraoka Seiko Latest Developments
- 13.6 BAYKON
 - 13.6.1 BAYKON Company Information
- 13.6.2 BAYKON All-In-One Weighing and Labeling Machine Product Portfolios and Specifications
- 13.6.3 BAYKON All-In-One Weighing and Labeling Machine Sales, Revenue, Price and Gross Margin (2018-2023)



- 13.6.4 BAYKON Main Business Overview
- 13.6.5 BAYKON Latest Developments
- 13.7 Mettler Toledo
- 13.7.1 Mettler Toledo Company Information
- 13.7.2 Mettler Toledo All-In-One Weighing and Labeling Machine Product Portfolios and Specifications
- 13.7.3 Mettler Toledo All-In-One Weighing and Labeling Machine Sales, Revenue, Price and Gross Margin (2018-2023)
 - 13.7.4 Mettler Toledo Main Business Overview
 - 13.7.5 Mettler Toledo Latest Developments
- 13.8 Minebea Intec
 - 13.8.1 Minebea Intec Company Information
- 13.8.2 Minebea Intec All-In-One Weighing and Labeling Machine Product Portfolios and Specifications
- 13.8.3 Minebea Intec All-In-One Weighing and Labeling Machine Sales, Revenue, Price and Gross Margin (2018-2023)
 - 13.8.4 Minebea Intec Main Business Overview
 - 13.8.5 Minebea Intec Latest Developments
- 13.9 ESPERA-WERKE
 - 13.9.1 ESPERA-WERKE Company Information
- 13.9.2 ESPERA-WERKE All-In-One Weighing and Labeling Machine Product Portfolios and Specifications
- 13.9.3 ESPERA-WERKE All-In-One Weighing and Labeling Machine Sales, Revenue, Price and Gross Margin (2018-2023)
 - 13.9.4 ESPERA-WERKE Main Business Overview
 - 13.9.5 ESPERA-WERKE Latest Developments
- 13.10 Marel
 - 13.10.1 Marel Company Information
- 13.10.2 Marel All-In-One Weighing and Labeling Machine Product Portfolios and Specifications
- 13.10.3 Marel All-In-One Weighing and Labeling Machine Sales, Revenue, Price and Gross Margin (2018-2023)
 - 13.10.4 Marel Main Business Overview
 - 13.10.5 Marel Latest Developments
- 13.11 Triton
 - 13.11.1 Triton Company Information
- 13.11.2 Triton All-In-One Weighing and Labeling Machine Product Portfolios and Specifications
 - 13.11.3 Triton All-In-One Weighing and Labeling Machine Sales, Revenue, Price and



Gross Margin (2018-2023)

- 13.11.4 Triton Main Business Overview
- 13.11.5 Triton Latest Developments
- 13.12 RS Bilance
 - 13.12.1 RS Bilance Company Information
- 13.12.2 RS Bilance All-In-One Weighing and Labeling Machine Product Portfolios and Specifications
- 13.12.3 RS Bilance All-In-One Weighing and Labeling Machine Sales, Revenue, Price and Gross Margin (2018-2023)
 - 13.12.4 RS Bilance Main Business Overview
 - 13.12.5 RS Bilance Latest Developments

14 RESEARCH FINDINGS AND CONCLUSION



List Of Tables

LIST OF TABLES

Table 1. All-In-One Weighing and Labeling Machine Annual Sales CAGR by Geographic Region (2018, 2022 & 2029) & (\$ millions)

Table 2. All-In-One Weighing and Labeling Machine Annual Sales CAGR by Country/Region (2018, 2022 & 2029) & (\$ millions)

Table 3. Major Players of Semi-Automatic

Table 4. Major Players of Fully Automatic

Table 5. Global All-In-One Weighing and Labeling Machine Sales by Type (2018-2023) & (K Units)

Table 6. Global All-In-One Weighing and Labeling Machine Sales Market Share by Type (2018-2023)

Table 7. Global All-In-One Weighing and Labeling Machine Revenue by Type (2018-2023) & (\$ million)

Table 8. Global All-In-One Weighing and Labeling Machine Revenue Market Share by Type (2018-2023)

Table 9. Global All-In-One Weighing and Labeling Machine Sale Price by Type (2018-2023) & (US\$/Unit)

Table 10. Global All-In-One Weighing and Labeling Machine Sales by Application (2018-2023) & (K Units)

Table 11. Global All-In-One Weighing and Labeling Machine Sales Market Share by Application (2018-2023)

Table 12. Global All-In-One Weighing and Labeling Machine Revenue by Application (2018-2023)

Table 13. Global All-In-One Weighing and Labeling Machine Revenue Market Share by Application (2018-2023)

Table 14. Global All-In-One Weighing and Labeling Machine Sale Price by Application (2018-2023) & (US\$/Unit)

Table 15. Global All-In-One Weighing and Labeling Machine Sales by Company (2018-2023) & (K Units)

Table 16. Global All-In-One Weighing and Labeling Machine Sales Market Share by Company (2018-2023)

Table 17. Global All-In-One Weighing and Labeling Machine Revenue by Company (2018-2023) (\$ Millions)

Table 18. Global All-In-One Weighing and Labeling Machine Revenue Market Share by Company (2018-2023)

Table 19. Global All-In-One Weighing and Labeling Machine Sale Price by Company



(2018-2023) & (US\$/Unit)

Table 20. Key Manufacturers All-In-One Weighing and Labeling Machine Producing Area Distribution and Sales Area

Table 21. Players All-In-One Weighing and Labeling Machine Products Offered

Table 22. All-In-One Weighing and Labeling Machine Concentration Ratio (CR3, CR5 and CR10) & (2018-2023)

Table 23. New Products and Potential Entrants

Table 24. Mergers & Acquisitions, Expansion

Table 25. Global All-In-One Weighing and Labeling Machine Sales by Geographic Region (2018-2023) & (K Units)

Table 26. Global All-In-One Weighing and Labeling Machine Sales Market Share Geographic Region (2018-2023)

Table 27. Global All-In-One Weighing and Labeling Machine Revenue by Geographic Region (2018-2023) & (\$ millions)

Table 28. Global All-In-One Weighing and Labeling Machine Revenue Market Share by Geographic Region (2018-2023)

Table 29. Global All-In-One Weighing and Labeling Machine Sales by Country/Region (2018-2023) & (K Units)

Table 30. Global All-In-One Weighing and Labeling Machine Sales Market Share by Country/Region (2018-2023)

Table 31. Global All-In-One Weighing and Labeling Machine Revenue by Country/Region (2018-2023) & (\$ millions)

Table 32. Global All-In-One Weighing and Labeling Machine Revenue Market Share by Country/Region (2018-2023)

Table 33. Americas All-In-One Weighing and Labeling Machine Sales by Country (2018-2023) & (K Units)

Table 34. Americas All-In-One Weighing and Labeling Machine Sales Market Share by Country (2018-2023)

Table 35. Americas All-In-One Weighing and Labeling Machine Revenue by Country (2018-2023) & (\$ Millions)

Table 36. Americas All-In-One Weighing and Labeling Machine Revenue Market Share by Country (2018-2023)

Table 37. Americas All-In-One Weighing and Labeling Machine Sales by Type (2018-2023) & (K Units)

Table 38. Americas All-In-One Weighing and Labeling Machine Sales by Application (2018-2023) & (K Units)

Table 39. APAC All-In-One Weighing and Labeling Machine Sales by Region (2018-2023) & (K Units)

Table 40. APAC All-In-One Weighing and Labeling Machine Sales Market Share by



Region (2018-2023)

Table 41. APAC All-In-One Weighing and Labeling Machine Revenue by Region (2018-2023) & (\$ Millions)

Table 42. APAC All-In-One Weighing and Labeling Machine Revenue Market Share by Region (2018-2023)

Table 43. APAC All-In-One Weighing and Labeling Machine Sales by Type (2018-2023) & (K Units)

Table 44. APAC All-In-One Weighing and Labeling Machine Sales by Application (2018-2023) & (K Units)

Table 45. Europe All-In-One Weighing and Labeling Machine Sales by Country (2018-2023) & (K Units)

Table 46. Europe All-In-One Weighing and Labeling Machine Sales Market Share by Country (2018-2023)

Table 47. Europe All-In-One Weighing and Labeling Machine Revenue by Country (2018-2023) & (\$ Millions)

Table 48. Europe All-In-One Weighing and Labeling Machine Revenue Market Share by Country (2018-2023)

Table 49. Europe All-In-One Weighing and Labeling Machine Sales by Type (2018-2023) & (K Units)

Table 50. Europe All-In-One Weighing and Labeling Machine Sales by Application (2018-2023) & (K Units)

Table 51. Middle East & Africa All-In-One Weighing and Labeling Machine Sales by Country (2018-2023) & (K Units)

Table 52. Middle East & Africa All-In-One Weighing and Labeling Machine Sales Market Share by Country (2018-2023)

Table 53. Middle East & Africa All-In-One Weighing and Labeling Machine Revenue by Country (2018-2023) & (\$ Millions)

Table 54. Middle East & Africa All-In-One Weighing and Labeling Machine Revenue Market Share by Country (2018-2023)

Table 55. Middle East & Africa All-In-One Weighing and Labeling Machine Sales by Type (2018-2023) & (K Units)

Table 56. Middle East & Africa All-In-One Weighing and Labeling Machine Sales by Application (2018-2023) & (K Units)

Table 57. Key Market Drivers & Growth Opportunities of All-In-One Weighing and Labeling Machine

Table 58. Key Market Challenges & Risks of All-In-One Weighing and Labeling Machine

Table 59. Key Industry Trends of All-In-One Weighing and Labeling Machine

Table 60. All-In-One Weighing and Labeling Machine Raw Material

Table 61. Key Suppliers of Raw Materials



- Table 62. All-In-One Weighing and Labeling Machine Distributors List
- Table 63. All-In-One Weighing and Labeling Machine Customer List
- Table 64. Global All-In-One Weighing and Labeling Machine Sales Forecast by Region (2024-2029) & (K Units)
- Table 65. Global All-In-One Weighing and Labeling Machine Revenue Forecast by Region (2024-2029) & (\$ millions)
- Table 66. Americas All-In-One Weighing and Labeling Machine Sales Forecast by Country (2024-2029) & (K Units)
- Table 67. Americas All-In-One Weighing and Labeling Machine Revenue Forecast by Country (2024-2029) & (\$ millions)
- Table 68. APAC All-In-One Weighing and Labeling Machine Sales Forecast by Region (2024-2029) & (K Units)
- Table 69. APAC All-In-One Weighing and Labeling Machine Revenue Forecast by Region (2024-2029) & (\$ millions)
- Table 70. Europe All-In-One Weighing and Labeling Machine Sales Forecast by Country (2024-2029) & (K Units)
- Table 71. Europe All-In-One Weighing and Labeling Machine Revenue Forecast by Country (2024-2029) & (\$ millions)
- Table 72. Middle East & Africa All-In-One Weighing and Labeling Machine Sales Forecast by Country (2024-2029) & (K Units)
- Table 73. Middle East & Africa All-In-One Weighing and Labeling Machine Revenue Forecast by Country (2024-2029) & (\$ millions)
- Table 74. Global All-In-One Weighing and Labeling Machine Sales Forecast by Type (2024-2029) & (K Units)
- Table 75. Global All-In-One Weighing and Labeling Machine Revenue Forecast by Type (2024-2029) & (\$ Millions)
- Table 76. Global All-In-One Weighing and Labeling Machine Sales Forecast by Application (2024-2029) & (K Units)
- Table 77. Global All-In-One Weighing and Labeling Machine Revenue Forecast by Application (2024-2029) & (\$ Millions)
- Table 78. Wedderburn Basic Information, All-In-One Weighing and Labeling Machine Manufacturing Base, Sales Area and Its Competitors
- Table 79. Wedderburn All-In-One Weighing and Labeling Machine Product Portfolios and Specifications
- Table 80. Wedderburn All-In-One Weighing and Labeling Machine Sales (K Units),
- Revenue (\$ Million), Price (US\$/Unit) and Gross Margin (2018-2023)
- Table 81. Wedderburn Main Business
- Table 82. Wedderburn Latest Developments
- Table 83. SF Engineering Basic Information, All-In-One Weighing and Labeling Machine



Manufacturing Base, Sales Area and Its Competitors

Table 84. SF Engineering All-In-One Weighing and Labeling Machine Product Portfolios and Specifications

Table 85. SF Engineering All-In-One Weighing and Labeling Machine Sales (K Units),

Revenue (\$ Million), Price (US\$/Unit) and Gross Margin (2018-2023)

Table 86. SF Engineering Main Business

Table 87. SF Engineering Latest Developments

Table 88. Ossid Basic Information, All-In-One Weighing and Labeling Machine

Manufacturing Base, Sales Area and Its Competitors

Table 89. Ossid All-In-One Weighing and Labeling Machine Product Portfolios and Specifications

Table 90. Ossid All-In-One Weighing and Labeling Machine Sales (K Units), Revenue (\$ Million), Price (US\$/Unit) and Gross Margin (2018-2023)

Table 91. Ossid Main Business

Table 92. Ossid Latest Developments

Table 93. Ishida Basic Information, All-In-One Weighing and Labeling Machine

Manufacturing Base, Sales Area and Its Competitors

Table 94. Ishida All-In-One Weighing and Labeling Machine Product Portfolios and Specifications

Table 95. Ishida All-In-One Weighing and Labeling Machine Sales (K Units), Revenue (\$ Million), Price (US\$/Unit) and Gross Margin (2018-2023)

Table 96. Ishida Main Business

Table 97. Ishida Latest Developments

Table 98. Teraoka Seiko Basic Information, All-In-One Weighing and Labeling Machine Manufacturing Base, Sales Area and Its Competitors

Table 99. Teraoka Seiko All-In-One Weighing and Labeling Machine Product Portfolios and Specifications

Table 100. Teraoka Seiko All-In-One Weighing and Labeling Machine Sales (K Units),

Revenue (\$ Million), Price (US\$/Unit) and Gross Margin (2018-2023)

Table 101. Teraoka Seiko Main Business

Table 102. Teraoka Seiko Latest Developments

Table 103. BAYKON Basic Information, All-In-One Weighing and Labeling Machine Manufacturing Base, Sales Area and Its Competitors

Table 104. BAYKON All-In-One Weighing and Labeling Machine Product Portfolios and Specifications

Table 105. BAYKON All-In-One Weighing and Labeling Machine Sales (K Units),

Revenue (\$ Million), Price (US\$/Unit) and Gross Margin (2018-2023)

Table 106. BAYKON Main Business

Table 107. BAYKON Latest Developments



Table 108. Mettler Toledo Basic Information, All-In-One Weighing and Labeling Machine Manufacturing Base, Sales Area and Its Competitors

Table 109. Mettler Toledo All-In-One Weighing and Labeling Machine Product Portfolios and Specifications

Table 110. Mettler Toledo All-In-One Weighing and Labeling Machine Sales (K Units),

Revenue (\$ Million), Price (US\$/Unit) and Gross Margin (2018-2023)

Table 111. Mettler Toledo Main Business

Table 112. Mettler Toledo Latest Developments

Table 113. Minebea Intec Basic Information, All-In-One Weighing and Labeling Machine Manufacturing Base, Sales Area and Its Competitors

Table 114. Minebea Intec All-In-One Weighing and Labeling Machine Product Portfolios and Specifications

Table 115. Minebea Intec All-In-One Weighing and Labeling Machine Sales (K Units),

Revenue (\$ Million), Price (US\$/Unit) and Gross Margin (2018-2023)

Table 116. Minebea Intec Main Business

Table 117. Minebea Intec Latest Developments

Table 118. ESPERA-WERKE Basic Information, All-In-One Weighing and Labeling Machine Manufacturing Base, Sales Area and Its Competitors

Table 119. ESPERA-WERKE All-In-One Weighing and Labeling Machine Product Portfolios and Specifications

Table 120. ESPERA-WERKE All-In-One Weighing and Labeling Machine Sales (K Units), Revenue (\$ Million), Price (US\$/Unit) and Gross Margin (2018-2023)

Table 121. ESPERA-WERKE Main Business

Table 122. ESPERA-WERKE Latest Developments

Table 123. Marel Basic Information, All-In-One Weighing and Labeling Machine Manufacturing Base, Sales Area and Its Competitors

Table 124. Marel All-In-One Weighing and Labeling Machine Product Portfolios and Specifications

Table 125. Marel All-In-One Weighing and Labeling Machine Sales (K Units), Revenue (\$ Million), Price (US\$/Unit) and Gross Margin (2018-2023)

Table 126. Marel Main Business

Table 127. Marel Latest Developments

Table 128. Triton Basic Information, All-In-One Weighing and Labeling Machine Manufacturing Base, Sales Area and Its Competitors

Table 129. Triton All-In-One Weighing and Labeling Machine Product Portfolios and Specifications

Table 130. Triton All-In-One Weighing and Labeling Machine Sales (K Units), Revenue (\$ Million), Price (US\$/Unit) and Gross Margin (2018-2023)

Table 131. Triton Main Business



Table 132. Triton Latest Developments

Table 133. RS Bilance Basic Information, All-In-One Weighing and Labeling Machine Manufacturing Base, Sales Area and Its Competitors

Table 134. RS Bilance All-In-One Weighing and Labeling Machine Product Portfolios and Specifications

Table 135. RS Bilance All-In-One Weighing and Labeling Machine Sales (K Units), Revenue (\$ Million), Price (US\$/Unit) and Gross Margin (2018-2023)

Table 136. RS Bilance Main Business

Table 137. RS Bilance Latest Developments



List Of Figures

LIST OF FIGURES

- Figure 1. Picture of All-In-One Weighing and Labeling Machine
- Figure 2. All-In-One Weighing and Labeling Machine Report Years Considered
- Figure 3. Research Objectives
- Figure 4. Research Methodology
- Figure 5. Research Process and Data Source
- Figure 6. Global All-In-One Weighing and Labeling Machine Sales Growth Rate 2018-2029 (K Units)
- Figure 7. Global All-In-One Weighing and Labeling Machine Revenue Growth Rate 2018-2029 (\$ Millions)
- Figure 8. All-In-One Weighing and Labeling Machine Sales by Region (2018, 2022 & 2029) & (\$ Millions)
- Figure 9. Product Picture of Semi-Automatic
- Figure 10. Product Picture of Fully Automatic
- Figure 11. Global All-In-One Weighing and Labeling Machine Sales Market Share by Type in 2022
- Figure 12. Global All-In-One Weighing and Labeling Machine Revenue Market Share by Type (2018-2023)
- Figure 13. All-In-One Weighing and Labeling Machine Consumed in Industry
- Figure 14. Global All-In-One Weighing and Labeling Machine Market: Industry (2018-2023) & (K Units)
- Figure 15. All-In-One Weighing and Labeling Machine Consumed in Retail
- Figure 16. Global All-In-One Weighing and Labeling Machine Market: Retail (2018-2023) & (K Units)
- Figure 17. All-In-One Weighing and Labeling Machine Consumed in Others
- Figure 18. Global All-In-One Weighing and Labeling Machine Market: Others (2018-2023) & (K Units)
- Figure 19. Global All-In-One Weighing and Labeling Machine Sales Market Share by Application (2022)
- Figure 20. Global All-In-One Weighing and Labeling Machine Revenue Market Share by Application in 2022
- Figure 21. All-In-One Weighing and Labeling Machine Sales Market by Company in 2022 (K Units)
- Figure 22. Global All-In-One Weighing and Labeling Machine Sales Market Share by Company in 2022
- Figure 23. All-In-One Weighing and Labeling Machine Revenue Market by Company in



2022 (\$ Million)

Figure 24. Global All-In-One Weighing and Labeling Machine Revenue Market Share by Company in 2022

Figure 25. Global All-In-One Weighing and Labeling Machine Sales Market Share by Geographic Region (2018-2023)

Figure 26. Global All-In-One Weighing and Labeling Machine Revenue Market Share by Geographic Region in 2022

Figure 27. Americas All-In-One Weighing and Labeling Machine Sales 2018-2023 (K Units)

Figure 28. Americas All-In-One Weighing and Labeling Machine Revenue 2018-2023 (\$ Millions)

Figure 29. APAC All-In-One Weighing and Labeling Machine Sales 2018-2023 (K Units)

Figure 30. APAC All-In-One Weighing and Labeling Machine Revenue 2018-2023 (\$ Millions)

Figure 31. Europe All-In-One Weighing and Labeling Machine Sales 2018-2023 (K Units)

Figure 32. Europe All-In-One Weighing and Labeling Machine Revenue 2018-2023 (\$ Millions)

Figure 33. Middle East & Africa All-In-One Weighing and Labeling Machine Sales 2018-2023 (K Units)

Figure 34. Middle East & Africa All-In-One Weighing and Labeling Machine Revenue 2018-2023 (\$ Millions)

Figure 35. Americas All-In-One Weighing and Labeling Machine Sales Market Share by Country in 2022

Figure 36. Americas All-In-One Weighing and Labeling Machine Revenue Market Share by Country in 2022

Figure 37. Americas All-In-One Weighing and Labeling Machine Sales Market Share by Type (2018-2023)

Figure 38. Americas All-In-One Weighing and Labeling Machine Sales Market Share by Application (2018-2023)

Figure 39. United States All-In-One Weighing and Labeling Machine Revenue Growth 2018-2023 (\$ Millions)

Figure 40. Canada All-In-One Weighing and Labeling Machine Revenue Growth 2018-2023 (\$ Millions)

Figure 41. Mexico All-In-One Weighing and Labeling Machine Revenue Growth 2018-2023 (\$ Millions)

Figure 42. Brazil All-In-One Weighing and Labeling Machine Revenue Growth 2018-2023 (\$ Millions)

Figure 43. APAC All-In-One Weighing and Labeling Machine Sales Market Share by



Region in 2022

Figure 44. APAC All-In-One Weighing and Labeling Machine Revenue Market Share by Regions in 2022

Figure 45. APAC All-In-One Weighing and Labeling Machine Sales Market Share by Type (2018-2023)

Figure 46. APAC All-In-One Weighing and Labeling Machine Sales Market Share by Application (2018-2023)

Figure 47. China All-In-One Weighing and Labeling Machine Revenue Growth 2018-2023 (\$ Millions)

Figure 48. Japan All-In-One Weighing and Labeling Machine Revenue Growth 2018-2023 (\$ Millions)

Figure 49. South Korea All-In-One Weighing and Labeling Machine Revenue Growth 2018-2023 (\$ Millions)

Figure 50. Southeast Asia All-In-One Weighing and Labeling Machine Revenue Growth 2018-2023 (\$ Millions)

Figure 51. India All-In-One Weighing and Labeling Machine Revenue Growth 2018-2023 (\$ Millions)

Figure 52. Australia All-In-One Weighing and Labeling Machine Revenue Growth 2018-2023 (\$ Millions)

Figure 53. China Taiwan All-In-One Weighing and Labeling Machine Revenue Growth 2018-2023 (\$ Millions)

Figure 54. Europe All-In-One Weighing and Labeling Machine Sales Market Share by Country in 2022

Figure 55. Europe All-In-One Weighing and Labeling Machine Revenue Market Share by Country in 2022

Figure 56. Europe All-In-One Weighing and Labeling Machine Sales Market Share by Type (2018-2023)

Figure 57. Europe All-In-One Weighing and Labeling Machine Sales Market Share by Application (2018-2023)

Figure 58. Germany All-In-One Weighing and Labeling Machine Revenue Growth 2018-2023 (\$ Millions)

Figure 59. France All-In-One Weighing and Labeling Machine Revenue Growth 2018-2023 (\$ Millions)

Figure 60. UK All-In-One Weighing and Labeling Machine Revenue Growth 2018-2023 (\$ Millions)

Figure 61. Italy All-In-One Weighing and Labeling Machine Revenue Growth 2018-2023 (\$ Millions)

Figure 62. Russia All-In-One Weighing and Labeling Machine Revenue Growth 2018-2023 (\$ Millions)



Figure 63. Middle East & Africa All-In-One Weighing and Labeling Machine Sales Market Share by Country in 2022

Figure 64. Middle East & Africa All-In-One Weighing and Labeling Machine Revenue Market Share by Country in 2022

Figure 65. Middle East & Africa All-In-One Weighing and Labeling Machine Sales Market Share by Type (2018-2023)

Figure 66. Middle East & Africa All-In-One Weighing and Labeling Machine Sales Market Share by Application (2018-2023)

Figure 67. Egypt All-In-One Weighing and Labeling Machine Revenue Growth 2018-2023 (\$ Millions)

Figure 68. South Africa All-In-One Weighing and Labeling Machine Revenue Growth 2018-2023 (\$ Millions)

Figure 69. Israel All-In-One Weighing and Labeling Machine Revenue Growth 2018-2023 (\$ Millions)

Figure 70. Turkey All-In-One Weighing and Labeling Machine Revenue Growth 2018-2023 (\$ Millions)

Figure 71. GCC Country All-In-One Weighing and Labeling Machine Revenue Growth 2018-2023 (\$ Millions)

Figure 72. Manufacturing Cost Structure Analysis of All-In-One Weighing and Labeling Machine in 2022

Figure 73. Manufacturing Process Analysis of All-In-One Weighing and Labeling Machine

Figure 74. Industry Chain Structure of All-In-One Weighing and Labeling Machine

Figure 75. Channels of Distribution

Figure 76. Global All-In-One Weighing and Labeling Machine Sales Market Forecast by Region (2024-2029)

Figure 77. Global All-In-One Weighing and Labeling Machine Revenue Market Share Forecast by Region (2024-2029)

Figure 78. Global All-In-One Weighing and Labeling Machine Sales Market Share Forecast by Type (2024-2029)

Figure 79. Global All-In-One Weighing and Labeling Machine Revenue Market Share Forecast by Type (2024-2029)

Figure 80. Global All-In-One Weighing and Labeling Machine Sales Market Share Forecast by Application (2024-2029)

Figure 81. Global All-In-One Weighing and Labeling Machine Revenue Market Share Forecast by Application (2024-2029)



I would like to order

Product name: Global All-In-One Weighing and Labeling Machine Market Growth 2023-2029

Product link: https://marketpublishers.com/r/GFB8BB32247FEN.html

Price: US\$ 3,660.00 (Single User License / Electronic Delivery)

If you want to order Corporate License or Hard Copy, please, contact our Customer

Service:

info@marketpublishers.com

Payment

To pay by Credit Card (Visa, MasterCard, American Express, PayPal), please, click button on product page https://marketpublishers.com/r/GFB8BB32247FEN.html