

# Global Alcoholic Sparkling Water Market Growth 2024-2030

https://marketpublishers.com/r/GD1E82619DA3EN.html

Date: June 2024

Pages: 108

Price: US\$ 3,660.00 (Single User License)

ID: GD1E82619DA3EN

#### **Abstracts**

The report requires updating with new data and is sent in 48 hours after order is placed.

According to our LPI (LP Information) latest study, the global Alcoholic Sparkling Water market size was valued at US\$ 590.9 million in 2023. With growing demand in downstream market, the Alcoholic Sparkling Water is forecast to a readjusted size of US\$ 920.3 million by 2030 with a CAGR of 6.5% during review period.

The research report highlights the growth potential of the global Alcoholic Sparkling Water market. Alcoholic Sparkling Water are expected to show stable growth in the future market. However, product differentiation, reducing costs, and supply chain optimization remain crucial for the widespread adoption of Alcoholic Sparkling Water. Market players need to invest in research and development, forge strategic partnerships, and align their offerings with evolving consumer preferences to capitalize on the immense opportunities presented by the Alcoholic Sparkling Water market.

Alcoholic sparkling water, also spiked/hard seltzer or spiked sparkling water, contains a low percentage of alcohol (0.5%-7% vol).

#### Key Features:

The report on Alcoholic Sparkling Water market reflects various aspects and provide valuable insights into the industry.

Market Size and Growth: The research report provide an overview of the current size and growth of the Alcoholic Sparkling Water market. It may include historical data, market segmentation by Type (e.g., Sucrose Fermentation, Modulated Alcohol), and



regional breakdowns.

Market Drivers and Challenges: The report can identify and analyse the factors driving the growth of the Alcoholic Sparkling Water market, such as government regulations, environmental concerns, technological advancements, and changing consumer preferences. It can also highlight the challenges faced by the industry, including infrastructure limitations, range anxiety, and high upfront costs.

Competitive Landscape: The research report provides analysis of the competitive landscape within the Alcoholic Sparkling Water market. It includes profiles of key players, their market share, strategies, and product offerings. The report can also highlight emerging players and their potential impact on the market.

Technological Developments: The research report can delve into the latest technological developments in the Alcoholic Sparkling Water industry. This include advancements in Alcoholic Sparkling Water technology, Alcoholic Sparkling Water new entrants, Alcoholic Sparkling Water new investment, and other innovations that are shaping the future of Alcoholic Sparkling Water.

Downstream Procumbent Preference: The report can shed light on customer procumbent behaviour and adoption trends in the Alcoholic Sparkling Water market. It includes factors influencing customer 'purchasing decisions, preferences for Alcoholic Sparkling Water product.

Government Policies and Incentives: The research report analyse the impact of government policies and incentives on the Alcoholic Sparkling Water market. This may include an assessment of regulatory frameworks, subsidies, tax incentives, and other measures aimed at promoting Alcoholic Sparkling Water market. The report also evaluates the effectiveness of these policies in driving market growth.

Environmental Impact and Sustainability: The research report assess the environmental impact and sustainability aspects of the Alcoholic Sparkling Water market.

Market Forecasts and Future Outlook: Based on the analysis conducted, the research report provide market forecasts and outlook for the Alcoholic Sparkling Water industry. This includes projections of market size, growth rates, regional trends, and predictions on technological advancements and policy developments.

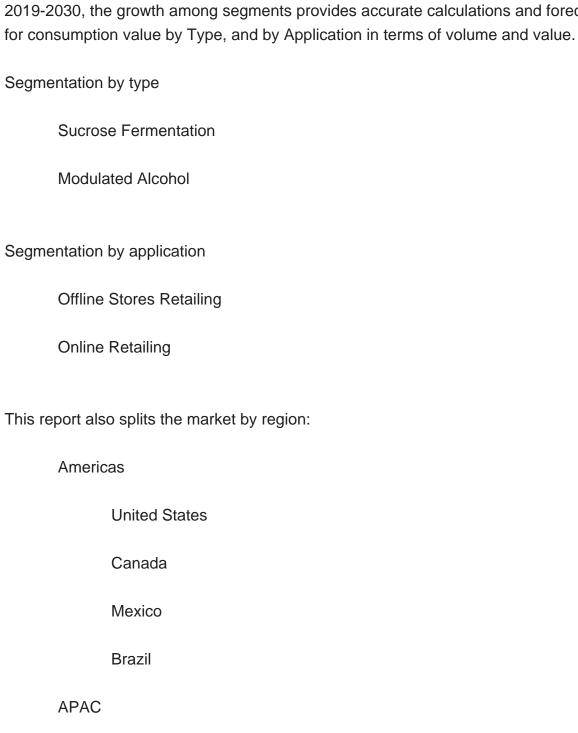
Recommendations and Opportunities: The report conclude with recommendations for



industry stakeholders, policymakers, and investors. It highlights potential opportunities for market players to capitalize on emerging trends, overcome challenges, and contribute to the growth and development of the Alcoholic Sparkling Water market.

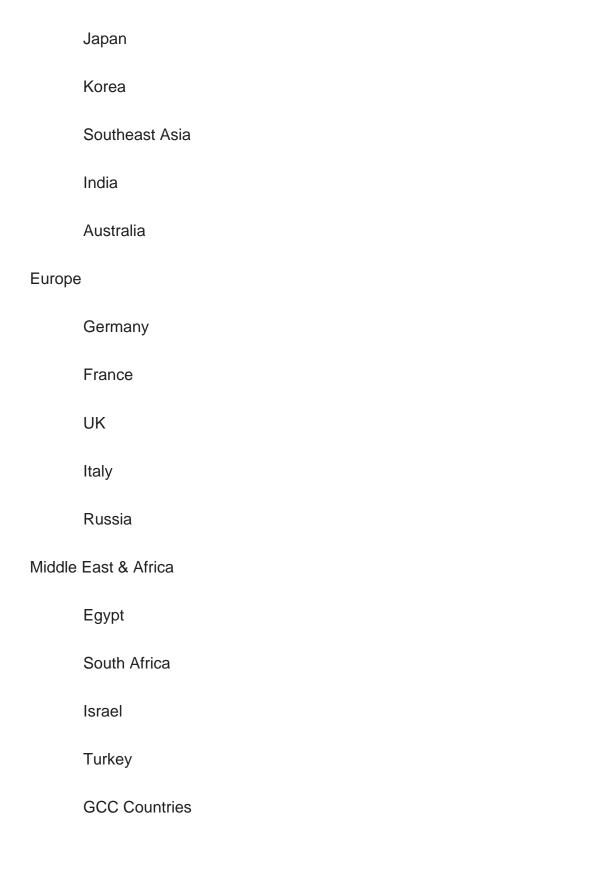
Market Segmentation:

Alcoholic Sparkling Water market is split by Type and by Application. For the period 2019-2030, the growth among segments provides accurate calculations and forecasts



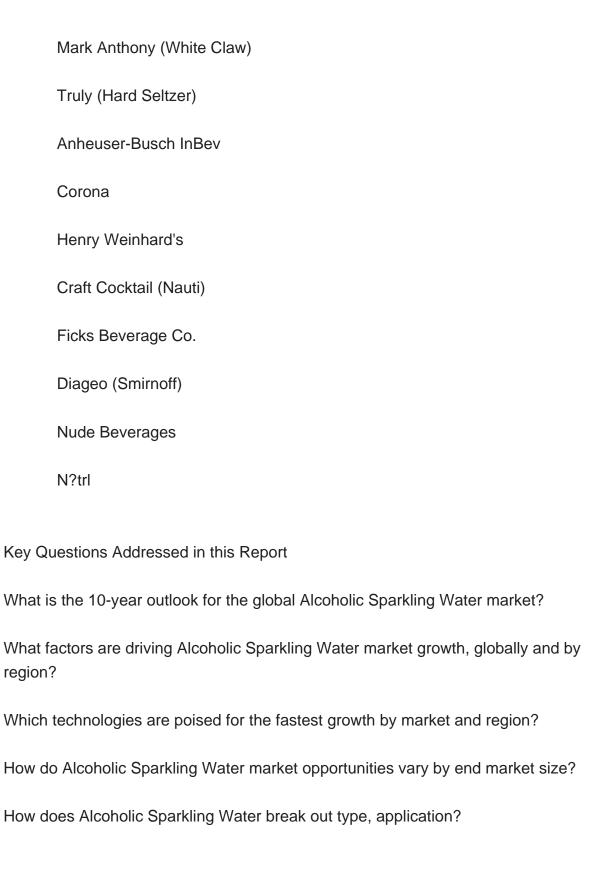
China





The below companies that are profiled have been selected based on inputs gathered from primary experts and analyzing the company's coverage, product portfolio, its market penetration.







#### **Contents**

#### 1 SCOPE OF THE REPORT

- 1.1 Market Introduction
- 1.2 Years Considered
- 1.3 Research Objectives
- 1.4 Market Research Methodology
- 1.5 Research Process and Data Source
- 1.6 Economic Indicators
- 1.7 Currency Considered
- 1.8 Market Estimation Caveats

#### 2 EXECUTIVE SUMMARY

- 2.1 World Market Overview
  - 2.1.1 Global Alcoholic Sparkling Water Annual Sales 2019-2030
- 2.1.2 World Current & Future Analysis for Alcoholic Sparkling Water by Geographic Region, 2019, 2023 & 2030
- 2.1.3 World Current & Future Analysis for Alcoholic Sparkling Water by Country/Region, 2019, 2023 & 2030
- 2.2 Alcoholic Sparkling Water Segment by Type
  - 2.2.1 Sucrose Fermentation
  - 2.2.2 Modulated Alcohol
- 2.3 Alcoholic Sparkling Water Sales by Type
  - 2.3.1 Global Alcoholic Sparkling Water Sales Market Share by Type (2019-2024)
- 2.3.2 Global Alcoholic Sparkling Water Revenue and Market Share by Type (2019-2024)
- 2.3.3 Global Alcoholic Sparkling Water Sale Price by Type (2019-2024)
- 2.4 Alcoholic Sparkling Water Segment by Application
  - 2.4.1 Offline Stores Retailing
  - 2.4.2 Online Retailing
- 2.5 Alcoholic Sparkling Water Sales by Application
  - 2.5.1 Global Alcoholic Sparkling Water Sale Market Share by Application (2019-2024)
- 2.5.2 Global Alcoholic Sparkling Water Revenue and Market Share by Application (2019-2024)
  - 2.5.3 Global Alcoholic Sparkling Water Sale Price by Application (2019-2024)

#### 3 GLOBAL ALCOHOLIC SPARKLING WATER BY COMPANY



- 3.1 Global Alcoholic Sparkling Water Breakdown Data by Company
  - 3.1.1 Global Alcoholic Sparkling Water Annual Sales by Company (2019-2024)
- 3.1.2 Global Alcoholic Sparkling Water Sales Market Share by Company (2019-2024)
- 3.2 Global Alcoholic Sparkling Water Annual Revenue by Company (2019-2024)
  - 3.2.1 Global Alcoholic Sparkling Water Revenue by Company (2019-2024)
- 3.2.2 Global Alcoholic Sparkling Water Revenue Market Share by Company (2019-2024)
- 3.3 Global Alcoholic Sparkling Water Sale Price by Company
- 3.4 Key Manufacturers Alcoholic Sparkling Water Producing Area Distribution, Sales Area, Product Type
  - 3.4.1 Key Manufacturers Alcoholic Sparkling Water Product Location Distribution
  - 3.4.2 Players Alcoholic Sparkling Water Products Offered
- 3.5 Market Concentration Rate Analysis
  - 3.5.1 Competition Landscape Analysis
  - 3.5.2 Concentration Ratio (CR3, CR5 and CR10) & (2019-2024)
- 3.6 New Products and Potential Entrants
- 3.7 Mergers & Acquisitions, Expansion

### 4 WORLD HISTORIC REVIEW FOR ALCOHOLIC SPARKLING WATER BY GEOGRAPHIC REGION

- 4.1 World Historic Alcoholic Sparkling Water Market Size by Geographic Region (2019-2024)
- 4.1.1 Global Alcoholic Sparkling Water Annual Sales by Geographic Region (2019-2024)
- 4.1.2 Global Alcoholic Sparkling Water Annual Revenue by Geographic Region (2019-2024)
- 4.2 World Historic Alcoholic Sparkling Water Market Size by Country/Region (2019-2024)
  - 4.2.1 Global Alcoholic Sparkling Water Annual Sales by Country/Region (2019-2024)
- 4.2.2 Global Alcoholic Sparkling Water Annual Revenue by Country/Region (2019-2024)
- 4.3 Americas Alcoholic Sparkling Water Sales Growth
- 4.4 APAC Alcoholic Sparkling Water Sales Growth
- 4.5 Europe Alcoholic Sparkling Water Sales Growth
- 4.6 Middle East & Africa Alcoholic Sparkling Water Sales Growth

#### **5 AMERICAS**



- 5.1 Americas Alcoholic Sparkling Water Sales by Country
  - 5.1.1 Americas Alcoholic Sparkling Water Sales by Country (2019-2024)
  - 5.1.2 Americas Alcoholic Sparkling Water Revenue by Country (2019-2024)
- 5.2 Americas Alcoholic Sparkling Water Sales by Type
- 5.3 Americas Alcoholic Sparkling Water Sales by Application
- 5.4 United States
- 5.5 Canada
- 5.6 Mexico
- 5.7 Brazil

#### 6 APAC

- 6.1 APAC Alcoholic Sparkling Water Sales by Region
- 6.1.1 APAC Alcoholic Sparkling Water Sales by Region (2019-2024)
- 6.1.2 APAC Alcoholic Sparkling Water Revenue by Region (2019-2024)
- 6.2 APAC Alcoholic Sparkling Water Sales by Type
- 6.3 APAC Alcoholic Sparkling Water Sales by Application
- 6.4 China
- 6.5 Japan
- 6.6 South Korea
- 6.7 Southeast Asia
- 6.8 India
- 6.9 Australia
- 6.10 China Taiwan

#### **7 EUROPE**

- 7.1 Europe Alcoholic Sparkling Water by Country
  - 7.1.1 Europe Alcoholic Sparkling Water Sales by Country (2019-2024)
- 7.1.2 Europe Alcoholic Sparkling Water Revenue by Country (2019-2024)
- 7.2 Europe Alcoholic Sparkling Water Sales by Type
- 7.3 Europe Alcoholic Sparkling Water Sales by Application
- 7.4 Germany
- 7.5 France
- 7.6 UK
- 7.7 Italy
- 7.8 Russia



#### **8 MIDDLE EAST & AFRICA**

- 8.1 Middle East & Africa Alcoholic Sparkling Water by Country
  - 8.1.1 Middle East & Africa Alcoholic Sparkling Water Sales by Country (2019-2024)
  - 8.1.2 Middle East & Africa Alcoholic Sparkling Water Revenue by Country (2019-2024)
- 8.2 Middle East & Africa Alcoholic Sparkling Water Sales by Type
- 8.3 Middle East & Africa Alcoholic Sparkling Water Sales by Application
- 8.4 Egypt
- 8.5 South Africa
- 8.6 Israel
- 8.7 Turkey
- 8.8 GCC Countries

#### 9 MARKET DRIVERS, CHALLENGES AND TRENDS

- 9.1 Market Drivers & Growth Opportunities
- 9.2 Market Challenges & Risks
- 9.3 Industry Trends

#### 10 MANUFACTURING COST STRUCTURE ANALYSIS

- 10.1 Raw Material and Suppliers
- 10.2 Manufacturing Cost Structure Analysis of Alcoholic Sparkling Water
- 10.3 Manufacturing Process Analysis of Alcoholic Sparkling Water
- 10.4 Industry Chain Structure of Alcoholic Sparkling Water

#### 11 MARKETING, DISTRIBUTORS AND CUSTOMER

- 11.1 Sales Channel
  - 11.1.1 Direct Channels
  - 11.1.2 Indirect Channels
- 11.2 Alcoholic Sparkling Water Distributors
- 11.3 Alcoholic Sparkling Water Customer

## 12 WORLD FORECAST REVIEW FOR ALCOHOLIC SPARKLING WATER BY GEOGRAPHIC REGION

- 12.1 Global Alcoholic Sparkling Water Market Size Forecast by Region
- 12.1.1 Global Alcoholic Sparkling Water Forecast by Region (2025-2030)



- 12.1.2 Global Alcoholic Sparkling Water Annual Revenue Forecast by Region (2025-2030)
- 12.2 Americas Forecast by Country
- 12.3 APAC Forecast by Region
- 12.4 Europe Forecast by Country
- 12.5 Middle East & Africa Forecast by Country
- 12.6 Global Alcoholic Sparkling Water Forecast by Type
- 12.7 Global Alcoholic Sparkling Water Forecast by Application

#### 13 KEY PLAYERS ANALYSIS

- 13.1 Mark Anthony (White Claw)
  - 13.1.1 Mark Anthony (White Claw) Company Information
- 13.1.2 Mark Anthony (White Claw) Alcoholic Sparkling Water Product Portfolios and Specifications
- 13.1.3 Mark Anthony (White Claw) Alcoholic Sparkling Water Sales, Revenue, Price and Gross Margin (2019-2024)
  - 13.1.4 Mark Anthony (White Claw) Main Business Overview
  - 13.1.5 Mark Anthony (White Claw) Latest Developments
- 13.2 Truly (Hard Seltzer)
  - 13.2.1 Truly (Hard Seltzer) Company Information
- 13.2.2 Truly (Hard Seltzer) Alcoholic Sparkling Water Product Portfolios and Specifications
- 13.2.3 Truly (Hard Seltzer) Alcoholic Sparkling Water Sales, Revenue, Price and Gross Margin (2019-2024)
  - 13.2.4 Truly (Hard Seltzer) Main Business Overview
  - 13.2.5 Truly (Hard Seltzer) Latest Developments
- 13.3 Anheuser-Busch InBev
  - 13.3.1 Anheuser-Busch InBev Company Information
- 13.3.2 Anheuser-Busch InBev Alcoholic Sparkling Water Product Portfolios and Specifications
- 13.3.3 Anheuser-Busch InBev Alcoholic Sparkling Water Sales, Revenue, Price and Gross Margin (2019-2024)
  - 13.3.4 Anheuser-Busch InBev Main Business Overview
  - 13.3.5 Anheuser-Busch InBev Latest Developments
- 13.4 Corona
  - 13.4.1 Corona Company Information
  - 13.4.2 Corona Alcoholic Sparkling Water Product Portfolios and Specifications
- 13.4.3 Corona Alcoholic Sparkling Water Sales, Revenue, Price and Gross Margin



#### (2019-2024)

- 13.4.4 Corona Main Business Overview
- 13.4.5 Corona Latest Developments
- 13.5 Henry Weinhard's
  - 13.5.1 Henry Weinhard's Company Information
- 13.5.2 Henry Weinhard's Alcoholic Sparkling Water Product Portfolios and Specifications
- 13.5.3 Henry Weinhard's Alcoholic Sparkling Water Sales, Revenue, Price and Gross Margin (2019-2024)
  - 13.5.4 Henry Weinhard's Main Business Overview
  - 13.5.5 Henry Weinhard's Latest Developments
- 13.6 Craft Cocktail (Nauti)
  - 13.6.1 Craft Cocktail (Nauti) Company Information
- 13.6.2 Craft Cocktail (Nauti) Alcoholic Sparkling Water Product Portfolios and Specifications
- 13.6.3 Craft Cocktail (Nauti) Alcoholic Sparkling Water Sales, Revenue, Price and Gross Margin (2019-2024)
  - 13.6.4 Craft Cocktail (Nauti) Main Business Overview
  - 13.6.5 Craft Cocktail (Nauti) Latest Developments
- 13.7 Ficks Beverage Co.
  - 13.7.1 Ficks Beverage Co. Company Information
- 13.7.2 Ficks Beverage Co. Alcoholic Sparkling Water Product Portfolios and Specifications
- 13.7.3 Ficks Beverage Co. Alcoholic Sparkling Water Sales, Revenue, Price and Gross Margin (2019-2024)
  - 13.7.4 Ficks Beverage Co. Main Business Overview
  - 13.7.5 Ficks Beverage Co. Latest Developments
- 13.8 Diageo (Smirnoff)
  - 13.8.1 Diageo (Smirnoff) Company Information
- 13.8.2 Diageo (Smirnoff) Alcoholic Sparkling Water Product Portfolios and Specifications
- 13.8.3 Diageo (Smirnoff) Alcoholic Sparkling Water Sales, Revenue, Price and Gross Margin (2019-2024)
  - 13.8.4 Diageo (Smirnoff) Main Business Overview
  - 13.8.5 Diageo (Smirnoff) Latest Developments
- 13.9 Nude Beverages
  - 13.9.1 Nude Beverages Company Information
- 13.9.2 Nude Beverages Alcoholic Sparkling Water Product Portfolios and Specifications



- 13.9.3 Nude Beverages Alcoholic Sparkling Water Sales, Revenue, Price and Gross Margin (2019-2024)
  - 13.9.4 Nude Beverages Main Business Overview
  - 13.9.5 Nude Beverages Latest Developments
- 13.10 N?trl
  - 13.10.1 N?trl Company Information
  - 13.10.2 N?trl Alcoholic Sparkling Water Product Portfolios and Specifications
- 13.10.3 N?trl Alcoholic Sparkling Water Sales, Revenue, Price and Gross Margin (2019-2024)
  - 13.10.4 N?trl Main Business Overview
  - 13.10.5 N?trl Latest Developments

#### 14 RESEARCH FINDINGS AND CONCLUSION



#### **List Of Tables**

#### LIST OF TABLES

- Table 1. Alcoholic Sparkling Water Annual Sales CAGR by Geographic Region (2019, 2023 & 2030) & (\$ millions)
- Table 2. Alcoholic Sparkling Water Annual Sales CAGR by Country/Region (2019, 2023 & 2030) & (\$ millions)
- Table 3. Major Players of Sucrose Fermentation
- Table 4. Major Players of Modulated Alcohol
- Table 5. Global Alcoholic Sparkling Water Sales by Type (2019-2024) & (K Units)
- Table 6. Global Alcoholic Sparkling Water Sales Market Share by Type (2019-2024)
- Table 7. Global Alcoholic Sparkling Water Revenue by Type (2019-2024) & (\$ million)
- Table 8. Global Alcoholic Sparkling Water Revenue Market Share by Type (2019-2024)
- Table 9. Global Alcoholic Sparkling Water Sale Price by Type (2019-2024) & (US\$/Unit)
- Table 10. Global Alcoholic Sparkling Water Sales by Application (2019-2024) & (K Units)
- Table 11. Global Alcoholic Sparkling Water Sales Market Share by Application (2019-2024)
- Table 12. Global Alcoholic Sparkling Water Revenue by Application (2019-2024)
- Table 13. Global Alcoholic Sparkling Water Revenue Market Share by Application (2019-2024)
- Table 14. Global Alcoholic Sparkling Water Sale Price by Application (2019-2024) & (US\$/Unit)
- Table 15. Global Alcoholic Sparkling Water Sales by Company (2019-2024) & (K Units)
- Table 16. Global Alcoholic Sparkling Water Sales Market Share by Company (2019-2024)
- Table 17. Global Alcoholic Sparkling Water Revenue by Company (2019-2024) (\$ Millions)
- Table 18. Global Alcoholic Sparkling Water Revenue Market Share by Company (2019-2024)
- Table 19. Global Alcoholic Sparkling Water Sale Price by Company (2019-2024) & (US\$/Unit)
- Table 20. Key Manufacturers Alcoholic Sparkling Water Producing Area Distribution and Sales Area
- Table 21. Players Alcoholic Sparkling Water Products Offered
- Table 22. Alcoholic Sparkling Water Concentration Ratio (CR3, CR5 and CR10) & (2019-2024)
- Table 23. New Products and Potential Entrants



- Table 24. Mergers & Acquisitions, Expansion
- Table 25. Global Alcoholic Sparkling Water Sales by Geographic Region (2019-2024) & (K Units)
- Table 26. Global Alcoholic Sparkling Water Sales Market Share Geographic Region (2019-2024)
- Table 27. Global Alcoholic Sparkling Water Revenue by Geographic Region (2019-2024) & (\$ millions)
- Table 28. Global Alcoholic Sparkling Water Revenue Market Share by Geographic Region (2019-2024)
- Table 29. Global Alcoholic Sparkling Water Sales by Country/Region (2019-2024) & (K Units)
- Table 30. Global Alcoholic Sparkling Water Sales Market Share by Country/Region (2019-2024)
- Table 31. Global Alcoholic Sparkling Water Revenue by Country/Region (2019-2024) & (\$ millions)
- Table 32. Global Alcoholic Sparkling Water Revenue Market Share by Country/Region (2019-2024)
- Table 33. Americas Alcoholic Sparkling Water Sales by Country (2019-2024) & (K Units)
- Table 34. Americas Alcoholic Sparkling Water Sales Market Share by Country (2019-2024)
- Table 35. Americas Alcoholic Sparkling Water Revenue by Country (2019-2024) & (\$ Millions)
- Table 36. Americas Alcoholic Sparkling Water Revenue Market Share by Country (2019-2024)
- Table 37. Americas Alcoholic Sparkling Water Sales by Type (2019-2024) & (K Units)
- Table 38. Americas Alcoholic Sparkling Water Sales by Application (2019-2024) & (K Units)
- Table 39. APAC Alcoholic Sparkling Water Sales by Region (2019-2024) & (K Units)
- Table 40. APAC Alcoholic Sparkling Water Sales Market Share by Region (2019-2024)
- Table 41. APAC Alcoholic Sparkling Water Revenue by Region (2019-2024) & (\$ Millions)
- Table 42. APAC Alcoholic Sparkling Water Revenue Market Share by Region (2019-2024)
- Table 43. APAC Alcoholic Sparkling Water Sales by Type (2019-2024) & (K Units)
- Table 44. APAC Alcoholic Sparkling Water Sales by Application (2019-2024) & (K Units)
- Table 45. Europe Alcoholic Sparkling Water Sales by Country (2019-2024) & (K Units)
- Table 46. Europe Alcoholic Sparkling Water Sales Market Share by Country (2019-2024)



Table 47. Europe Alcoholic Sparkling Water Revenue by Country (2019-2024) & (\$ Millions)

Table 48. Europe Alcoholic Sparkling Water Revenue Market Share by Country (2019-2024)

Table 49. Europe Alcoholic Sparkling Water Sales by Type (2019-2024) & (K Units)

Table 50. Europe Alcoholic Sparkling Water Sales by Application (2019-2024) & (K Units)

Table 51. Middle East & Africa Alcoholic Sparkling Water Sales by Country (2019-2024) & (K Units)

Table 52. Middle East & Africa Alcoholic Sparkling Water Sales Market Share by Country (2019-2024)

Table 53. Middle East & Africa Alcoholic Sparkling Water Revenue by Country (2019-2024) & (\$ Millions)

Table 54. Middle East & Africa Alcoholic Sparkling Water Revenue Market Share by Country (2019-2024)

Table 55. Middle East & Africa Alcoholic Sparkling Water Sales by Type (2019-2024) & (K Units)

Table 56. Middle East & Africa Alcoholic Sparkling Water Sales by Application (2019-2024) & (K Units)

Table 57. Key Market Drivers & Growth Opportunities of Alcoholic Sparkling Water

Table 58. Key Market Challenges & Risks of Alcoholic Sparkling Water

Table 59. Key Industry Trends of Alcoholic Sparkling Water

Table 60. Alcoholic Sparkling Water Raw Material

Table 61. Key Suppliers of Raw Materials

Table 62. Alcoholic Sparkling Water Distributors List

Table 63. Alcoholic Sparkling Water Customer List

Table 64. Global Alcoholic Sparkling Water Sales Forecast by Region (2025-2030) & (K Units)

Table 65. Global Alcoholic Sparkling Water Revenue Forecast by Region (2025-2030) & (\$ millions)

Table 66. Americas Alcoholic Sparkling Water Sales Forecast by Country (2025-2030) & (K Units)

Table 67. Americas Alcoholic Sparkling Water Revenue Forecast by Country (2025-2030) & (\$ millions)

Table 68. APAC Alcoholic Sparkling Water Sales Forecast by Region (2025-2030) & (K Units)

Table 69. APAC Alcoholic Sparkling Water Revenue Forecast by Region (2025-2030) & (\$ millions)

Table 70. Europe Alcoholic Sparkling Water Sales Forecast by Country (2025-2030) &



(K Units)

Table 71. Europe Alcoholic Sparkling Water Revenue Forecast by Country (2025-2030) & (\$ millions)

Table 72. Middle East & Africa Alcoholic Sparkling Water Sales Forecast by Country (2025-2030) & (K Units)

Table 73. Middle East & Africa Alcoholic Sparkling Water Revenue Forecast by Country (2025-2030) & (\$ millions)

Table 74. Global Alcoholic Sparkling Water Sales Forecast by Type (2025-2030) & (K Units)

Table 75. Global Alcoholic Sparkling Water Revenue Forecast by Type (2025-2030) & (\$ Millions)

Table 76. Global Alcoholic Sparkling Water Sales Forecast by Application (2025-2030) & (K Units)

Table 77. Global Alcoholic Sparkling Water Revenue Forecast by Application (2025-2030) & (\$ Millions)

Table 78. Mark Anthony (White Claw) Basic Information, Alcoholic Sparkling Water Manufacturing Base, Sales Area and Its Competitors

Table 79. Mark Anthony (White Claw) Alcoholic Sparkling Water Product Portfolios and Specifications

Table 80. Mark Anthony (White Claw) Alcoholic Sparkling Water Sales (K Units),

Revenue (\$ Million), Price (US\$/Unit) and Gross Margin (2019-2024)

Table 81. Mark Anthony (White Claw) Main Business

Table 82. Mark Anthony (White Claw) Latest Developments

Table 83. Truly (Hard Seltzer) Basic Information, Alcoholic Sparkling Water

Manufacturing Base, Sales Area and Its Competitors

Table 84. Truly (Hard Seltzer) Alcoholic Sparkling Water Product Portfolios and Specifications

Table 85. Truly (Hard Seltzer) Alcoholic Sparkling Water Sales (K Units), Revenue (\$ Million), Price (US\$/Unit) and Gross Margin (2019-2024)

Table 86. Truly (Hard Seltzer) Main Business

Table 87. Truly (Hard Seltzer) Latest Developments

Table 88. Anheuser-Busch InBev Basic Information, Alcoholic Sparkling Water Manufacturing Base, Sales Area and Its Competitors

Table 89. Anheuser-Busch InBev Alcoholic Sparkling Water Product Portfolios and Specifications

Table 90. Anheuser-Busch InBev Alcoholic Sparkling Water Sales (K Units), Revenue (\$ Million), Price (US\$/Unit) and Gross Margin (2019-2024)

Table 91. Anheuser-Busch InBev Main Business

Table 92. Anheuser-Busch InBev Latest Developments



Table 93. Corona Basic Information, Alcoholic Sparkling Water Manufacturing Base, Sales Area and Its Competitors

Table 94. Corona Alcoholic Sparkling Water Product Portfolios and Specifications

Table 95. Corona Alcoholic Sparkling Water Sales (K Units), Revenue (\$ Million), Price (US\$/Unit) and Gross Margin (2019-2024)

Table 96. Corona Main Business

Table 97. Corona Latest Developments

Table 98. Henry Weinhard's Basic Information, Alcoholic Sparkling Water Manufacturing Base, Sales Area and Its Competitors

Table 99. Henry Weinhard's Alcoholic Sparkling Water Product Portfolios and Specifications

Table 100. Henry Weinhard's Alcoholic Sparkling Water Sales (K Units), Revenue (\$ Million), Price (US\$/Unit) and Gross Margin (2019-2024)

Table 101. Henry Weinhard's Main Business

Table 102. Henry Weinhard's Latest Developments

Table 103. Craft Cocktail (Nauti) Basic Information, Alcoholic Sparkling Water

Manufacturing Base, Sales Area and Its Competitors

Table 104. Craft Cocktail (Nauti) Alcoholic Sparkling Water Product Portfolios and Specifications

Table 105. Craft Cocktail (Nauti) Alcoholic Sparkling Water Sales (K Units), Revenue (\$ Million), Price (US\$/Unit) and Gross Margin (2019-2024)

Table 106. Craft Cocktail (Nauti) Main Business

Table 107. Craft Cocktail (Nauti) Latest Developments

Table 108. Ficks Beverage Co. Basic Information, Alcoholic Sparkling Water

Manufacturing Base, Sales Area and Its Competitors

Table 109. Ficks Beverage Co. Alcoholic Sparkling Water Product Portfolios and Specifications

Table 110. Ficks Beverage Co. Alcoholic Sparkling Water Sales (K Units), Revenue (\$ Million), Price (US\$/Unit) and Gross Margin (2019-2024)

Table 111. Ficks Beverage Co. Main Business

Table 112. Ficks Beverage Co. Latest Developments

Table 113. Diageo (Smirnoff) Basic Information, Alcoholic Sparkling Water

Manufacturing Base, Sales Area and Its Competitors

Table 114. Diageo (Smirnoff) Alcoholic Sparkling Water Product Portfolios and Specifications

Table 115. Diageo (Smirnoff) Alcoholic Sparkling Water Sales (K Units), Revenue (\$

Million), Price (US\$/Unit) and Gross Margin (2019-2024)

Table 116. Diageo (Smirnoff) Main Business

Table 117. Diageo (Smirnoff) Latest Developments



Table 118. Nude Beverages Basic Information, Alcoholic Sparkling Water Manufacturing Base, Sales Area and Its Competitors

Table 119. Nude Beverages Alcoholic Sparkling Water Product Portfolios and Specifications

Table 120. Nude Beverages Alcoholic Sparkling Water Sales (K Units), Revenue (\$ Million), Price (US\$/Unit) and Gross Margin (2019-2024)

Table 121. Nude Beverages Main Business

Table 122. Nude Beverages Latest Developments

Table 123. N?trl Basic Information, Alcoholic Sparkling Water Manufacturing Base, Sales Area and Its Competitors

Table 124. N?trl Alcoholic Sparkling Water Product Portfolios and Specifications

Table 125. N?trl Alcoholic Sparkling Water Sales (K Units), Revenue (\$ Million), Price (US\$/Unit) and Gross Margin (2019-2024)

Table 126. N?trl Main Business

Table 127. N?trl Latest Developments



### **List Of Figures**

#### LIST OF FIGURES

- Figure 1. Picture of Alcoholic Sparkling Water
- Figure 2. Alcoholic Sparkling Water Report Years Considered
- Figure 3. Research Objectives
- Figure 4. Research Methodology
- Figure 5. Research Process and Data Source
- Figure 6. Global Alcoholic Sparkling Water Sales Growth Rate 2019-2030 (K Units)
- Figure 7. Global Alcoholic Sparkling Water Revenue Growth Rate 2019-2030 (\$ Millions)
- Figure 8. Alcoholic Sparkling Water Sales by Region (2019, 2023 & 2030) & (\$ Millions)
- Figure 9. Product Picture of Sucrose Fermentation
- Figure 10. Product Picture of Modulated Alcohol
- Figure 11. Global Alcoholic Sparkling Water Sales Market Share by Type in 2023
- Figure 12. Global Alcoholic Sparkling Water Revenue Market Share by Type (2019-2024)
- Figure 13. Alcoholic Sparkling Water Consumed in Offline Stores Retailing
- Figure 14. Global Alcoholic Sparkling Water Market: Offline Stores Retailing (2019-2024) & (K Units)
- Figure 15. Alcoholic Sparkling Water Consumed in Online Retailing
- Figure 16. Global Alcoholic Sparkling Water Market: Online Retailing (2019-2024) & (K Units)
- Figure 17. Global Alcoholic Sparkling Water Sales Market Share by Application (2023)
- Figure 18. Global Alcoholic Sparkling Water Revenue Market Share by Application in 2023
- Figure 19. Alcoholic Sparkling Water Sales Market by Company in 2023 (K Units)
- Figure 20. Global Alcoholic Sparkling Water Sales Market Share by Company in 2023
- Figure 21. Alcoholic Sparkling Water Revenue Market by Company in 2023 (\$ Million)
- Figure 22. Global Alcoholic Sparkling Water Revenue Market Share by Company in 2023
- Figure 23. Global Alcoholic Sparkling Water Sales Market Share by Geographic Region (2019-2024)
- Figure 24. Global Alcoholic Sparkling Water Revenue Market Share by Geographic Region in 2023
- Figure 25. Americas Alcoholic Sparkling Water Sales 2019-2024 (K Units)
- Figure 26. Americas Alcoholic Sparkling Water Revenue 2019-2024 (\$ Millions)
- Figure 27. APAC Alcoholic Sparkling Water Sales 2019-2024 (K Units)



- Figure 28. APAC Alcoholic Sparkling Water Revenue 2019-2024 (\$ Millions)
- Figure 29. Europe Alcoholic Sparkling Water Sales 2019-2024 (K Units)
- Figure 30. Europe Alcoholic Sparkling Water Revenue 2019-2024 (\$ Millions)
- Figure 31. Middle East & Africa Alcoholic Sparkling Water Sales 2019-2024 (K Units)
- Figure 32. Middle East & Africa Alcoholic Sparkling Water Revenue 2019-2024 (\$ Millions)
- Figure 33. Americas Alcoholic Sparkling Water Sales Market Share by Country in 2023
- Figure 34. Americas Alcoholic Sparkling Water Revenue Market Share by Country in 2023
- Figure 35. Americas Alcoholic Sparkling Water Sales Market Share by Type (2019-2024)
- Figure 36. Americas Alcoholic Sparkling Water Sales Market Share by Application (2019-2024)
- Figure 37. United States Alcoholic Sparkling Water Revenue Growth 2019-2024 (\$ Millions)
- Figure 38. Canada Alcoholic Sparkling Water Revenue Growth 2019-2024 (\$ Millions)
- Figure 39. Mexico Alcoholic Sparkling Water Revenue Growth 2019-2024 (\$ Millions)
- Figure 40. Brazil Alcoholic Sparkling Water Revenue Growth 2019-2024 (\$ Millions)
- Figure 41. APAC Alcoholic Sparkling Water Sales Market Share by Region in 2023
- Figure 42. APAC Alcoholic Sparkling Water Revenue Market Share by Regions in 2023
- Figure 43. APAC Alcoholic Sparkling Water Sales Market Share by Type (2019-2024)
- Figure 44. APAC Alcoholic Sparkling Water Sales Market Share by Application (2019-2024)
- Figure 45. China Alcoholic Sparkling Water Revenue Growth 2019-2024 (\$ Millions)
- Figure 46. Japan Alcoholic Sparkling Water Revenue Growth 2019-2024 (\$ Millions)
- Figure 47. South Korea Alcoholic Sparkling Water Revenue Growth 2019-2024 (\$ Millions)
- Figure 48. Southeast Asia Alcoholic Sparkling Water Revenue Growth 2019-2024 (\$ Millions)
- Figure 49. India Alcoholic Sparkling Water Revenue Growth 2019-2024 (\$ Millions)
- Figure 50. Australia Alcoholic Sparkling Water Revenue Growth 2019-2024 (\$ Millions)
- Figure 51. China Taiwan Alcoholic Sparkling Water Revenue Growth 2019-2024 (\$ Millions)
- Figure 52. Europe Alcoholic Sparkling Water Sales Market Share by Country in 2023
- Figure 53. Europe Alcoholic Sparkling Water Revenue Market Share by Country in 2023
- Figure 54. Europe Alcoholic Sparkling Water Sales Market Share by Type (2019-2024)
- Figure 55. Europe Alcoholic Sparkling Water Sales Market Share by Application (2019-2024)
- Figure 56. Germany Alcoholic Sparkling Water Revenue Growth 2019-2024 (\$ Millions)



- Figure 57. France Alcoholic Sparkling Water Revenue Growth 2019-2024 (\$ Millions)
- Figure 58. UK Alcoholic Sparkling Water Revenue Growth 2019-2024 (\$ Millions)
- Figure 59. Italy Alcoholic Sparkling Water Revenue Growth 2019-2024 (\$ Millions)
- Figure 60. Russia Alcoholic Sparkling Water Revenue Growth 2019-2024 (\$ Millions)
- Figure 61. Middle East & Africa Alcoholic Sparkling Water Sales Market Share by Country in 2023
- Figure 62. Middle East & Africa Alcoholic Sparkling Water Revenue Market Share by Country in 2023
- Figure 63. Middle East & Africa Alcoholic Sparkling Water Sales Market Share by Type (2019-2024)
- Figure 64. Middle East & Africa Alcoholic Sparkling Water Sales Market Share by Application (2019-2024)
- Figure 65. Egypt Alcoholic Sparkling Water Revenue Growth 2019-2024 (\$ Millions)
- Figure 66. South Africa Alcoholic Sparkling Water Revenue Growth 2019-2024 (\$ Millions)
- Figure 67. Israel Alcoholic Sparkling Water Revenue Growth 2019-2024 (\$ Millions)
- Figure 68. Turkey Alcoholic Sparkling Water Revenue Growth 2019-2024 (\$ Millions)
- Figure 69. GCC Country Alcoholic Sparkling Water Revenue Growth 2019-2024 (\$ Millions)
- Figure 70. Manufacturing Cost Structure Analysis of Alcoholic Sparkling Water in 2023
- Figure 71. Manufacturing Process Analysis of Alcoholic Sparkling Water
- Figure 72. Industry Chain Structure of Alcoholic Sparkling Water
- Figure 73. Channels of Distribution
- Figure 74. Global Alcoholic Sparkling Water Sales Market Forecast by Region (2025-2030)
- Figure 75. Global Alcoholic Sparkling Water Revenue Market Share Forecast by Region (2025-2030)
- Figure 76. Global Alcoholic Sparkling Water Sales Market Share Forecast by Type (2025-2030)
- Figure 77. Global Alcoholic Sparkling Water Revenue Market Share Forecast by Type (2025-2030)
- Figure 78. Global Alcoholic Sparkling Water Sales Market Share Forecast by Application (2025-2030)
- Figure 79. Global Alcoholic Sparkling Water Revenue Market Share Forecast by Application (2025-2030)



#### I would like to order

Product name: Global Alcoholic Sparkling Water Market Growth 2024-2030

Product link: <a href="https://marketpublishers.com/r/GD1E82619DA3EN.html">https://marketpublishers.com/r/GD1E82619DA3EN.html</a>

Price: US\$ 3,660.00 (Single User License / Electronic Delivery)

If you want to order Corporate License or Hard Copy, please, contact our Customer

Service:

info@marketpublishers.com

### **Payment**

First name:

To pay by Credit Card (Visa, MasterCard, American Express, PayPal), please, click button on product page <a href="https://marketpublishers.com/r/GD1E82619DA3EN.html">https://marketpublishers.com/r/GD1E82619DA3EN.html</a>

# To pay by Wire Transfer, please, fill in your contact details in the form below:

**All fields are required
Custumer signature

To place an order via fax simply print this form, fill in the information below and fax the completed form to +44 20 7900 3970

& Conditions at https://marketpublishers.com/docs/terms.html

Please, note that by ordering from marketpublishers.com you are agreeing to our Terms