

Global Aesthetic Body Treatment Device Market Growth 2024-2030

https://marketpublishers.com/r/G7910E7B2671EN.html

Date: July 2024

Pages: 131

Price: US\$ 3,660.00 (Single User License)

ID: G7910E7B2671EN

Abstracts

The report requires updating with new data and is sent in 48 hours after order is placed.

An Aesthetic Body Treatment Device is a medical device used in cosmetic procedures aimed at enhancing the appearance and contour of the body. These devices employ various technologies such as radiofrequency, ultrasound, laser, or cryolipolysis (cool sculpting) to target specific areas for treatment. Key features include fat reduction and contouring, skin tightening, cellulite reduction, and customizable treatment plans. They offer non-invasive or minimally invasive alternatives to traditional surgery like liposuction, with a focus on safety, efficacy, and patient customization. These devices are utilized in cosmetic clinics, medical spas, and dermatology practices to address common aesthetic concerns in areas like the abdomen, thighs, buttocks, arms, and chin. It's important for patients to have realistic expectations and consult with a qualified healthcare professional before undergoing treatment.

The global Aesthetic Body Treatment Device market size is projected to grow from US\$ million in 2024 to US\$ million in 2030; it is expected to grow at a CAGR of %from 2024 to 2030.

LP Information, Inc. (LPI) 'newest research report, the "Aesthetic Body Treatment Device Industry Forecast" looks at past sales and reviews total world Aesthetic Body Treatment Device sales in 2023, providing a comprehensive analysis by region and market sector of projected Aesthetic Body Treatment Device sales for 2024 through 2030. With Aesthetic Body Treatment Device sales broken down by region, market sector and sub-sector, this report provides a detailed analysis in US\$ millions of the world Aesthetic Body Treatment Device industry.



This Insight Report provides a comprehensive analysis of the global Aesthetic Body Treatment Device landscape and highlights key trends related to product segmentation, company formation, revenue, and market share, latest development, and M&A activity. This report also analyzes the strategies of leading global companies with a focus on Aesthetic Body Treatment Device portfolios and capabilities, market entry strategies, market positions, and geographic footprints, to better understand these firms' unique position in an accelerating global Aesthetic Body Treatment Device market.

This Insight Report evaluates the key market trends, drivers, and affecting factors shaping the global outlook for Aesthetic Body Treatment Device and breaks down the forecast by Type, by Application, geography, and market size to highlight emerging pockets of opportunity. With a transparent methodology based on hundreds of bottom-up qualitative and quantitative market inputs, this study forecast offers a highly nuanced view of the current state and future trajectory in the global Aesthetic Body Treatment Device.

United States market for Aesthetic Body Treatment Device is estimated to increase from US\$ million in 2023 to US\$ million by 2030, at a CAGR of % from 2024 through 2030.

China market for Aesthetic Body Treatment Device is estimated to increase from US\$ million in 2023 to US\$ million by 2030, at a CAGR of % from 2024 through 2030.

Europe market for Aesthetic Body Treatment Device is estimated to increase from US\$ million in 2023 to US\$ million by 2030, at a CAGR of % from 2024 through 2030.

Global key Aesthetic Body Treatment Device players cover Venus Concept, Fotona, 3D Aesthetics, Bausch & Lomb, Alma Lasers, etc. In terms of revenue, the global two largest companies occupied for a share nearly

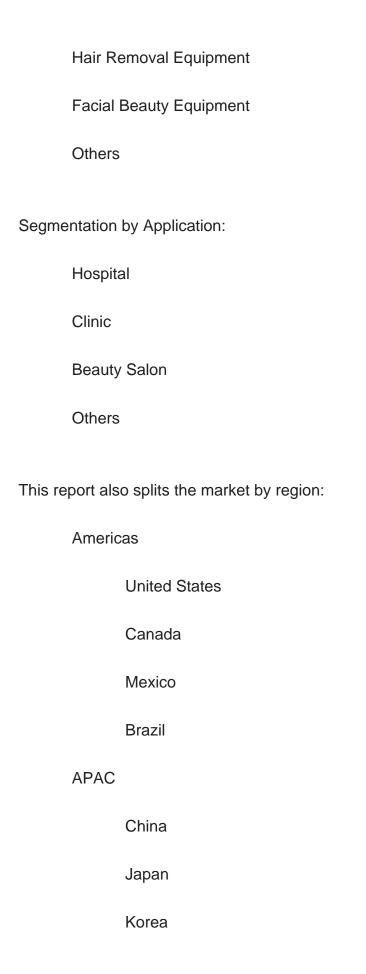
% in 2023.

This report presents a comprehensive overview, market shares, and growth opportunities of Aesthetic Body Treatment Device market by product type, application, key manufacturers and key regions and countries.


Segmentation by Type:

Body Shaping Equipment







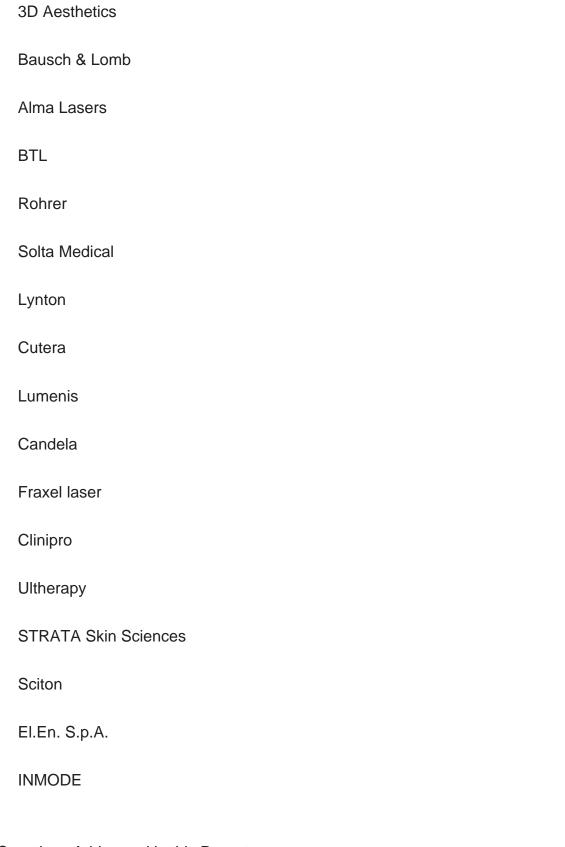


The below companies that are profiled have been selected based on inputs gathered from primary experts and analysing the company's coverage, product portfolio, its market penetration.

Venus Concept

Fotona





Key Questions Addressed in this Report

What is the 10-year outlook for the global Aesthetic Body Treatment Device market?



What factors are driving Aesthetic Body Treatment Device market growth, globally and by region?

Which technologies are poised for the fastest growth by market and region?

How do Aesthetic Body Treatment Device market opportunities vary by end market size?

How does Aesthetic Body Treatment Device break out by Type, by Application?



Contents

1 SCOPE OF THE REPORT

- 1.1 Market Introduction
- 1.2 Years Considered
- 1.3 Research Objectives
- 1.4 Market Research Methodology
- 1.5 Research Process and Data Source
- 1.6 Economic Indicators
- 1.7 Currency Considered
- 1.8 Market Estimation Caveats

2 EXECUTIVE SUMMARY

- 2.1 World Market Overview
 - 2.1.1 Global Aesthetic Body Treatment Device Annual Sales 2019-2030
- 2.1.2 World Current & Future Analysis for Aesthetic Body Treatment Device by Geographic Region, 2019, 2023 & 2030
- 2.1.3 World Current & Future Analysis for Aesthetic Body Treatment Device by Country/Region, 2019, 2023 & 2030
- 2.2 Aesthetic Body Treatment Device Segment by Type
 - 2.2.1 Body Shaping Equipment
 - 2.2.2 Hair Removal Equipment
 - 2.2.3 Facial Beauty Equipment
 - 2.2.4 Others
- 2.3 Aesthetic Body Treatment Device Sales by Type
- 2.3.1 Global Aesthetic Body Treatment Device Sales Market Share by Type (2019-2024)
- 2.3.2 Global Aesthetic Body Treatment Device Revenue and Market Share by Type (2019-2024)
 - 2.3.3 Global Aesthetic Body Treatment Device Sale Price by Type (2019-2024)
- 2.4 Aesthetic Body Treatment Device Segment by Application
 - 2.4.1 Hospital
 - 2.4.2 Clinic
 - 2.4.3 Beauty Salon
 - 2.4.4 Others
- 2.5 Aesthetic Body Treatment Device Sales by Application
 - 2.5.1 Global Aesthetic Body Treatment Device Sale Market Share by Application



(2019-2024)

- 2.5.2 Global Aesthetic Body Treatment Device Revenue and Market Share by Application (2019-2024)
 - 2.5.3 Global Aesthetic Body Treatment Device Sale Price by Application (2019-2024)

3 GLOBAL BY COMPANY

- 3.1 Global Aesthetic Body Treatment Device Breakdown Data by Company
 - 3.1.1 Global Aesthetic Body Treatment Device Annual Sales by Company (2019-2024)
- 3.1.2 Global Aesthetic Body Treatment Device Sales Market Share by Company (2019-2024)
- 3.2 Global Aesthetic Body Treatment Device Annual Revenue by Company (2019-2024)
- 3.2.1 Global Aesthetic Body Treatment Device Revenue by Company (2019-2024)
- 3.2.2 Global Aesthetic Body Treatment Device Revenue Market Share by Company (2019-2024)
- 3.3 Global Aesthetic Body Treatment Device Sale Price by Company
- 3.4 Key Manufacturers Aesthetic Body Treatment Device Producing Area Distribution, Sales Area, Product Type
- 3.4.1 Key Manufacturers Aesthetic Body Treatment Device Product Location Distribution
- 3.4.2 Players Aesthetic Body Treatment Device Products Offered
- 3.5 Market Concentration Rate Analysis
 - 3.5.1 Competition Landscape Analysis
 - 3.5.2 Concentration Ratio (CR3, CR5 and CR10) & (2019-2024)
- 3.6 New Products and Potential Entrants
- 3.7 Market M&A Activity & Strategy

4 WORLD HISTORIC REVIEW FOR AESTHETIC BODY TREATMENT DEVICE BY GEOGRAPHIC REGION

- 4.1 World Historic Aesthetic Body Treatment Device Market Size by Geographic Region (2019-2024)
- 4.1.1 Global Aesthetic Body Treatment Device Annual Sales by Geographic Region (2019-2024)
- 4.1.2 Global Aesthetic Body Treatment Device Annual Revenue by Geographic Region (2019-2024)
- 4.2 World Historic Aesthetic Body Treatment Device Market Size by Country/Region (2019-2024)
 - 4.2.1 Global Aesthetic Body Treatment Device Annual Sales by Country/Region



(2019-2024)

- 4.2.2 Global Aesthetic Body Treatment Device Annual Revenue by Country/Region (2019-2024)
- 4.3 Americas Aesthetic Body Treatment Device Sales Growth
- 4.4 APAC Aesthetic Body Treatment Device Sales Growth
- 4.5 Europe Aesthetic Body Treatment Device Sales Growth
- 4.6 Middle East & Africa Aesthetic Body Treatment Device Sales Growth

5 AMERICAS

- 5.1 Americas Aesthetic Body Treatment Device Sales by Country
- 5.1.1 Americas Aesthetic Body Treatment Device Sales by Country (2019-2024)
- 5.1.2 Americas Aesthetic Body Treatment Device Revenue by Country (2019-2024)
- 5.2 Americas Aesthetic Body Treatment Device Sales by Type (2019-2024)
- 5.3 Americas Aesthetic Body Treatment Device Sales by Application (2019-2024)
- 5.4 United States
- 5.5 Canada
- 5.6 Mexico
- 5.7 Brazil

6 APAC

- 6.1 APAC Aesthetic Body Treatment Device Sales by Region
- 6.1.1 APAC Aesthetic Body Treatment Device Sales by Region (2019-2024)
- 6.1.2 APAC Aesthetic Body Treatment Device Revenue by Region (2019-2024)
- 6.2 APAC Aesthetic Body Treatment Device Sales by Type (2019-2024)
- 6.3 APAC Aesthetic Body Treatment Device Sales by Application (2019-2024)
- 6.4 China
- 6.5 Japan
- 6.6 South Korea
- 6.7 Southeast Asia
- 6.8 India
- 6.9 Australia
- 6.10 China Taiwan

7 EUROPE

- 7.1 Europe Aesthetic Body Treatment Device by Country
 - 7.1.1 Europe Aesthetic Body Treatment Device Sales by Country (2019-2024)



- 7.1.2 Europe Aesthetic Body Treatment Device Revenue by Country (2019-2024)
- 7.2 Europe Aesthetic Body Treatment Device Sales by Type (2019-2024)
- 7.3 Europe Aesthetic Body Treatment Device Sales by Application (2019-2024)
- 7.4 Germany
- 7.5 France
- 7.6 UK
- 7.7 Italy
- 7.8 Russia

8 MIDDLE EAST & AFRICA

- 8.1 Middle East & Africa Aesthetic Body Treatment Device by Country
- 8.1.1 Middle East & Africa Aesthetic Body Treatment Device Sales by Country (2019-2024)
- 8.1.2 Middle East & Africa Aesthetic Body Treatment Device Revenue by Country (2019-2024)
- 8.2 Middle East & Africa Aesthetic Body Treatment Device Sales by Type (2019-2024)
- 8.3 Middle East & Africa Aesthetic Body Treatment Device Sales by Application (2019-2024)
- 8.4 Egypt
- 8.5 South Africa
- 8.6 Israel
- 8.7 Turkey
- 8.8 GCC Countries

9 MARKET DRIVERS, CHALLENGES AND TRENDS

- 9.1 Market Drivers & Growth Opportunities
- 9.2 Market Challenges & Risks
- 9.3 Industry Trends

10 MANUFACTURING COST STRUCTURE ANALYSIS

- 10.1 Raw Material and Suppliers
- 10.2 Manufacturing Cost Structure Analysis of Aesthetic Body Treatment Device
- 10.3 Manufacturing Process Analysis of Aesthetic Body Treatment Device
- 10.4 Industry Chain Structure of Aesthetic Body Treatment Device

11 MARKETING, DISTRIBUTORS AND CUSTOMER



- 11.1 Sales Channel
 - 11.1.1 Direct Channels
 - 11.1.2 Indirect Channels
- 11.2 Aesthetic Body Treatment Device Distributors
- 11.3 Aesthetic Body Treatment Device Customer

12 WORLD FORECAST REVIEW FOR AESTHETIC BODY TREATMENT DEVICE BY GEOGRAPHIC REGION

- 12.1 Global Aesthetic Body Treatment Device Market Size Forecast by Region
- 12.1.1 Global Aesthetic Body Treatment Device Forecast by Region (2025-2030)
- 12.1.2 Global Aesthetic Body Treatment Device Annual Revenue Forecast by Region (2025-2030)
- 12.2 Americas Forecast by Country (2025-2030)
- 12.3 APAC Forecast by Region (2025-2030)
- 12.4 Europe Forecast by Country (2025-2030)
- 12.5 Middle East & Africa Forecast by Country (2025-2030)
- 12.6 Global Aesthetic Body Treatment Device Forecast by Type (2025-2030)
- 12.7 Global Aesthetic Body Treatment Device Forecast by Application (2025-2030)

13 KEY PLAYERS ANALYSIS

- 13.1 Venus Concept
 - 13.1.1 Venus Concept Company Information
- 13.1.2 Venus Concept Aesthetic Body Treatment Device Product Portfolios and Specifications
- 13.1.3 Venus Concept Aesthetic Body Treatment Device Sales, Revenue, Price and Gross Margin (2019-2024)
 - 13.1.4 Venus Concept Main Business Overview
 - 13.1.5 Venus Concept Latest Developments
- 13.2 Fotona
 - 13.2.1 Fotona Company Information
 - 13.2.2 Fotona Aesthetic Body Treatment Device Product Portfolios and Specifications
- 13.2.3 Fotona Aesthetic Body Treatment Device Sales, Revenue, Price and Gross Margin (2019-2024)
 - 13.2.4 Fotona Main Business Overview
 - 13.2.5 Fotona Latest Developments
- 13.3 3D Aesthetics



- 13.3.1 3D Aesthetics Company Information
- 13.3.2 3D Aesthetics Aesthetic Body Treatment Device Product Portfolios and Specifications
- 13.3.3 3D Aesthetics Aesthetic Body Treatment Device Sales, Revenue, Price and Gross Margin (2019-2024)
 - 13.3.4 3D Aesthetics Main Business Overview
 - 13.3.5 3D Aesthetics Latest Developments
- 13.4 Bausch & Lomb
 - 13.4.1 Bausch & Lomb Company Information
- 13.4.2 Bausch & Lomb Aesthetic Body Treatment Device Product Portfolios and Specifications
- 13.4.3 Bausch & Lomb Aesthetic Body Treatment Device Sales, Revenue, Price and Gross Margin (2019-2024)
 - 13.4.4 Bausch & Lomb Main Business Overview
 - 13.4.5 Bausch & Lomb Latest Developments
- 13.5 Alma Lasers
 - 13.5.1 Alma Lasers Company Information
- 13.5.2 Alma Lasers Aesthetic Body Treatment Device Product Portfolios and Specifications
- 13.5.3 Alma Lasers Aesthetic Body Treatment Device Sales, Revenue, Price and Gross Margin (2019-2024)
 - 13.5.4 Alma Lasers Main Business Overview
 - 13.5.5 Alma Lasers Latest Developments
- 13.6 BTL
 - 13.6.1 BTL Company Information
 - 13.6.2 BTL Aesthetic Body Treatment Device Product Portfolios and Specifications
- 13.6.3 BTL Aesthetic Body Treatment Device Sales, Revenue, Price and Gross Margin (2019-2024)
 - 13.6.4 BTL Main Business Overview
 - 13.6.5 BTL Latest Developments
- 13.7 Rohrer
 - 13.7.1 Rohrer Company Information
 - 13.7.2 Rohrer Aesthetic Body Treatment Device Product Portfolios and Specifications
- 13.7.3 Rohrer Aesthetic Body Treatment Device Sales, Revenue, Price and Gross Margin (2019-2024)
 - 13.7.4 Rohrer Main Business Overview
 - 13.7.5 Rohrer Latest Developments
- 13.8 Solta Medical
- 13.8.1 Solta Medical Company Information



- 13.8.2 Solta Medical Aesthetic Body Treatment Device Product Portfolios and Specifications
- 13.8.3 Solta Medical Aesthetic Body Treatment Device Sales, Revenue, Price and Gross Margin (2019-2024)
 - 13.8.4 Solta Medical Main Business Overview
 - 13.8.5 Solta Medical Latest Developments
- 13.9 Lynton
 - 13.9.1 Lynton Company Information
 - 13.9.2 Lynton Aesthetic Body Treatment Device Product Portfolios and Specifications
- 13.9.3 Lynton Aesthetic Body Treatment Device Sales, Revenue, Price and Gross Margin (2019-2024)
 - 13.9.4 Lynton Main Business Overview
 - 13.9.5 Lynton Latest Developments
- 13.10 Cutera
 - 13.10.1 Cutera Company Information
 - 13.10.2 Cutera Aesthetic Body Treatment Device Product Portfolios and Specifications
- 13.10.3 Cutera Aesthetic Body Treatment Device Sales, Revenue, Price and Gross Margin (2019-2024)
 - 13.10.4 Cutera Main Business Overview
 - 13.10.5 Cutera Latest Developments
- 13.11 Lumenis
 - 13.11.1 Lumenis Company Information
- 13.11.2 Lumenis Aesthetic Body Treatment Device Product Portfolios and

- 13.11.3 Lumenis Aesthetic Body Treatment Device Sales, Revenue, Price and Gross Margin (2019-2024)
 - 13.11.4 Lumenis Main Business Overview
 - 13.11.5 Lumenis Latest Developments
- 13.12 Candela
- 13.12.1 Candela Company Information
- 13.12.2 Candela Aesthetic Body Treatment Device Product Portfolios and

Specifications

- 13.12.3 Candela Aesthetic Body Treatment Device Sales, Revenue, Price and Gross Margin (2019-2024)
 - 13.12.4 Candela Main Business Overview
 - 13.12.5 Candela Latest Developments
- 13.13 Fraxel laser
- 13.13.1 Fraxel laser Company Information
- 13.13.2 Fraxel laser Aesthetic Body Treatment Device Product Portfolios and



- 13.13.3 Fraxel laser Aesthetic Body Treatment Device Sales, Revenue, Price and Gross Margin (2019-2024)
 - 13.13.4 Fraxel laser Main Business Overview
 - 13.13.5 Fraxel laser Latest Developments
- 13.14 Clinipro
 - 13.14.1 Clinipro Company Information
- 13.14.2 Clinipro Aesthetic Body Treatment Device Product Portfolios and Specifications
- 13.14.3 Clinipro Aesthetic Body Treatment Device Sales, Revenue, Price and Gross Margin (2019-2024)
 - 13.14.4 Clinipro Main Business Overview
 - 13.14.5 Clinipro Latest Developments
- 13.15 Ultherapy
- 13.15.1 Ultherapy Company Information
- 13.15.2 Ultherapy Aesthetic Body Treatment Device Product Portfolios and Specifications
- 13.15.3 Ultherapy Aesthetic Body Treatment Device Sales, Revenue, Price and Gross Margin (2019-2024)
 - 13.15.4 Ultherapy Main Business Overview
 - 13.15.5 Ultherapy Latest Developments
- 13.16 STRATA Skin Sciences
 - 13.16.1 STRATA Skin Sciences Company Information
- 13.16.2 STRATA Skin Sciences Aesthetic Body Treatment Device Product Portfolios and Specifications
- 13.16.3 STRATA Skin Sciences Aesthetic Body Treatment Device Sales, Revenue, Price and Gross Margin (2019-2024)
 - 13.16.4 STRATA Skin Sciences Main Business Overview
 - 13.16.5 STRATA Skin Sciences Latest Developments
- 13.17 Sciton
 - 13.17.1 Sciton Company Information
- 13.17.2 Sciton Aesthetic Body Treatment Device Product Portfolios and Specifications
- 13.17.3 Sciton Aesthetic Body Treatment Device Sales, Revenue, Price and Gross Margin (2019-2024)
 - 13.17.4 Sciton Main Business Overview
 - 13.17.5 Sciton Latest Developments
- 13.18 El.En. S.p.A.
 - 13.18.1 El.En. S.p.A. Company Information
 - 13.18.2 El.En. S.p.A. Aesthetic Body Treatment Device Product Portfolios and



13.18.3 El.En. S.p.A. Aesthetic Body Treatment Device Sales, Revenue, Price and Gross Margin (2019-2024)

13.18.4 El.En. S.p.A. Main Business Overview

13.18.5 El.En. S.p.A. Latest Developments

13.19 INMODE

13.19.1 INMODE Company Information

13.19.2 INMODE Aesthetic Body Treatment Device Product Portfolios and Specifications

13.19.3 INMODE Aesthetic Body Treatment Device Sales, Revenue, Price and Gross Margin (2019-2024)

13.19.4 INMODE Main Business Overview

13.19.5 INMODE Latest Developments

14 RESEARCH FINDINGS AND CONCLUSION



List Of Tables

LIST OF TABLES

- Table 1. Aesthetic Body Treatment Device Annual Sales CAGR by Geographic Region (2019, 2023 & 2030) & (\$ millions)
- Table 2. Aesthetic Body Treatment Device Annual Sales CAGR by Country/Region (2019, 2023 & 2030) & (\$ millions)
- Table 3. Major Players of Body Shaping Equipment
- Table 4. Major Players of Hair Removal Equipment
- Table 5. Major Players of Facial Beauty Equipment
- Table 6. Major Players of Others
- Table 7. Global Aesthetic Body Treatment Device Sales by Type (2019-2024) & (Units)
- Table 8. Global Aesthetic Body Treatment Device Sales Market Share by Type (2019-2024)
- Table 9. Global Aesthetic Body Treatment Device Revenue by Type (2019-2024) & (\$ million)
- Table 10. Global Aesthetic Body Treatment Device Revenue Market Share by Type (2019-2024)
- Table 11. Global Aesthetic Body Treatment Device Sale Price by Type (2019-2024) & (US\$/Unit)
- Table 12. Global Aesthetic Body Treatment Device Sale by Application (2019-2024) & (Units)
- Table 13. Global Aesthetic Body Treatment Device Sale Market Share by Application (2019-2024)
- Table 14. Global Aesthetic Body Treatment Device Revenue by Application (2019-2024) & (\$ million)
- Table 15. Global Aesthetic Body Treatment Device Revenue Market Share by Application (2019-2024)
- Table 16. Global Aesthetic Body Treatment Device Sale Price by Application (2019-2024) & (US\$/Unit)
- Table 17. Global Aesthetic Body Treatment Device Sales by Company (2019-2024) & (Units)
- Table 18. Global Aesthetic Body Treatment Device Sales Market Share by Company (2019-2024)
- Table 19. Global Aesthetic Body Treatment Device Revenue by Company (2019-2024) & (\$ millions)
- Table 20. Global Aesthetic Body Treatment Device Revenue Market Share by Company (2019-2024)



- Table 21. Global Aesthetic Body Treatment Device Sale Price by Company (2019-2024) & (US\$/Unit)
- Table 22. Key Manufacturers Aesthetic Body Treatment Device Producing Area Distribution and Sales Area
- Table 23. Players Aesthetic Body Treatment Device Products Offered
- Table 24. Aesthetic Body Treatment Device Concentration Ratio (CR3, CR5 and CR10) & (2019-2024)
- Table 25. New Products and Potential Entrants
- Table 26. Market M&A Activity & Strategy
- Table 27. Global Aesthetic Body Treatment Device Sales by Geographic Region (2019-2024) & (Units)
- Table 28. Global Aesthetic Body Treatment Device Sales Market Share Geographic Region (2019-2024)
- Table 29. Global Aesthetic Body Treatment Device Revenue by Geographic Region (2019-2024) & (\$ millions)
- Table 30. Global Aesthetic Body Treatment Device Revenue Market Share by Geographic Region (2019-2024)
- Table 31. Global Aesthetic Body Treatment Device Sales by Country/Region (2019-2024) & (Units)
- Table 32. Global Aesthetic Body Treatment Device Sales Market Share by Country/Region (2019-2024)
- Table 33. Global Aesthetic Body Treatment Device Revenue by Country/Region (2019-2024) & (\$ millions)
- Table 34. Global Aesthetic Body Treatment Device Revenue Market Share by Country/Region (2019-2024)
- Table 35. Americas Aesthetic Body Treatment Device Sales by Country (2019-2024) & (Units)
- Table 36. Americas Aesthetic Body Treatment Device Sales Market Share by Country (2019-2024)
- Table 37. Americas Aesthetic Body Treatment Device Revenue by Country (2019-2024) & (\$ millions)
- Table 38. Americas Aesthetic Body Treatment Device Sales by Type (2019-2024) & (Units)
- Table 39. Americas Aesthetic Body Treatment Device Sales by Application (2019-2024) & (Units)
- Table 40. APAC Aesthetic Body Treatment Device Sales by Region (2019-2024) & (Units)
- Table 41. APAC Aesthetic Body Treatment Device Sales Market Share by Region (2019-2024)



- Table 42. APAC Aesthetic Body Treatment Device Revenue by Region (2019-2024) & (\$ millions)
- Table 43. APAC Aesthetic Body Treatment Device Sales by Type (2019-2024) & (Units)
- Table 44. APAC Aesthetic Body Treatment Device Sales by Application (2019-2024) & (Units)
- Table 45. Europe Aesthetic Body Treatment Device Sales by Country (2019-2024) & (Units)
- Table 46. Europe Aesthetic Body Treatment Device Revenue by Country (2019-2024) & (\$ millions)
- Table 47. Europe Aesthetic Body Treatment Device Sales by Type (2019-2024) & (Units)
- Table 48. Europe Aesthetic Body Treatment Device Sales by Application (2019-2024) & (Units)
- Table 49. Middle East & Africa Aesthetic Body Treatment Device Sales by Country (2019-2024) & (Units)
- Table 50. Middle East & Africa Aesthetic Body Treatment Device Revenue Market Share by Country (2019-2024)
- Table 51. Middle East & Africa Aesthetic Body Treatment Device Sales by Type (2019-2024) & (Units)
- Table 52. Middle East & Africa Aesthetic Body Treatment Device Sales by Application (2019-2024) & (Units)
- Table 53. Key Market Drivers & Growth Opportunities of Aesthetic Body Treatment Device
- Table 54. Key Market Challenges & Risks of Aesthetic Body Treatment Device
- Table 55. Key Industry Trends of Aesthetic Body Treatment Device
- Table 56. Aesthetic Body Treatment Device Raw Material
- Table 57. Key Suppliers of Raw Materials
- Table 58. Aesthetic Body Treatment Device Distributors List
- Table 59. Aesthetic Body Treatment Device Customer List
- Table 60. Global Aesthetic Body Treatment Device Sales Forecast by Region (2025-2030) & (Units)
- Table 61. Global Aesthetic Body Treatment Device Revenue Forecast by Region (2025-2030) & (\$ millions)
- Table 62. Americas Aesthetic Body Treatment Device Sales Forecast by Country (2025-2030) & (Units)
- Table 63. Americas Aesthetic Body Treatment Device Annual Revenue Forecast by Country (2025-2030) & (\$ millions)
- Table 64. APAC Aesthetic Body Treatment Device Sales Forecast by Region (2025-2030) & (Units)



Table 65. APAC Aesthetic Body Treatment Device Annual Revenue Forecast by Region (2025-2030) & (\$ millions)

Table 66. Europe Aesthetic Body Treatment Device Sales Forecast by Country (2025-2030) & (Units)

Table 67. Europe Aesthetic Body Treatment Device Revenue Forecast by Country (2025-2030) & (\$ millions)

Table 68. Middle East & Africa Aesthetic Body Treatment Device Sales Forecast by Country (2025-2030) & (Units)

Table 69. Middle East & Africa Aesthetic Body Treatment Device Revenue Forecast by Country (2025-2030) & (\$ millions)

Table 70. Global Aesthetic Body Treatment Device Sales Forecast by Type (2025-2030) & (Units)

Table 71. Global Aesthetic Body Treatment Device Revenue Forecast by Type (2025-2030) & (\$ millions)

Table 72. Global Aesthetic Body Treatment Device Sales Forecast by Application (2025-2030) & (Units)

Table 73. Global Aesthetic Body Treatment Device Revenue Forecast by Application (2025-2030) & (\$ millions)

Table 74. Venus Concept Basic Information, Aesthetic Body Treatment Device Manufacturing Base, Sales Area and Its Competitors

Table 75. Venus Concept Aesthetic Body Treatment Device Product Portfolios and Specifications

Table 76. Venus Concept Aesthetic Body Treatment Device Sales (Units), Revenue (\$ Million), Price (US\$/Unit) and Gross Margin (2019-2024)

Table 77. Venus Concept Main Business

Table 78. Venus Concept Latest Developments

Table 79. Fotona Basic Information, Aesthetic Body Treatment Device Manufacturing Base, Sales Area and Its Competitors

Table 80. Fotona Aesthetic Body Treatment Device Product Portfolios and Specifications

Table 81. Fotona Aesthetic Body Treatment Device Sales (Units), Revenue (\$ Million), Price (US\$/Unit) and Gross Margin (2019-2024)

Table 82. Fotona Main Business

Table 83. Fotona Latest Developments

Table 84. 3D Aesthetics Basic Information, Aesthetic Body Treatment Device Manufacturing Base, Sales Area and Its Competitors

Table 85. 3D Aesthetics Aesthetic Body Treatment Device Product Portfolios and Specifications

Table 86. 3D Aesthetics Aesthetic Body Treatment Device Sales (Units), Revenue (\$



Million), Price (US\$/Unit) and Gross Margin (2019-2024)

Table 87. 3D Aesthetics Main Business

Table 88. 3D Aesthetics Latest Developments

Table 89. Bausch & Lomb Basic Information, Aesthetic Body Treatment Device

Manufacturing Base, Sales Area and Its Competitors

Table 90. Bausch & Lomb Aesthetic Body Treatment Device Product Portfolios and Specifications

Table 91. Bausch & Lomb Aesthetic Body Treatment Device Sales (Units), Revenue (\$ Million), Price (US\$/Unit) and Gross Margin (2019-2024)

Table 92. Bausch & Lomb Main Business

Table 93. Bausch & Lomb Latest Developments

Table 94. Alma Lasers Basic Information, Aesthetic Body Treatment Device

Manufacturing Base, Sales Area and Its Competitors

Table 95. Alma Lasers Aesthetic Body Treatment Device Product Portfolios and Specifications

Table 96. Alma Lasers Aesthetic Body Treatment Device Sales (Units), Revenue (\$

Million), Price (US\$/Unit) and Gross Margin (2019-2024)

Table 97. Alma Lasers Main Business

Table 98. Alma Lasers Latest Developments

Table 99. BTL Basic Information, Aesthetic Body Treatment Device Manufacturing

Base, Sales Area and Its Competitors

Table 100. BTL Aesthetic Body Treatment Device Product Portfolios and Specifications

Table 101. BTL Aesthetic Body Treatment Device Sales (Units), Revenue (\$ Million),

Price (US\$/Unit) and Gross Margin (2019-2024)

Table 102. BTL Main Business

Table 103. BTL Latest Developments

Table 104. Rohrer Basic Information, Aesthetic Body Treatment Device Manufacturing

Base, Sales Area and Its Competitors

Table 105. Rohrer Aesthetic Body Treatment Device Product Portfolios and Specifications

Table 106. Rohrer Aesthetic Body Treatment Device Sales (Units), Revenue (\$ Million),

Price (US\$/Unit) and Gross Margin (2019-2024)

Table 107. Rohrer Main Business

Table 108. Rohrer Latest Developments

Table 109. Solta Medical Basic Information, Aesthetic Body Treatment Device

Manufacturing Base, Sales Area and Its Competitors

Table 110. Solta Medical Aesthetic Body Treatment Device Product Portfolios and Specifications

Table 111. Solta Medical Aesthetic Body Treatment Device Sales (Units), Revenue (\$



Million), Price (US\$/Unit) and Gross Margin (2019-2024)

Table 112. Solta Medical Main Business

Table 113. Solta Medical Latest Developments

Table 114. Lynton Basic Information, Aesthetic Body Treatment Device Manufacturing

Base, Sales Area and Its Competitors

Table 115. Lynton Aesthetic Body Treatment Device Product Portfolios and Specifications

Table 116. Lynton Aesthetic Body Treatment Device Sales (Units), Revenue (\$ Million),

Price (US\$/Unit) and Gross Margin (2019-2024)

Table 117. Lynton Main Business

Table 118. Lynton Latest Developments

Table 119. Cutera Basic Information, Aesthetic Body Treatment Device Manufacturing

Base, Sales Area and Its Competitors

Table 120. Cutera Aesthetic Body Treatment Device Product Portfolios and

Specifications

Table 121. Cutera Aesthetic Body Treatment Device Sales (Units), Revenue (\$ Million),

Price (US\$/Unit) and Gross Margin (2019-2024)

Table 122. Cutera Main Business

Table 123. Cutera Latest Developments

Table 124. Lumenis Basic Information, Aesthetic Body Treatment Device Manufacturing

Base, Sales Area and Its Competitors

Table 125. Lumenis Aesthetic Body Treatment Device Product Portfolios and

Specifications

Table 126. Lumenis Aesthetic Body Treatment Device Sales (Units), Revenue (\$

Million), Price (US\$/Unit) and Gross Margin (2019-2024)

Table 127. Lumenis Main Business

Table 128. Lumenis Latest Developments

Table 129. Candela Basic Information, Aesthetic Body Treatment Device Manufacturing

Base, Sales Area and Its Competitors

Table 130. Candela Aesthetic Body Treatment Device Product Portfolios and

Specifications

Table 131. Candela Aesthetic Body Treatment Device Sales (Units), Revenue (\$

Million), Price (US\$/Unit) and Gross Margin (2019-2024)

Table 132. Candela Main Business

Table 133. Candela Latest Developments

Table 134. Fraxel laser Basic Information, Aesthetic Body Treatment Device

Manufacturing Base, Sales Area and Its Competitors

Table 135. Fraxel laser Aesthetic Body Treatment Device Product Portfolios and

Specifications



Table 136. Fraxel laser Aesthetic Body Treatment Device Sales (Units), Revenue (\$

Million), Price (US\$/Unit) and Gross Margin (2019-2024)

Table 137. Fraxel laser Main Business

Table 138. Fraxel laser Latest Developments

Table 139. Clinipro Basic Information, Aesthetic Body Treatment Device Manufacturing

Base, Sales Area and Its Competitors

Table 140. Clinipro Aesthetic Body Treatment Device Product Portfolios and

Specifications

Table 141. Clinipro Aesthetic Body Treatment Device Sales (Units), Revenue (\$ Million),

Price (US\$/Unit) and Gross Margin (2019-2024)

Table 142. Clinipro Main Business

Table 143. Clinipro Latest Developments

Table 144. Ultherapy Basic Information, Aesthetic Body Treatment Device

Manufacturing Base, Sales Area and Its Competitors

Table 145. Ultherapy Aesthetic Body Treatment Device Product Portfolios and

Specifications

Table 146. Ultherapy Aesthetic Body Treatment Device Sales (Units), Revenue (\$

Million), Price (US\$/Unit) and Gross Margin (2019-2024)

Table 147. Ultherapy Main Business

Table 148. Ultherapy Latest Developments

Table 149. STRATA Skin Sciences Basic Information, Aesthetic Body Treatment Device

Manufacturing Base, Sales Area and Its Competitors

Table 150. STRATA Skin Sciences Aesthetic Body Treatment Device Product Portfolios

and Specifications

Table 151. STRATA Skin Sciences Aesthetic Body Treatment Device Sales (Units),

Revenue (\$ Million), Price (US\$/Unit) and Gross Margin (2019-2024)

Table 152. STRATA Skin Sciences Main Business

Table 153. STRATA Skin Sciences Latest Developments

Table 154. Sciton Basic Information, Aesthetic Body Treatment Device Manufacturing

Base, Sales Area and Its Competitors

Table 155. Sciton Aesthetic Body Treatment Device Product Portfolios and

Specifications

Table 156. Sciton Aesthetic Body Treatment Device Sales (Units), Revenue (\$ Million),

Price (US\$/Unit) and Gross Margin (2019-2024)

Table 157. Sciton Main Business

Table 158. Sciton Latest Developments

Table 159. El.En. S.p.A. Basic Information, Aesthetic Body Treatment Device

Manufacturing Base, Sales Area and Its Competitors

Table 160. El.En. S.p.A. Aesthetic Body Treatment Device Product Portfolios and



Table 161. El.En. S.p.A. Aesthetic Body Treatment Device Sales (Units), Revenue (\$

Million), Price (US\$/Unit) and Gross Margin (2019-2024)

Table 162. El.En. S.p.A. Main Business

Table 163. El.En. S.p.A. Latest Developments

Table 164. INMODE Basic Information, Aesthetic Body Treatment Device

Manufacturing Base, Sales Area and Its Competitors

Table 165. INMODE Aesthetic Body Treatment Device Product Portfolios and Specifications

Table 166. INMODE Aesthetic Body Treatment Device Sales (Units), Revenue (\$

Million), Price (US\$/Unit) and Gross Margin (2019-2024)

Table 167. INMODE Main Business

Table 168. INMODE Latest Developments



List Of Figures

LIST OF FIGURES

- Figure 1. Picture of Aesthetic Body Treatment Device
- Figure 2. Aesthetic Body Treatment Device Report Years Considered
- Figure 3. Research Objectives
- Figure 4. Research Methodology
- Figure 5. Research Process and Data Source
- Figure 6. Global Aesthetic Body Treatment Device Sales Growth Rate 2019-2030 (Units)
- Figure 7. Global Aesthetic Body Treatment Device Revenue Growth Rate 2019-2030 (\$ millions)
- Figure 8. Aesthetic Body Treatment Device Sales by Geographic Region (2019, 2023 & 2030) & (\$ millions)
- Figure 9. Aesthetic Body Treatment Device Sales Market Share by Country/Region (2023)
- Figure 10. Aesthetic Body Treatment Device Sales Market Share by Country/Region (2019, 2023 & 2030)
- Figure 11. Product Picture of Body Shaping Equipment
- Figure 12. Product Picture of Hair Removal Equipment
- Figure 13. Product Picture of Facial Beauty Equipment
- Figure 14. Product Picture of Others
- Figure 15. Global Aesthetic Body Treatment Device Sales Market Share by Type in 2023
- Figure 16. Global Aesthetic Body Treatment Device Revenue Market Share by Type (2019-2024)
- Figure 17. Aesthetic Body Treatment Device Consumed in Hospital
- Figure 18. Global Aesthetic Body Treatment Device Market: Hospital (2019-2024) & (Units)
- Figure 19. Aesthetic Body Treatment Device Consumed in Clinic
- Figure 20. Global Aesthetic Body Treatment Device Market: Clinic (2019-2024) & (Units)
- Figure 21. Aesthetic Body Treatment Device Consumed in Beauty Salon
- Figure 22. Global Aesthetic Body Treatment Device Market: Beauty Salon (2019-2024) & (Units)
- Figure 23. Aesthetic Body Treatment Device Consumed in Others
- Figure 24. Global Aesthetic Body Treatment Device Market: Others (2019-2024) & (Units)



- Figure 25. Global Aesthetic Body Treatment Device Sale Market Share by Application (2023)
- Figure 26. Global Aesthetic Body Treatment Device Revenue Market Share by Application in 2023
- Figure 27. Aesthetic Body Treatment Device Sales by Company in 2023 (Units)
- Figure 28. Global Aesthetic Body Treatment Device Sales Market Share by Company in 2023
- Figure 29. Aesthetic Body Treatment Device Revenue by Company in 2023 (\$ millions)
- Figure 30. Global Aesthetic Body Treatment Device Revenue Market Share by Company in 2023
- Figure 31. Global Aesthetic Body Treatment Device Sales Market Share by Geographic Region (2019-2024)
- Figure 32. Global Aesthetic Body Treatment Device Revenue Market Share by Geographic Region in 2023
- Figure 33. Americas Aesthetic Body Treatment Device Sales 2019-2024 (Units)
- Figure 34. Americas Aesthetic Body Treatment Device Revenue 2019-2024 (\$ millions)
- Figure 35. APAC Aesthetic Body Treatment Device Sales 2019-2024 (Units)
- Figure 36. APAC Aesthetic Body Treatment Device Revenue 2019-2024 (\$ millions)
- Figure 37. Europe Aesthetic Body Treatment Device Sales 2019-2024 (Units)
- Figure 38. Europe Aesthetic Body Treatment Device Revenue 2019-2024 (\$ millions)
- Figure 39. Middle East & Africa Aesthetic Body Treatment Device Sales 2019-2024 (Units)
- Figure 40. Middle East & Africa Aesthetic Body Treatment Device Revenue 2019-2024 (\$ millions)
- Figure 41. Americas Aesthetic Body Treatment Device Sales Market Share by Country in 2023
- Figure 42. Americas Aesthetic Body Treatment Device Revenue Market Share by Country (2019-2024)
- Figure 43. Americas Aesthetic Body Treatment Device Sales Market Share by Type (2019-2024)
- Figure 44. Americas Aesthetic Body Treatment Device Sales Market Share by Application (2019-2024)
- Figure 45. United States Aesthetic Body Treatment Device Revenue Growth 2019-2024 (\$ millions)
- Figure 46. Canada Aesthetic Body Treatment Device Revenue Growth 2019-2024 (\$ millions)
- Figure 47. Mexico Aesthetic Body Treatment Device Revenue Growth 2019-2024 (\$ millions)
- Figure 48. Brazil Aesthetic Body Treatment Device Revenue Growth 2019-2024 (\$



millions)

Figure 49. APAC Aesthetic Body Treatment Device Sales Market Share by Region in 2023

Figure 50. APAC Aesthetic Body Treatment Device Revenue Market Share by Region (2019-2024)

Figure 51. APAC Aesthetic Body Treatment Device Sales Market Share by Type (2019-2024)

Figure 52. APAC Aesthetic Body Treatment Device Sales Market Share by Application (2019-2024)

Figure 53. China Aesthetic Body Treatment Device Revenue Growth 2019-2024 (\$ millions)

Figure 54. Japan Aesthetic Body Treatment Device Revenue Growth 2019-2024 (\$ millions)

Figure 55. South Korea Aesthetic Body Treatment Device Revenue Growth 2019-2024 (\$ millions)

Figure 56. Southeast Asia Aesthetic Body Treatment Device Revenue Growth 2019-2024 (\$ millions)

Figure 57. India Aesthetic Body Treatment Device Revenue Growth 2019-2024 (\$ millions)

Figure 58. Australia Aesthetic Body Treatment Device Revenue Growth 2019-2024 (\$ millions)

Figure 59. China Taiwan Aesthetic Body Treatment Device Revenue Growth 2019-2024 (\$ millions)

Figure 60. Europe Aesthetic Body Treatment Device Sales Market Share by Country in 2023

Figure 61. Europe Aesthetic Body Treatment Device Revenue Market Share by Country (2019-2024)

Figure 62. Europe Aesthetic Body Treatment Device Sales Market Share by Type (2019-2024)

Figure 63. Europe Aesthetic Body Treatment Device Sales Market Share by Application (2019-2024)

Figure 64. Germany Aesthetic Body Treatment Device Revenue Growth 2019-2024 (\$ millions)

Figure 65. France Aesthetic Body Treatment Device Revenue Growth 2019-2024 (\$ millions)

Figure 66. UK Aesthetic Body Treatment Device Revenue Growth 2019-2024 (\$ millions)

Figure 67. Italy Aesthetic Body Treatment Device Revenue Growth 2019-2024 (\$ millions)



- Figure 68. Russia Aesthetic Body Treatment Device Revenue Growth 2019-2024 (\$ millions)
- Figure 69. Middle East & Africa Aesthetic Body Treatment Device Sales Market Share by Country (2019-2024)
- Figure 70. Middle East & Africa Aesthetic Body Treatment Device Sales Market Share by Type (2019-2024)
- Figure 71. Middle East & Africa Aesthetic Body Treatment Device Sales Market Share by Application (2019-2024)
- Figure 72. Egypt Aesthetic Body Treatment Device Revenue Growth 2019-2024 (\$ millions)
- Figure 73. South Africa Aesthetic Body Treatment Device Revenue Growth 2019-2024 (\$ millions)
- Figure 74. Israel Aesthetic Body Treatment Device Revenue Growth 2019-2024 (\$ millions)
- Figure 75. Turkey Aesthetic Body Treatment Device Revenue Growth 2019-2024 (\$ millions)
- Figure 76. GCC Countries Aesthetic Body Treatment Device Revenue Growth 2019-2024 (\$ millions)
- Figure 77. Manufacturing Cost Structure Analysis of Aesthetic Body Treatment Device in 2023
- Figure 78. Manufacturing Process Analysis of Aesthetic Body Treatment Device
- Figure 79. Industry Chain Structure of Aesthetic Body Treatment Device
- Figure 80. Channels of Distribution
- Figure 81. Global Aesthetic Body Treatment Device Sales Market Forecast by Region (2025-2030)
- Figure 82. Global Aesthetic Body Treatment Device Revenue Market Share Forecast by Region (2025-2030)
- Figure 83. Global Aesthetic Body Treatment Device Sales Market Share Forecast by Type (2025-2030)
- Figure 84. Global Aesthetic Body Treatment Device Revenue Market Share Forecast by Type (2025-2030)
- Figure 85. Global Aesthetic Body Treatment Device Sales Market Share Forecast by Application (2025-2030)
- Figure 86. Global Aesthetic Body Treatment Device Revenue Market Share Forecast by Application (2025-2030)



I would like to order

Product name: Global Aesthetic Body Treatment Device Market Growth 2024-2030

Product link: https://marketpublishers.com/r/G7910E7B2671EN.html

Price: US\$ 3,660.00 (Single User License / Electronic Delivery)

If you want to order Corporate License or Hard Copy, please, contact our Customer

Service:

info@marketpublishers.com

Payment

First name:

To pay by Credit Card (Visa, MasterCard, American Express, PayPal), please, click button on product page https://marketpublishers.com/r/G7910E7B2671EN.html

To pay by Wire Transfer, please, fill in your contact details in the form below:

Last name:	
Email:	
Company:	
Address:	
City:	
Zip code:	
Country:	
Tel:	
Fax:	
Your message:	
	**All fields are required
	Custumer signature

Please, note that by ordering from marketpublishers.com you are agreeing to our Terms & Conditions at https://marketpublishers.com/docs/terms.html

To place an order via fax simply print this form, fill in the information below and fax the completed form to +44 20 7900 3970