

Global Aerial Ladder Rescue Vehicle Market Growth 2023-2029

https://marketpublishers.com/r/G6DE70FD26DBEN.html

Date: January 2023

Pages: 116

Price: US\$ 3,660.00 (Single User License)

ID: G6DE70FD26DBEN

Abstracts

The report requires updating with new data and is sent in 48 hours after order is placed.

Aerial Ladder Rescue Vehicle are manufactured with the aim of saving people who are not able to move due to injury during a natural disaster, mainly accidents. It can be used in many rescue activities such as an alternative ladder for rescue from high levels and a bridge in places where no route is available. Ladders are manufactured from steel alloy high durability profiles.

LPI (LP Information)' newest research report, the "Aerial Ladder Rescue Vehicle Industry Forecast" looks at past sales and reviews total world Aerial Ladder Rescue Vehicle sales in 2022, providing a comprehensive analysis by region and market sector of projected Aerial Ladder Rescue Vehicle sales for 2023 through 2029. With Aerial Ladder Rescue Vehicle sales broken down by region, market sector and sub-sector, this report provides a detailed analysis in US\$ millions of the world Aerial Ladder Rescue Vehicle industry.

This Insight Report provides a comprehensive analysis of the global Aerial Ladder Rescue Vehicle landscape and highlights key trends related to product segmentation, company formation, revenue, and market share, latest development, and M&A activity. This report also analyzes the strategies of leading global companies with a focus on Aerial Ladder Rescue Vehicle portfolios and capabilities, market entry strategies, market positions, and geographic footprints, to better understand these firms' unique position in an accelerating global Aerial Ladder Rescue Vehicle market.

This Insight Report evaluates the key market trends, drivers, and affecting factors shaping the global outlook for Aerial Ladder Rescue Vehicle and breaks down the



forecast by type, by application, geography, and market size to highlight emerging pockets of opportunity. With a transparent methodology based on hundreds of bottom-up qualitative and quantitative market inputs, this study forecast offers a highly nuanced view of the current state and future trajectory in the global Aerial Ladder Rescue Vehicle.

The global Aerial Ladder Rescue Vehicle market size is projected to grow from US\$ million in 2022 to US\$ million in 2029; it is expected to grow at a CAGR of % from 2023 to 2029.

United States market for Aerial Ladder Rescue Vehicle is estimated to increase from US\$ million in 2022 to US\$ million by 2029, at a CAGR of % from 2023 through 2029.

China market for Aerial Ladder Rescue Vehicle is estimated to increase from US\$ million in 2022 to US\$ million by 2029, at a CAGR of % from 2023 through 2029.

Europe market for Aerial Ladder Rescue Vehicle is estimated to increase from US\$ million in 2022 to US\$ million by 2029, at a CAGR of % from 2023 through 2029.

Global key Aerial Ladder Rescue Vehicle players cover Rosenbauer, Oshkosh, MORITA, Magirus, REV Group, CFE, ZOOMLION, Desautel and Hyundai Everdigm, etc. In terms of revenue, the global two largest companies occupied for a share nearly % in 2022.

This report presents a comprehensive overview, market shares, and growth opportunities of Aerial Ladder Rescue Vehicle market by product type, application, key manufacturers and key regions and countries.

Market Segmentation:

Segmentation by type

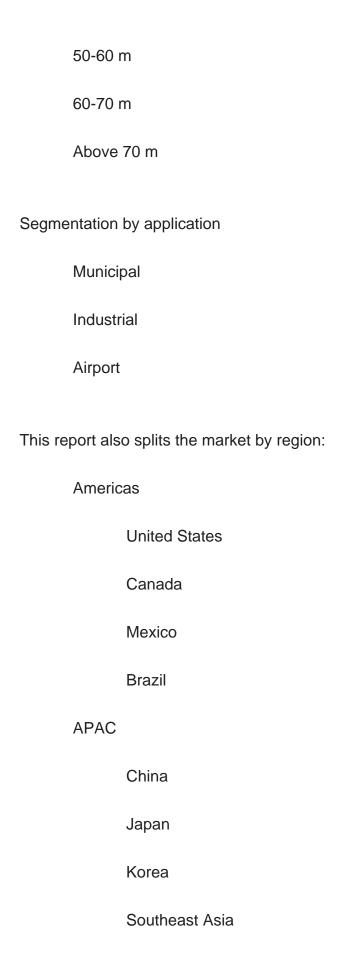
Below 20 m

20-30 m

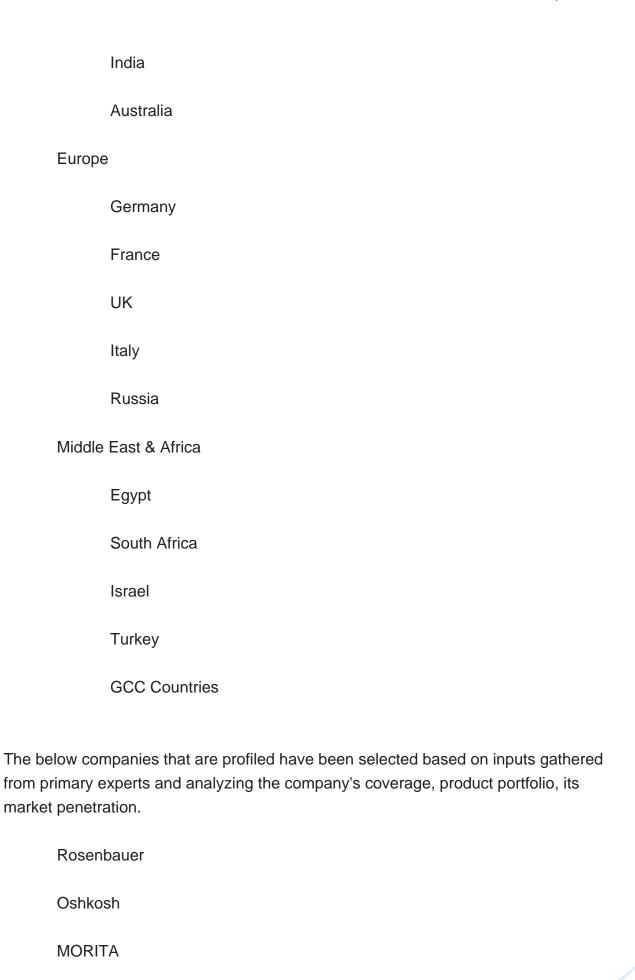
30-40 m

40-50 m

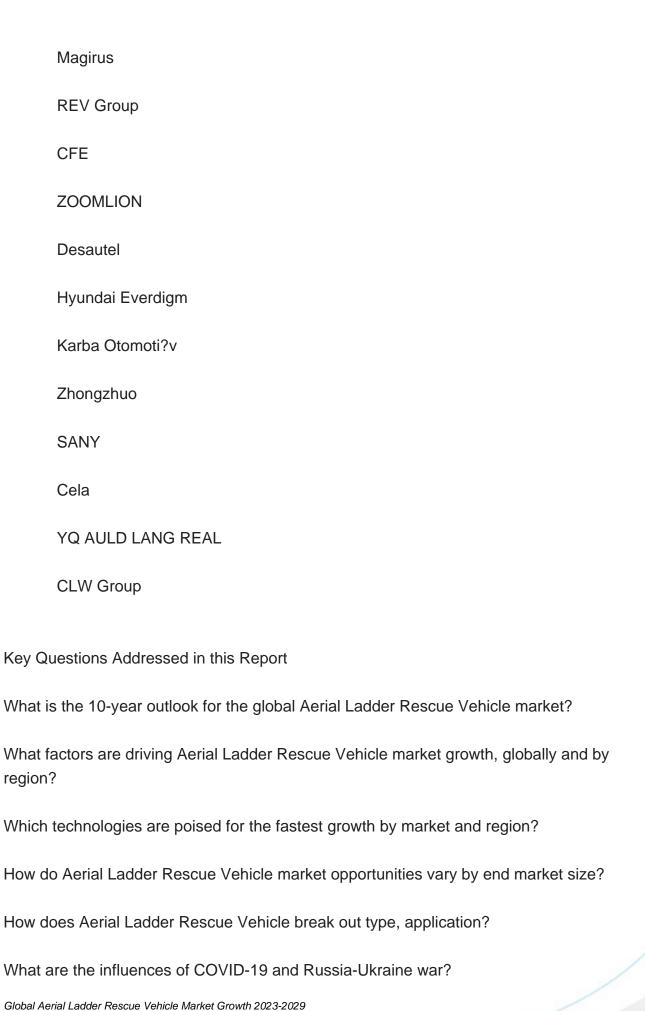














Contents

1 SCOPE OF THE REPORT

- 1.1 Market Introduction
- 1.2 Years Considered
- 1.3 Research Objectives
- 1.4 Market Research Methodology
- 1.5 Research Process and Data Source
- 1.6 Economic Indicators
- 1.7 Currency Considered
- 1.8 Market Estimation Caveats

2 EXECUTIVE SUMMARY

- 2.1 World Market Overview
 - 2.1.1 Global Aerial Ladder Rescue Vehicle Annual Sales 2018-2029
- 2.1.2 World Current & Future Analysis for Aerial Ladder Rescue Vehicle by Geographic Region, 2018, 2022 & 2029
- 2.1.3 World Current & Future Analysis for Aerial Ladder Rescue Vehicle by Country/Region, 2018, 2022 & 2029
- 2.2 Aerial Ladder Rescue Vehicle Segment by Type
 - 2.2.1 Below 20 m
 - 2.2.2 20-30 m
 - 2.2.3 30-40 m
 - 2.2.4 40-50 m
 - 2.2.5 50-60 m
 - 2.2.6 60-70 m
 - 2.2.7 Above 70 m
- 2.3 Aerial Ladder Rescue Vehicle Sales by Type
- 2.3.1 Global Aerial Ladder Rescue Vehicle Sales Market Share by Type (2018-2023)
- 2.3.2 Global Aerial Ladder Rescue Vehicle Revenue and Market Share by Type (2018-2023)
- 2.3.3 Global Aerial Ladder Rescue Vehicle Sale Price by Type (2018-2023)
- 2.4 Aerial Ladder Rescue Vehicle Segment by Application
 - 2.4.1 Municipal
 - 2.4.2 Industrial
 - 2.4.3 Airport
- 2.5 Aerial Ladder Rescue Vehicle Sales by Application



- 2.5.1 Global Aerial Ladder Rescue Vehicle Sale Market Share by Application (2018-2023)
- 2.5.2 Global Aerial Ladder Rescue Vehicle Revenue and Market Share by Application (2018-2023)
 - 2.5.3 Global Aerial Ladder Rescue Vehicle Sale Price by Application (2018-2023)

3 GLOBAL AERIAL LADDER RESCUE VEHICLE BY COMPANY

- 3.1 Global Aerial Ladder Rescue Vehicle Breakdown Data by Company
 - 3.1.1 Global Aerial Ladder Rescue Vehicle Annual Sales by Company (2018-2023)
- 3.1.2 Global Aerial Ladder Rescue Vehicle Sales Market Share by Company (2018-2023)
- 3.2 Global Aerial Ladder Rescue Vehicle Annual Revenue by Company (2018-2023)
 - 3.2.1 Global Aerial Ladder Rescue Vehicle Revenue by Company (2018-2023)
- 3.2.2 Global Aerial Ladder Rescue Vehicle Revenue Market Share by Company (2018-2023)
- 3.3 Global Aerial Ladder Rescue Vehicle Sale Price by Company
- 3.4 Key Manufacturers Aerial Ladder Rescue Vehicle Producing Area Distribution, Sales Area, Product Type
 - 3.4.1 Key Manufacturers Aerial Ladder Rescue Vehicle Product Location Distribution
 - 3.4.2 Players Aerial Ladder Rescue Vehicle Products Offered
- 3.5 Market Concentration Rate Analysis
 - 3.5.1 Competition Landscape Analysis
- 3.5.2 Concentration Ratio (CR3, CR5 and CR10) & (2018-2023)
- 3.6 New Products and Potential Entrants
- 3.7 Mergers & Acquisitions, Expansion

4 WORLD HISTORIC REVIEW FOR AERIAL LADDER RESCUE VEHICLE BY GEOGRAPHIC REGION

- 4.1 World Historic Aerial Ladder Rescue Vehicle Market Size by Geographic Region (2018-2023)
- 4.1.1 Global Aerial Ladder Rescue Vehicle Annual Sales by Geographic Region (2018-2023)
- 4.1.2 Global Aerial Ladder Rescue Vehicle Annual Revenue by Geographic Region (2018-2023)
- 4.2 World Historic Aerial Ladder Rescue Vehicle Market Size by Country/Region (2018-2023)
- 4.2.1 Global Aerial Ladder Rescue Vehicle Annual Sales by Country/Region



(2018-2023)

- 4.2.2 Global Aerial Ladder Rescue Vehicle Annual Revenue by Country/Region (2018-2023)
- 4.3 Americas Aerial Ladder Rescue Vehicle Sales Growth
- 4.4 APAC Aerial Ladder Rescue Vehicle Sales Growth
- 4.5 Europe Aerial Ladder Rescue Vehicle Sales Growth
- 4.6 Middle East & Africa Aerial Ladder Rescue Vehicle Sales Growth

5 AMERICAS

- 5.1 Americas Aerial Ladder Rescue Vehicle Sales by Country
- 5.1.1 Americas Aerial Ladder Rescue Vehicle Sales by Country (2018-2023)
- 5.1.2 Americas Aerial Ladder Rescue Vehicle Revenue by Country (2018-2023)
- 5.2 Americas Aerial Ladder Rescue Vehicle Sales by Type
- 5.3 Americas Aerial Ladder Rescue Vehicle Sales by Application
- 5.4 United States
- 5.5 Canada
- 5.6 Mexico
- 5.7 Brazil

6 APAC

- 6.1 APAC Aerial Ladder Rescue Vehicle Sales by Region
- 6.1.1 APAC Aerial Ladder Rescue Vehicle Sales by Region (2018-2023)
- 6.1.2 APAC Aerial Ladder Rescue Vehicle Revenue by Region (2018-2023)
- 6.2 APAC Aerial Ladder Rescue Vehicle Sales by Type
- 6.3 APAC Aerial Ladder Rescue Vehicle Sales by Application
- 6.4 China
- 6.5 Japan
- 6.6 South Korea
- 6.7 Southeast Asia
- 6.8 India
- 6.9 Australia
- 6.10 China Taiwan

7 EUROPE

- 7.1 Europe Aerial Ladder Rescue Vehicle by Country
 - 7.1.1 Europe Aerial Ladder Rescue Vehicle Sales by Country (2018-2023)



- 7.1.2 Europe Aerial Ladder Rescue Vehicle Revenue by Country (2018-2023)
- 7.2 Europe Aerial Ladder Rescue Vehicle Sales by Type
- 7.3 Europe Aerial Ladder Rescue Vehicle Sales by Application
- 7.4 Germany
- 7.5 France
- 7.6 UK
- 7.7 Italy
- 7.8 Russia

8 MIDDLE EAST & AFRICA

- 8.1 Middle East & Africa Aerial Ladder Rescue Vehicle by Country
- 8.1.1 Middle East & Africa Aerial Ladder Rescue Vehicle Sales by Country (2018-2023)
- 8.1.2 Middle East & Africa Aerial Ladder Rescue Vehicle Revenue by Country (2018-2023)
- 8.2 Middle East & Africa Aerial Ladder Rescue Vehicle Sales by Type
- 8.3 Middle East & Africa Aerial Ladder Rescue Vehicle Sales by Application
- 8.4 Egypt
- 8.5 South Africa
- 8.6 Israel
- 8.7 Turkey
- 8.8 GCC Countries

9 MARKET DRIVERS, CHALLENGES AND TRENDS

- 9.1 Market Drivers & Growth Opportunities
- 9.2 Market Challenges & Risks
- 9.3 Industry Trends

10 MANUFACTURING COST STRUCTURE ANALYSIS

- 10.1 Raw Material and Suppliers
- 10.2 Manufacturing Cost Structure Analysis of Aerial Ladder Rescue Vehicle
- 10.3 Manufacturing Process Analysis of Aerial Ladder Rescue Vehicle
- 10.4 Industry Chain Structure of Aerial Ladder Rescue Vehicle

11 MARKETING, DISTRIBUTORS AND CUSTOMER



- 11.1 Sales Channel
 - 11.1.1 Direct Channels
 - 11.1.2 Indirect Channels
- 11.2 Aerial Ladder Rescue Vehicle Distributors
- 11.3 Aerial Ladder Rescue Vehicle Customer

12 WORLD FORECAST REVIEW FOR AERIAL LADDER RESCUE VEHICLE BY GEOGRAPHIC REGION

- 12.1 Global Aerial Ladder Rescue Vehicle Market Size Forecast by Region
 - 12.1.1 Global Aerial Ladder Rescue Vehicle Forecast by Region (2024-2029)
- 12.1.2 Global Aerial Ladder Rescue Vehicle Annual Revenue Forecast by Region (2024-2029)
- 12.2 Americas Forecast by Country
- 12.3 APAC Forecast by Region
- 12.4 Europe Forecast by Country
- 12.5 Middle East & Africa Forecast by Country
- 12.6 Global Aerial Ladder Rescue Vehicle Forecast by Type
- 12.7 Global Aerial Ladder Rescue Vehicle Forecast by Application

13 KEY PLAYERS ANALYSIS

- 13.1 Rosenbauer
 - 13.1.1 Rosenbauer Company Information
- 13.1.2 Rosenbauer Aerial Ladder Rescue Vehicle Product Portfolios and Specifications
- 13.1.3 Rosenbauer Aerial Ladder Rescue Vehicle Sales, Revenue, Price and Gross Margin (2018-2023)
 - 13.1.4 Rosenbauer Main Business Overview
 - 13.1.5 Rosenbauer Latest Developments
- 13.2 Oshkosh
 - 13.2.1 Oshkosh Company Information
 - 13.2.2 Oshkosh Aerial Ladder Rescue Vehicle Product Portfolios and Specifications
- 13.2.3 Oshkosh Aerial Ladder Rescue Vehicle Sales, Revenue, Price and Gross
- Margin (2018-2023)
 - 13.2.4 Oshkosh Main Business Overview
 - 13.2.5 Oshkosh Latest Developments
- 13.3 MORITA
- 13.3.1 MORITA Company Information



- 13.3.2 MORITA Aerial Ladder Rescue Vehicle Product Portfolios and Specifications
- 13.3.3 MORITA Aerial Ladder Rescue Vehicle Sales, Revenue, Price and Gross Margin (2018-2023)
 - 13.3.4 MORITA Main Business Overview
 - 13.3.5 MORITA Latest Developments
- 13.4 Magirus
 - 13.4.1 Magirus Company Information
 - 13.4.2 Magirus Aerial Ladder Rescue Vehicle Product Portfolios and Specifications
- 13.4.3 Magirus Aerial Ladder Rescue Vehicle Sales, Revenue, Price and Gross Margin (2018-2023)
 - 13.4.4 Magirus Main Business Overview
 - 13.4.5 Magirus Latest Developments
- 13.5 REV Group
 - 13.5.1 REV Group Company Information
- 13.5.2 REV Group Aerial Ladder Rescue Vehicle Product Portfolios and Specifications
- 13.5.3 REV Group Aerial Ladder Rescue Vehicle Sales, Revenue, Price and Gross Margin (2018-2023)
 - 13.5.4 REV Group Main Business Overview
 - 13.5.5 REV Group Latest Developments
- 13.6 CFE
 - 13.6.1 CFE Company Information
 - 13.6.2 CFE Aerial Ladder Rescue Vehicle Product Portfolios and Specifications
- 13.6.3 CFE Aerial Ladder Rescue Vehicle Sales, Revenue, Price and Gross Margin (2018-2023)
 - 13.6.4 CFE Main Business Overview
 - 13.6.5 CFE Latest Developments
- 13.7 ZOOMLION
 - 13.7.1 ZOOMLION Company Information
 - 13.7.2 ZOOMLION Aerial Ladder Rescue Vehicle Product Portfolios and Specifications
- 13.7.3 ZOOMLION Aerial Ladder Rescue Vehicle Sales, Revenue, Price and Gross
- Margin (2018-2023)
 - 13.7.4 ZOOMLION Main Business Overview
 - 13.7.5 ZOOMLION Latest Developments
- 13.8 Desautel
 - 13.8.1 Desautel Company Information
- 13.8.2 Desautel Aerial Ladder Rescue Vehicle Product Portfolios and Specifications
- 13.8.3 Desautel Aerial Ladder Rescue Vehicle Sales, Revenue, Price and Gross
- Margin (2018-2023)
 - 13.8.4 Desautel Main Business Overview



- 13.8.5 Desautel Latest Developments
- 13.9 Hyundai Everdigm
 - 13.9.1 Hyundai Everdigm Company Information
- 13.9.2 Hyundai Everdigm Aerial Ladder Rescue Vehicle Product Portfolios and Specifications
- 13.9.3 Hyundai Everdigm Aerial Ladder Rescue Vehicle Sales, Revenue, Price and Gross Margin (2018-2023)
 - 13.9.4 Hyundai Everdigm Main Business Overview
 - 13.9.5 Hyundai Everdigm Latest Developments
- 13.10 Karba Otomoti?v
 - 13.10.1 Karba Otomoti?v Company Information
- 13.10.2 Karba Otomoti?v Aerial Ladder Rescue Vehicle Product Portfolios and Specifications
- 13.10.3 Karba Otomoti?v Aerial Ladder Rescue Vehicle Sales, Revenue, Price and Gross Margin (2018-2023)
 - 13.10.4 Karba Otomoti?v Main Business Overview
 - 13.10.5 Karba Otomoti?v Latest Developments
- 13.11 Zhongzhuo
 - 13.11.1 Zhongzhuo Company Information
- 13.11.2 Zhongzhuo Aerial Ladder Rescue Vehicle Product Portfolios and Specifications
- 13.11.3 Zhongzhuo Aerial Ladder Rescue Vehicle Sales, Revenue, Price and Gross Margin (2018-2023)
 - 13.11.4 Zhongzhuo Main Business Overview
 - 13.11.5 Zhongzhuo Latest Developments
- 13.12 SANY
 - 13.12.1 SANY Company Information
 - 13.12.2 SANY Aerial Ladder Rescue Vehicle Product Portfolios and Specifications
- 13.12.3 SANY Aerial Ladder Rescue Vehicle Sales, Revenue, Price and Gross Margin (2018-2023)
 - 13.12.4 SANY Main Business Overview
 - 13.12.5 SANY Latest Developments
- 13.13 Cela
 - 13.13.1 Cela Company Information
- 13.13.2 Cela Aerial Ladder Rescue Vehicle Product Portfolios and Specifications
- 13.13.3 Cela Aerial Ladder Rescue Vehicle Sales, Revenue, Price and Gross Margin (2018-2023)
 - 13.13.4 Cela Main Business Overview
 - 13.13.5 Cela Latest Developments



- 13.14 YQ AULD LANG REAL
 - 13.14.1 YQ AULD LANG REAL Company Information
- 13.14.2 YQ AULD LANG REAL Aerial Ladder Rescue Vehicle Product Portfolios and Specifications
- 13.14.3 YQ AULD LANG REAL Aerial Ladder Rescue Vehicle Sales, Revenue, Price and Gross Margin (2018-2023)
 - 13.14.4 YQ AULD LANG REAL Main Business Overview
 - 13.14.5 YQ AULD LANG REAL Latest Developments
- 13.15 CLW Group
 - 13.15.1 CLW Group Company Information
- 13.15.2 CLW Group Aerial Ladder Rescue Vehicle Product Portfolios and Specifications
- 13.15.3 CLW Group Aerial Ladder Rescue Vehicle Sales, Revenue, Price and Gross Margin (2018-2023)
 - 13.15.4 CLW Group Main Business Overview
 - 13.15.5 CLW Group Latest Developments

14 RESEARCH FINDINGS AND CONCLUSION



List Of Tables

LIST OF TABLES

Table 1. Aerial Ladder Rescue Vehicle Annual Sales CAGR by Geographic Region (2018, 2022 & 2029) & (\$ millions)

Table 2. Aerial Ladder Rescue Vehicle Annual Sales CAGR by Country/Region (2018, 2022 & 2029) & (\$ millions)

Table 3. Major Players of Below 20 m

Table 4. Major Players of 20-30 m

Table 5. Major Players of 30-40 m

Table 6. Major Players of 40-50 m

Table 7. Major Players of 50-60 m

Table 8. Major Players of 60-70 m

Table 9. Major Players of Above 70 m

Table 10. Global Aerial Ladder Rescue Vehicle Sales by Type (2018-2023) & (Units)

Table 11. Global Aerial Ladder Rescue Vehicle Sales Market Share by Type (2018-2023)

Table 12. Global Aerial Ladder Rescue Vehicle Revenue by Type (2018-2023) & (\$ million)

Table 13. Global Aerial Ladder Rescue Vehicle Revenue Market Share by Type (2018-2023)

Table 14. Global Aerial Ladder Rescue Vehicle Sale Price by Type (2018-2023) & (US\$/Unit)

Table 15. Global Aerial Ladder Rescue Vehicle Sales by Application (2018-2023) & (Units)

Table 16. Global Aerial Ladder Rescue Vehicle Sales Market Share by Application (2018-2023)

Table 17. Global Aerial Ladder Rescue Vehicle Revenue by Application (2018-2023)

Table 18. Global Aerial Ladder Rescue Vehicle Revenue Market Share by Application (2018-2023)

Table 19. Global Aerial Ladder Rescue Vehicle Sale Price by Application (2018-2023) & (US\$/Unit)

Table 20. Global Aerial Ladder Rescue Vehicle Sales by Company (2018-2023) & (Units)

Table 21. Global Aerial Ladder Rescue Vehicle Sales Market Share by Company (2018-2023)

Table 22. Global Aerial Ladder Rescue Vehicle Revenue by Company (2018-2023) (\$ Millions)



- Table 23. Global Aerial Ladder Rescue Vehicle Revenue Market Share by Company (2018-2023)
- Table 24. Global Aerial Ladder Rescue Vehicle Sale Price by Company (2018-2023) & (US\$/Unit)
- Table 25. Key Manufacturers Aerial Ladder Rescue Vehicle Producing Area Distribution and Sales Area
- Table 26. Players Aerial Ladder Rescue Vehicle Products Offered
- Table 27. Aerial Ladder Rescue Vehicle Concentration Ratio (CR3, CR5 and CR10) & (2018-2023)
- Table 28. New Products and Potential Entrants
- Table 29. Mergers & Acquisitions, Expansion
- Table 30. Global Aerial Ladder Rescue Vehicle Sales by Geographic Region (2018-2023) & (Units)
- Table 31. Global Aerial Ladder Rescue Vehicle Sales Market Share Geographic Region (2018-2023)
- Table 32. Global Aerial Ladder Rescue Vehicle Revenue by Geographic Region (2018-2023) & (\$ millions)
- Table 33. Global Aerial Ladder Rescue Vehicle Revenue Market Share by Geographic Region (2018-2023)
- Table 34. Global Aerial Ladder Rescue Vehicle Sales by Country/Region (2018-2023) & (Units)
- Table 35. Global Aerial Ladder Rescue Vehicle Sales Market Share by Country/Region (2018-2023)
- Table 36. Global Aerial Ladder Rescue Vehicle Revenue by Country/Region (2018-2023) & (\$ millions)
- Table 37. Global Aerial Ladder Rescue Vehicle Revenue Market Share by Country/Region (2018-2023)
- Table 38. Americas Aerial Ladder Rescue Vehicle Sales by Country (2018-2023) & (Units)
- Table 39. Americas Aerial Ladder Rescue Vehicle Sales Market Share by Country (2018-2023)
- Table 40. Americas Aerial Ladder Rescue Vehicle Revenue by Country (2018-2023) & (\$ Millions)
- Table 41. Americas Aerial Ladder Rescue Vehicle Revenue Market Share by Country (2018-2023)
- Table 42. Americas Aerial Ladder Rescue Vehicle Sales by Type (2018-2023) & (Units)
- Table 43. Americas Aerial Ladder Rescue Vehicle Sales by Application (2018-2023) & (Units)
- Table 44. APAC Aerial Ladder Rescue Vehicle Sales by Region (2018-2023) & (Units)



- Table 45. APAC Aerial Ladder Rescue Vehicle Sales Market Share by Region (2018-2023)
- Table 46. APAC Aerial Ladder Rescue Vehicle Revenue by Region (2018-2023) & (\$ Millions)
- Table 47. APAC Aerial Ladder Rescue Vehicle Revenue Market Share by Region (2018-2023)
- Table 48. APAC Aerial Ladder Rescue Vehicle Sales by Type (2018-2023) & (Units)
- Table 49. APAC Aerial Ladder Rescue Vehicle Sales by Application (2018-2023) & (Units)
- Table 50. Europe Aerial Ladder Rescue Vehicle Sales by Country (2018-2023) & (Units)
- Table 51. Europe Aerial Ladder Rescue Vehicle Sales Market Share by Country (2018-2023)
- Table 52. Europe Aerial Ladder Rescue Vehicle Revenue by Country (2018-2023) & (\$ Millions)
- Table 53. Europe Aerial Ladder Rescue Vehicle Revenue Market Share by Country (2018-2023)
- Table 54. Europe Aerial Ladder Rescue Vehicle Sales by Type (2018-2023) & (Units)
- Table 55. Europe Aerial Ladder Rescue Vehicle Sales by Application (2018-2023) & (Units)
- Table 56. Middle East & Africa Aerial Ladder Rescue Vehicle Sales by Country (2018-2023) & (Units)
- Table 57. Middle East & Africa Aerial Ladder Rescue Vehicle Sales Market Share by Country (2018-2023)
- Table 58. Middle East & Africa Aerial Ladder Rescue Vehicle Revenue by Country (2018-2023) & (\$ Millions)
- Table 59. Middle East & Africa Aerial Ladder Rescue Vehicle Revenue Market Share by Country (2018-2023)
- Table 60. Middle East & Africa Aerial Ladder Rescue Vehicle Sales by Type (2018-2023) & (Units)
- Table 61. Middle East & Africa Aerial Ladder Rescue Vehicle Sales by Application (2018-2023) & (Units)
- Table 62. Key Market Drivers & Growth Opportunities of Aerial Ladder Rescue Vehicle
- Table 63. Key Market Challenges & Risks of Aerial Ladder Rescue Vehicle
- Table 64. Key Industry Trends of Aerial Ladder Rescue Vehicle
- Table 65. Aerial Ladder Rescue Vehicle Raw Material
- Table 66. Key Suppliers of Raw Materials
- Table 67. Aerial Ladder Rescue Vehicle Distributors List
- Table 68. Aerial Ladder Rescue Vehicle Customer List
- Table 69. Global Aerial Ladder Rescue Vehicle Sales Forecast by Region (2024-2029)



& (Units)

Table 70. Global Aerial Ladder Rescue Vehicle Revenue Forecast by Region (2024-2029) & (\$ millions)

Table 71. Americas Aerial Ladder Rescue Vehicle Sales Forecast by Country (2024-2029) & (Units)

Table 72. Americas Aerial Ladder Rescue Vehicle Revenue Forecast by Country (2024-2029) & (\$ millions)

Table 73. APAC Aerial Ladder Rescue Vehicle Sales Forecast by Region (2024-2029) & (Units)

Table 74. APAC Aerial Ladder Rescue Vehicle Revenue Forecast by Region (2024-2029) & (\$ millions)

Table 75. Europe Aerial Ladder Rescue Vehicle Sales Forecast by Country (2024-2029) & (Units)

Table 76. Europe Aerial Ladder Rescue Vehicle Revenue Forecast by Country (2024-2029) & (\$ millions)

Table 77. Middle East & Africa Aerial Ladder Rescue Vehicle Sales Forecast by Country (2024-2029) & (Units)

Table 78. Middle East & Africa Aerial Ladder Rescue Vehicle Revenue Forecast by Country (2024-2029) & (\$ millions)

Table 79. Global Aerial Ladder Rescue Vehicle Sales Forecast by Type (2024-2029) & (Units)

Table 80. Global Aerial Ladder Rescue Vehicle Revenue Forecast by Type (2024-2029) & (\$ Millions)

Table 81. Global Aerial Ladder Rescue Vehicle Sales Forecast by Application (2024-2029) & (Units)

Table 82. Global Aerial Ladder Rescue Vehicle Revenue Forecast by Application (2024-2029) & (\$ Millions)

Table 83. Rosenbauer Basic Information, Aerial Ladder Rescue Vehicle Manufacturing Base, Sales Area and Its Competitors

Table 84. Rosenbauer Aerial Ladder Rescue Vehicle Product Portfolios and Specifications

Table 85. Rosenbauer Aerial Ladder Rescue Vehicle Sales (Units), Revenue (\$ Million), Price (US\$/Unit) and Gross Margin (2018-2023)

Table 86. Rosenbauer Main Business

Table 87. Rosenbauer Latest Developments

Table 88. Oshkosh Basic Information, Aerial Ladder Rescue Vehicle Manufacturing Base, Sales Area and Its Competitors

Table 89. Oshkosh Aerial Ladder Rescue Vehicle Product Portfolios and Specifications

Table 90. Oshkosh Aerial Ladder Rescue Vehicle Sales (Units), Revenue (\$ Million),



Price (US\$/Unit) and Gross Margin (2018-2023)

Table 91. Oshkosh Main Business

Table 92. Oshkosh Latest Developments

Table 93. MORITA Basic Information, Aerial Ladder Rescue Vehicle Manufacturing

Base, Sales Area and Its Competitors

Table 94. MORITA Aerial Ladder Rescue Vehicle Product Portfolios and Specifications

Table 95. MORITA Aerial Ladder Rescue Vehicle Sales (Units), Revenue (\$ Million),

Price (US\$/Unit) and Gross Margin (2018-2023)

Table 96. MORITA Main Business

Table 97. MORITA Latest Developments

Table 98. Magirus Basic Information, Aerial Ladder Rescue Vehicle Manufacturing

Base, Sales Area and Its Competitors

Table 99. Magirus Aerial Ladder Rescue Vehicle Product Portfolios and Specifications

Table 100. Magirus Aerial Ladder Rescue Vehicle Sales (Units), Revenue (\$ Million),

Price (US\$/Unit) and Gross Margin (2018-2023)

Table 101. Magirus Main Business

Table 102. Magirus Latest Developments

Table 103. REV Group Basic Information, Aerial Ladder Rescue Vehicle Manufacturing

Base, Sales Area and Its Competitors

Table 104. REV Group Aerial Ladder Rescue Vehicle Product Portfolios and

Specifications

Table 105. REV Group Aerial Ladder Rescue Vehicle Sales (Units), Revenue (\$

Million), Price (US\$/Unit) and Gross Margin (2018-2023)

Table 106. REV Group Main Business

Table 107. REV Group Latest Developments

Table 108. CFE Basic Information, Aerial Ladder Rescue Vehicle Manufacturing Base,

Sales Area and Its Competitors

Table 109. CFE Aerial Ladder Rescue Vehicle Product Portfolios and Specifications

Table 110. CFE Aerial Ladder Rescue Vehicle Sales (Units), Revenue (\$ Million), Price

(US\$/Unit) and Gross Margin (2018-2023)

Table 111. CFE Main Business

Table 112. CFE Latest Developments

Table 113. ZOOMLION Basic Information, Aerial Ladder Rescue Vehicle Manufacturing

Base, Sales Area and Its Competitors

Table 114. ZOOMLION Aerial Ladder Rescue Vehicle Product Portfolios and

Specifications

Table 115. ZOOMLION Aerial Ladder Rescue Vehicle Sales (Units), Revenue (\$

Million), Price (US\$/Unit) and Gross Margin (2018-2023)

Table 116. ZOOMLION Main Business



Table 117. ZOOMLION Latest Developments

Table 118. Desautel Basic Information, Aerial Ladder Rescue Vehicle Manufacturing

Base, Sales Area and Its Competitors

Table 119. Desautel Aerial Ladder Rescue Vehicle Product Portfolios and Specifications

Table 120. Desautel Aerial Ladder Rescue Vehicle Sales (Units), Revenue (\$ Million),

Price (US\$/Unit) and Gross Margin (2018-2023)

Table 121. Desautel Main Business

Table 122. Desautel Latest Developments

Table 123. Hyundai Everdigm Basic Information, Aerial Ladder Rescue Vehicle

Manufacturing Base, Sales Area and Its Competitors

Table 124. Hyundai Everdigm Aerial Ladder Rescue Vehicle Product Portfolios and Specifications

Table 125. Hyundai Everdigm Aerial Ladder Rescue Vehicle Sales (Units), Revenue (\$

Million), Price (US\$/Unit) and Gross Margin (2018-2023)

Table 126. Hyundai Everdigm Main Business

Table 127. Hyundai Everdigm Latest Developments

Table 128. Karba Otomoti?v Basic Information, Aerial Ladder Rescue Vehicle

Manufacturing Base, Sales Area and Its Competitors

Table 129. Karba Otomoti?v Aerial Ladder Rescue Vehicle Product Portfolios and

Specifications

Table 130. Karba Otomoti?v Aerial Ladder Rescue Vehicle Sales (Units), Revenue (\$

Million), Price (US\$/Unit) and Gross Margin (2018-2023)

Table 131. Karba Otomoti?v Main Business

Table 132. Karba Otomoti?v Latest Developments

Table 133. Zhongzhuo Basic Information, Aerial Ladder Rescue Vehicle Manufacturing

Base, Sales Area and Its Competitors

Table 134. Zhongzhuo Aerial Ladder Rescue Vehicle Product Portfolios and

Specifications

Table 135. Zhongzhuo Aerial Ladder Rescue Vehicle Sales (Units), Revenue (\$ Million),

Price (US\$/Unit) and Gross Margin (2018-2023)

Table 136. Zhongzhuo Main Business

Table 137. Zhongzhuo Latest Developments

Table 138. SANY Basic Information, Aerial Ladder Rescue Vehicle Manufacturing Base,

Sales Area and Its Competitors

Table 139. SANY Aerial Ladder Rescue Vehicle Product Portfolios and Specifications

Table 140. SANY Aerial Ladder Rescue Vehicle Sales (Units), Revenue (\$ Million),

Price (US\$/Unit) and Gross Margin (2018-2023)

Table 141. SANY Main Business

Table 142. SANY Latest Developments



Table 143. Cela Basic Information, Aerial Ladder Rescue Vehicle Manufacturing Base, Sales Area and Its Competitors

Table 144. Cela Aerial Ladder Rescue Vehicle Product Portfolios and Specifications

Table 145. Cela Aerial Ladder Rescue Vehicle Sales (Units), Revenue (\$ Million), Price (US\$/Unit) and Gross Margin (2018-2023)

Table 146. Cela Main Business

Table 147. Cela Latest Developments

Table 148. YQ AULD LANG REAL Basic Information, Aerial Ladder Rescue Vehicle Manufacturing Base, Sales Area and Its Competitors

Table 149. YQ AULD LANG REAL Aerial Ladder Rescue Vehicle Product Portfolios and Specifications

Table 150. YQ AULD LANG REAL Aerial Ladder Rescue Vehicle Sales (Units),

Revenue (\$ Million), Price (US\$/Unit) and Gross Margin (2018-2023)

Table 151. YQ AULD LANG REAL Main Business

Table 152. YQ AULD LANG REAL Latest Developments

Table 153. CLW Group Basic Information, Aerial Ladder Rescue Vehicle Manufacturing Base, Sales Area and Its Competitors

Table 154. CLW Group Aerial Ladder Rescue Vehicle Product Portfolios and Specifications

Table 155. CLW Group Aerial Ladder Rescue Vehicle Sales (Units), Revenue (\$ Million), Price (US\$/Unit) and Gross Margin (2018-2023)

Table 156. CLW Group Main Business

Table 157. CLW Group Latest Developments



List Of Figures

LIST OF FIGURES

- Figure 1. Picture of Aerial Ladder Rescue Vehicle
- Figure 2. Aerial Ladder Rescue Vehicle Report Years Considered
- Figure 3. Research Objectives
- Figure 4. Research Methodology
- Figure 5. Research Process and Data Source
- Figure 6. Global Aerial Ladder Rescue Vehicle Sales Growth Rate 2018-2029 (Units)
- Figure 7. Global Aerial Ladder Rescue Vehicle Revenue Growth Rate 2018-2029 (\$ Millions)
- Figure 8. Aerial Ladder Rescue Vehicle Sales by Region (2018, 2022 & 2029) & (\$ Millions)
- Figure 9. Product Picture of Below 20 m
- Figure 10. Product Picture of 20-30 m
- Figure 11. Product Picture of 30-40 m
- Figure 12. Product Picture of 40-50 m
- Figure 13. Product Picture of 50-60 m
- Figure 14. Product Picture of 60-70 m
- Figure 15. Product Picture of Above 70 m
- Figure 16. Global Aerial Ladder Rescue Vehicle Sales Market Share by Type in 2022
- Figure 17. Global Aerial Ladder Rescue Vehicle Revenue Market Share by Type (2018-2023)
- Figure 18. Aerial Ladder Rescue Vehicle Consumed in Municipal
- Figure 19. Global Aerial Ladder Rescue Vehicle Market: Municipal (2018-2023) & (Units)
- Figure 20. Aerial Ladder Rescue Vehicle Consumed in Industrial
- Figure 21. Global Aerial Ladder Rescue Vehicle Market: Industrial (2018-2023) & (Units)
- Figure 22. Aerial Ladder Rescue Vehicle Consumed in Airport
- Figure 23. Global Aerial Ladder Rescue Vehicle Market: Airport (2018-2023) & (Units)
- Figure 24. Global Aerial Ladder Rescue Vehicle Sales Market Share by Application (2022)
- Figure 25. Global Aerial Ladder Rescue Vehicle Revenue Market Share by Application in 2022
- Figure 26. Aerial Ladder Rescue Vehicle Sales Market by Company in 2022 (Units)
- Figure 27. Global Aerial Ladder Rescue Vehicle Sales Market Share by Company in 2022
- Figure 28. Aerial Ladder Rescue Vehicle Revenue Market by Company in 2022 (\$



Million)

- Figure 29. Global Aerial Ladder Rescue Vehicle Revenue Market Share by Company in 2022
- Figure 30. Global Aerial Ladder Rescue Vehicle Sales Market Share by Geographic Region (2018-2023)
- Figure 31. Global Aerial Ladder Rescue Vehicle Revenue Market Share by Geographic Region in 2022
- Figure 32. Americas Aerial Ladder Rescue Vehicle Sales 2018-2023 (Units)
- Figure 33. Americas Aerial Ladder Rescue Vehicle Revenue 2018-2023 (\$ Millions)
- Figure 34. APAC Aerial Ladder Rescue Vehicle Sales 2018-2023 (Units)
- Figure 35. APAC Aerial Ladder Rescue Vehicle Revenue 2018-2023 (\$ Millions)
- Figure 36. Europe Aerial Ladder Rescue Vehicle Sales 2018-2023 (Units)
- Figure 37. Europe Aerial Ladder Rescue Vehicle Revenue 2018-2023 (\$ Millions)
- Figure 38. Middle East & Africa Aerial Ladder Rescue Vehicle Sales 2018-2023 (Units)
- Figure 39. Middle East & Africa Aerial Ladder Rescue Vehicle Revenue 2018-2023 (\$ Millions)
- Figure 40. Americas Aerial Ladder Rescue Vehicle Sales Market Share by Country in 2022
- Figure 41. Americas Aerial Ladder Rescue Vehicle Revenue Market Share by Country in 2022
- Figure 42. Americas Aerial Ladder Rescue Vehicle Sales Market Share by Type (2018-2023)
- Figure 43. Americas Aerial Ladder Rescue Vehicle Sales Market Share by Application (2018-2023)
- Figure 44. United States Aerial Ladder Rescue Vehicle Revenue Growth 2018-2023 (\$ Millions)
- Figure 45. Canada Aerial Ladder Rescue Vehicle Revenue Growth 2018-2023 (\$ Millions)
- Figure 46. Mexico Aerial Ladder Rescue Vehicle Revenue Growth 2018-2023 (\$ Millions)
- Figure 47. Brazil Aerial Ladder Rescue Vehicle Revenue Growth 2018-2023 (\$ Millions)
- Figure 48. APAC Aerial Ladder Rescue Vehicle Sales Market Share by Region in 2022
- Figure 49. APAC Aerial Ladder Rescue Vehicle Revenue Market Share by Regions in 2022
- Figure 50. APAC Aerial Ladder Rescue Vehicle Sales Market Share by Type (2018-2023)
- Figure 51. APAC Aerial Ladder Rescue Vehicle Sales Market Share by Application (2018-2023)
- Figure 52. China Aerial Ladder Rescue Vehicle Revenue Growth 2018-2023 (\$ Millions)



- Figure 53. Japan Aerial Ladder Rescue Vehicle Revenue Growth 2018-2023 (\$ Millions)
- Figure 54. South Korea Aerial Ladder Rescue Vehicle Revenue Growth 2018-2023 (\$ Millions)
- Figure 55. Southeast Asia Aerial Ladder Rescue Vehicle Revenue Growth 2018-2023 (\$ Millions)
- Figure 56. India Aerial Ladder Rescue Vehicle Revenue Growth 2018-2023 (\$ Millions)
- Figure 57. Australia Aerial Ladder Rescue Vehicle Revenue Growth 2018-2023 (\$ Millions)
- Figure 58. China Taiwan Aerial Ladder Rescue Vehicle Revenue Growth 2018-2023 (\$ Millions)
- Figure 59. Europe Aerial Ladder Rescue Vehicle Sales Market Share by Country in 2022
- Figure 60. Europe Aerial Ladder Rescue Vehicle Revenue Market Share by Country in 2022
- Figure 61. Europe Aerial Ladder Rescue Vehicle Sales Market Share by Type (2018-2023)
- Figure 62. Europe Aerial Ladder Rescue Vehicle Sales Market Share by Application (2018-2023)
- Figure 63. Germany Aerial Ladder Rescue Vehicle Revenue Growth 2018-2023 (\$ Millions)
- Figure 64. France Aerial Ladder Rescue Vehicle Revenue Growth 2018-2023 (\$ Millions)
- Figure 65. UK Aerial Ladder Rescue Vehicle Revenue Growth 2018-2023 (\$ Millions)
- Figure 66. Italy Aerial Ladder Rescue Vehicle Revenue Growth 2018-2023 (\$ Millions)
- Figure 67. Russia Aerial Ladder Rescue Vehicle Revenue Growth 2018-2023 (\$ Millions)
- Figure 68. Middle East & Africa Aerial Ladder Rescue Vehicle Sales Market Share by Country in 2022
- Figure 69. Middle East & Africa Aerial Ladder Rescue Vehicle Revenue Market Share by Country in 2022
- Figure 70. Middle East & Africa Aerial Ladder Rescue Vehicle Sales Market Share by Type (2018-2023)
- Figure 71. Middle East & Africa Aerial Ladder Rescue Vehicle Sales Market Share by Application (2018-2023)
- Figure 72. Egypt Aerial Ladder Rescue Vehicle Revenue Growth 2018-2023 (\$ Millions)
- Figure 73. South Africa Aerial Ladder Rescue Vehicle Revenue Growth 2018-2023 (\$ Millions)
- Figure 74. Israel Aerial Ladder Rescue Vehicle Revenue Growth 2018-2023 (\$ Millions)
- Figure 75. Turkey Aerial Ladder Rescue Vehicle Revenue Growth 2018-2023 (\$



Millions)

Figure 76. GCC Country Aerial Ladder Rescue Vehicle Revenue Growth 2018-2023 (\$ Millions)

Figure 77. Manufacturing Cost Structure Analysis of Aerial Ladder Rescue Vehicle in 2022

Figure 78. Manufacturing Process Analysis of Aerial Ladder Rescue Vehicle

Figure 79. Industry Chain Structure of Aerial Ladder Rescue Vehicle

Figure 80. Channels of Distribution

Figure 81. Global Aerial Ladder Rescue Vehicle Sales Market Forecast by Region (2024-2029)

Figure 82. Global Aerial Ladder Rescue Vehicle Revenue Market Share Forecast by Region (2024-2029)

Figure 83. Global Aerial Ladder Rescue Vehicle Sales Market Share Forecast by Type (2024-2029)

Figure 84. Global Aerial Ladder Rescue Vehicle Revenue Market Share Forecast by Type (2024-2029)

Figure 85. Global Aerial Ladder Rescue Vehicle Sales Market Share Forecast by Application (2024-2029)

Figure 86. Global Aerial Ladder Rescue Vehicle Revenue Market Share Forecast by Application (2024-2029)



I would like to order

Product name: Global Aerial Ladder Rescue Vehicle Market Growth 2023-2029

Product link: https://marketpublishers.com/r/G6DE70FD26DBEN.html

Price: US\$ 3,660.00 (Single User License / Electronic Delivery)

If you want to order Corporate License or Hard Copy, please, contact our Customer

Service:

info@marketpublishers.com

Payment

To pay by Credit Card (Visa, MasterCard, American Express, PayPal), please, click button on product page https://marketpublishers.com/r/G6DE70FD26DBEN.html