

Global Advanced Ceramics and Nanoceramic Powders Market Growth 2024-2030

https://marketpublishers.com/r/G39C279B8AEEN.html

Date: September 2024

Pages: 163

Price: US\$ 3,660.00 (Single User License)

ID: G39C279B8AEEN

Abstracts

The report requires updating with new data and is sent in 48 hours after order is placed.

According to our LPI (LP Information) latest study, the global Advanced Ceramics and Nanoceramic Powders market size was valued at US\$ 20500 million in 2023. With growing demand in downstream market, the Advanced Ceramics and Nanoceramic Powders is forecast to a readjusted size of US\$ 34710 million by 2030 with a CAGR of 7.8% during review period.

The research report highlights the growth potential of the global Advanced Ceramics and Nanoceramic Powders market. Advanced Ceramics and Nanoceramic Powders are expected to show stable growth in the future market. However, product differentiation, reducing costs, and supply chain optimization remain crucial for the widespread adoption of Advanced Ceramics and Nanoceramic Powders. Market players need to invest in research and development, forge strategic partnerships, and align their offerings with evolving consumer preferences to capitalize on the immense opportunities presented by the Advanced Ceramics and Nanoceramic Powders market.

Key Features:

The report on Advanced Ceramics and Nanoceramic Powders market reflects various aspects and provide valuable insights into the industry.

Market Size and Growth: The research report provide an overview of the current size and growth of the Advanced Ceramics and Nanoceramic Powders market. It may include historical data, market segmentation by Type (e.g., Alumina, Beryllia), and regional breakdowns.



Market Drivers and Challenges: The report can identify and analyse the factors driving the growth of the Advanced Ceramics and Nanoceramic Powders market, such as government regulations, environmental concerns, technological advancements, and changing consumer preferences. It can also highlight the challenges faced by the industry, including infrastructure limitations, range anxiety, and high upfront costs.

Competitive Landscape: The research report provides analysis of the competitive landscape within the Advanced Ceramics and Nanoceramic Powders market. It includes profiles of key players, their market share, strategies, and product offerings. The report can also highlight emerging players and their potential impact on the market.

Technological Developments: The research report can delve into the latest technological developments in the Advanced Ceramics and Nanoceramic Powders industry. This include advancements in Advanced Ceramics and Nanoceramic Powders technology, Advanced Ceramics and Nanoceramic Powders new entrants, Advanced Ceramics and Nanoceramic Powders new investment, and other innovations that are shaping the future of Advanced Ceramics and Nanoceramic Powders.

Downstream Procumbent Preference: The report can shed light on customer procumbent behaviour and adoption trends in the Advanced Ceramics and Nanoceramic Powders market. It includes factors influencing customer 'purchasing decisions, preferences for Advanced Ceramics and Nanoceramic Powders product.

Government Policies and Incentives: The research report analyse the impact of government policies and incentives on the Advanced Ceramics and Nanoceramic Powders market. This may include an assessment of regulatory frameworks, subsidies, tax incentives, and other measures aimed at promoting Advanced Ceramics and Nanoceramic Powders market. The report also evaluates the effectiveness of these policies in driving market growth.

Environmental Impact and Sustainability: The research report assess the environmental impact and sustainability aspects of the Advanced Ceramics and Nanoceramic Powders market.

Market Forecasts and Future Outlook: Based on the analysis conducted, the research report provide market forecasts and outlook for the Advanced Ceramics and Nanoceramic Powders industry. This includes projections of market size, growth rates, regional trends, and predictions on technological advancements and policy

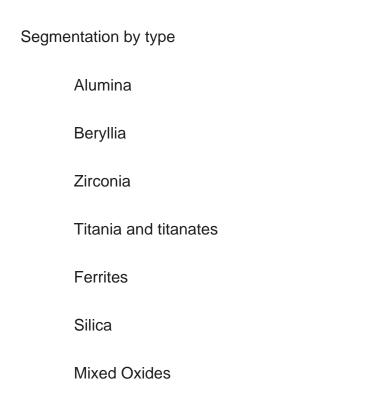


developments.

Recommendations and Opportunities: The report conclude with recommendations for industry stakeholders, policymakers, and investors. It highlights potential opportunities for market players to capitalize on emerging trends, overcome challenges, and contribute to the growth and development of the Advanced Ceramics and Nanoceramic Powders market.

Market Segmentation:

Advanced Ceramics and Nanoceramic Powders market is split by Type and by Application. For the period 2019-2030, the growth among segments provides accurate calculations and forecasts for consumption value by Type, and by Application in terms of volume and value.



Segmentation by application

Electricle

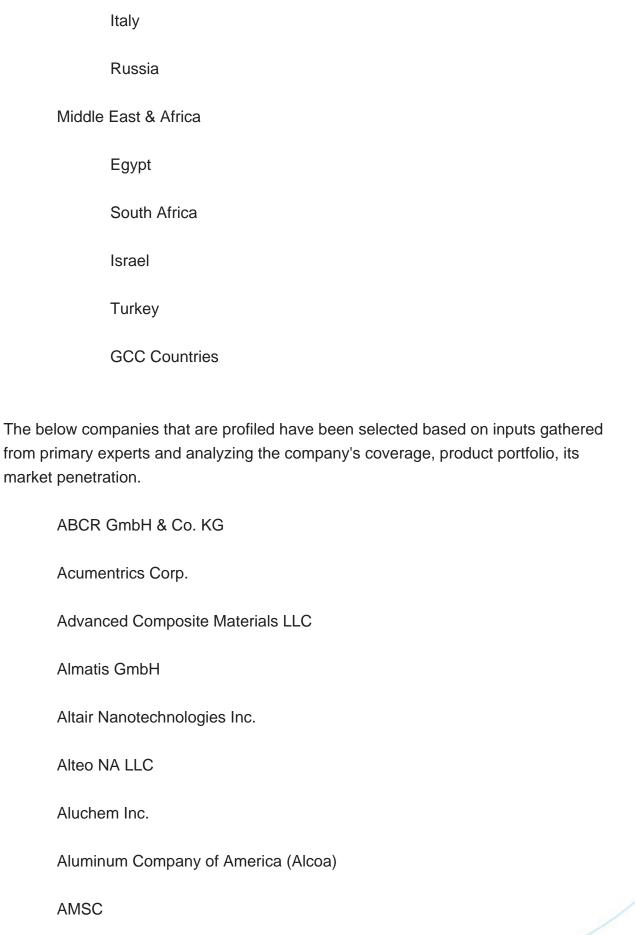
Manufacture

Automotive

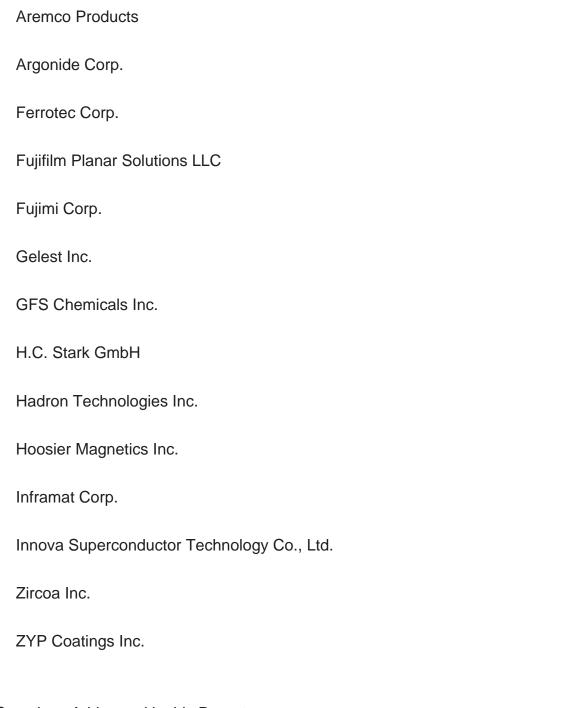


Chemi	cal
Others	3
This report als	so splits the market by region:
Americ	cas
	United States
	Canada
	Mexico
	Brazil
APAC	
	China
	Japan
	Korea
	Southeast Asia
	India
	Australia
Europe	е
	Germany
	France
	UK









Key Questions Addressed in this Report

What is the 10-year outlook for the global Advanced Ceramics and Nanoceramic Powders market?

What factors are driving Advanced Ceramics and Nanoceramic Powders market growth, globally and by region?

Which technologies are poised for the fastest growth by market and region?



How do Advanced Ceramics and Nanoceramic Powders market opportunities vary by end market size?

How does Advanced Ceramics and Nanoceramic Powders break out type, application?



Contents

1 SCOPE OF THE REPORT

- 1.1 Market Introduction
- 1.2 Years Considered
- 1.3 Research Objectives
- 1.4 Market Research Methodology
- 1.5 Research Process and Data Source
- 1.6 Economic Indicators
- 1.7 Currency Considered
- 1.8 Market Estimation Caveats

2 EXECUTIVE SUMMARY

- 2.1 World Market Overview
 - 2.1.1 Global Advanced Ceramics and Nanoceramic Powders Annual Sales 2019-2030
- 2.1.2 World Current & Future Analysis for Advanced Ceramics and Nanoceramic Powders by Geographic Region, 2019, 2023 & 2030
- 2.1.3 World Current & Future Analysis for Advanced Ceramics and Nanoceramic Powders by Country/Region, 2019, 2023 & 2030
- 2.2 Advanced Ceramics and Nanoceramic Powders Segment by Type
 - 2.2.1 Alumina
 - 2.2.2 Beryllia
 - 2.2.3 Zirconia
 - 2.2.4 Titania and titanates
 - 2.2.5 Ferrites
 - 2.2.6 Silica
 - 2.2.7 Mixed Oxides
- 2.3 Advanced Ceramics and Nanoceramic Powders Sales by Type
- 2.3.1 Global Advanced Ceramics and Nanoceramic Powders Sales Market Share by Type (2019-2024)
- 2.3.2 Global Advanced Ceramics and Nanoceramic Powders Revenue and Market Share by Type (2019-2024)
- 2.3.3 Global Advanced Ceramics and Nanoceramic Powders Sale Price by Type (2019-2024)
- 2.4 Advanced Ceramics and Nanoceramic Powders Segment by Application
 - 2.4.1 Electricle
 - 2.4.2 Manufacture



- 2.4.3 Automotive
- 2.4.4 Chemical
- 2.4.5 Others
- 2.5 Advanced Ceramics and Nanoceramic Powders Sales by Application
- 2.5.1 Global Advanced Ceramics and Nanoceramic Powders Sale Market Share by Application (2019-2024)
- 2.5.2 Global Advanced Ceramics and Nanoceramic Powders Revenue and Market Share by Application (2019-2024)
- 2.5.3 Global Advanced Ceramics and Nanoceramic Powders Sale Price by Application (2019-2024)

3 GLOBAL ADVANCED CERAMICS AND NANOCERAMIC POWDERS BY COMPANY

- 3.1 Global Advanced Ceramics and Nanoceramic Powders Breakdown Data by Company
- 3.1.1 Global Advanced Ceramics and Nanoceramic Powders Annual Sales by Company (2019-2024)
- 3.1.2 Global Advanced Ceramics and Nanoceramic Powders Sales Market Share by Company (2019-2024)
- 3.2 Global Advanced Ceramics and Nanoceramic Powders Annual Revenue by Company (2019-2024)
- 3.2.1 Global Advanced Ceramics and Nanoceramic Powders Revenue by Company (2019-2024)
- 3.2.2 Global Advanced Ceramics and Nanoceramic Powders Revenue Market Share by Company (2019-2024)
- 3.3 Global Advanced Ceramics and Nanoceramic Powders Sale Price by Company
- 3.4 Key Manufacturers Advanced Ceramics and Nanoceramic Powders Producing Area Distribution, Sales Area, Product Type
- 3.4.1 Key Manufacturers Advanced Ceramics and Nanoceramic Powders Product Location Distribution
- 3.4.2 Players Advanced Ceramics and Nanoceramic Powders Products Offered
- 3.5 Market Concentration Rate Analysis
 - 3.5.1 Competition Landscape Analysis
 - 3.5.2 Concentration Ratio (CR3, CR5 and CR10) & (2019-2024)
- 3.6 New Products and Potential Entrants
- 3.7 Mergers & Acquisitions, Expansion

4 WORLD HISTORIC REVIEW FOR ADVANCED CERAMICS AND NANOCERAMIC



POWDERS BY GEOGRAPHIC REGION

- 4.1 World Historic Advanced Ceramics and Nanoceramic Powders Market Size by Geographic Region (2019-2024)
- 4.1.1 Global Advanced Ceramics and Nanoceramic Powders Annual Sales by Geographic Region (2019-2024)
- 4.1.2 Global Advanced Ceramics and Nanoceramic Powders Annual Revenue by Geographic Region (2019-2024)
- 4.2 World Historic Advanced Ceramics and Nanoceramic Powders Market Size by Country/Region (2019-2024)
- 4.2.1 Global Advanced Ceramics and Nanoceramic Powders Annual Sales by Country/Region (2019-2024)
- 4.2.2 Global Advanced Ceramics and Nanoceramic Powders Annual Revenue by Country/Region (2019-2024)
- 4.3 Americas Advanced Ceramics and Nanoceramic Powders Sales Growth
- 4.4 APAC Advanced Ceramics and Nanoceramic Powders Sales Growth
- 4.5 Europe Advanced Ceramics and Nanoceramic Powders Sales Growth
- 4.6 Middle East & Africa Advanced Ceramics and Nanoceramic Powders Sales Growth

5 AMERICAS

- 5.1 Americas Advanced Ceramics and Nanoceramic Powders Sales by Country
- 5.1.1 Americas Advanced Ceramics and Nanoceramic Powders Sales by Country (2019-2024)
- 5.1.2 Americas Advanced Ceramics and Nanoceramic Powders Revenue by Country (2019-2024)
- 5.2 Americas Advanced Ceramics and Nanoceramic Powders Sales by Type
- 5.3 Americas Advanced Ceramics and Nanoceramic Powders Sales by Application
- 5.4 United States
- 5.5 Canada
- 5.6 Mexico
- 5.7 Brazil

6 APAC

- 6.1 APAC Advanced Ceramics and Nanoceramic Powders Sales by Region
- 6.1.1 APAC Advanced Ceramics and Nanoceramic Powders Sales by Region (2019-2024)
- 6.1.2 APAC Advanced Ceramics and Nanoceramic Powders Revenue by Region



(2019-2024)

- 6.2 APAC Advanced Ceramics and Nanoceramic Powders Sales by Type
- 6.3 APAC Advanced Ceramics and Nanoceramic Powders Sales by Application
- 6.4 China
- 6.5 Japan
- 6.6 South Korea
- 6.7 Southeast Asia
- 6.8 India
- 6.9 Australia
- 6.10 China Taiwan

7 EUROPE

- 7.1 Europe Advanced Ceramics and Nanoceramic Powders by Country
- 7.1.1 Europe Advanced Ceramics and Nanoceramic Powders Sales by Country (2019-2024)
- 7.1.2 Europe Advanced Ceramics and Nanoceramic Powders Revenue by Country (2019-2024)
- 7.2 Europe Advanced Ceramics and Nanoceramic Powders Sales by Type
- 7.3 Europe Advanced Ceramics and Nanoceramic Powders Sales by Application
- 7.4 Germany
- 7.5 France
- 7.6 UK
- 7.7 Italy
- 7.8 Russia

8 MIDDLE EAST & AFRICA

- 8.1 Middle East & Africa Advanced Ceramics and Nanoceramic Powders by Country
- 8.1.1 Middle East & Africa Advanced Ceramics and Nanoceramic Powders Sales by Country (2019-2024)
- 8.1.2 Middle East & Africa Advanced Ceramics and Nanoceramic Powders Revenue by Country (2019-2024)
- 8.2 Middle East & Africa Advanced Ceramics and Nanoceramic Powders Sales by Type
- 8.3 Middle East & Africa Advanced Ceramics and Nanoceramic Powders Sales by Application
- 8.4 Egypt
- 8.5 South Africa
- 8.6 Israel



- 8.7 Turkey
- 8.8 GCC Countries

9 MARKET DRIVERS, CHALLENGES AND TRENDS

- 9.1 Market Drivers & Growth Opportunities
- 9.2 Market Challenges & Risks
- 9.3 Industry Trends

10 MANUFACTURING COST STRUCTURE ANALYSIS

- 10.1 Raw Material and Suppliers
- 10.2 Manufacturing Cost Structure Analysis of Advanced Ceramics and Nanoceramic Powders
- 10.3 Manufacturing Process Analysis of Advanced Ceramics and Nanoceramic Powders
- 10.4 Industry Chain Structure of Advanced Ceramics and Nanoceramic Powders

11 MARKETING, DISTRIBUTORS AND CUSTOMER

- 11.1 Sales Channel
 - 11.1.1 Direct Channels
 - 11.1.2 Indirect Channels
- 11.2 Advanced Ceramics and Nanoceramic Powders Distributors
- 11.3 Advanced Ceramics and Nanoceramic Powders Customer

12 WORLD FORECAST REVIEW FOR ADVANCED CERAMICS AND NANOCERAMIC POWDERS BY GEOGRAPHIC REGION

- 12.1 Global Advanced Ceramics and Nanoceramic Powders Market Size Forecast by Region
- 12.1.1 Global Advanced Ceramics and Nanoceramic Powders Forecast by Region (2025-2030)
- 12.1.2 Global Advanced Ceramics and Nanoceramic Powders Annual Revenue Forecast by Region (2025-2030)
- 12.2 Americas Forecast by Country
- 12.3 APAC Forecast by Region
- 12.4 Europe Forecast by Country
- 12.5 Middle East & Africa Forecast by Country



- 12.6 Global Advanced Ceramics and Nanoceramic Powders Forecast by Type
- 12.7 Global Advanced Ceramics and Nanoceramic Powders Forecast by Application

13 KEY PLAYERS ANALYSIS

- 13.1 ABCR GmbH & Co. KG
 - 13.1.1 ABCR GmbH & Co. KG Company Information
- 13.1.2 ABCR GmbH & Co. KG Advanced Ceramics and Nanoceramic Powders

Product Portfolios and Specifications

13.1.3 ABCR GmbH & Co. KG Advanced Ceramics and Nanoceramic Powders Sales,

Revenue, Price and Gross Margin (2019-2024)

- 13.1.4 ABCR GmbH & Co. KG Main Business Overview
- 13.1.5 ABCR GmbH & Co. KG Latest Developments
- 13.2 Acumentrics Corp.
 - 13.2.1 Acumentrics Corp. Company Information
- 13.2.2 Acumentrics Corp. Advanced Ceramics and Nanoceramic Powders Product Portfolios and Specifications
 - 13.2.3 Acumentrics Corp. Advanced Ceramics and Nanoceramic Powders Sales,

Revenue, Price and Gross Margin (2019-2024)

- 13.2.4 Acumentrics Corp. Main Business Overview
- 13.2.5 Acumentrics Corp. Latest Developments
- 13.3 Advanced Composite Materials LLC
 - 13.3.1 Advanced Composite Materials LLC Company Information
- 13.3.2 Advanced Composite Materials LLC Advanced Ceramics and Nanoceramic

Powders Product Portfolios and Specifications

13.3.3 Advanced Composite Materials LLC Advanced Ceramics and Nanoceramic

Powders Sales, Revenue, Price and Gross Margin (2019-2024)

- 13.3.4 Advanced Composite Materials LLC Main Business Overview
- 13.3.5 Advanced Composite Materials LLC Latest Developments
- 13.4 Almatis GmbH
 - 13.4.1 Almatis GmbH Company Information
- 13.4.2 Almatis GmbH Advanced Ceramics and Nanoceramic Powders Product
- Portfolios and Specifications
 - 13.4.3 Almatis GmbH Advanced Ceramics and Nanoceramic Powders Sales,

Revenue, Price and Gross Margin (2019-2024)

- 13.4.4 Almatis GmbH Main Business Overview
- 13.4.5 Almatis GmbH Latest Developments
- 13.5 Altair Nanotechnologies Inc.
 - 13.5.1 Altair Nanotechnologies Inc. Company Information



- 13.5.2 Altair Nanotechnologies Inc. Advanced Ceramics and Nanoceramic Powders Product Portfolios and Specifications
- 13.5.3 Altair Nanotechnologies Inc. Advanced Ceramics and Nanoceramic Powders Sales, Revenue, Price and Gross Margin (2019-2024)
 - 13.5.4 Altair Nanotechnologies Inc. Main Business Overview
 - 13.5.5 Altair Nanotechnologies Inc. Latest Developments
- 13.6 Alteo NA LLC
 - 13.6.1 Alteo NA LLC Company Information
- 13.6.2 Alteo NA LLC Advanced Ceramics and Nanoceramic Powders Product Portfolios and Specifications
- 13.6.3 Alteo NA LLC Advanced Ceramics and Nanoceramic Powders Sales, Revenue, Price and Gross Margin (2019-2024)
- 13.6.4 Alteo NA LLC Main Business Overview
- 13.6.5 Alteo NA LLC Latest Developments
- 13.7 Aluchem Inc.
 - 13.7.1 Aluchem Inc. Company Information
- 13.7.2 Aluchem Inc. Advanced Ceramics and Nanoceramic Powders Product
- Portfolios and Specifications
- 13.7.3 Aluchem Inc. Advanced Ceramics and Nanoceramic Powders Sales, Revenue, Price and Gross Margin (2019-2024)
 - 13.7.4 Aluchem Inc. Main Business Overview
 - 13.7.5 Aluchem Inc. Latest Developments
- 13.8 Aluminum Company of America (Alcoa)
- 13.8.1 Aluminum Company of America (Alcoa) Company Information
- 13.8.2 Aluminum Company of America (Alcoa) Advanced Ceramics and Nanoceramic Powders Product Portfolios and Specifications
- 13.8.3 Aluminum Company of America (Alcoa) Advanced Ceramics and Nanoceramic Powders Sales, Revenue, Price and Gross Margin (2019-2024)
 - 13.8.4 Aluminum Company of America (Alcoa) Main Business Overview
- 13.8.5 Aluminum Company of America (Alcoa) Latest Developments
- 13.9 AMSC
 - 13.9.1 AMSC Company Information
- 13.9.2 AMSC Advanced Ceramics and Nanoceramic Powders Product Portfolios and Specifications
- 13.9.3 AMSC Advanced Ceramics and Nanoceramic Powders Sales, Revenue, Price and Gross Margin (2019-2024)
 - 13.9.4 AMSC Main Business Overview
 - 13.9.5 AMSC Latest Developments
- 13.10 Aremco Products



- 13.10.1 Aremco Products Company Information
- 13.10.2 Aremco Products Advanced Ceramics and Nanoceramic Powders Product Portfolios and Specifications
- 13.10.3 Aremco Products Advanced Ceramics and Nanoceramic Powders Sales,

Revenue, Price and Gross Margin (2019-2024)

- 13.10.4 Aremco Products Main Business Overview
- 13.10.5 Aremco Products Latest Developments
- 13.11 Argonide Corp.
 - 13.11.1 Argonide Corp. Company Information
- 13.11.2 Argonide Corp. Advanced Ceramics and Nanoceramic Powders Product Portfolios and Specifications
- 13.11.3 Argonide Corp. Advanced Ceramics and Nanoceramic Powders Sales,

Revenue, Price and Gross Margin (2019-2024)

- 13.11.4 Argonide Corp. Main Business Overview
- 13.11.5 Argonide Corp. Latest Developments
- 13.12 Ferrotec Corp.
 - 13.12.1 Ferrotec Corp. Company Information
- 13.12.2 Ferrotec Corp. Advanced Ceramics and Nanoceramic Powders Product Portfolios and Specifications
- 13.12.3 Ferrotec Corp. Advanced Ceramics and Nanoceramic Powders Sales,

Revenue, Price and Gross Margin (2019-2024)

- 13.12.4 Ferrotec Corp. Main Business Overview
- 13.12.5 Ferrotec Corp. Latest Developments
- 13.13 Fujifilm Planar Solutions LLC
 - 13.13.1 Fujifilm Planar Solutions LLC Company Information
- 13.13.2 Fujifilm Planar Solutions LLC Advanced Ceramics and Nanoceramic Powders Product Portfolios and Specifications
- 13.13.3 Fujifilm Planar Solutions LLC Advanced Ceramics and Nanoceramic Powders Sales, Revenue, Price and Gross Margin (2019-2024)
 - 13.13.4 Fujifilm Planar Solutions LLC Main Business Overview
 - 13.13.5 Fujifilm Planar Solutions LLC Latest Developments
- 13.14 Fujimi Corp.
 - 13.14.1 Fujimi Corp. Company Information
- 13.14.2 Fujimi Corp. Advanced Ceramics and Nanoceramic Powders Product

Portfolios and Specifications

- 13.14.3 Fujimi Corp. Advanced Ceramics and Nanoceramic Powders Sales, Revenue,
- Price and Gross Margin (2019-2024)
 - 13.14.4 Fujimi Corp. Main Business Overview
 - 13.14.5 Fujimi Corp. Latest Developments



- 13.15 Gelest Inc.
 - 13.15.1 Gelest Inc. Company Information
- 13.15.2 Gelest Inc. Advanced Ceramics and Nanoceramic Powders Product Portfolios and Specifications
- 13.15.3 Gelest Inc. Advanced Ceramics and Nanoceramic Powders Sales, Revenue, Price and Gross Margin (2019-2024)
 - 13.15.4 Gelest Inc. Main Business Overview
 - 13.15.5 Gelest Inc. Latest Developments
- 13.16 GFS Chemicals Inc.
- 13.16.1 GFS Chemicals Inc. Company Information
- 13.16.2 GFS Chemicals Inc. Advanced Ceramics and Nanoceramic Powders Product Portfolios and Specifications
- 13.16.3 GFS Chemicals Inc. Advanced Ceramics and Nanoceramic Powders Sales, Revenue, Price and Gross Margin (2019-2024)
 - 13.16.4 GFS Chemicals Inc. Main Business Overview
- 13.16.5 GFS Chemicals Inc. Latest Developments
- 13.17 H.C. Stark GmbH
 - 13.17.1 H.C. Stark GmbH Company Information
- 13.17.2 H.C. Stark GmbH Advanced Ceramics and Nanoceramic Powders Product Portfolios and Specifications
- 13.17.3 H.C. Stark GmbH Advanced Ceramics and Nanoceramic Powders Sales,
- Revenue, Price and Gross Margin (2019-2024)
 - 13.17.5 H.C. Stark GmbH Latest Developments

13.17.4 H.C. Stark GmbH Main Business Overview

- 13.18 Hadron Technologies Inc.
 - 13.18.1 Hadron Technologies Inc. Company Information
- 13.18.2 Hadron Technologies Inc. Advanced Ceramics and Nanoceramic Powders Product Portfolios and Specifications
- 13.18.3 Hadron Technologies Inc. Advanced Ceramics and Nanoceramic Powders Sales, Revenue, Price and Gross Margin (2019-2024)
 - 13.18.4 Hadron Technologies Inc. Main Business Overview
 - 13.18.5 Hadron Technologies Inc. Latest Developments
- 13.19 Hoosier Magnetics Inc.
 - 13.19.1 Hoosier Magnetics Inc. Company Information
- 13.19.2 Hoosier Magnetics Inc. Advanced Ceramics and Nanoceramic Powders
- Product Portfolios and Specifications
- 13.19.3 Hoosier Magnetics Inc. Advanced Ceramics and Nanoceramic Powders Sales, Revenue, Price and Gross Margin (2019-2024)
 - 13.19.4 Hoosier Magnetics Inc. Main Business Overview



- 13.19.5 Hoosier Magnetics Inc. Latest Developments
- 13.20 Inframat Corp.
- 13.20.1 Inframat Corp. Company Information
- 13.20.2 Inframat Corp. Advanced Ceramics and Nanoceramic Powders Product Portfolios and Specifications
- 13.20.3 Inframat Corp. Advanced Ceramics and Nanoceramic Powders Sales, Revenue, Price and Gross Margin (2019-2024)
 - 13.20.4 Inframat Corp. Main Business Overview
 - 13.20.5 Inframat Corp. Latest Developments
- 13.21 Innova Superconductor Technology Co., Ltd.
- 13.21.1 Innova Superconductor Technology Co., Ltd. Company Information
- 13.21.2 Innova Superconductor Technology Co., Ltd. Advanced Ceramics and Nanoceramic Powders Product Portfolios and Specifications
- 13.21.3 Innova Superconductor Technology Co., Ltd. Advanced Ceramics and Nanoceramic Powders Sales, Revenue, Price and Gross Margin (2019-2024)
 - 13.21.4 Innova Superconductor Technology Co., Ltd. Main Business Overview
- 13.21.5 Innova Superconductor Technology Co., Ltd. Latest Developments 13.22 Zircoa Inc.
 - 13.22.1 Zircoa Inc. Company Information
- 13.22.2 Zircoa Inc. Advanced Ceramics and Nanoceramic Powders Product Portfolios and Specifications
- 13.22.3 Zircoa Inc. Advanced Ceramics and Nanoceramic Powders Sales, Revenue, Price and Gross Margin (2019-2024)
 - 13.22.4 Zircoa Inc. Main Business Overview
 - 13.22.5 Zircoa Inc. Latest Developments
- 13.23 ZYP Coatings Inc.
 - 13.23.1 ZYP Coatings Inc. Company Information
- 13.23.2 ZYP Coatings Inc. Advanced Ceramics and Nanoceramic Powders Product Portfolios and Specifications
- 13.23.3 ZYP Coatings Inc. Advanced Ceramics and Nanoceramic Powders Sales, Revenue, Price and Gross Margin (2019-2024)
 - 13.23.4 ZYP Coatings Inc. Main Business Overview
 - 13.23.5 ZYP Coatings Inc. Latest Developments

14 RESEARCH FINDINGS AND CONCLUSION



List Of Tables

LIST OF TABLES

Table 1. Advanced Ceramics and Nanoceramic Powders Annual Sales CAGR by Geographic Region (2019, 2023 & 2030) & (\$ millions)

Table 2. Advanced Ceramics and Nanoceramic Powders Annual Sales CAGR by Country/Region (2019, 2023 & 2030) & (\$ millions)

Table 3. Major Players of Alumina

Table 4. Major Players of Beryllia

Table 5. Major Players of Zirconia

Table 6. Major Players of Titania and titanates

Table 7. Major Players of Ferrites

Table 8. Major Players of Silica

Table 9. Major Players of Mixed Oxides

Table 10. Global Advanced Ceramics and Nanoceramic Powders Sales by Type (2019-2024) & (K MT)

Table 11. Global Advanced Ceramics and Nanoceramic Powders Sales Market Share by Type (2019-2024)

Table 12. Global Advanced Ceramics and Nanoceramic Powders Revenue by Type (2019-2024) & (\$ million)

Table 13. Global Advanced Ceramics and Nanoceramic Powders Revenue Market Share by Type (2019-2024)

Table 14. Global Advanced Ceramics and Nanoceramic Powders Sale Price by Type (2019-2024) & (USD/MT)

Table 15. Global Advanced Ceramics and Nanoceramic Powders Sales by Application (2019-2024) & (K MT)

Table 16. Global Advanced Ceramics and Nanoceramic Powders Sales Market Share by Application (2019-2024)

Table 17. Global Advanced Ceramics and Nanoceramic Powders Revenue by Application (2019-2024)

Table 18. Global Advanced Ceramics and Nanoceramic Powders Revenue Market Share by Application (2019-2024)

Table 19. Global Advanced Ceramics and Nanoceramic Powders Sale Price by Application (2019-2024) & (USD/MT)

Table 20. Global Advanced Ceramics and Nanoceramic Powders Sales by Company (2019-2024) & (K MT)

Table 21. Global Advanced Ceramics and Nanoceramic Powders Sales Market Share by Company (2019-2024)



- Table 22. Global Advanced Ceramics and Nanoceramic Powders Revenue by Company (2019-2024) (\$ Millions)
- Table 23. Global Advanced Ceramics and Nanoceramic Powders Revenue Market Share by Company (2019-2024)
- Table 24. Global Advanced Ceramics and Nanoceramic Powders Sale Price by Company (2019-2024) & (USD/MT)
- Table 25. Key Manufacturers Advanced Ceramics and Nanoceramic Powders Producing Area Distribution and Sales Area
- Table 26. Players Advanced Ceramics and Nanoceramic Powders Products Offered
- Table 27. Advanced Ceramics and Nanoceramic Powders Concentration Ratio (CR3, CR5 and CR10) & (2019-2024)
- Table 28. New Products and Potential Entrants
- Table 29. Mergers & Acquisitions, Expansion
- Table 30. Global Advanced Ceramics and Nanoceramic Powders Sales by Geographic Region (2019-2024) & (K MT)
- Table 31. Global Advanced Ceramics and Nanoceramic Powders Sales Market Share Geographic Region (2019-2024)
- Table 32. Global Advanced Ceramics and Nanoceramic Powders Revenue by Geographic Region (2019-2024) & (\$ millions)
- Table 33. Global Advanced Ceramics and Nanoceramic Powders Revenue Market Share by Geographic Region (2019-2024)
- Table 34. Global Advanced Ceramics and Nanoceramic Powders Sales by Country/Region (2019-2024) & (K MT)
- Table 35. Global Advanced Ceramics and Nanoceramic Powders Sales Market Share by Country/Region (2019-2024)
- Table 36. Global Advanced Ceramics and Nanoceramic Powders Revenue by Country/Region (2019-2024) & (\$ millions)
- Table 37. Global Advanced Ceramics and Nanoceramic Powders Revenue Market Share by Country/Region (2019-2024)
- Table 38. Americas Advanced Ceramics and Nanoceramic Powders Sales by Country (2019-2024) & (K MT)
- Table 39. Americas Advanced Ceramics and Nanoceramic Powders Sales Market Share by Country (2019-2024)
- Table 40. Americas Advanced Ceramics and Nanoceramic Powders Revenue by Country (2019-2024) & (\$ Millions)
- Table 41. Americas Advanced Ceramics and Nanoceramic Powders Revenue Market Share by Country (2019-2024)
- Table 42. Americas Advanced Ceramics and Nanoceramic Powders Sales by Type (2019-2024) & (K MT)



Table 43. Americas Advanced Ceramics and Nanoceramic Powders Sales by Application (2019-2024) & (K MT)

Table 44. APAC Advanced Ceramics and Nanoceramic Powders Sales by Region (2019-2024) & (K MT)

Table 45. APAC Advanced Ceramics and Nanoceramic Powders Sales Market Share by Region (2019-2024)

Table 46. APAC Advanced Ceramics and Nanoceramic Powders Revenue by Region (2019-2024) & (\$ Millions)

Table 47. APAC Advanced Ceramics and Nanoceramic Powders Revenue Market Share by Region (2019-2024)

Table 48. APAC Advanced Ceramics and Nanoceramic Powders Sales by Type (2019-2024) & (K MT)

Table 49. APAC Advanced Ceramics and Nanoceramic Powders Sales by Application (2019-2024) & (K MT)

Table 50. Europe Advanced Ceramics and Nanoceramic Powders Sales by Country (2019-2024) & (K MT)

Table 51. Europe Advanced Ceramics and Nanoceramic Powders Sales Market Share by Country (2019-2024)

Table 52. Europe Advanced Ceramics and Nanoceramic Powders Revenue by Country (2019-2024) & (\$ Millions)

Table 53. Europe Advanced Ceramics and Nanoceramic Powders Revenue Market Share by Country (2019-2024)

Table 54. Europe Advanced Ceramics and Nanoceramic Powders Sales by Type (2019-2024) & (K MT)

Table 55. Europe Advanced Ceramics and Nanoceramic Powders Sales by Application (2019-2024) & (K MT)

Table 56. Middle East & Africa Advanced Ceramics and Nanoceramic Powders Sales by Country (2019-2024) & (K MT)

Table 57. Middle East & Africa Advanced Ceramics and Nanoceramic Powders Sales Market Share by Country (2019-2024)

Table 58. Middle East & Africa Advanced Ceramics and Nanoceramic Powders Revenue by Country (2019-2024) & (\$ Millions)

Table 59. Middle East & Africa Advanced Ceramics and Nanoceramic Powders Revenue Market Share by Country (2019-2024)

Table 60. Middle East & Africa Advanced Ceramics and Nanoceramic Powders Sales by Type (2019-2024) & (K MT)

Table 61. Middle East & Africa Advanced Ceramics and Nanoceramic Powders Sales by Application (2019-2024) & (K MT)

Table 62. Key Market Drivers & Growth Opportunities of Advanced Ceramics and



Nanoceramic Powders

Table 63. Key Market Challenges & Risks of Advanced Ceramics and Nanoceramic Powders

Table 64. Key Industry Trends of Advanced Ceramics and Nanoceramic Powders

Table 65. Advanced Ceramics and Nanoceramic Powders Raw Material

Table 66. Key Suppliers of Raw Materials

Table 67. Advanced Ceramics and Nanoceramic Powders Distributors List

Table 68. Advanced Ceramics and Nanoceramic Powders Customer List

Table 69. Global Advanced Ceramics and Nanoceramic Powders Sales Forecast by Region (2025-2030) & (K MT)

Table 70. Global Advanced Ceramics and Nanoceramic Powders Revenue Forecast by Region (2025-2030) & (\$ millions)

Table 71. Americas Advanced Ceramics and Nanoceramic Powders Sales Forecast by Country (2025-2030) & (K MT)

Table 72. Americas Advanced Ceramics and Nanoceramic Powders Revenue Forecast by Country (2025-2030) & (\$ millions)

Table 73. APAC Advanced Ceramics and Nanoceramic Powders Sales Forecast by Region (2025-2030) & (K MT)

Table 74. APAC Advanced Ceramics and Nanoceramic Powders Revenue Forecast by Region (2025-2030) & (\$ millions)

Table 75. Europe Advanced Ceramics and Nanoceramic Powders Sales Forecast by Country (2025-2030) & (K MT)

Table 76. Europe Advanced Ceramics and Nanoceramic Powders Revenue Forecast by Country (2025-2030) & (\$ millions)

Table 77. Middle East & Africa Advanced Ceramics and Nanoceramic Powders Sales Forecast by Country (2025-2030) & (K MT)

Table 78. Middle East & Africa Advanced Ceramics and Nanoceramic Powders Revenue Forecast by Country (2025-2030) & (\$ millions)

Table 79. Global Advanced Ceramics and Nanoceramic Powders Sales Forecast by Type (2025-2030) & (K MT)

Table 80. Global Advanced Ceramics and Nanoceramic Powders Revenue Forecast by Type (2025-2030) & (\$ Millions)

Table 81. Global Advanced Ceramics and Nanoceramic Powders Sales Forecast by Application (2025-2030) & (K MT)

Table 82. Global Advanced Ceramics and Nanoceramic Powders Revenue Forecast by Application (2025-2030) & (\$ Millions)

Table 83. ABCR GmbH & Co. KG Basic Information, Advanced Ceramics and Nanoceramic Powders Manufacturing Base, Sales Area and Its Competitors Table 84. ABCR GmbH & Co. KG Advanced Ceramics and Nanoceramic Powders



Product Portfolios and Specifications

Table 85. ABCR GmbH & Co. KG Advanced Ceramics and Nanoceramic Powders

Sales (K MT), Revenue (\$ Million), Price (USD/MT) and Gross Margin (2019-2024)

Table 86. ABCR GmbH & Co. KG Main Business

Table 87. ABCR GmbH & Co. KG Latest Developments

Table 88. Acumentrics Corp. Basic Information, Advanced Ceramics and Nanoceramic

Powders Manufacturing Base, Sales Area and Its Competitors

Table 89. Acumentrics Corp. Advanced Ceramics and Nanoceramic Powders Product

Portfolios and Specifications

Table 90. Acumentrics Corp. Advanced Ceramics and Nanoceramic Powders Sales (K

MT), Revenue (\$ Million), Price (USD/MT) and Gross Margin (2019-2024)

Table 91. Acumentrics Corp. Main Business

Table 92. Acumentrics Corp. Latest Developments

Table 93. Advanced Composite Materials LLC Basic Information, Advanced Ceramics

and Nanoceramic Powders Manufacturing Base, Sales Area and Its Competitors

Table 94. Advanced Composite Materials LLC Advanced Ceramics and Nanoceramic

Powders Product Portfolios and Specifications

Table 95. Advanced Composite Materials LLC Advanced Ceramics and Nanoceramic

Powders Sales (K MT), Revenue (\$ Million), Price (USD/MT) and Gross Margin (2019-2024)

Table 96. Advanced Composite Materials LLC Main Business

Table 97. Advanced Composite Materials LLC Latest Developments

Table 98. Almatis GmbH Basic Information, Advanced Ceramics and Nanoceramic

Powders Manufacturing Base, Sales Area and Its Competitors

Table 99. Almatis GmbH Advanced Ceramics and Nanoceramic Powders Product

Portfolios and Specifications

Table 100. Almatis GmbH Advanced Ceramics and Nanoceramic Powders Sales (K

MT), Revenue (\$ Million), Price (USD/MT) and Gross Margin (2019-2024)

Table 101. Almatis GmbH Main Business

Table 102. Almatis GmbH Latest Developments

Table 103. Altair Nanotechnologies Inc. Basic Information, Advanced Ceramics and

Nanoceramic Powders Manufacturing Base, Sales Area and Its Competitors

Table 104. Altair Nanotechnologies Inc. Advanced Ceramics and Nanoceramic Powders

Product Portfolios and Specifications

Table 105. Altair Nanotechnologies Inc. Advanced Ceramics and Nanoceramic Powders

Sales (K MT), Revenue (\$ Million), Price (USD/MT) and Gross Margin (2019-2024)

Table 106. Altair Nanotechnologies Inc. Main Business

Table 107. Altair Nanotechnologies Inc. Latest Developments

Table 108. Alteo NA LLC Basic Information, Advanced Ceramics and Nanoceramic



Powders Manufacturing Base, Sales Area and Its Competitors

Table 109. Alteo NA LLC Advanced Ceramics and Nanoceramic Powders Product Portfolios and Specifications

Table 110. Alteo NA LLC Advanced Ceramics and Nanoceramic Powders Sales (K MT), Revenue (\$ Million), Price (USD/MT) and Gross Margin (2019-2024)

Table 111. Alteo NA LLC Main Business

Table 112. Alteo NA LLC Latest Developments

Table 113. Aluchem Inc. Basic Information, Advanced Ceramics and Nanoceramic

Powders Manufacturing Base, Sales Area and Its Competitors

Table 114. Aluchem Inc. Advanced Ceramics and Nanoceramic Powders Product Portfolios and Specifications

Table 115. Aluchem Inc. Advanced Ceramics and Nanoceramic Powders Sales (K MT),

Revenue (\$ Million), Price (USD/MT) and Gross Margin (2019-2024)

Table 116. Aluchem Inc. Main Business

Table 117. Aluchem Inc. Latest Developments

Table 118. Aluminum Company of America (Alcoa) Basic Information, Advanced

Ceramics and Nanoceramic Powders Manufacturing Base, Sales Area and Its Competitors

Table 119. Aluminum Company of America (Alcoa) Advanced Ceramics and Nanoceramic Powders Product Portfolios and Specifications

Table 120. Aluminum Company of America (Alcoa) Advanced Ceramics and Nanoceramic Powders Sales (K MT), Revenue (\$ Million), Price (USD/MT) and Gross Margin (2019-2024)

Table 121. Aluminum Company of America (Alcoa) Main Business

Table 122. Aluminum Company of America (Alcoa) Latest Developments

Table 123. AMSC Basic Information, Advanced Ceramics and Nanoceramic Powders Manufacturing Base, Sales Area and Its Competitors

Table 124. AMSC Advanced Ceramics and Nanoceramic Powders Product Portfolios and Specifications

Table 125. AMSC Advanced Ceramics and Nanoceramic Powders Sales (K MT),

Revenue (\$ Million), Price (USD/MT) and Gross Margin (2019-2024)

Table 126. AMSC Main Business

Table 127. AMSC Latest Developments

Table 128. Aremco Products Basic Information, Advanced Ceramics and Nanoceramic Powders Manufacturing Base, Sales Area and Its Competitors

Table 129. Aremco Products Advanced Ceramics and Nanoceramic Powders Product Portfolios and Specifications

Table 130. Aremco Products Advanced Ceramics and Nanoceramic Powders Sales (K MT), Revenue (\$ Million), Price (USD/MT) and Gross Margin (2019-2024)



- Table 131. Aremco Products Main Business
- Table 132. Aremco Products Latest Developments
- Table 133. Argonide Corp. Basic Information, Advanced Ceramics and Nanoceramic

Powders Manufacturing Base, Sales Area and Its Competitors

Table 134. Argonide Corp. Advanced Ceramics and Nanoceramic Powders Product Portfolios and Specifications

Table 135. Argonide Corp. Advanced Ceramics and Nanoceramic Powders Sales (K MT), Revenue (\$ Million), Price (USD/MT) and Gross Margin (2019-2024)

Table 136. Argonide Corp. Main Business

Table 137. Argonide Corp. Latest Developments

Table 138. Ferrotec Corp. Basic Information, Advanced Ceramics and Nanoceramic Powders Manufacturing Base, Sales Area and Its Competitors

Table 139. Ferrotec Corp. Advanced Ceramics and Nanoceramic Powders Product Portfolios and Specifications

Table 140. Ferrotec Corp. Advanced Ceramics and Nanoceramic Powders Sales (K MT), Revenue (\$ Million), Price (USD/MT) and Gross Margin (2019-2024)

Table 141. Ferrotec Corp. Main Business

Table 142. Ferrotec Corp. Latest Developments

Table 143. Fujifilm Planar Solutions LLC Basic Information, Advanced Ceramics and Nanoceramic Powders Manufacturing Base, Sales Area and Its Competitors

Table 144. Fujifilm Planar Solutions LLC Advanced Ceramics and Nanoceramic Powders Product Portfolios and Specifications

Table 145. Fujifilm Planar Solutions LLC Advanced Ceramics and Nanoceramic Powders Sales (K MT), Revenue (\$ Million), Price (USD/MT) and Gross Margin (2019-2024)

Table 146. Fujifilm Planar Solutions LLC Main Business

Table 147. Fujifilm Planar Solutions LLC Latest Developments

Table 148. Fujimi Corp. Basic Information, Advanced Ceramics and Nanoceramic

Powders Manufacturing Base, Sales Area and Its Competitors

Table 149. Fujimi Corp. Advanced Ceramics and Nanoceramic Powders Product Portfolios and Specifications

Table 150. Fujimi Corp. Advanced Ceramics and Nanoceramic Powders Sales (K MT), Revenue (\$ Million), Price (USD/MT) and Gross Margin (2019-2024)

Table 151. Fujimi Corp. Main Business

Table 152. Fujimi Corp. Latest Developments

Table 153. Gelest Inc. Basic Information, Advanced Ceramics and Nanoceramic

Powders Manufacturing Base, Sales Area and Its Competitors

Table 154. Gelest Inc. Advanced Ceramics and Nanoceramic Powders Product Portfolios and Specifications



Table 155. Gelest Inc. Advanced Ceramics and Nanoceramic Powders Sales (K MT),

Revenue (\$ Million), Price (USD/MT) and Gross Margin (2019-2024)

Table 156. Gelest Inc. Main Business

Table 157. Gelest Inc. Latest Developments

Table 158. GFS Chemicals Inc. Basic Information, Advanced Ceramics and

Nanoceramic Powders Manufacturing Base, Sales Area and Its Competitors

Table 159. GFS Chemicals Inc. Advanced Ceramics and Nanoceramic Powders

Product Portfolios and Specifications

Table 160. GFS Chemicals Inc. Advanced Ceramics and Nanoceramic Powders Sales

(K MT), Revenue (\$ Million), Price (USD/MT) and Gross Margin (2019-2024)

Table 161. GFS Chemicals Inc. Main Business

Table 162. GFS Chemicals Inc. Latest Developments

Table 163. H.C. Stark GmbH Basic Information, Advanced Ceramics and Nanoceramic

Powders Manufacturing Base, Sales Area and Its Competitors

Table 164. H.C. Stark GmbH Advanced Ceramics and Nanoceramic Powders Product

Portfolios and Specifications

Table 165. H.C. Stark GmbH Advanced Ceramics and Nanoceramic Powders Sales (K

MT), Revenue (\$ Million), Price (USD/MT) and Gross Margin (2019-2024)

Table 166. H.C. Stark GmbH Main Business

Table 167. H.C. Stark GmbH Latest Developments

Table 168. Hadron Technologies Inc. Basic Information, Advanced Ceramics and

Nanoceramic Powders Manufacturing Base, Sales Area and Its Competitors

Table 169. Hadron Technologies Inc. Advanced Ceramics and Nanoceramic Powders

Product Portfolios and Specifications

Table 170. Hadron Technologies Inc. Advanced Ceramics and Nanoceramic Powders

Sales (K MT), Revenue (\$ Million), Price (USD/MT) and Gross Margin (2019-2024)

Table 171. Hadron Technologies Inc. Main Business

Table 172. Hadron Technologies Inc. Latest Developments

Table 173. Hoosier Magnetics Inc. Basic Information, Advanced Ceramics and

Nanoceramic Powders Manufacturing Base, Sales Area and Its Competitors

Table 174. Hoosier Magnetics Inc. Advanced Ceramics and Nanoceramic Powders

Product Portfolios and Specifications

Table 175. Hoosier Magnetics Inc. Advanced Ceramics and Nanoceramic Powders

Sales (K MT), Revenue (\$ Million), Price (USD/MT) and Gross Margin (2019-2024)

Table 176. Hoosier Magnetics Inc. Main Business

Table 177. Hoosier Magnetics Inc. Latest Developments

Table 178. Inframat Corp. Basic Information, Advanced Ceramics and Nanoceramic

Powders Manufacturing Base, Sales Area and Its Competitors

Table 179. Inframat Corp. Advanced Ceramics and Nanoceramic Powders Product



Portfolios and Specifications

Table 180. Inframat Corp. Advanced Ceramics and Nanoceramic Powders Sales (K

MT), Revenue (\$ Million), Price (USD/MT) and Gross Margin (2019-2024)

Table 181. Inframat Corp. Main Business

Table 182. Inframat Corp. Latest Developments

Table 183. Innova Superconductor Technology Co., Ltd. Basic Information, Advanced Ceramics and Nanoceramic Powders Manufacturing Base, Sales Area and Its Competitors

Table 184. Innova Superconductor Technology Co., Ltd. Advanced Ceramics and Nanoceramic Powders Product Portfolios and Specifications

Table 185. Innova Superconductor Technology Co., Ltd. Advanced Ceramics and Nanoceramic Powders Sales (K MT), Revenue (\$ Million), Price (USD/MT) and Gross Margin (2019-2024)

Table 186. Innova Superconductor Technology Co., Ltd. Main Business

Table 187. Innova Superconductor Technology Co., Ltd. Latest Developments

Table 188. Zircoa Inc. Basic Information, Advanced Ceramics and Nanoceramic

Powders Manufacturing Base, Sales Area and Its Competitors

Table 189. Zircoa Inc. Advanced Ceramics and Nanoceramic Powders Product Portfolios and Specifications

Table 190. Zircoa Inc. Advanced Ceramics and Nanoceramic Powders Sales (K MT),

Revenue (\$ Million), Price (USD/MT) and Gross Margin (2019-2024)

Table 191. Zircoa Inc. Main Business

Table 192. Zircoa Inc. Latest Developments

Table 193. ZYP Coatings Inc. Basic Information, Advanced Ceramics and Nanoceramic Powders Manufacturing Base, Sales Area and Its Competitors

Table 194. ZYP Coatings Inc. Advanced Ceramics and Nanoceramic Powders Product Portfolios and Specifications

Table 195. ZYP Coatings Inc. Advanced Ceramics and Nanoceramic Powders Sales (K MT), Revenue (\$ Million), Price (USD/MT) and Gross Margin (2019-2024)

Table 196. ZYP Coatings Inc. Main Business

Table 197. ZYP Coatings Inc. Latest Developments



List Of Figures

LIST OF FIGURES

- Figure 1. Picture of Advanced Ceramics and Nanoceramic Powders
- Figure 2. Advanced Ceramics and Nanoceramic Powders Report Years Considered
- Figure 3. Research Objectives
- Figure 4. Research Methodology
- Figure 5. Research Process and Data Source
- Figure 6. Global Advanced Ceramics and Nanoceramic Powders Sales Growth Rate 2019-2030 (K MT)
- Figure 7. Global Advanced Ceramics and Nanoceramic Powders Revenue Growth Rate 2019-2030 (\$ Millions)
- Figure 8. Advanced Ceramics and Nanoceramic Powders Sales by Region (2019, 2023 & 2030) & (\$ Millions)
- Figure 9. Product Picture of Alumina
- Figure 10. Product Picture of Beryllia
- Figure 11. Product Picture of Zirconia
- Figure 12. Product Picture of Titania and titanates
- Figure 13. Product Picture of Ferrites
- Figure 14. Product Picture of Silica
- Figure 15. Product Picture of Mixed Oxides
- Figure 16. Global Advanced Ceramics and Nanoceramic Powders Sales Market Share by Type in 2023
- Figure 17. Global Advanced Ceramics and Nanoceramic Powders Revenue Market Share by Type (2019-2024)
- Figure 18. Advanced Ceramics and Nanoceramic Powders Consumed in Electricle
- Figure 19. Global Advanced Ceramics and Nanoceramic Powders Market: Electricle (2019-2024) & (K MT)
- Figure 20. Advanced Ceramics and Nanoceramic Powders Consumed in Manufacture
- Figure 21. Global Advanced Ceramics and Nanoceramic Powders Market: Manufacture (2019-2024) & (K MT)
- Figure 22. Advanced Ceramics and Nanoceramic Powders Consumed in Automotive
- Figure 23. Global Advanced Ceramics and Nanoceramic Powders Market: Automotive (2019-2024) & (K MT)
- Figure 24. Advanced Ceramics and Nanoceramic Powders Consumed in Chemical
- Figure 25. Global Advanced Ceramics and Nanoceramic Powders Market: Chemical (2019-2024) & (K MT)
- Figure 26. Advanced Ceramics and Nanoceramic Powders Consumed in Others



Figure 27. Global Advanced Ceramics and Nanoceramic Powders Market: Others (2019-2024) & (K MT)

Figure 28. Global Advanced Ceramics and Nanoceramic Powders Sales Market Share by Application (2023)

Figure 29. Global Advanced Ceramics and Nanoceramic Powders Revenue Market Share by Application in 2023

Figure 30. Advanced Ceramics and Nanoceramic Powders Sales Market by Company in 2023 (K MT)

Figure 31. Global Advanced Ceramics and Nanoceramic Powders Sales Market Share by Company in 2023

Figure 32. Advanced Ceramics and Nanoceramic Powders Revenue Market by Company in 2023 (\$ Million)

Figure 33. Global Advanced Ceramics and Nanoceramic Powders Revenue Market Share by Company in 2023

Figure 34. Global Advanced Ceramics and Nanoceramic Powders Sales Market Share by Geographic Region (2019-2024)

Figure 35. Global Advanced Ceramics and Nanoceramic Powders Revenue Market Share by Geographic Region in 2023

Figure 36. Americas Advanced Ceramics and Nanoceramic Powders Sales 2019-2024 (K MT)

Figure 37. Americas Advanced Ceramics and Nanoceramic Powders Revenue 2019-2024 (\$ Millions)

Figure 38. APAC Advanced Ceramics and Nanoceramic Powders Sales 2019-2024 (K MT)

Figure 39. APAC Advanced Ceramics and Nanoceramic Powders Revenue 2019-2024 (\$ Millions)

Figure 40. Europe Advanced Ceramics and Nanoceramic Powders Sales 2019-2024 (K MT)

Figure 41. Europe Advanced Ceramics and Nanoceramic Powders Revenue 2019-2024 (\$ Millions)

Figure 42. Middle East & Africa Advanced Ceramics and Nanoceramic Powders Sales 2019-2024 (K MT)

Figure 43. Middle East & Africa Advanced Ceramics and Nanoceramic Powders Revenue 2019-2024 (\$ Millions)

Figure 44. Americas Advanced Ceramics and Nanoceramic Powders Sales Market Share by Country in 2023

Figure 45. Americas Advanced Ceramics and Nanoceramic Powders Revenue Market Share by Country in 2023

Figure 46. Americas Advanced Ceramics and Nanoceramic Powders Sales Market



Share by Type (2019-2024)

Figure 47. Americas Advanced Ceramics and Nanoceramic Powders Sales Market Share by Application (2019-2024)

Figure 48. United States Advanced Ceramics and Nanoceramic Powders Revenue Growth 2019-2024 (\$ Millions)

Figure 49. Canada Advanced Ceramics and Nanoceramic Powders Revenue Growth 2019-2024 (\$ Millions)

Figure 50. Mexico Advanced Ceramics and Nanoceramic Powders Revenue Growth 2019-2024 (\$ Millions)

Figure 51. Brazil Advanced Ceramics and Nanoceramic Powders Revenue Growth 2019-2024 (\$ Millions)

Figure 52. APAC Advanced Ceramics and Nanoceramic Powders Sales Market Share by Region in 2023

Figure 53. APAC Advanced Ceramics and Nanoceramic Powders Revenue Market Share by Regions in 2023

Figure 54. APAC Advanced Ceramics and Nanoceramic Powders Sales Market Share by Type (2019-2024)

Figure 55. APAC Advanced Ceramics and Nanoceramic Powders Sales Market Share by Application (2019-2024)

Figure 56. China Advanced Ceramics and Nanoceramic Powders Revenue Growth 2019-2024 (\$ Millions)

Figure 57. Japan Advanced Ceramics and Nanoceramic Powders Revenue Growth 2019-2024 (\$ Millions)

Figure 58. South Korea Advanced Ceramics and Nanoceramic Powders Revenue Growth 2019-2024 (\$ Millions)

Figure 59. Southeast Asia Advanced Ceramics and Nanoceramic Powders Revenue Growth 2019-2024 (\$ Millions)

Figure 60. India Advanced Ceramics and Nanoceramic Powders Revenue Growth 2019-2024 (\$ Millions)

Figure 61. Australia Advanced Ceramics and Nanoceramic Powders Revenue Growth 2019-2024 (\$ Millions)

Figure 62. China Taiwan Advanced Ceramics and Nanoceramic Powders Revenue Growth 2019-2024 (\$ Millions)

Figure 63. Europe Advanced Ceramics and Nanoceramic Powders Sales Market Share by Country in 2023

Figure 64. Europe Advanced Ceramics and Nanoceramic Powders Revenue Market Share by Country in 2023

Figure 65. Europe Advanced Ceramics and Nanoceramic Powders Sales Market Share by Type (2019-2024)



Figure 66. Europe Advanced Ceramics and Nanoceramic Powders Sales Market Share by Application (2019-2024)

Figure 67. Germany Advanced Ceramics and Nanoceramic Powders Revenue Growth 2019-2024 (\$ Millions)

Figure 68. France Advanced Ceramics and Nanoceramic Powders Revenue Growth 2019-2024 (\$ Millions)

Figure 69. UK Advanced Ceramics and Nanoceramic Powders Revenue Growth 2019-2024 (\$ Millions)

Figure 70. Italy Advanced Ceramics and Nanoceramic Powders Revenue Growth 2019-2024 (\$ Millions)

Figure 71. Russia Advanced Ceramics and Nanoceramic Powders Revenue Growth 2019-2024 (\$ Millions)

Figure 72. Middle East & Africa Advanced Ceramics and Nanoceramic Powders Sales Market Share by Country in 2023

Figure 73. Middle East & Africa Advanced Ceramics and Nanoceramic Powders Revenue Market Share by Country in 2023

Figure 74. Middle East & Africa Advanced Ceramics and Nanoceramic Powders Sales Market Share by Type (2019-2024)

Figure 75. Middle East & Africa Advanced Ceramics and Nanoceramic Powders Sales Market Share by Application (2019-2024)

Figure 76. Egypt Advanced Ceramics and Nanoceramic Powders Revenue Growth 2019-2024 (\$ Millions)

Figure 77. South Africa Advanced Ceramics and Nanoceramic Powders Revenue Growth 2019-2024 (\$ Millions)

Figure 78. Israel Advanced Ceramics and Nanoceramic Powders Revenue Growth 2019-2024 (\$ Millions)

Figure 79. Turkey Advanced Ceramics and Nanoceramic Powders Revenue Growth 2019-2024 (\$ Millions)

Figure 80. GCC Country Advanced Ceramics and Nanoceramic Powders Revenue Growth 2019-2024 (\$ Millions)

Figure 81. Manufacturing Cost Structure Analysis of Advanced Ceramics and Nanoceramic Powders in 2023

Figure 82. Manufacturing Process Analysis of Advanced Ceramics and Nanoceramic Powders

Figure 83. Industry Chain Structure of Advanced Ceramics and Nanoceramic Powders

Figure 84. Channels of Distribution

Figure 85. Global Advanced Ceramics and Nanoceramic Powders Sales Market Forecast by Region (2025-2030)

Figure 86. Global Advanced Ceramics and Nanoceramic Powders Revenue Market



Share Forecast by Region (2025-2030)

Figure 87. Global Advanced Ceramics and Nanoceramic Powders Sales Market Share Forecast by Type (2025-2030)

Figure 88. Global Advanced Ceramics and Nanoceramic Powders Revenue Market Share Forecast by Type (2025-2030)

Figure 89. Global Advanced Ceramics and Nanoceramic Powders Sales Market Share Forecast by Application (2025-2030)

Figure 90. Global Advanced Ceramics and Nanoceramic Powders Revenue Market Share Forecast by Application (2025-2030)



I would like to order

Product name: Global Advanced Ceramics and Nanoceramic Powders Market Growth 2024-2030

Product link: https://marketpublishers.com/r/G39C279B8AEEN.html

Price: US\$ 3,660.00 (Single User License / Electronic Delivery)

If you want to order Corporate License or Hard Copy, please, contact our Customer

Service:

info@marketpublishers.com

Payment

To pay by Credit Card (Visa, MasterCard, American Express, PayPal), please, click button on product page https://marketpublishers.com/r/G39C279B8AEEN.html

To pay by Wire Transfer, please, fill in your contact details in the form below:

riist name.		
Last name:		
Email:		
Company:		
Address:		
City:		
Zip code:		
Country:		
Tel:		
Fax:		
Your message:		
	**All fields are required	
	Custumer signature	

Please, note that by ordering from marketpublishers.com you are agreeing to our Terms & Conditions at https://marketpublishers.com/docs/terms.html

To place an order via fax simply print this form, fill in the information below and fax the completed form to +44 20 7900 3970