

# Global Adjustable Power Hospital Bed Market Growth 2024-2030

https://marketpublishers.com/r/GED167EA1C64EN.html

Date: June 2024

Pages: 117

Price: US\$ 3,660.00 (Single User License)

ID: GED167EA1C64EN

# **Abstracts**

The report requires updating with new data and is sent in 48 hours after order is placed.

According to our LPI (LP Information) latest study, the global Adjustable Power Hospital Bed market size was valued at US\$ 645.6 million in 2023. With growing demand in downstream market, the Adjustable Power Hospital Bed is forecast to a readjusted size of US\$ 958.6 million by 2030 with a CAGR of 5.8% during review period.

The research report highlights the growth potential of the global Adjustable Power Hospital Bed market. Adjustable Power Hospital Bed are expected to show stable growth in the future market. However, product differentiation, reducing costs, and supply chain optimization remain crucial for the widespread adoption of Adjustable Power Hospital Bed. Market players need to invest in research and development, forge strategic partnerships, and align their offerings with evolving consumer preferences to capitalize on the immense opportunities presented by the Adjustable Power Hospital Bed market.

The power drives the user's ability to put the bed in different positions, eliminating the physical labor one would need to operate a semi-electric or manual hospital bed. Adjustable positioning allows the user to increase the backrest elevation to up to 90 degrees

The Medical Bed market is primarily driven by the rising demand for healthcare services due to an aging population and an increasing prevalence of chronic diseases. As the elderly population grows, the need for specialized medical beds that provide comfort, safety, and ease of care is on the rise. Hospitals and healthcare facilities are investing in advanced medical beds equipped with features such as adjustable height, remote



controls, pressure redistribution, and integrated monitoring systems to enhance patient care and support healthcare providers. Additionally, the emphasis on patient-centric care and the growing awareness of the importance of infection prevention contribute to the adoption of innovative medical beds with antimicrobial coatings and easy-to-clean designs. However, the market also faces challenges, including the high cost associated with advanced medical beds and the need for proper maintenance and training for healthcare staff to operate these beds effectively. Regulatory compliance, particularly in terms of safety and patient comfort, also presents challenges for manufacturers. To succeed, stakeholders must focus on developing cost-effective yet advanced medical bed solutions, collaborating with healthcare facilities to understand their specific needs, and adhering to industry regulations to ensure patient safety and satisfaction. Addressing challenges while meeting the evolving demands of healthcare facilities and patients will drive the growth of the medical bed market and enhance patient care experiences.

# Key Features:

The report on Adjustable Power Hospital Bed market reflects various aspects and provide valuable insights into the industry.

Market Size and Growth: The research report provide an overview of the current size and growth of the Adjustable Power Hospital Bed market. It may include historical data, market segmentation by Type (e.g., Full Electric Hospital Bed, Semi-electric), and regional breakdowns.

Market Drivers and Challenges: The report can identify and analyse the factors driving the growth of the Adjustable Power Hospital Bed market, such as government regulations, environmental concerns, technological advancements, and changing consumer preferences. It can also highlight the challenges faced by the industry, including infrastructure limitations, range anxiety, and high upfront costs.

Competitive Landscape: The research report provides analysis of the competitive landscape within the Adjustable Power Hospital Bed market. It includes profiles of key players, their market share, strategies, and product offerings. The report can also highlight emerging players and their potential impact on the market.

Technological Developments: The research report can delve into the latest technological developments in the Adjustable Power Hospital Bed industry. This include advancements in Adjustable Power Hospital Bed technology, Adjustable Power Hospital



Bed new entrants, Adjustable Power Hospital Bed new investment, and other innovations that are shaping the future of Adjustable Power Hospital Bed.

Downstream Procumbent Preference: The report can shed light on customer procumbent behaviour and adoption trends in the Adjustable Power Hospital Bed market. It includes factors influencing customer ' purchasing decisions, preferences for Adjustable Power Hospital Bed product.

Government Policies and Incentives: The research report analyse the impact of government policies and incentives on the Adjustable Power Hospital Bed market. This may include an assessment of regulatory frameworks, subsidies, tax incentives, and other measures aimed at promoting Adjustable Power Hospital Bed market. The report also evaluates the effectiveness of these policies in driving market growth.

Environmental Impact and Sustainability: The research report assess the environmental impact and sustainability aspects of the Adjustable Power Hospital Bed market.

Market Forecasts and Future Outlook: Based on the analysis conducted, the research report provide market forecasts and outlook for the Adjustable Power Hospital Bed industry. This includes projections of market size, growth rates, regional trends, and predictions on technological advancements and policy developments.

Recommendations and Opportunities: The report conclude with recommendations for industry stakeholders, policymakers, and investors. It highlights potential opportunities for market players to capitalize on emerging trends, overcome challenges, and contribute to the growth and development of the Adjustable Power Hospital Bed market.

# Market Segmentation:

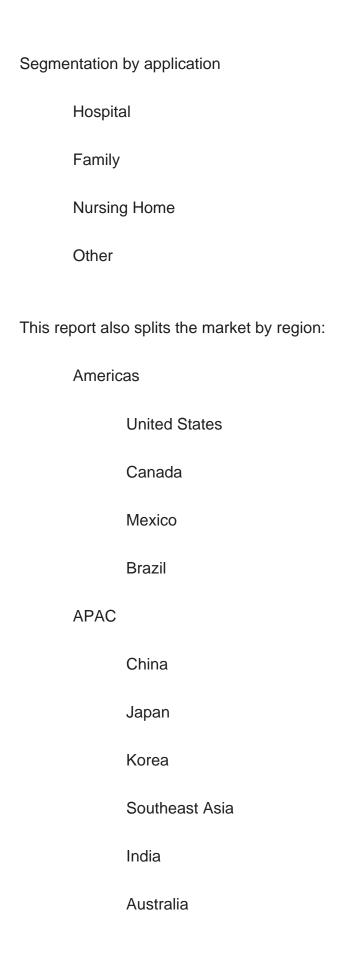
Adjustable Power Hospital Bed market is split by Type and by Application. For the period 2019-2030, the growth among segments provides accurate calculations and forecasts for consumption value by Type, and by Application in terms of volume and value.

Segmentation by type

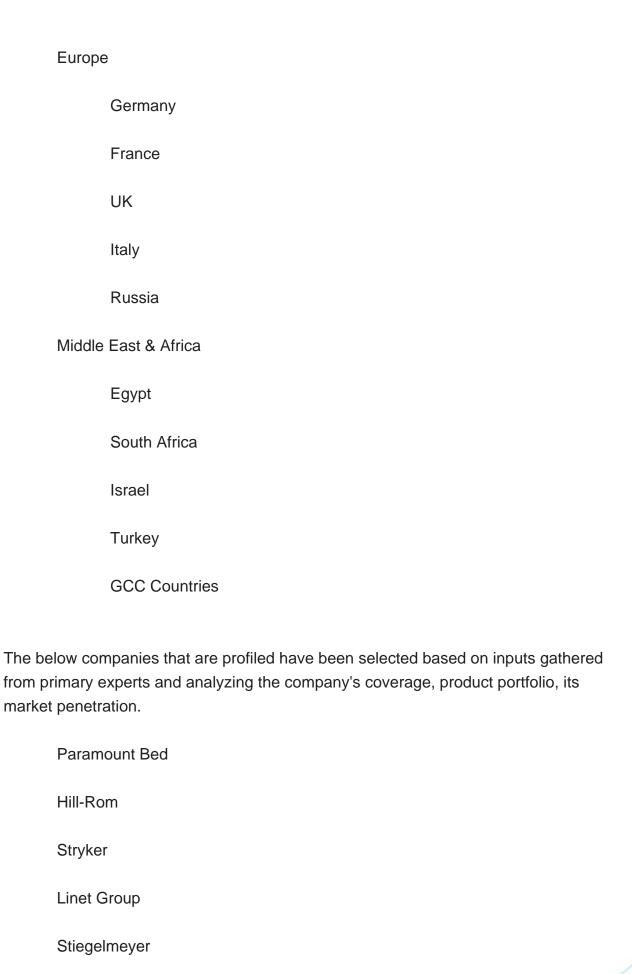
Full Electric Hospital Bed

Semi-electric

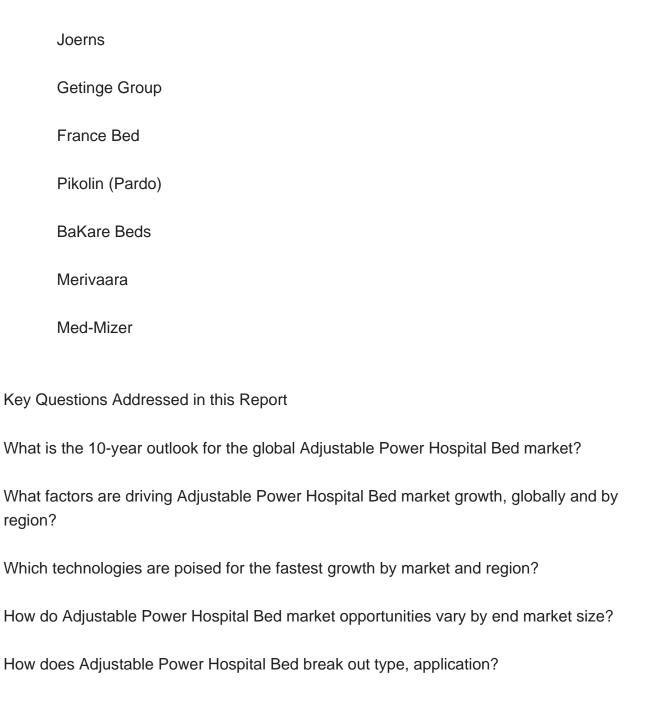














# **Contents**

#### 1 SCOPE OF THE REPORT

- 1.1 Market Introduction
- 1.2 Years Considered
- 1.3 Research Objectives
- 1.4 Market Research Methodology
- 1.5 Research Process and Data Source
- 1.6 Economic Indicators
- 1.7 Currency Considered
- 1.8 Market Estimation Caveats

#### **2 EXECUTIVE SUMMARY**

- 2.1 World Market Overview
  - 2.1.1 Global Adjustable Power Hospital Bed Annual Sales 2019-2030
- 2.1.2 World Current & Future Analysis for Adjustable Power Hospital Bed by Geographic Region, 2019, 2023 & 2030
- 2.1.3 World Current & Future Analysis for Adjustable Power Hospital Bed by Country/Region, 2019, 2023 & 2030
- 2.2 Adjustable Power Hospital Bed Segment by Type
  - 2.2.1 Full Electric Hospital Bed
  - 2.2.2 Semi-electric
- 2.3 Adjustable Power Hospital Bed Sales by Type
  - 2.3.1 Global Adjustable Power Hospital Bed Sales Market Share by Type (2019-2024)
- 2.3.2 Global Adjustable Power Hospital Bed Revenue and Market Share by Type (2019-2024)
- 2.3.3 Global Adjustable Power Hospital Bed Sale Price by Type (2019-2024)
- 2.4 Adjustable Power Hospital Bed Segment by Application
  - 2.4.1 Hospital
  - 2.4.2 Family
  - 2.4.3 Nursing Home
  - 2.4.4 Other
- 2.5 Adjustable Power Hospital Bed Sales by Application
- 2.5.1 Global Adjustable Power Hospital Bed Sale Market Share by Application (2019-2024)
- 2.5.2 Global Adjustable Power Hospital Bed Revenue and Market Share by Application (2019-2024)



2.5.3 Global Adjustable Power Hospital Bed Sale Price by Application (2019-2024)

#### 3 GLOBAL ADJUSTABLE POWER HOSPITAL BED BY COMPANY

- 3.1 Global Adjustable Power Hospital Bed Breakdown Data by Company
  - 3.1.1 Global Adjustable Power Hospital Bed Annual Sales by Company (2019-2024)
- 3.1.2 Global Adjustable Power Hospital Bed Sales Market Share by Company (2019-2024)
- 3.2 Global Adjustable Power Hospital Bed Annual Revenue by Company (2019-2024)
  - 3.2.1 Global Adjustable Power Hospital Bed Revenue by Company (2019-2024)
- 3.2.2 Global Adjustable Power Hospital Bed Revenue Market Share by Company (2019-2024)
- 3.3 Global Adjustable Power Hospital Bed Sale Price by Company
- 3.4 Key Manufacturers Adjustable Power Hospital Bed Producing Area Distribution, Sales Area, Product Type
- 3.4.1 Key Manufacturers Adjustable Power Hospital Bed Product Location Distribution
- 3.4.2 Players Adjustable Power Hospital Bed Products Offered
- 3.5 Market Concentration Rate Analysis
  - 3.5.1 Competition Landscape Analysis
  - 3.5.2 Concentration Ratio (CR3, CR5 and CR10) & (2019-2024)
- 3.6 New Products and Potential Entrants
- 3.7 Mergers & Acquisitions, Expansion

# 4 WORLD HISTORIC REVIEW FOR ADJUSTABLE POWER HOSPITAL BED BY GEOGRAPHIC REGION

- 4.1 World Historic Adjustable Power Hospital Bed Market Size by Geographic Region (2019-2024)
- 4.1.1 Global Adjustable Power Hospital Bed Annual Sales by Geographic Region (2019-2024)
- 4.1.2 Global Adjustable Power Hospital Bed Annual Revenue by Geographic Region (2019-2024)
- 4.2 World Historic Adjustable Power Hospital Bed Market Size by Country/Region (2019-2024)
- 4.2.1 Global Adjustable Power Hospital Bed Annual Sales by Country/Region (2019-2024)
- 4.2.2 Global Adjustable Power Hospital Bed Annual Revenue by Country/Region (2019-2024)
- 4.3 Americas Adjustable Power Hospital Bed Sales Growth



- 4.4 APAC Adjustable Power Hospital Bed Sales Growth
- 4.5 Europe Adjustable Power Hospital Bed Sales Growth
- 4.6 Middle East & Africa Adjustable Power Hospital Bed Sales Growth

#### **5 AMERICAS**

- 5.1 Americas Adjustable Power Hospital Bed Sales by Country
  - 5.1.1 Americas Adjustable Power Hospital Bed Sales by Country (2019-2024)
  - 5.1.2 Americas Adjustable Power Hospital Bed Revenue by Country (2019-2024)
- 5.2 Americas Adjustable Power Hospital Bed Sales by Type
- 5.3 Americas Adjustable Power Hospital Bed Sales by Application
- 5.4 United States
- 5.5 Canada
- 5.6 Mexico
- 5.7 Brazil

#### 6 APAC

- 6.1 APAC Adjustable Power Hospital Bed Sales by Region
  - 6.1.1 APAC Adjustable Power Hospital Bed Sales by Region (2019-2024)
  - 6.1.2 APAC Adjustable Power Hospital Bed Revenue by Region (2019-2024)
- 6.2 APAC Adjustable Power Hospital Bed Sales by Type
- 6.3 APAC Adjustable Power Hospital Bed Sales by Application
- 6.4 China
- 6.5 Japan
- 6.6 South Korea
- 6.7 Southeast Asia
- 6.8 India
- 6.9 Australia
- 6.10 China Taiwan

#### **7 EUROPE**

- 7.1 Europe Adjustable Power Hospital Bed by Country
- 7.1.1 Europe Adjustable Power Hospital Bed Sales by Country (2019-2024)
- 7.1.2 Europe Adjustable Power Hospital Bed Revenue by Country (2019-2024)
- 7.2 Europe Adjustable Power Hospital Bed Sales by Type
- 7.3 Europe Adjustable Power Hospital Bed Sales by Application
- 7.4 Germany



- 7.5 France
- 7.6 UK
- 7.7 Italy
- 7.8 Russia

# **8 MIDDLE EAST & AFRICA**

- 8.1 Middle East & Africa Adjustable Power Hospital Bed by Country
- 8.1.1 Middle East & Africa Adjustable Power Hospital Bed Sales by Country (2019-2024)
- 8.1.2 Middle East & Africa Adjustable Power Hospital Bed Revenue by Country (2019-2024)
- 8.2 Middle East & Africa Adjustable Power Hospital Bed Sales by Type
- 8.3 Middle East & Africa Adjustable Power Hospital Bed Sales by Application
- 8.4 Egypt
- 8.5 South Africa
- 8.6 Israel
- 8.7 Turkey
- 8.8 GCC Countries

# 9 MARKET DRIVERS, CHALLENGES AND TRENDS

- 9.1 Market Drivers & Growth Opportunities
- 9.2 Market Challenges & Risks
- 9.3 Industry Trends

# 10 MANUFACTURING COST STRUCTURE ANALYSIS

- 10.1 Raw Material and Suppliers
- 10.2 Manufacturing Cost Structure Analysis of Adjustable Power Hospital Bed
- 10.3 Manufacturing Process Analysis of Adjustable Power Hospital Bed
- 10.4 Industry Chain Structure of Adjustable Power Hospital Bed

# 11 MARKETING, DISTRIBUTORS AND CUSTOMER

- 11.1 Sales Channel
  - 11.1.1 Direct Channels
  - 11.1.2 Indirect Channels
- 11.2 Adjustable Power Hospital Bed Distributors



# 11.3 Adjustable Power Hospital Bed Customer

# 12 WORLD FORECAST REVIEW FOR ADJUSTABLE POWER HOSPITAL BED BY GEOGRAPHIC REGION

- 12.1 Global Adjustable Power Hospital Bed Market Size Forecast by Region
  - 12.1.1 Global Adjustable Power Hospital Bed Forecast by Region (2025-2030)
- 12.1.2 Global Adjustable Power Hospital Bed Annual Revenue Forecast by Region (2025-2030)
- 12.2 Americas Forecast by Country
- 12.3 APAC Forecast by Region
- 12.4 Europe Forecast by Country
- 12.5 Middle East & Africa Forecast by Country
- 12.6 Global Adjustable Power Hospital Bed Forecast by Type
- 12.7 Global Adjustable Power Hospital Bed Forecast by Application

#### 13 KEY PLAYERS ANALYSIS

- 13.1 Paramount Bed
  - 13.1.1 Paramount Bed Company Information
- 13.1.2 Paramount Bed Adjustable Power Hospital Bed Product Portfolios and Specifications
- 13.1.3 Paramount Bed Adjustable Power Hospital Bed Sales, Revenue, Price and Gross Margin (2019-2024)
  - 13.1.4 Paramount Bed Main Business Overview
  - 13.1.5 Paramount Bed Latest Developments
- 13.2 Hill-Rom
  - 13.2.1 Hill-Rom Company Information
  - 13.2.2 Hill-Rom Adjustable Power Hospital Bed Product Portfolios and Specifications
- 13.2.3 Hill-Rom Adjustable Power Hospital Bed Sales, Revenue, Price and Gross Margin (2019-2024)
  - 13.2.4 Hill-Rom Main Business Overview
  - 13.2.5 Hill-Rom Latest Developments
- 13.3 Stryker
  - 13.3.1 Stryker Company Information
  - 13.3.2 Stryker Adjustable Power Hospital Bed Product Portfolios and Specifications
- 13.3.3 Stryker Adjustable Power Hospital Bed Sales, Revenue, Price and Gross Margin (2019-2024)
  - 13.3.4 Stryker Main Business Overview



- 13.3.5 Stryker Latest Developments
- 13.4 Linet Group
  - 13.4.1 Linet Group Company Information
- 13.4.2 Linet Group Adjustable Power Hospital Bed Product Portfolios and Specifications
- 13.4.3 Linet Group Adjustable Power Hospital Bed Sales, Revenue, Price and Gross Margin (2019-2024)
  - 13.4.4 Linet Group Main Business Overview
  - 13.4.5 Linet Group Latest Developments
- 13.5 Stiegelmeyer
  - 13.5.1 Stiegelmeyer Company Information
- 13.5.2 Stiegelmeyer Adjustable Power Hospital Bed Product Portfolios and Specifications
- 13.5.3 Stiegelmeyer Adjustable Power Hospital Bed Sales, Revenue, Price and Gross Margin (2019-2024)
  - 13.5.4 Stiegelmeyer Main Business Overview
  - 13.5.5 Stiegelmeyer Latest Developments
- 13.6 Joerns
  - 13.6.1 Joerns Company Information
  - 13.6.2 Joerns Adjustable Power Hospital Bed Product Portfolios and Specifications
- 13.6.3 Joerns Adjustable Power Hospital Bed Sales, Revenue, Price and Gross Margin (2019-2024)
  - 13.6.4 Joerns Main Business Overview
  - 13.6.5 Joerns Latest Developments
- 13.7 Getinge Group
  - 13.7.1 Getinge Group Company Information
- 13.7.2 Getinge Group Adjustable Power Hospital Bed Product Portfolios and Specifications
- 13.7.3 Getinge Group Adjustable Power Hospital Bed Sales, Revenue, Price and Gross Margin (2019-2024)
  - 13.7.4 Getinge Group Main Business Overview
  - 13.7.5 Getinge Group Latest Developments
- 13.8 France Bed
  - 13.8.1 France Bed Company Information
- 13.8.2 France Bed Adjustable Power Hospital Bed Product Portfolios and Specifications
- 13.8.3 France Bed Adjustable Power Hospital Bed Sales, Revenue, Price and Gross Margin (2019-2024)
  - 13.8.4 France Bed Main Business Overview



- 13.8.5 France Bed Latest Developments
- 13.9 Pikolin (Pardo)
- 13.9.1 Pikolin (Pardo) Company Information
- 13.9.2 Pikolin (Pardo) Adjustable Power Hospital Bed Product Portfolios and Specifications
- 13.9.3 Pikolin (Pardo) Adjustable Power Hospital Bed Sales, Revenue, Price and Gross Margin (2019-2024)
  - 13.9.4 Pikolin (Pardo) Main Business Overview
  - 13.9.5 Pikolin (Pardo) Latest Developments
- 13.10 BaKare Beds
  - 13.10.1 BaKare Beds Company Information
- 13.10.2 BaKare Beds Adjustable Power Hospital Bed Product Portfolios and Specifications
- 13.10.3 BaKare Beds Adjustable Power Hospital Bed Sales, Revenue, Price and Gross Margin (2019-2024)
  - 13.10.4 BaKare Beds Main Business Overview
  - 13.10.5 BaKare Beds Latest Developments
- 13.11 Merivaara
  - 13.11.1 Merivaara Company Information
- 13.11.2 Merivaara Adjustable Power Hospital Bed Product Portfolios and Specifications
- 13.11.3 Merivaara Adjustable Power Hospital Bed Sales, Revenue, Price and Gross Margin (2019-2024)
  - 13.11.4 Merivaara Main Business Overview
  - 13.11.5 Merivaara Latest Developments
- 13.12 Med-Mizer
  - 13.12.1 Med-Mizer Company Information
- 13.12.2 Med-Mizer Adjustable Power Hospital Bed Product Portfolios and Specifications
- 13.12.3 Med-Mizer Adjustable Power Hospital Bed Sales, Revenue, Price and Gross Margin (2019-2024)
  - 13.12.4 Med-Mizer Main Business Overview
  - 13.12.5 Med-Mizer Latest Developments

# 14 RESEARCH FINDINGS AND CONCLUSION



# **List Of Tables**

#### LIST OF TABLES

- Table 1. Adjustable Power Hospital Bed Annual Sales CAGR by Geographic Region (2019, 2023 & 2030) & (\$ millions)
- Table 2. Adjustable Power Hospital Bed Annual Sales CAGR by Country/Region (2019, 2023 & 2030) & (\$ millions)
- Table 3. Major Players of Full Electric Hospital Bed
- Table 4. Major Players of Semi-electric
- Table 5. Global Adjustable Power Hospital Bed Sales by Type (2019-2024) & (K Units)
- Table 6. Global Adjustable Power Hospital Bed Sales Market Share by Type (2019-2024)
- Table 7. Global Adjustable Power Hospital Bed Revenue by Type (2019-2024) & (\$million)
- Table 8. Global Adjustable Power Hospital Bed Revenue Market Share by Type (2019-2024)
- Table 9. Global Adjustable Power Hospital Bed Sale Price by Type (2019-2024) & (US\$/Unit)
- Table 10. Global Adjustable Power Hospital Bed Sales by Application (2019-2024) & (K Units)
- Table 11. Global Adjustable Power Hospital Bed Sales Market Share by Application (2019-2024)
- Table 12. Global Adjustable Power Hospital Bed Revenue by Application (2019-2024)
- Table 13. Global Adjustable Power Hospital Bed Revenue Market Share by Application (2019-2024)
- Table 14. Global Adjustable Power Hospital Bed Sale Price by Application (2019-2024) & (US\$/Unit)
- Table 15. Global Adjustable Power Hospital Bed Sales by Company (2019-2024) & (K Units)
- Table 16. Global Adjustable Power Hospital Bed Sales Market Share by Company (2019-2024)
- Table 17. Global Adjustable Power Hospital Bed Revenue by Company (2019-2024) (\$ Millions)
- Table 18. Global Adjustable Power Hospital Bed Revenue Market Share by Company (2019-2024)
- Table 19. Global Adjustable Power Hospital Bed Sale Price by Company (2019-2024) & (US\$/Unit)
- Table 20. Key Manufacturers Adjustable Power Hospital Bed Producing Area



Distribution and Sales Area

Table 21. Players Adjustable Power Hospital Bed Products Offered

Table 22. Adjustable Power Hospital Bed Concentration Ratio (CR3, CR5 and CR10) & (2019-2024)

Table 23. New Products and Potential Entrants

Table 24. Mergers & Acquisitions, Expansion

Table 25. Global Adjustable Power Hospital Bed Sales by Geographic Region (2019-2024) & (K Units)

Table 26. Global Adjustable Power Hospital Bed Sales Market Share Geographic Region (2019-2024)

Table 27. Global Adjustable Power Hospital Bed Revenue by Geographic Region (2019-2024) & (\$ millions)

Table 28. Global Adjustable Power Hospital Bed Revenue Market Share by Geographic Region (2019-2024)

Table 29. Global Adjustable Power Hospital Bed Sales by Country/Region (2019-2024) & (K Units)

Table 30. Global Adjustable Power Hospital Bed Sales Market Share by Country/Region (2019-2024)

Table 31. Global Adjustable Power Hospital Bed Revenue by Country/Region (2019-2024) & (\$ millions)

Table 32. Global Adjustable Power Hospital Bed Revenue Market Share by Country/Region (2019-2024)

Table 33. Americas Adjustable Power Hospital Bed Sales by Country (2019-2024) & (K Units)

Table 34. Americas Adjustable Power Hospital Bed Sales Market Share by Country (2019-2024)

Table 35. Americas Adjustable Power Hospital Bed Revenue by Country (2019-2024) & (\$ Millions)

Table 36. Americas Adjustable Power Hospital Bed Revenue Market Share by Country (2019-2024)

Table 37. Americas Adjustable Power Hospital Bed Sales by Type (2019-2024) & (K Units)

Table 38. Americas Adjustable Power Hospital Bed Sales by Application (2019-2024) & (K Units)

Table 39. APAC Adjustable Power Hospital Bed Sales by Region (2019-2024) & (K Units)

Table 40. APAC Adjustable Power Hospital Bed Sales Market Share by Region (2019-2024)

Table 41. APAC Adjustable Power Hospital Bed Revenue by Region (2019-2024) & (\$



# Millions)

- Table 42. APAC Adjustable Power Hospital Bed Revenue Market Share by Region (2019-2024)
- Table 43. APAC Adjustable Power Hospital Bed Sales by Type (2019-2024) & (K Units)
- Table 44. APAC Adjustable Power Hospital Bed Sales by Application (2019-2024) & (K Units)
- Table 45. Europe Adjustable Power Hospital Bed Sales by Country (2019-2024) & (K Units)
- Table 46. Europe Adjustable Power Hospital Bed Sales Market Share by Country (2019-2024)
- Table 47. Europe Adjustable Power Hospital Bed Revenue by Country (2019-2024) & (\$ Millions)
- Table 48. Europe Adjustable Power Hospital Bed Revenue Market Share by Country (2019-2024)
- Table 49. Europe Adjustable Power Hospital Bed Sales by Type (2019-2024) & (K Units)
- Table 50. Europe Adjustable Power Hospital Bed Sales by Application (2019-2024) & (K Units)
- Table 51. Middle East & Africa Adjustable Power Hospital Bed Sales by Country (2019-2024) & (K Units)
- Table 52. Middle East & Africa Adjustable Power Hospital Bed Sales Market Share by Country (2019-2024)
- Table 53. Middle East & Africa Adjustable Power Hospital Bed Revenue by Country (2019-2024) & (\$ Millions)
- Table 54. Middle East & Africa Adjustable Power Hospital Bed Revenue Market Share by Country (2019-2024)
- Table 55. Middle East & Africa Adjustable Power Hospital Bed Sales by Type (2019-2024) & (K Units)
- Table 56. Middle East & Africa Adjustable Power Hospital Bed Sales by Application (2019-2024) & (K Units)
- Table 57. Key Market Drivers & Growth Opportunities of Adjustable Power Hospital Bed
- Table 58. Key Market Challenges & Risks of Adjustable Power Hospital Bed
- Table 59. Key Industry Trends of Adjustable Power Hospital Bed
- Table 60. Adjustable Power Hospital Bed Raw Material
- Table 61. Key Suppliers of Raw Materials
- Table 62. Adjustable Power Hospital Bed Distributors List
- Table 63. Adjustable Power Hospital Bed Customer List
- Table 64. Global Adjustable Power Hospital Bed Sales Forecast by Region (2025-2030) & (K Units)



Table 65. Global Adjustable Power Hospital Bed Revenue Forecast by Region (2025-2030) & (\$ millions)

Table 66. Americas Adjustable Power Hospital Bed Sales Forecast by Country (2025-2030) & (K Units)

Table 67. Americas Adjustable Power Hospital Bed Revenue Forecast by Country (2025-2030) & (\$ millions)

Table 68. APAC Adjustable Power Hospital Bed Sales Forecast by Region (2025-2030) & (K Units)

Table 69. APAC Adjustable Power Hospital Bed Revenue Forecast by Region (2025-2030) & (\$ millions)

Table 70. Europe Adjustable Power Hospital Bed Sales Forecast by Country (2025-2030) & (K Units)

Table 71. Europe Adjustable Power Hospital Bed Revenue Forecast by Country (2025-2030) & (\$ millions)

Table 72. Middle East & Africa Adjustable Power Hospital Bed Sales Forecast by Country (2025-2030) & (K Units)

Table 73. Middle East & Africa Adjustable Power Hospital Bed Revenue Forecast by Country (2025-2030) & (\$ millions)

Table 74. Global Adjustable Power Hospital Bed Sales Forecast by Type (2025-2030) & (K Units)

Table 75. Global Adjustable Power Hospital Bed Revenue Forecast by Type (2025-2030) & (\$ Millions)

Table 76. Global Adjustable Power Hospital Bed Sales Forecast by Application (2025-2030) & (K Units)

Table 77. Global Adjustable Power Hospital Bed Revenue Forecast by Application (2025-2030) & (\$ Millions)

Table 78. Paramount Bed Basic Information, Adjustable Power Hospital Bed Manufacturing Base, Sales Area and Its Competitors

Table 79. Paramount Bed Adjustable Power Hospital Bed Product Portfolios and Specifications

Table 80. Paramount Bed Adjustable Power Hospital Bed Sales (K Units), Revenue (\$ Million), Price (US\$/Unit) and Gross Margin (2019-2024)

Table 81. Paramount Bed Main Business

Table 82. Paramount Bed Latest Developments

Table 83. Hill-Rom Basic Information, Adjustable Power Hospital Bed Manufacturing Base, Sales Area and Its Competitors

Table 84. Hill-Rom Adjustable Power Hospital Bed Product Portfolios and Specifications Table 85. Hill-Rom Adjustable Power Hospital Bed Sales (K Units), Revenue (\$ Million),

Price (US\$/Unit) and Gross Margin (2019-2024)



Table 86. Hill-Rom Main Business

Table 87. Hill-Rom Latest Developments

Table 88. Stryker Basic Information, Adjustable Power Hospital Bed Manufacturing

Base, Sales Area and Its Competitors

Table 89. Stryker Adjustable Power Hospital Bed Product Portfolios and Specifications

Table 90. Stryker Adjustable Power Hospital Bed Sales (K Units), Revenue (\$ Million),

Price (US\$/Unit) and Gross Margin (2019-2024)

Table 91. Stryker Main Business

Table 92. Stryker Latest Developments

Table 93. Linet Group Basic Information, Adjustable Power Hospital Bed Manufacturing

Base, Sales Area and Its Competitors

Table 94. Linet Group Adjustable Power Hospital Bed Product Portfolios and

Specifications

Table 95. Linet Group Adjustable Power Hospital Bed Sales (K Units), Revenue (\$

Million), Price (US\$/Unit) and Gross Margin (2019-2024)

Table 96. Linet Group Main Business

Table 97. Linet Group Latest Developments

Table 98. Stiegelmeyer Basic Information, Adjustable Power Hospital Bed

Manufacturing Base, Sales Area and Its Competitors

Table 99. Stiegelmeyer Adjustable Power Hospital Bed Product Portfolios and

Specifications

Table 100. Stiegelmeyer Adjustable Power Hospital Bed Sales (K Units), Revenue (\$

Million), Price (US\$/Unit) and Gross Margin (2019-2024)

Table 101. Stiegelmeyer Main Business

Table 102. Stiegelmeyer Latest Developments

Table 103. Joerns Basic Information, Adjustable Power Hospital Bed Manufacturing

Base, Sales Area and Its Competitors

Table 104. Joerns Adjustable Power Hospital Bed Product Portfolios and Specifications

Table 105. Joerns Adjustable Power Hospital Bed Sales (K Units), Revenue (\$ Million),

Price (US\$/Unit) and Gross Margin (2019-2024)

Table 106. Joerns Main Business

Table 107. Joerns Latest Developments

Table 108. Getinge Group Basic Information, Adjustable Power Hospital Bed

Manufacturing Base, Sales Area and Its Competitors

Table 109. Getinge Group Adjustable Power Hospital Bed Product Portfolios and

Specifications

Table 110. Getinge Group Adjustable Power Hospital Bed Sales (K Units), Revenue (\$

Million), Price (US\$/Unit) and Gross Margin (2019-2024)

Table 111. Getinge Group Main Business



Table 112. Getinge Group Latest Developments

Table 113. France Bed Basic Information, Adjustable Power Hospital Bed

Manufacturing Base, Sales Area and Its Competitors

Table 114. France Bed Adjustable Power Hospital Bed Product Portfolios and **Specifications** 

Table 115. France Bed Adjustable Power Hospital Bed Sales (K Units), Revenue (\$

Million), Price (US\$/Unit) and Gross Margin (2019-2024)

Table 116. France Bed Main Business

Table 117. France Bed Latest Developments

Table 118. Pikolin (Pardo) Basic Information, Adjustable Power Hospital Bed

Manufacturing Base, Sales Area and Its Competitors

Table 119. Pikolin (Pardo) Adjustable Power Hospital Bed Product Portfolios and **Specifications** 

Table 120. Pikolin (Pardo) Adjustable Power Hospital Bed Sales (K Units), Revenue (\$

Million), Price (US\$/Unit) and Gross Margin (2019-2024)

Table 121. Pikolin (Pardo) Main Business

Table 122. Pikolin (Pardo) Latest Developments

Table 123. BaKare Beds Basic Information, Adjustable Power Hospital Bed

Manufacturing Base, Sales Area and Its Competitors

Table 124. BaKare Beds Adjustable Power Hospital Bed Product Portfolios and **Specifications** 

Table 125. BaKare Beds Adjustable Power Hospital Bed Sales (K Units), Revenue (\$

Million), Price (US\$/Unit) and Gross Margin (2019-2024)

Table 126. BaKare Beds Main Business

Table 127. BaKare Beds Latest Developments

Table 128. Merivaara Basic Information, Adjustable Power Hospital Bed Manufacturing

Base, Sales Area and Its Competitors

Table 129. Merivaara Adjustable Power Hospital Bed Product Portfolios and

**Specifications** 

Table 130. Merivaara Adjustable Power Hospital Bed Sales (K Units), Revenue (\$

Million), Price (US\$/Unit) and Gross Margin (2019-2024)

Table 131. Merivaara Main Business

Table 132. Merivaara Latest Developments

Table 133. Med-Mizer Basic Information, Adjustable Power Hospital Bed Manufacturing

Base, Sales Area and Its Competitors

Table 134. Med-Mizer Adjustable Power Hospital Bed Product Portfolios and

**Specifications** 

Table 135. Med-Mizer Adjustable Power Hospital Bed Sales (K Units), Revenue (\$

Million), Price (US\$/Unit) and Gross Margin (2019-2024)



Table 136. Med-Mizer Main Business

Table 137. Med-Mizer Latest Developments



# **List Of Figures**

#### **LIST OF FIGURES**

- Figure 1. Picture of Adjustable Power Hospital Bed
- Figure 2. Adjustable Power Hospital Bed Report Years Considered
- Figure 3. Research Objectives
- Figure 4. Research Methodology
- Figure 5. Research Process and Data Source
- Figure 6. Global Adjustable Power Hospital Bed Sales Growth Rate 2019-2030 (K Units)
- Figure 7. Global Adjustable Power Hospital Bed Revenue Growth Rate 2019-2030 (\$ Millions)
- Figure 8. Adjustable Power Hospital Bed Sales by Region (2019, 2023 & 2030) & (\$ Millions)
- Figure 9. Product Picture of Full Electric Hospital Bed
- Figure 10. Product Picture of Semi-electric
- Figure 11. Global Adjustable Power Hospital Bed Sales Market Share by Type in 2023
- Figure 12. Global Adjustable Power Hospital Bed Revenue Market Share by Type (2019-2024)
- Figure 13. Adjustable Power Hospital Bed Consumed in Hospital
- Figure 14. Global Adjustable Power Hospital Bed Market: Hospital (2019-2024) & (K Units)
- Figure 15. Adjustable Power Hospital Bed Consumed in Family
- Figure 16. Global Adjustable Power Hospital Bed Market: Family (2019-2024) & (K Units)
- Figure 17. Adjustable Power Hospital Bed Consumed in Nursing Home
- Figure 18. Global Adjustable Power Hospital Bed Market: Nursing Home (2019-2024) & (K Units)
- Figure 19. Adjustable Power Hospital Bed Consumed in Other
- Figure 20. Global Adjustable Power Hospital Bed Market: Other (2019-2024) & (K Units)
- Figure 21. Global Adjustable Power Hospital Bed Sales Market Share by Application (2023)
- Figure 22. Global Adjustable Power Hospital Bed Revenue Market Share by Application in 2023
- Figure 23. Adjustable Power Hospital Bed Sales Market by Company in 2023 (K Units)
- Figure 24. Global Adjustable Power Hospital Bed Sales Market Share by Company in 2023
- Figure 25. Adjustable Power Hospital Bed Revenue Market by Company in 2023 (\$



# Million)

- Figure 26. Global Adjustable Power Hospital Bed Revenue Market Share by Company in 2023
- Figure 27. Global Adjustable Power Hospital Bed Sales Market Share by Geographic Region (2019-2024)
- Figure 28. Global Adjustable Power Hospital Bed Revenue Market Share by Geographic Region in 2023
- Figure 29. Americas Adjustable Power Hospital Bed Sales 2019-2024 (K Units)
- Figure 30. Americas Adjustable Power Hospital Bed Revenue 2019-2024 (\$ Millions)
- Figure 31. APAC Adjustable Power Hospital Bed Sales 2019-2024 (K Units)
- Figure 32. APAC Adjustable Power Hospital Bed Revenue 2019-2024 (\$ Millions)
- Figure 33. Europe Adjustable Power Hospital Bed Sales 2019-2024 (K Units)
- Figure 34. Europe Adjustable Power Hospital Bed Revenue 2019-2024 (\$ Millions)
- Figure 35. Middle East & Africa Adjustable Power Hospital Bed Sales 2019-2024 (K Units)
- Figure 36. Middle East & Africa Adjustable Power Hospital Bed Revenue 2019-2024 (\$ Millions)
- Figure 37. Americas Adjustable Power Hospital Bed Sales Market Share by Country in 2023
- Figure 38. Americas Adjustable Power Hospital Bed Revenue Market Share by Country in 2023
- Figure 39. Americas Adjustable Power Hospital Bed Sales Market Share by Type (2019-2024)
- Figure 40. Americas Adjustable Power Hospital Bed Sales Market Share by Application (2019-2024)
- Figure 41. United States Adjustable Power Hospital Bed Revenue Growth 2019-2024 (\$ Millions)
- Figure 42. Canada Adjustable Power Hospital Bed Revenue Growth 2019-2024 (\$ Millions)
- Figure 43. Mexico Adjustable Power Hospital Bed Revenue Growth 2019-2024 (\$ Millions)
- Figure 44. Brazil Adjustable Power Hospital Bed Revenue Growth 2019-2024 (\$ Millions)
- Figure 45. APAC Adjustable Power Hospital Bed Sales Market Share by Region in 2023
- Figure 46. APAC Adjustable Power Hospital Bed Revenue Market Share by Regions in 2023
- Figure 47. APAC Adjustable Power Hospital Bed Sales Market Share by Type (2019-2024)
- Figure 48. APAC Adjustable Power Hospital Bed Sales Market Share by Application



(2019-2024)

Figure 49. China Adjustable Power Hospital Bed Revenue Growth 2019-2024 (\$ Millions)

Figure 50. Japan Adjustable Power Hospital Bed Revenue Growth 2019-2024 (\$ Millions)

Figure 51. South Korea Adjustable Power Hospital Bed Revenue Growth 2019-2024 (\$ Millions)

Figure 52. Southeast Asia Adjustable Power Hospital Bed Revenue Growth 2019-2024 (\$ Millions)

Figure 53. India Adjustable Power Hospital Bed Revenue Growth 2019-2024 (\$ Millions)

Figure 54. Australia Adjustable Power Hospital Bed Revenue Growth 2019-2024 (\$ Millions)

Figure 55. China Taiwan Adjustable Power Hospital Bed Revenue Growth 2019-2024 (\$ Millions)

Figure 56. Europe Adjustable Power Hospital Bed Sales Market Share by Country in 2023

Figure 57. Europe Adjustable Power Hospital Bed Revenue Market Share by Country in 2023

Figure 58. Europe Adjustable Power Hospital Bed Sales Market Share by Type (2019-2024)

Figure 59. Europe Adjustable Power Hospital Bed Sales Market Share by Application (2019-2024)

Figure 60. Germany Adjustable Power Hospital Bed Revenue Growth 2019-2024 (\$ Millions)

Figure 61. France Adjustable Power Hospital Bed Revenue Growth 2019-2024 (\$ Millions)

Figure 62. UK Adjustable Power Hospital Bed Revenue Growth 2019-2024 (\$ Millions)

Figure 63. Italy Adjustable Power Hospital Bed Revenue Growth 2019-2024 (\$ Millions)

Figure 64. Russia Adjustable Power Hospital Bed Revenue Growth 2019-2024 (\$ Millions)

Figure 65. Middle East & Africa Adjustable Power Hospital Bed Sales Market Share by Country in 2023

Figure 66. Middle East & Africa Adjustable Power Hospital Bed Revenue Market Share by Country in 2023

Figure 67. Middle East & Africa Adjustable Power Hospital Bed Sales Market Share by Type (2019-2024)

Figure 68. Middle East & Africa Adjustable Power Hospital Bed Sales Market Share by Application (2019-2024)

Figure 69. Egypt Adjustable Power Hospital Bed Revenue Growth 2019-2024 (\$



Millions)

Figure 70. South Africa Adjustable Power Hospital Bed Revenue Growth 2019-2024 (\$ Millions)

Figure 71. Israel Adjustable Power Hospital Bed Revenue Growth 2019-2024 (\$ Millions)

Figure 72. Turkey Adjustable Power Hospital Bed Revenue Growth 2019-2024 (\$ Millions)

Figure 73. GCC Country Adjustable Power Hospital Bed Revenue Growth 2019-2024 (\$ Millions)

Figure 74. Manufacturing Cost Structure Analysis of Adjustable Power Hospital Bed in 2023

Figure 75. Manufacturing Process Analysis of Adjustable Power Hospital Bed

Figure 76. Industry Chain Structure of Adjustable Power Hospital Bed

Figure 77. Channels of Distribution

Figure 78. Global Adjustable Power Hospital Bed Sales Market Forecast by Region (2025-2030)

Figure 79. Global Adjustable Power Hospital Bed Revenue Market Share Forecast by Region (2025-2030)

Figure 80. Global Adjustable Power Hospital Bed Sales Market Share Forecast by Type (2025-2030)

Figure 81. Global Adjustable Power Hospital Bed Revenue Market Share Forecast by Type (2025-2030)

Figure 82. Global Adjustable Power Hospital Bed Sales Market Share Forecast by Application (2025-2030)

Figure 83. Global Adjustable Power Hospital Bed Revenue Market Share Forecast by Application (2025-2030)



# I would like to order

Product name: Global Adjustable Power Hospital Bed Market Growth 2024-2030

Product link: https://marketpublishers.com/r/GED167EA1C64EN.html

Price: US\$ 3,660.00 (Single User License / Electronic Delivery)

If you want to order Corporate License or Hard Copy, please, contact our Customer

Service:

info@marketpublishers.com

# **Payment**

First name: Last name:

To pay by Credit Card (Visa, MasterCard, American Express, PayPal), please, click button on product page <a href="https://marketpublishers.com/r/GED167EA1C64EN.html">https://marketpublishers.com/r/GED167EA1C64EN.html</a>

To pay by Wire Transfer, please, fill in your contact details in the form below:

Email:	
Company:	
Address:	
City:	
Zip code:	
Country:	
Tel:	
Fax:	
Your message:	
	**All fields are required
	Custumer signature

Please, note that by ordering from marketpublishers.com you are agreeing to our Terms & Conditions at <a href="https://marketpublishers.com/docs/terms.html">https://marketpublishers.com/docs/terms.html</a>

To place an order via fax simply print this form, fill in the information below and fax the completed form to +44 20 7900 3970