

Global Activated Charcoal Toothpaste Market Growth 2024-2030

https://marketpublishers.com/r/G31C380C6045EN.html

Date: March 2024

Pages: 117

Price: US\$ 3,660.00 (Single User License)

ID: G31C380C6045EN

Abstracts

The report requires updating with new data and is sent in 48 hours after order is placed.

According to our LPI (LP Information) latest study, the global Activated Charcoal Toothpaste market size was valued at US\$ million in 2023. With growing demand in downstream market, the Activated Charcoal Toothpaste is forecast to a readjusted size of US\$ million by 2030 with a CAGR of % during review period.

The research report highlights the growth potential of the global Activated Charcoal Toothpaste market. Activated Charcoal Toothpaste are expected to show stable growth in the future market. However, product differentiation, reducing costs, and supply chain optimization remain crucial for the widespread adoption of Activated Charcoal Toothpaste. Market players need to invest in research and development, forge strategic partnerships, and align their offerings with evolving consumer preferences to capitalize on the immense opportunities presented by the Activated Charcoal Toothpaste market.

Key Features:

The report on Activated Charcoal Toothpaste market reflects various aspects and provide valuable insights into the industry.

Market Size and Growth: The research report provide an overview of the current size and growth of the Activated Charcoal Toothpaste market. It may include historical data, market segmentation by Type (e.g., Whitening Type, Non-whitening Type), and regional breakdowns.

Market Drivers and Challenges: The report can identify and analyse the factors driving



the growth of the Activated Charcoal Toothpaste market, such as government regulations, environmental concerns, technological advancements, and changing consumer preferences. It can also highlight the challenges faced by the industry, including infrastructure limitations, range anxiety, and high upfront costs.

Competitive Landscape: The research report provides analysis of the competitive landscape within the Activated Charcoal Toothpaste market. It includes profiles of key players, their market share, strategies, and product offerings. The report can also highlight emerging players and their potential impact on the market.

Technological Developments: The research report can delve into the latest technological developments in the Activated Charcoal Toothpaste industry. This include advancements in Activated Charcoal Toothpaste technology, Activated Charcoal Toothpaste new entrants, Activated Charcoal Toothpaste new investment, and other innovations that are shaping the future of Activated Charcoal Toothpaste.

Downstream Procumbent Preference: The report can shed light on customer procumbent behaviour and adoption trends in the Activated Charcoal Toothpaste market. It includes factors influencing customer ' purchasing decisions, preferences for Activated Charcoal Toothpaste product.

Government Policies and Incentives: The research report analyse the impact of government policies and incentives on the Activated Charcoal Toothpaste market. This may include an assessment of regulatory frameworks, subsidies, tax incentives, and other measures aimed at promoting Activated Charcoal Toothpaste market. The report also evaluates the effectiveness of these policies in driving market growth.

Environmental Impact and Sustainability: The research report assess the environmental impact and sustainability aspects of the Activated Charcoal Toothpaste market.

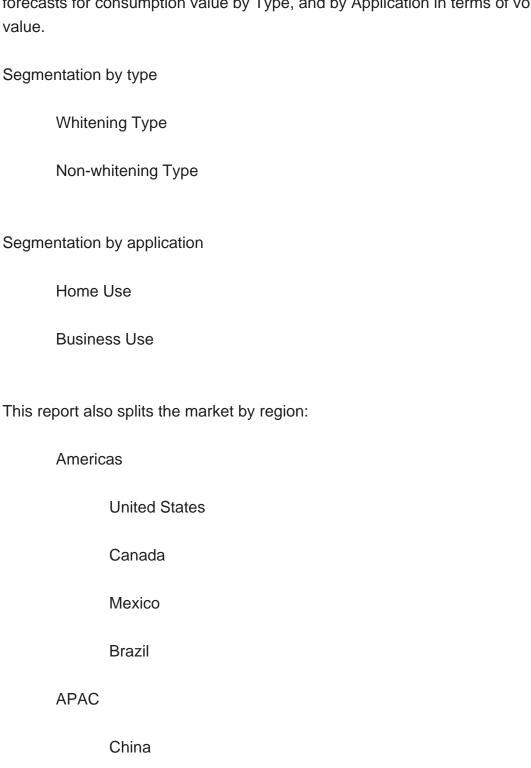
Market Forecasts and Future Outlook: Based on the analysis conducted, the research report provide market forecasts and outlook for the Activated Charcoal Toothpaste industry. This includes projections of market size, growth rates, regional trends, and predictions on technological advancements and policy developments.

Recommendations and Opportunities: The report conclude with recommendations for industry stakeholders, policymakers, and investors. It highlights potential opportunities for market players to capitalize on emerging trends, overcome challenges, and contribute to the growth and development of the Activated Charcoal Toothpaste market.



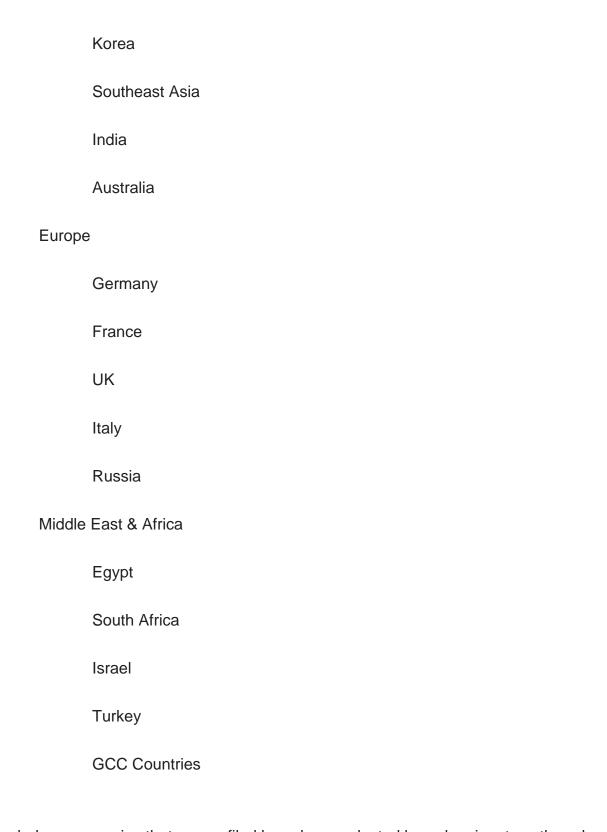
Market Segmentation:

Activated Charcoal Toothpaste market is split by Type and by Application. For the period 2019-2030, the growth among segments provides accurate calculations and forecasts for consumption value by Type, and by Application in terms of volume and value



Japan

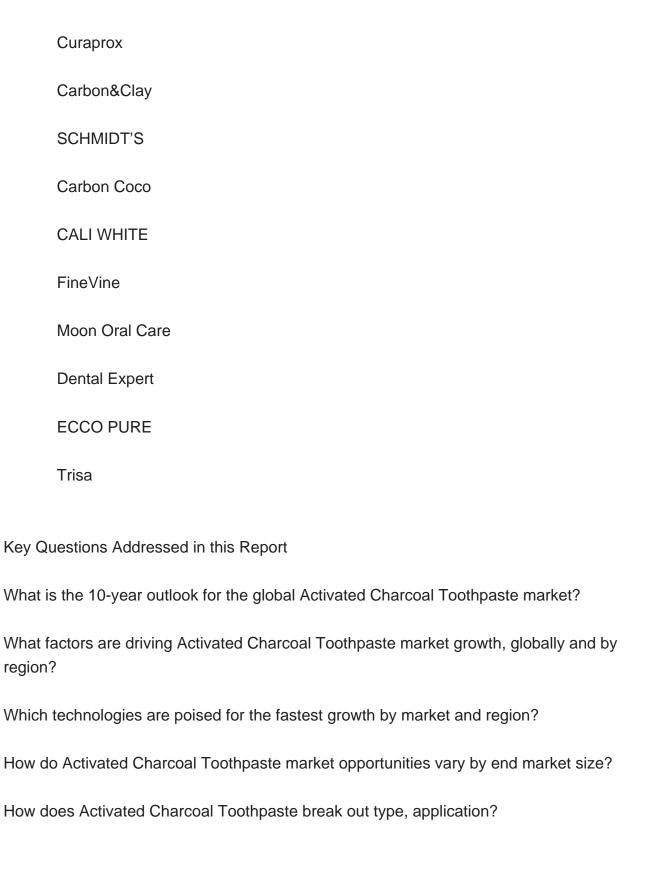




The below companies that are profiled have been selected based on inputs gathered from primary experts and analyzing the company's coverage, product portfolio, its market penetration.

Hello Products







Contents

1 SCOPE OF THE REPORT

- 1.1 Market Introduction
- 1.2 Years Considered
- 1.3 Research Objectives
- 1.4 Market Research Methodology
- 1.5 Research Process and Data Source
- 1.6 Economic Indicators
- 1.7 Currency Considered
- 1.8 Market Estimation Caveats

2 EXECUTIVE SUMMARY

- 2.1 World Market Overview
 - 2.1.1 Global Activated Charcoal Toothpaste Annual Sales 2019-2030
- 2.1.2 World Current & Future Analysis for Activated Charcoal Toothpaste by Geographic Region, 2019, 2023 & 2030
- 2.1.3 World Current & Future Analysis for Activated Charcoal Toothpaste by Country/Region, 2019, 2023 & 2030
- 2.2 Activated Charcoal Toothpaste Segment by Type
 - 2.2.1 Whitening Type
 - 2.2.2 Non-whitening Type
- 2.3 Activated Charcoal Toothpaste Sales by Type
 - 2.3.1 Global Activated Charcoal Toothpaste Sales Market Share by Type (2019-2024)
- 2.3.2 Global Activated Charcoal Toothpaste Revenue and Market Share by Type (2019-2024)
- 2.3.3 Global Activated Charcoal Toothpaste Sale Price by Type (2019-2024)
- 2.4 Activated Charcoal Toothpaste Segment by Application
 - 2.4.1 Home Use
 - 2.4.2 Business Use
- 2.5 Activated Charcoal Toothpaste Sales by Application
- 2.5.1 Global Activated Charcoal Toothpaste Sale Market Share by Application (2019-2024)
- 2.5.2 Global Activated Charcoal Toothpaste Revenue and Market Share by Application (2019-2024)
 - 2.5.3 Global Activated Charcoal Toothpaste Sale Price by Application (2019-2024)



3 GLOBAL ACTIVATED CHARCOAL TOOTHPASTE BY COMPANY

- 3.1 Global Activated Charcoal Toothpaste Breakdown Data by Company
 - 3.1.1 Global Activated Charcoal Toothpaste Annual Sales by Company (2019-2024)
- 3.1.2 Global Activated Charcoal Toothpaste Sales Market Share by Company (2019-2024)
- 3.2 Global Activated Charcoal Toothpaste Annual Revenue by Company (2019-2024)
- 3.2.1 Global Activated Charcoal Toothpaste Revenue by Company (2019-2024)
- 3.2.2 Global Activated Charcoal Toothpaste Revenue Market Share by Company (2019-2024)
- 3.3 Global Activated Charcoal Toothpaste Sale Price by Company
- 3.4 Key Manufacturers Activated Charcoal Toothpaste Producing Area Distribution, Sales Area, Product Type
- 3.4.1 Key Manufacturers Activated Charcoal Toothpaste Product Location Distribution
- 3.4.2 Players Activated Charcoal Toothpaste Products Offered
- 3.5 Market Concentration Rate Analysis
 - 3.5.1 Competition Landscape Analysis
 - 3.5.2 Concentration Ratio (CR3, CR5 and CR10) & (2019-2024)
- 3.6 New Products and Potential Entrants
- 3.7 Mergers & Acquisitions, Expansion

4 WORLD HISTORIC REVIEW FOR ACTIVATED CHARCOAL TOOTHPASTE BY GEOGRAPHIC REGION

- 4.1 World Historic Activated Charcoal Toothpaste Market Size by Geographic Region (2019-2024)
- 4.1.1 Global Activated Charcoal Toothpaste Annual Sales by Geographic Region (2019-2024)
- 4.1.2 Global Activated Charcoal Toothpaste Annual Revenue by Geographic Region (2019-2024)
- 4.2 World Historic Activated Charcoal Toothpaste Market Size by Country/Region (2019-2024)
- 4.2.1 Global Activated Charcoal Toothpaste Annual Sales by Country/Region (2019-2024)
- 4.2.2 Global Activated Charcoal Toothpaste Annual Revenue by Country/Region (2019-2024)
- 4.3 Americas Activated Charcoal Toothpaste Sales Growth
- 4.4 APAC Activated Charcoal Toothpaste Sales Growth
- 4.5 Europe Activated Charcoal Toothpaste Sales Growth



4.6 Middle East & Africa Activated Charcoal Toothpaste Sales Growth

5 AMERICAS

- 5.1 Americas Activated Charcoal Toothpaste Sales by Country
 - 5.1.1 Americas Activated Charcoal Toothpaste Sales by Country (2019-2024)
 - 5.1.2 Americas Activated Charcoal Toothpaste Revenue by Country (2019-2024)
- 5.2 Americas Activated Charcoal Toothpaste Sales by Type
- 5.3 Americas Activated Charcoal Toothpaste Sales by Application
- 5.4 United States
- 5.5 Canada
- 5.6 Mexico
- 5.7 Brazil

6 APAC

- 6.1 APAC Activated Charcoal Toothpaste Sales by Region
 - 6.1.1 APAC Activated Charcoal Toothpaste Sales by Region (2019-2024)
 - 6.1.2 APAC Activated Charcoal Toothpaste Revenue by Region (2019-2024)
- 6.2 APAC Activated Charcoal Toothpaste Sales by Type
- 6.3 APAC Activated Charcoal Toothpaste Sales by Application
- 6.4 China
- 6.5 Japan
- 6.6 South Korea
- 6.7 Southeast Asia
- 6.8 India
- 6.9 Australia
- 6.10 China Taiwan

7 EUROPE

- 7.1 Europe Activated Charcoal Toothpaste by Country
 - 7.1.1 Europe Activated Charcoal Toothpaste Sales by Country (2019-2024)
 - 7.1.2 Europe Activated Charcoal Toothpaste Revenue by Country (2019-2024)
- 7.2 Europe Activated Charcoal Toothpaste Sales by Type
- 7.3 Europe Activated Charcoal Toothpaste Sales by Application
- 7.4 Germany
- 7.5 France
- 7.6 UK



- 7.7 Italy
- 7.8 Russia

8 MIDDLE EAST & AFRICA

- 8.1 Middle East & Africa Activated Charcoal Toothpaste by Country
- 8.1.1 Middle East & Africa Activated Charcoal Toothpaste Sales by Country (2019-2024)
- 8.1.2 Middle East & Africa Activated Charcoal Toothpaste Revenue by Country (2019-2024)
- 8.2 Middle East & Africa Activated Charcoal Toothpaste Sales by Type
- 8.3 Middle East & Africa Activated Charcoal Toothpaste Sales by Application
- 8.4 Egypt
- 8.5 South Africa
- 8.6 Israel
- 8.7 Turkey
- 8.8 GCC Countries

9 MARKET DRIVERS, CHALLENGES AND TRENDS

- 9.1 Market Drivers & Growth Opportunities
- 9.2 Market Challenges & Risks
- 9.3 Industry Trends

10 MANUFACTURING COST STRUCTURE ANALYSIS

- 10.1 Raw Material and Suppliers
- 10.2 Manufacturing Cost Structure Analysis of Activated Charcoal Toothpaste
- 10.3 Manufacturing Process Analysis of Activated Charcoal Toothpaste
- 10.4 Industry Chain Structure of Activated Charcoal Toothpaste

11 MARKETING, DISTRIBUTORS AND CUSTOMER

- 11.1 Sales Channel
 - 11.1.1 Direct Channels
 - 11.1.2 Indirect Channels
- 11.2 Activated Charcoal Toothpaste Distributors
- 11.3 Activated Charcoal Toothpaste Customer



12 WORLD FORECAST REVIEW FOR ACTIVATED CHARCOAL TOOTHPASTE BY GEOGRAPHIC REGION

- 12.1 Global Activated Charcoal Toothpaste Market Size Forecast by Region
 - 12.1.1 Global Activated Charcoal Toothpaste Forecast by Region (2025-2030)
- 12.1.2 Global Activated Charcoal Toothpaste Annual Revenue Forecast by Region (2025-2030)
- 12.2 Americas Forecast by Country
- 12.3 APAC Forecast by Region
- 12.4 Europe Forecast by Country
- 12.5 Middle East & Africa Forecast by Country
- 12.6 Global Activated Charcoal Toothpaste Forecast by Type
- 12.7 Global Activated Charcoal Toothpaste Forecast by Application

13 KEY PLAYERS ANALYSIS

- 13.1 Hello Products
 - 13.1.1 Hello Products Company Information
- 13.1.2 Hello Products Activated Charcoal Toothpaste Product Portfolios and Specifications
- 13.1.3 Hello Products Activated Charcoal Toothpaste Sales, Revenue, Price and Gross Margin (2019-2024)
 - 13.1.4 Hello Products Main Business Overview
 - 13.1.5 Hello Products Latest Developments
- 13.2 Curaprox
 - 13.2.1 Curaprox Company Information
- 13.2.2 Curaprox Activated Charcoal Toothpaste Product Portfolios and Specifications
- 13.2.3 Curaprox Activated Charcoal Toothpaste Sales, Revenue, Price and Gross Margin (2019-2024)
 - 13.2.4 Curaprox Main Business Overview
 - 13.2.5 Curaprox Latest Developments
- 13.3 Carbon&Clay
 - 13.3.1 Carbon&Clay Company Information
- 13.3.2 Carbon&Clay Activated Charcoal Toothpaste Product Portfolios and Specifications
- 13.3.3 Carbon&Clay Activated Charcoal Toothpaste Sales, Revenue, Price and Gross Margin (2019-2024)
 - 13.3.4 Carbon&Clay Main Business Overview
 - 13.3.5 Carbon&Clay Latest Developments



13.4 SCHMIDT'S

- 13.4.1 SCHMIDT'S Company Information
- 13.4.2 SCHMIDT'S Activated Charcoal Toothpaste Product Portfolios and

Specifications

- 13.4.3 SCHMIDT'S Activated Charcoal Toothpaste Sales, Revenue, Price and Gross Margin (2019-2024)
 - 13.4.4 SCHMIDT'S Main Business Overview
 - 13.4.5 SCHMIDT'S Latest Developments
- 13.5 Carbon Coco
 - 13.5.1 Carbon Coco Company Information
- 13.5.2 Carbon Coco Activated Charcoal Toothpaste Product Portfolios and

Specifications

- 13.5.3 Carbon Coco Activated Charcoal Toothpaste Sales, Revenue, Price and Gross Margin (2019-2024)
 - 13.5.4 Carbon Coco Main Business Overview
 - 13.5.5 Carbon Coco Latest Developments
- 13.6 CALI WHITE
 - 13.6.1 CALI WHITE Company Information
 - 13.6.2 CALI WHITE Activated Charcoal Toothpaste Product Portfolios and

Specifications

- 13.6.3 CALI WHITE Activated Charcoal Toothpaste Sales, Revenue, Price and Gross Margin (2019-2024)
 - 13.6.4 CALI WHITE Main Business Overview
 - 13.6.5 CALI WHITE Latest Developments
- 13.7 FineVine
 - 13.7.1 FineVine Company Information
 - 13.7.2 FineVine Activated Charcoal Toothpaste Product Portfolios and Specifications
- 13.7.3 FineVine Activated Charcoal Toothpaste Sales, Revenue, Price and Gross Margin (2019-2024)
 - 13.7.4 FineVine Main Business Overview
 - 13.7.5 FineVine Latest Developments
- 13.8 Moon Oral Care
 - 13.8.1 Moon Oral Care Company Information
- 13.8.2 Moon Oral Care Activated Charcoal Toothpaste Product Portfolios and Specifications
- 13.8.3 Moon Oral Care Activated Charcoal Toothpaste Sales, Revenue, Price and Gross Margin (2019-2024)
 - 13.8.4 Moon Oral Care Main Business Overview
 - 13.8.5 Moon Oral Care Latest Developments



- 13.9 Dental Expert
 - 13.9.1 Dental Expert Company Information
- 13.9.2 Dental Expert Activated Charcoal Toothpaste Product Portfolios and Specifications
- 13.9.3 Dental Expert Activated Charcoal Toothpaste Sales, Revenue, Price and Gross Margin (2019-2024)
 - 13.9.4 Dental Expert Main Business Overview
 - 13.9.5 Dental Expert Latest Developments
- 13.10 ECCO PURE
- 13.10.1 ECCO PURE Company Information
- 13.10.2 ECCO PURE Activated Charcoal Toothpaste Product Portfolios and Specifications
- 13.10.3 ECCO PURE Activated Charcoal Toothpaste Sales, Revenue, Price and Gross Margin (2019-2024)
 - 13.10.4 ECCO PURE Main Business Overview
 - 13.10.5 ECCO PURE Latest Developments
- 13.11 Trisa
 - 13.11.1 Trisa Company Information
 - 13.11.2 Trisa Activated Charcoal Toothpaste Product Portfolios and Specifications
- 13.11.3 Trisa Activated Charcoal Toothpaste Sales, Revenue, Price and Gross Margin (2019-2024)
 - 13.11.4 Trisa Main Business Overview
 - 13.11.5 Trisa Latest Developments

14 RESEARCH FINDINGS AND CONCLUSION



List Of Tables

LIST OF TABLES

- Table 1. Activated Charcoal Toothpaste Annual Sales CAGR by Geographic Region (2019, 2023 & 2030) & (\$ millions)
- Table 2. Activated Charcoal Toothpaste Annual Sales CAGR by Country/Region (2019, 2023 & 2030) & (\$ millions)
- Table 3. Major Players of Whitening Type
- Table 4. Major Players of Non-whitening Type
- Table 5. Global Activated Charcoal Toothpaste Sales by Type (2019-2024) & (K Units)
- Table 6. Global Activated Charcoal Toothpaste Sales Market Share by Type (2019-2024)
- Table 7. Global Activated Charcoal Toothpaste Revenue by Type (2019-2024) & (\$million)
- Table 8. Global Activated Charcoal Toothpaste Revenue Market Share by Type (2019-2024)
- Table 9. Global Activated Charcoal Toothpaste Sale Price by Type (2019-2024) & (USD/Unit)
- Table 10. Global Activated Charcoal Toothpaste Sales by Application (2019-2024) & (K Units)
- Table 11. Global Activated Charcoal Toothpaste Sales Market Share by Application (2019-2024)
- Table 12. Global Activated Charcoal Toothpaste Revenue by Application (2019-2024)
- Table 13. Global Activated Charcoal Toothpaste Revenue Market Share by Application (2019-2024)
- Table 14. Global Activated Charcoal Toothpaste Sale Price by Application (2019-2024) & (USD/Unit)
- Table 15. Global Activated Charcoal Toothpaste Sales by Company (2019-2024) & (K Units)
- Table 16. Global Activated Charcoal Toothpaste Sales Market Share by Company (2019-2024)
- Table 17. Global Activated Charcoal Toothpaste Revenue by Company (2019-2024) (\$ Millions)
- Table 18. Global Activated Charcoal Toothpaste Revenue Market Share by Company (2019-2024)
- Table 19. Global Activated Charcoal Toothpaste Sale Price by Company (2019-2024) & (USD/Unit)
- Table 20. Key Manufacturers Activated Charcoal Toothpaste Producing Area



Distribution and Sales Area

Table 21. Players Activated Charcoal Toothpaste Products Offered

Table 22. Activated Charcoal Toothpaste Concentration Ratio (CR3, CR5 and CR10) & (2019-2024)

Table 23. New Products and Potential Entrants

Table 24. Mergers & Acquisitions, Expansion

Table 25. Global Activated Charcoal Toothpaste Sales by Geographic Region (2019-2024) & (K Units)

Table 26. Global Activated Charcoal Toothpaste Sales Market Share Geographic Region (2019-2024)

Table 27. Global Activated Charcoal Toothpaste Revenue by Geographic Region (2019-2024) & (\$ millions)

Table 28. Global Activated Charcoal Toothpaste Revenue Market Share by Geographic Region (2019-2024)

Table 29. Global Activated Charcoal Toothpaste Sales by Country/Region (2019-2024) & (K Units)

Table 30. Global Activated Charcoal Toothpaste Sales Market Share by Country/Region (2019-2024)

Table 31. Global Activated Charcoal Toothpaste Revenue by Country/Region (2019-2024) & (\$ millions)

Table 32. Global Activated Charcoal Toothpaste Revenue Market Share by Country/Region (2019-2024)

Table 33. Americas Activated Charcoal Toothpaste Sales by Country (2019-2024) & (K Units)

Table 34. Americas Activated Charcoal Toothpaste Sales Market Share by Country (2019-2024)

Table 35. Americas Activated Charcoal Toothpaste Revenue by Country (2019-2024) & (\$ Millions)

Table 36. Americas Activated Charcoal Toothpaste Revenue Market Share by Country (2019-2024)

Table 37. Americas Activated Charcoal Toothpaste Sales by Type (2019-2024) & (K Units)

Table 38. Americas Activated Charcoal Toothpaste Sales by Application (2019-2024) & (K Units)

Table 39. APAC Activated Charcoal Toothpaste Sales by Region (2019-2024) & (K Units)

Table 40. APAC Activated Charcoal Toothpaste Sales Market Share by Region (2019-2024)

Table 41. APAC Activated Charcoal Toothpaste Revenue by Region (2019-2024) & (\$



Millions)

- Table 42. APAC Activated Charcoal Toothpaste Revenue Market Share by Region (2019-2024)
- Table 43. APAC Activated Charcoal Toothpaste Sales by Type (2019-2024) & (K Units)
- Table 44. APAC Activated Charcoal Toothpaste Sales by Application (2019-2024) & (K Units)
- Table 45. Europe Activated Charcoal Toothpaste Sales by Country (2019-2024) & (K Units)
- Table 46. Europe Activated Charcoal Toothpaste Sales Market Share by Country (2019-2024)
- Table 47. Europe Activated Charcoal Toothpaste Revenue by Country (2019-2024) & (\$ Millions)
- Table 48. Europe Activated Charcoal Toothpaste Revenue Market Share by Country (2019-2024)
- Table 49. Europe Activated Charcoal Toothpaste Sales by Type (2019-2024) & (K Units)
- Table 50. Europe Activated Charcoal Toothpaste Sales by Application (2019-2024) & (K Units)
- Table 51. Middle East & Africa Activated Charcoal Toothpaste Sales by Country (2019-2024) & (K Units)
- Table 52. Middle East & Africa Activated Charcoal Toothpaste Sales Market Share by Country (2019-2024)
- Table 53. Middle East & Africa Activated Charcoal Toothpaste Revenue by Country (2019-2024) & (\$ Millions)
- Table 54. Middle East & Africa Activated Charcoal Toothpaste Revenue Market Share by Country (2019-2024)
- Table 55. Middle East & Africa Activated Charcoal Toothpaste Sales by Type (2019-2024) & (K Units)
- Table 56. Middle East & Africa Activated Charcoal Toothpaste Sales by Application (2019-2024) & (K Units)
- Table 57. Key Market Drivers & Growth Opportunities of Activated Charcoal Toothpaste
- Table 58. Key Market Challenges & Risks of Activated Charcoal Toothpaste
- Table 59. Key Industry Trends of Activated Charcoal Toothpaste
- Table 60. Activated Charcoal Toothpaste Raw Material
- Table 61. Key Suppliers of Raw Materials
- Table 62. Activated Charcoal Toothpaste Distributors List
- Table 63. Activated Charcoal Toothpaste Customer List
- Table 64. Global Activated Charcoal Toothpaste Sales Forecast by Region (2025-2030) & (K Units)



Table 65. Global Activated Charcoal Toothpaste Revenue Forecast by Region (2025-2030) & (\$ millions)

Table 66. Americas Activated Charcoal Toothpaste Sales Forecast by Country (2025-2030) & (K Units)

Table 67. Americas Activated Charcoal Toothpaste Revenue Forecast by Country (2025-2030) & (\$ millions)

Table 68. APAC Activated Charcoal Toothpaste Sales Forecast by Region (2025-2030) & (K Units)

Table 69. APAC Activated Charcoal Toothpaste Revenue Forecast by Region (2025-2030) & (\$ millions)

Table 70. Europe Activated Charcoal Toothpaste Sales Forecast by Country (2025-2030) & (K Units)

Table 71. Europe Activated Charcoal Toothpaste Revenue Forecast by Country (2025-2030) & (\$ millions)

Table 72. Middle East & Africa Activated Charcoal Toothpaste Sales Forecast by Country (2025-2030) & (K Units)

Table 73. Middle East & Africa Activated Charcoal Toothpaste Revenue Forecast by Country (2025-2030) & (\$ millions)

Table 74. Global Activated Charcoal Toothpaste Sales Forecast by Type (2025-2030) & (K Units)

Table 75. Global Activated Charcoal Toothpaste Revenue Forecast by Type (2025-2030) & (\$ Millions)

Table 76. Global Activated Charcoal Toothpaste Sales Forecast by Application (2025-2030) & (K Units)

Table 77. Global Activated Charcoal Toothpaste Revenue Forecast by Application (2025-2030) & (\$ Millions)

Table 78. Hello Products Basic Information, Activated Charcoal Toothpaste Manufacturing Base, Sales Area and Its Competitors

Table 79. Hello Products Activated Charcoal Toothpaste Product Portfolios and Specifications

Table 80. Hello Products Activated Charcoal Toothpaste Sales (K Units), Revenue (\$ Million), Price (USD/Unit) and Gross Margin (2019-2024)

Table 81. Hello Products Main Business

Table 82. Hello Products Latest Developments

Table 83. Curaprox Basic Information, Activated Charcoal Toothpaste Manufacturing Base, Sales Area and Its Competitors

Table 84. Curaprox Activated Charcoal Toothpaste Product Portfolios and Specifications

Table 85. Curaprox Activated Charcoal Toothpaste Sales (K Units), Revenue (\$ Million),



Price (USD/Unit) and Gross Margin (2019-2024)

Table 86. Curaprox Main Business

Table 87. Curaprox Latest Developments

Table 88. Carbon&Clay Basic Information, Activated Charcoal Toothpaste

Manufacturing Base, Sales Area and Its Competitors

Table 89. Carbon&Clay Activated Charcoal Toothpaste Product Portfolios and Specifications

Table 90. Carbon&Clay Activated Charcoal Toothpaste Sales (K Units), Revenue (\$ Million), Price (USD/Unit) and Gross Margin (2019-2024)

Table 91. Carbon&Clay Main Business

Table 92. Carbon&Clay Latest Developments

Table 93. SCHMIDT'S Basic Information, Activated Charcoal Toothpaste

Manufacturing Base, Sales Area and Its Competitors

Table 94. SCHMIDT'S Activated Charcoal Toothpaste Product Portfolios and Specifications

Table 95. SCHMIDT'S Activated Charcoal Toothpaste Sales (K Units), Revenue (\$

Million), Price (USD/Unit) and Gross Margin (2019-2024)

Table 96. SCHMIDT'S Main Business

Table 97. SCHMIDT'S Latest Developments

Table 98. Carbon Coco Basic Information, Activated Charcoal Toothpaste

Manufacturing Base, Sales Area and Its Competitors

Table 99. Carbon Coco Activated Charcoal Toothpaste Product Portfolios and Specifications

Table 100. Carbon Coco Activated Charcoal Toothpaste Sales (K Units), Revenue (\$ Million), Price (USD/Unit) and Gross Margin (2019-2024)

Table 101. Carbon Coco Main Business

Table 102. Carbon Coco Latest Developments

Table 103. CALI WHITE Basic Information, Activated Charcoal Toothpaste

Manufacturing Base, Sales Area and Its Competitors

Table 104. CALI WHITE Activated Charcoal Toothpaste Product Portfolios and Specifications

Table 105. CALI WHITE Activated Charcoal Toothpaste Sales (K Units), Revenue (\$ Million), Price (USD/Unit) and Gross Margin (2019-2024)

Table 106. CALI WHITE Main Business

Table 107. CALI WHITE Latest Developments

Table 108. FineVine Basic Information, Activated Charcoal Toothpaste Manufacturing

Base, Sales Area and Its Competitors

Table 109. FineVine Activated Charcoal Toothpaste Product Portfolios and Specifications



Table 110. FineVine Activated Charcoal Toothpaste Sales (K Units), Revenue (\$

Million), Price (USD/Unit) and Gross Margin (2019-2024)

Table 111. FineVine Main Business

Table 112. FineVine Latest Developments

Table 113. Moon Oral Care Basic Information, Activated Charcoal Toothpaste

Manufacturing Base, Sales Area and Its Competitors

Table 114. Moon Oral Care Activated Charcoal Toothpaste Product Portfolios and Specifications

Table 115. Moon Oral Care Activated Charcoal Toothpaste Sales (K Units), Revenue (\$

Million), Price (USD/Unit) and Gross Margin (2019-2024)

Table 116. Moon Oral Care Main Business

Table 117. Moon Oral Care Latest Developments

Table 118. Dental Expert Basic Information, Activated Charcoal Toothpaste

Manufacturing Base, Sales Area and Its Competitors

Table 119. Dental Expert Activated Charcoal Toothpaste Product Portfolios and Specifications

Table 120. Dental Expert Activated Charcoal Toothpaste Sales (K Units), Revenue (\$

Million), Price (USD/Unit) and Gross Margin (2019-2024)

Table 121. Dental Expert Main Business

Table 122. Dental Expert Latest Developments

Table 123. ECCO PURE Basic Information, Activated Charcoal Toothpaste

Manufacturing Base, Sales Area and Its Competitors

Table 124. ECCO PURE Activated Charcoal Toothpaste Product Portfolios and Specifications

Table 125. ECCO PURE Activated Charcoal Toothpaste Sales (K Units), Revenue (\$

Million), Price (USD/Unit) and Gross Margin (2019-2024)

Table 126. ECCO PURE Main Business

Table 127. ECCO PURE Latest Developments

Table 128. Trisa Basic Information, Activated Charcoal Toothpaste Manufacturing Base,

Sales Area and Its Competitors

Table 129. Trisa Activated Charcoal Toothpaste Product Portfolios and Specifications

Table 130. Trisa Activated Charcoal Toothpaste Sales (K Units), Revenue (\$ Million),

Price (USD/Unit) and Gross Margin (2019-2024)

Table 131. Trisa Main Business

Table 132. Trisa Latest Developments



List Of Figures

LIST OF FIGURES

- Figure 1. Picture of Activated Charcoal Toothpaste
- Figure 2. Activated Charcoal Toothpaste Report Years Considered
- Figure 3. Research Objectives
- Figure 4. Research Methodology
- Figure 5. Research Process and Data Source
- Figure 6. Global Activated Charcoal Toothpaste Sales Growth Rate 2019-2030 (K Units)
- Figure 7. Global Activated Charcoal Toothpaste Revenue Growth Rate 2019-2030 (\$ Millions)
- Figure 8. Activated Charcoal Toothpaste Sales by Region (2019, 2023 & 2030) & (\$ Millions)
- Figure 9. Product Picture of Whitening Type
- Figure 10. Product Picture of Non-whitening Type
- Figure 11. Global Activated Charcoal Toothpaste Sales Market Share by Type in 2023
- Figure 12. Global Activated Charcoal Toothpaste Revenue Market Share by Type (2019-2024)
- Figure 13. Activated Charcoal Toothpaste Consumed in Home Use
- Figure 14. Global Activated Charcoal Toothpaste Market: Home Use (2019-2024) & (K Units)
- Figure 15. Activated Charcoal Toothpaste Consumed in Business Use
- Figure 16. Global Activated Charcoal Toothpaste Market: Business Use (2019-2024) & (K Units)
- Figure 17. Global Activated Charcoal Toothpaste Sales Market Share by Application (2023)
- Figure 18. Global Activated Charcoal Toothpaste Revenue Market Share by Application in 2023
- Figure 19. Activated Charcoal Toothpaste Sales Market by Company in 2023 (K Units)
- Figure 20. Global Activated Charcoal Toothpaste Sales Market Share by Company in 2023
- Figure 21. Activated Charcoal Toothpaste Revenue Market by Company in 2023 (\$ Million)
- Figure 22. Global Activated Charcoal Toothpaste Revenue Market Share by Company in 2023
- Figure 23. Global Activated Charcoal Toothpaste Sales Market Share by Geographic Region (2019-2024)
- Figure 24. Global Activated Charcoal Toothpaste Revenue Market Share by Geographic



- Region in 2023
- Figure 25. Americas Activated Charcoal Toothpaste Sales 2019-2024 (K Units)
- Figure 26. Americas Activated Charcoal Toothpaste Revenue 2019-2024 (\$ Millions)
- Figure 27. APAC Activated Charcoal Toothpaste Sales 2019-2024 (K Units)
- Figure 28. APAC Activated Charcoal Toothpaste Revenue 2019-2024 (\$ Millions)
- Figure 29. Europe Activated Charcoal Toothpaste Sales 2019-2024 (K Units)
- Figure 30. Europe Activated Charcoal Toothpaste Revenue 2019-2024 (\$ Millions)
- Figure 31. Middle East & Africa Activated Charcoal Toothpaste Sales 2019-2024 (K Units)
- Figure 32. Middle East & Africa Activated Charcoal Toothpaste Revenue 2019-2024 (\$ Millions)
- Figure 33. Americas Activated Charcoal Toothpaste Sales Market Share by Country in 2023
- Figure 34. Americas Activated Charcoal Toothpaste Revenue Market Share by Country in 2023
- Figure 35. Americas Activated Charcoal Toothpaste Sales Market Share by Type (2019-2024)
- Figure 36. Americas Activated Charcoal Toothpaste Sales Market Share by Application (2019-2024)
- Figure 37. United States Activated Charcoal Toothpaste Revenue Growth 2019-2024 (\$ Millions)
- Figure 38. Canada Activated Charcoal Toothpaste Revenue Growth 2019-2024 (\$ Millions)
- Figure 39. Mexico Activated Charcoal Toothpaste Revenue Growth 2019-2024 (\$ Millions)
- Figure 40. Brazil Activated Charcoal Toothpaste Revenue Growth 2019-2024 (\$ Millions)
- Figure 41. APAC Activated Charcoal Toothpaste Sales Market Share by Region in 2023
- Figure 42. APAC Activated Charcoal Toothpaste Revenue Market Share by Regions in 2023
- Figure 43. APAC Activated Charcoal Toothpaste Sales Market Share by Type (2019-2024)
- Figure 44. APAC Activated Charcoal Toothpaste Sales Market Share by Application (2019-2024)
- Figure 45. China Activated Charcoal Toothpaste Revenue Growth 2019-2024 (\$ Millions)
- Figure 46. Japan Activated Charcoal Toothpaste Revenue Growth 2019-2024 (\$ Millions)
- Figure 47. South Korea Activated Charcoal Toothpaste Revenue Growth 2019-2024 (\$



Millions)

- Figure 48. Southeast Asia Activated Charcoal Toothpaste Revenue Growth 2019-2024 (\$ Millions)
- Figure 49. India Activated Charcoal Toothpaste Revenue Growth 2019-2024 (\$ Millions)
- Figure 50. Australia Activated Charcoal Toothpaste Revenue Growth 2019-2024 (\$ Millions)
- Figure 51. China Taiwan Activated Charcoal Toothpaste Revenue Growth 2019-2024 (\$ Millions)
- Figure 52. Europe Activated Charcoal Toothpaste Sales Market Share by Country in 2023
- Figure 53. Europe Activated Charcoal Toothpaste Revenue Market Share by Country in 2023
- Figure 54. Europe Activated Charcoal Toothpaste Sales Market Share by Type (2019-2024)
- Figure 55. Europe Activated Charcoal Toothpaste Sales Market Share by Application (2019-2024)
- Figure 56. Germany Activated Charcoal Toothpaste Revenue Growth 2019-2024 (\$ Millions)
- Figure 57. France Activated Charcoal Toothpaste Revenue Growth 2019-2024 (\$ Millions)
- Figure 58. UK Activated Charcoal Toothpaste Revenue Growth 2019-2024 (\$ Millions)
- Figure 59. Italy Activated Charcoal Toothpaste Revenue Growth 2019-2024 (\$ Millions)
- Figure 60. Russia Activated Charcoal Toothpaste Revenue Growth 2019-2024 (\$ Millions)
- Figure 61. Middle East & Africa Activated Charcoal Toothpaste Sales Market Share by Country in 2023
- Figure 62. Middle East & Africa Activated Charcoal Toothpaste Revenue Market Share by Country in 2023
- Figure 63. Middle East & Africa Activated Charcoal Toothpaste Sales Market Share by Type (2019-2024)
- Figure 64. Middle East & Africa Activated Charcoal Toothpaste Sales Market Share by Application (2019-2024)
- Figure 65. Egypt Activated Charcoal Toothpaste Revenue Growth 2019-2024 (\$ Millions)
- Figure 66. South Africa Activated Charcoal Toothpaste Revenue Growth 2019-2024 (\$ Millions)
- Figure 67. Israel Activated Charcoal Toothpaste Revenue Growth 2019-2024 (\$ Millions)
- Figure 68. Turkey Activated Charcoal Toothpaste Revenue Growth 2019-2024 (\$



Millions)

Figure 69. GCC Country Activated Charcoal Toothpaste Revenue Growth 2019-2024 (\$ Millions)

Figure 70. Manufacturing Cost Structure Analysis of Activated Charcoal Toothpaste in 2023

Figure 71. Manufacturing Process Analysis of Activated Charcoal Toothpaste

Figure 72. Industry Chain Structure of Activated Charcoal Toothpaste

Figure 73. Channels of Distribution

Figure 74. Global Activated Charcoal Toothpaste Sales Market Forecast by Region (2025-2030)

Figure 75. Global Activated Charcoal Toothpaste Revenue Market Share Forecast by Region (2025-2030)

Figure 76. Global Activated Charcoal Toothpaste Sales Market Share Forecast by Type (2025-2030)

Figure 77. Global Activated Charcoal Toothpaste Revenue Market Share Forecast by Type (2025-2030)

Figure 78. Global Activated Charcoal Toothpaste Sales Market Share Forecast by Application (2025-2030)

Figure 79. Global Activated Charcoal Toothpaste Revenue Market Share Forecast by Application (2025-2030)



I would like to order

Product name: Global Activated Charcoal Toothpaste Market Growth 2024-2030

Product link: https://marketpublishers.com/r/G31C380C6045EN.html

Price: US\$ 3,660.00 (Single User License / Electronic Delivery)

If you want to order Corporate License or Hard Copy, please, contact our Customer

Service:

info@marketpublishers.com

Payment

To pay by Credit Card (Visa, MasterCard, American Express, PayPal), please, click button on product page https://marketpublishers.com/r/G31C380C6045EN.html

To pay by Wire Transfer, please, fill in your contact details in the form below:

First name:	
Last name:	
Email:	
Company:	
Address:	
City:	
Zip code:	
Country:	
Tel:	
Fax:	
Your message:	
	**All fields are required
	Custumer signature

Please, note that by ordering from marketpublishers.com you are agreeing to our Terms & Conditions at https://marketpublishers.com/docs/terms.html

To place an order via fax simply print this form, fill in the information below and fax the completed form to +44 20 7900 3970