

# Global Acrylic Spa Tubs Market Growth 2024-2030

https://marketpublishers.com/r/G2D4115D82E0EN.html

Date: June 2024

Pages: 108

Price: US\$ 3,660.00 (Single User License)

ID: G2D4115D82E0EN

# **Abstracts**

The report requires updating with new data and is sent in 48 hours after order is placed.

According to our LPI (LP Information) latest study, the global Acrylic Spa Tubs market size was valued at US\$ million in 2023. With growing demand in downstream market, the Acrylic Spa Tubs is forecast to a readjusted size of US\$ million by 2030 with a CAGR of % during review period.

The research report highlights the growth potential of the global Acrylic Spa Tubs market. Acrylic Spa Tubs are expected to show stable growth in the future market. However, product differentiation, reducing costs, and supply chain optimization remain crucial for the widespread adoption of Acrylic Spa Tubs. Market players need to invest in research and development, forge strategic partnerships, and align their offerings with evolving consumer preferences to capitalize on the immense opportunities presented by the Acrylic Spa Tubs market.

Asia-Pacific is the fastest growing market.

Key Features:

The report on Acrylic Spa Tubs market reflects various aspects and provide valuable insights into the industry.

Market Size and Growth: The research report provide an overview of the current size and growth of the Acrylic Spa Tubs market. It may include historical data, market segmentation by Type (e.g., Small Hot Tub, Medium Hot Tub), and regional breakdowns.

Market Drivers and Challenges: The report can identify and analyse the factors driving



the growth of the Acrylic Spa Tubs market, such as government regulations, environmental concerns, technological advancements, and changing consumer preferences. It can also highlight the challenges faced by the industry, including infrastructure limitations, range anxiety, and high upfront costs.

Competitive Landscape: The research report provides analysis of the competitive landscape within the Acrylic Spa Tubs market. It includes profiles of key players, their market share, strategies, and product offerings. The report can also highlight emerging players and their potential impact on the market.

Technological Developments: The research report can delve into the latest technological developments in the Acrylic Spa Tubs industry. This include advancements in Acrylic Spa Tubs technology, Acrylic Spa Tubs new entrants, Acrylic Spa Tubs new investment, and other innovations that are shaping the future of Acrylic Spa Tubs.

Downstream Procumbent Preference: The report can shed light on customer procumbent behaviour and adoption trends in the Acrylic Spa Tubs market. It includes factors influencing customer 'purchasing decisions, preferences for Acrylic Spa Tubs product.

Government Policies and Incentives: The research report analyse the impact of government policies and incentives on the Acrylic Spa Tubs market. This may include an assessment of regulatory frameworks, subsidies, tax incentives, and other measures aimed at promoting Acrylic Spa Tubs market. The report also evaluates the effectiveness of these policies in driving market growth.

Environmental Impact and Sustainability: The research report assess the environmental impact and sustainability aspects of the Acrylic Spa Tubs market.

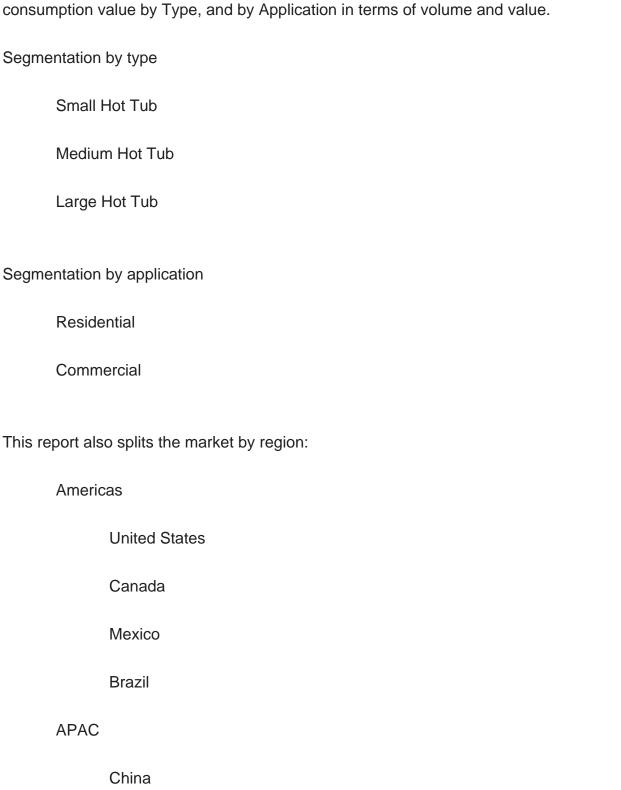
Market Forecasts and Future Outlook: Based on the analysis conducted, the research report provide market forecasts and outlook for the Acrylic Spa Tubs industry. This includes projections of market size, growth rates, regional trends, and predictions on technological advancements and policy developments.

Recommendations and Opportunities: The report conclude with recommendations for industry stakeholders, policymakers, and investors. It highlights potential opportunities for market players to capitalize on emerging trends, overcome challenges, and contribute to the growth and development of the Acrylic Spa Tubs market.

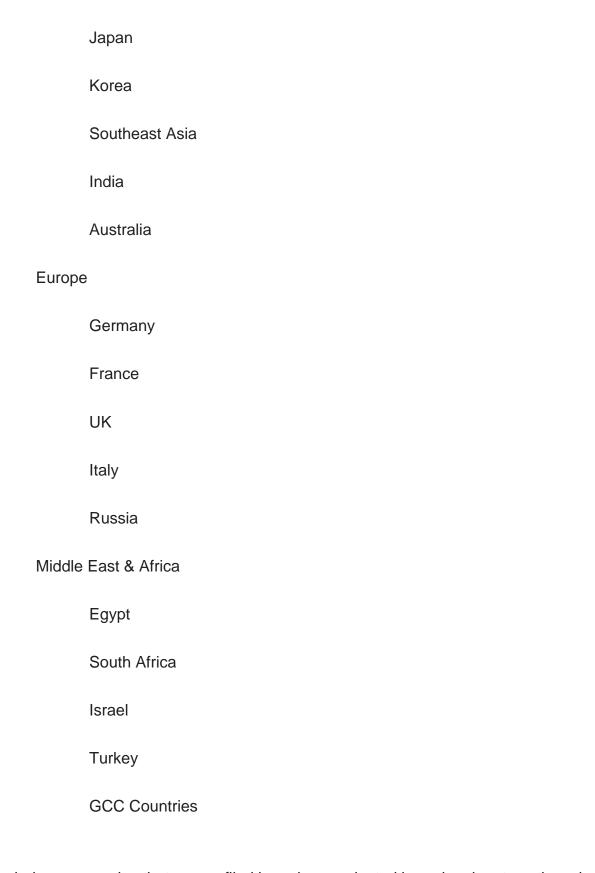


# Market Segmentation:

Acrylic Spa Tubs market is split by Type and by Application. For the period 2019-2030, the growth among segments provides accurate calculations and forecasts for consumption value by Type, and by Application in terms of volume and value.

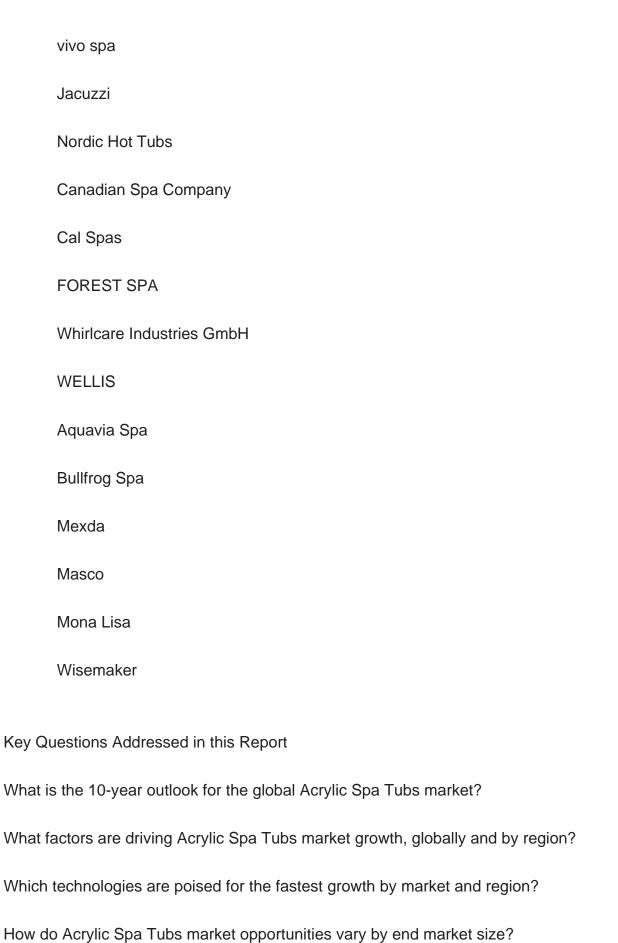






The below companies that are profiled have been selected based on inputs gathered from primary experts and analyzing the company's coverage, product portfolio, its market penetration.







How does Acrylic Spa Tubs break out type, application?



# **Contents**

### 1 SCOPE OF THE REPORT

- 1.1 Market Introduction
- 1.2 Years Considered
- 1.3 Research Objectives
- 1.4 Market Research Methodology
- 1.5 Research Process and Data Source
- 1.6 Economic Indicators
- 1.7 Currency Considered
- 1.8 Market Estimation Caveats

#### 2 EXECUTIVE SUMMARY

- 2.1 World Market Overview
  - 2.1.1 Global Acrylic Spa Tubs Annual Sales 2019-2030
- 2.1.2 World Current & Future Analysis for Acrylic Spa Tubs by Geographic Region, 2019, 2023 & 2030
- 2.1.3 World Current & Future Analysis for Acrylic Spa Tubs by Country/Region, 2019, 2023 & 2030
- 2.2 Acrylic Spa Tubs Segment by Type
  - 2.2.1 Small Hot Tub
  - 2.2.2 Medium Hot Tub
  - 2.2.3 Large Hot Tub
- 2.3 Acrylic Spa Tubs Sales by Type
  - 2.3.1 Global Acrylic Spa Tubs Sales Market Share by Type (2019-2024)
  - 2.3.2 Global Acrylic Spa Tubs Revenue and Market Share by Type (2019-2024)
  - 2.3.3 Global Acrylic Spa Tubs Sale Price by Type (2019-2024)
- 2.4 Acrylic Spa Tubs Segment by Application
  - 2.4.1 Residential
  - 2.4.2 Commercial
- 2.5 Acrylic Spa Tubs Sales by Application
  - 2.5.1 Global Acrylic Spa Tubs Sale Market Share by Application (2019-2024)
  - 2.5.2 Global Acrylic Spa Tubs Revenue and Market Share by Application (2019-2024)
  - 2.5.3 Global Acrylic Spa Tubs Sale Price by Application (2019-2024)

#### 3 GLOBAL ACRYLIC SPA TUBS BY COMPANY



- 3.1 Global Acrylic Spa Tubs Breakdown Data by Company
  - 3.1.1 Global Acrylic Spa Tubs Annual Sales by Company (2019-2024)
- 3.1.2 Global Acrylic Spa Tubs Sales Market Share by Company (2019-2024)
- 3.2 Global Acrylic Spa Tubs Annual Revenue by Company (2019-2024)
  - 3.2.1 Global Acrylic Spa Tubs Revenue by Company (2019-2024)
  - 3.2.2 Global Acrylic Spa Tubs Revenue Market Share by Company (2019-2024)
- 3.3 Global Acrylic Spa Tubs Sale Price by Company
- 3.4 Key Manufacturers Acrylic Spa Tubs Producing Area Distribution, Sales Area, Product Type
  - 3.4.1 Key Manufacturers Acrylic Spa Tubs Product Location Distribution
  - 3.4.2 Players Acrylic Spa Tubs Products Offered
- 3.5 Market Concentration Rate Analysis
  - 3.5.1 Competition Landscape Analysis
  - 3.5.2 Concentration Ratio (CR3, CR5 and CR10) & (2019-2024)
- 3.6 New Products and Potential Entrants
- 3.7 Mergers & Acquisitions, Expansion

# 4 WORLD HISTORIC REVIEW FOR ACRYLIC SPA TUBS BY GEOGRAPHIC REGION

- 4.1 World Historic Acrylic Spa Tubs Market Size by Geographic Region (2019-2024)
  - 4.1.1 Global Acrylic Spa Tubs Annual Sales by Geographic Region (2019-2024)
- 4.1.2 Global Acrylic Spa Tubs Annual Revenue by Geographic Region (2019-2024)
- 4.2 World Historic Acrylic Spa Tubs Market Size by Country/Region (2019-2024)
  - 4.2.1 Global Acrylic Spa Tubs Annual Sales by Country/Region (2019-2024)
  - 4.2.2 Global Acrylic Spa Tubs Annual Revenue by Country/Region (2019-2024)
- 4.3 Americas Acrylic Spa Tubs Sales Growth
- 4.4 APAC Acrylic Spa Tubs Sales Growth
- 4.5 Europe Acrylic Spa Tubs Sales Growth
- 4.6 Middle East & Africa Acrylic Spa Tubs Sales Growth

#### **5 AMERICAS**

- 5.1 Americas Acrylic Spa Tubs Sales by Country
  - 5.1.1 Americas Acrylic Spa Tubs Sales by Country (2019-2024)
  - 5.1.2 Americas Acrylic Spa Tubs Revenue by Country (2019-2024)
- 5.2 Americas Acrylic Spa Tubs Sales by Type
- 5.3 Americas Acrylic Spa Tubs Sales by Application
- 5.4 United States



- 5.5 Canada
- 5.6 Mexico
- 5.7 Brazil

#### 6 APAC

- 6.1 APAC Acrylic Spa Tubs Sales by Region
  - 6.1.1 APAC Acrylic Spa Tubs Sales by Region (2019-2024)
  - 6.1.2 APAC Acrylic Spa Tubs Revenue by Region (2019-2024)
- 6.2 APAC Acrylic Spa Tubs Sales by Type
- 6.3 APAC Acrylic Spa Tubs Sales by Application
- 6.4 China
- 6.5 Japan
- 6.6 South Korea
- 6.7 Southeast Asia
- 6.8 India
- 6.9 Australia
- 6.10 China Taiwan

#### **7 EUROPE**

- 7.1 Europe Acrylic Spa Tubs by Country
  - 7.1.1 Europe Acrylic Spa Tubs Sales by Country (2019-2024)
- 7.1.2 Europe Acrylic Spa Tubs Revenue by Country (2019-2024)
- 7.2 Europe Acrylic Spa Tubs Sales by Type
- 7.3 Europe Acrylic Spa Tubs Sales by Application
- 7.4 Germany
- 7.5 France
- 7.6 UK
- 7.7 Italy
- 7.8 Russia

#### **8 MIDDLE EAST & AFRICA**

- 8.1 Middle East & Africa Acrylic Spa Tubs by Country
- 8.1.1 Middle East & Africa Acrylic Spa Tubs Sales by Country (2019-2024)
- 8.1.2 Middle East & Africa Acrylic Spa Tubs Revenue by Country (2019-2024)
- 8.2 Middle East & Africa Acrylic Spa Tubs Sales by Type
- 8.3 Middle East & Africa Acrylic Spa Tubs Sales by Application



- 8.4 Egypt
- 8.5 South Africa
- 8.6 Israel
- 8.7 Turkey
- 8.8 GCC Countries

### 9 MARKET DRIVERS, CHALLENGES AND TRENDS

- 9.1 Market Drivers & Growth Opportunities
- 9.2 Market Challenges & Risks
- 9.3 Industry Trends

#### 10 MANUFACTURING COST STRUCTURE ANALYSIS

- 10.1 Raw Material and Suppliers
- 10.2 Manufacturing Cost Structure Analysis of Acrylic Spa Tubs
- 10.3 Manufacturing Process Analysis of Acrylic Spa Tubs
- 10.4 Industry Chain Structure of Acrylic Spa Tubs

#### 11 MARKETING, DISTRIBUTORS AND CUSTOMER

- 11.1 Sales Channel
  - 11.1.1 Direct Channels
- 11.1.2 Indirect Channels
- 11.2 Acrylic Spa Tubs Distributors
- 11.3 Acrylic Spa Tubs Customer

# 12 WORLD FORECAST REVIEW FOR ACRYLIC SPA TUBS BY GEOGRAPHIC REGION

- 12.1 Global Acrylic Spa Tubs Market Size Forecast by Region
  - 12.1.1 Global Acrylic Spa Tubs Forecast by Region (2025-2030)
  - 12.1.2 Global Acrylic Spa Tubs Annual Revenue Forecast by Region (2025-2030)
- 12.2 Americas Forecast by Country
- 12.3 APAC Forecast by Region
- 12.4 Europe Forecast by Country
- 12.5 Middle East & Africa Forecast by Country
- 12.6 Global Acrylic Spa Tubs Forecast by Type
- 12.7 Global Acrylic Spa Tubs Forecast by Application



#### 13 KEY PLAYERS ANALYSIS

1	٠,	1	\ /!\ /^	$\alpha \alpha \alpha$
	_		V/IV/I	<b>N11</b>
	$\circ$ .		vivo	SPU

- 13.1.1 vivo spa Company Information
- 13.1.2 vivo spa Acrylic Spa Tubs Product Portfolios and Specifications
- 13.1.3 vivo spa Acrylic Spa Tubs Sales, Revenue, Price and Gross Margin (2019-2024)
  - 13.1.4 vivo spa Main Business Overview
  - 13.1.5 vivo spa Latest Developments
- 13.2 Jacuzzi
- 13.2.1 Jacuzzi Company Information
- 13.2.2 Jacuzzi Acrylic Spa Tubs Product Portfolios and Specifications
- 13.2.3 Jacuzzi Acrylic Spa Tubs Sales, Revenue, Price and Gross Margin (2019-2024)
- 13.2.4 Jacuzzi Main Business Overview
- 13.2.5 Jacuzzi Latest Developments
- 13.3 Nordic Hot Tubs
  - 13.3.1 Nordic Hot Tubs Company Information
  - 13.3.2 Nordic Hot Tubs Acrylic Spa Tubs Product Portfolios and Specifications
- 13.3.3 Nordic Hot Tubs Acrylic Spa Tubs Sales, Revenue, Price and Gross Margin (2019-2024)
  - 13.3.4 Nordic Hot Tubs Main Business Overview
  - 13.3.5 Nordic Hot Tubs Latest Developments
- 13.4 Canadian Spa Company
  - 13.4.1 Canadian Spa Company Company Information
  - 13.4.2 Canadian Spa Company Acrylic Spa Tubs Product Portfolios and Specifications
- 13.4.3 Canadian Spa Company Acrylic Spa Tubs Sales, Revenue, Price and Gross Margin (2019-2024)
  - 13.4.4 Canadian Spa Company Main Business Overview
  - 13.4.5 Canadian Spa Company Latest Developments
- 13.5 Cal Spas
  - 13.5.1 Cal Spas Company Information
  - 13.5.2 Cal Spas Acrylic Spa Tubs Product Portfolios and Specifications
- 13.5.3 Cal Spas Acrylic Spa Tubs Sales, Revenue, Price and Gross Margin (2019-2024)
  - 13.5.4 Cal Spas Main Business Overview
  - 13.5.5 Cal Spas Latest Developments
- 13.6 FOREST SPA
- 13.6.1 FOREST SPA Company Information



- 13.6.2 FOREST SPA Acrylic Spa Tubs Product Portfolios and Specifications
- 13.6.3 FOREST SPA Acrylic Spa Tubs Sales, Revenue, Price and Gross Margin (2019-2024)
  - 13.6.4 FOREST SPA Main Business Overview
  - 13.6.5 FOREST SPA Latest Developments
- 13.7 Whirlcare Industries GmbH
  - 13.7.1 Whirlcare Industries GmbH Company Information
- 13.7.2 Whirlcare Industries GmbH Acrylic Spa Tubs Product Portfolios and Specifications
- 13.7.3 Whirlcare Industries GmbH Acrylic Spa Tubs Sales, Revenue, Price and Gross Margin (2019-2024)
  - 13.7.4 Whirlcare Industries GmbH Main Business Overview
  - 13.7.5 Whirlcare Industries GmbH Latest Developments
- **13.8 WELLIS** 
  - 13.8.1 WELLIS Company Information
  - 13.8.2 WELLIS Acrylic Spa Tubs Product Portfolios and Specifications
- 13.8.3 WELLIS Acrylic Spa Tubs Sales, Revenue, Price and Gross Margin (2019-2024)
  - 13.8.4 WELLIS Main Business Overview
  - 13.8.5 WELLIS Latest Developments
- 13.9 Aquavia Spa
  - 13.9.1 Aquavia Spa Company Information
  - 13.9.2 Aquavia Spa Acrylic Spa Tubs Product Portfolios and Specifications
- 13.9.3 Aquavia Spa Acrylic Spa Tubs Sales, Revenue, Price and Gross Margin (2019-2024)
  - 13.9.4 Aquavia Spa Main Business Overview
  - 13.9.5 Aquavia Spa Latest Developments
- 13.10 Bullfrog Spa
  - 13.10.1 Bullfrog Spa Company Information
  - 13.10.2 Bullfrog Spa Acrylic Spa Tubs Product Portfolios and Specifications
- 13.10.3 Bullfrog Spa Acrylic Spa Tubs Sales, Revenue, Price and Gross Margin (2019-2024)
  - 13.10.4 Bullfrog Spa Main Business Overview
  - 13.10.5 Bullfrog Spa Latest Developments
- 13.11 Mexda
  - 13.11.1 Mexda Company Information
  - 13.11.2 Mexda Acrylic Spa Tubs Product Portfolios and Specifications
- 13.11.3 Mexda Acrylic Spa Tubs Sales, Revenue, Price and Gross Margin (2019-2024)



- 13.11.4 Mexda Main Business Overview
- 13.11.5 Mexda Latest Developments
- 13.12 Masco
  - 13.12.1 Masco Company Information
  - 13.12.2 Masco Acrylic Spa Tubs Product Portfolios and Specifications
- 13.12.3 Masco Acrylic Spa Tubs Sales, Revenue, Price and Gross Margin (2019-2024)
  - 13.12.4 Masco Main Business Overview
  - 13.12.5 Masco Latest Developments
- 13.13 Mona Lisa
  - 13.13.1 Mona Lisa Company Information
  - 13.13.2 Mona Lisa Acrylic Spa Tubs Product Portfolios and Specifications
- 13.13.3 Mona Lisa Acrylic Spa Tubs Sales, Revenue, Price and Gross Margin (2019-2024)
  - 13.13.4 Mona Lisa Main Business Overview
  - 13.13.5 Mona Lisa Latest Developments
- 13.14 Wisemaker
  - 13.14.1 Wisemaker Company Information
  - 13.14.2 Wisemaker Acrylic Spa Tubs Product Portfolios and Specifications
- 13.14.3 Wisemaker Acrylic Spa Tubs Sales, Revenue, Price and Gross Margin (2019-2024)
  - 13.14.4 Wisemaker Main Business Overview
  - 13.14.5 Wisemaker Latest Developments

#### 14 RESEARCH FINDINGS AND CONCLUSION



# **List Of Tables**

#### LIST OF TABLES

- Table 1. Acrylic Spa Tubs Annual Sales CAGR by Geographic Region (2019, 2023 & 2030) & (\$ millions)
- Table 2. Acrylic Spa Tubs Annual Sales CAGR by Country/Region (2019, 2023 & 2030) & (\$ millions)
- Table 3. Major Players of Small Hot Tub
- Table 4. Major Players of Medium Hot Tub
- Table 5. Major Players of Large Hot Tub
- Table 6. Global Acrylic Spa Tubs Sales by Type (2019-2024) & (K Units)
- Table 7. Global Acrylic Spa Tubs Sales Market Share by Type (2019-2024)
- Table 8. Global Acrylic Spa Tubs Revenue by Type (2019-2024) & (\$ million)
- Table 9. Global Acrylic Spa Tubs Revenue Market Share by Type (2019-2024)
- Table 10. Global Acrylic Spa Tubs Sale Price by Type (2019-2024) & (US\$/Unit)
- Table 11. Global Acrylic Spa Tubs Sales by Application (2019-2024) & (K Units)
- Table 12. Global Acrylic Spa Tubs Sales Market Share by Application (2019-2024)
- Table 13. Global Acrylic Spa Tubs Revenue by Application (2019-2024)
- Table 14. Global Acrylic Spa Tubs Revenue Market Share by Application (2019-2024)
- Table 15. Global Acrylic Spa Tubs Sale Price by Application (2019-2024) & (US\$/Unit)
- Table 16. Global Acrylic Spa Tubs Sales by Company (2019-2024) & (K Units)
- Table 17. Global Acrylic Spa Tubs Sales Market Share by Company (2019-2024)
- Table 18. Global Acrylic Spa Tubs Revenue by Company (2019-2024) (\$ Millions)
- Table 19. Global Acrylic Spa Tubs Revenue Market Share by Company (2019-2024)
- Table 20. Global Acrylic Spa Tubs Sale Price by Company (2019-2024) & (US\$/Unit)
- Table 21. Key Manufacturers Acrylic Spa Tubs Producing Area Distribution and Sales Area
- Table 22. Players Acrylic Spa Tubs Products Offered
- Table 23. Acrylic Spa Tubs Concentration Ratio (CR3, CR5 and CR10) & (2019-2024)
- Table 24. New Products and Potential Entrants
- Table 25. Mergers & Acquisitions, Expansion
- Table 26. Global Acrylic Spa Tubs Sales by Geographic Region (2019-2024) & (K Units)
- Table 27. Global Acrylic Spa Tubs Sales Market Share Geographic Region (2019-2024)
- Table 28. Global Acrylic Spa Tubs Revenue by Geographic Region (2019-2024) & (\$ millions)
- Table 29. Global Acrylic Spa Tubs Revenue Market Share by Geographic Region (2019-2024)
- Table 30. Global Acrylic Spa Tubs Sales by Country/Region (2019-2024) & (K Units)



- Table 31. Global Acrylic Spa Tubs Sales Market Share by Country/Region (2019-2024)
- Table 32. Global Acrylic Spa Tubs Revenue by Country/Region (2019-2024) & (\$ millions)
- Table 33. Global Acrylic Spa Tubs Revenue Market Share by Country/Region (2019-2024)
- Table 34. Americas Acrylic Spa Tubs Sales by Country (2019-2024) & (K Units)
- Table 35. Americas Acrylic Spa Tubs Sales Market Share by Country (2019-2024)
- Table 36. Americas Acrylic Spa Tubs Revenue by Country (2019-2024) & (\$ Millions)
- Table 37. Americas Acrylic Spa Tubs Revenue Market Share by Country (2019-2024)
- Table 38. Americas Acrylic Spa Tubs Sales by Type (2019-2024) & (K Units)
- Table 39. Americas Acrylic Spa Tubs Sales by Application (2019-2024) & (K Units)
- Table 40. APAC Acrylic Spa Tubs Sales by Region (2019-2024) & (K Units)
- Table 41. APAC Acrylic Spa Tubs Sales Market Share by Region (2019-2024)
- Table 42. APAC Acrylic Spa Tubs Revenue by Region (2019-2024) & (\$ Millions)
- Table 43. APAC Acrylic Spa Tubs Revenue Market Share by Region (2019-2024)
- Table 44. APAC Acrylic Spa Tubs Sales by Type (2019-2024) & (K Units)
- Table 45. APAC Acrylic Spa Tubs Sales by Application (2019-2024) & (K Units)
- Table 46. Europe Acrylic Spa Tubs Sales by Country (2019-2024) & (K Units)
- Table 47. Europe Acrylic Spa Tubs Sales Market Share by Country (2019-2024)
- Table 48. Europe Acrylic Spa Tubs Revenue by Country (2019-2024) & (\$ Millions)
- Table 49. Europe Acrylic Spa Tubs Revenue Market Share by Country (2019-2024)
- Table 50. Europe Acrylic Spa Tubs Sales by Type (2019-2024) & (K Units)
- Table 51. Europe Acrylic Spa Tubs Sales by Application (2019-2024) & (K Units)
- Table 52. Middle East & Africa Acrylic Spa Tubs Sales by Country (2019-2024) & (K Units)
- Table 53. Middle East & Africa Acrylic Spa Tubs Sales Market Share by Country (2019-2024)
- Table 54. Middle East & Africa Acrylic Spa Tubs Revenue by Country (2019-2024) & (\$ Millions)
- Table 55. Middle East & Africa Acrylic Spa Tubs Revenue Market Share by Country (2019-2024)
- Table 56. Middle East & Africa Acrylic Spa Tubs Sales by Type (2019-2024) & (K Units)
- Table 57. Middle East & Africa Acrylic Spa Tubs Sales by Application (2019-2024) & (K Units)
- Table 58. Key Market Drivers & Growth Opportunities of Acrylic Spa Tubs
- Table 59. Key Market Challenges & Risks of Acrylic Spa Tubs
- Table 60. Key Industry Trends of Acrylic Spa Tubs
- Table 61. Acrylic Spa Tubs Raw Material
- Table 62. Key Suppliers of Raw Materials



- Table 63. Acrylic Spa Tubs Distributors List
- Table 64. Acrylic Spa Tubs Customer List
- Table 65. Global Acrylic Spa Tubs Sales Forecast by Region (2025-2030) & (K Units)
- Table 66. Global Acrylic Spa Tubs Revenue Forecast by Region (2025-2030) & (\$ millions)
- Table 67. Americas Acrylic Spa Tubs Sales Forecast by Country (2025-2030) & (K Units)
- Table 68. Americas Acrylic Spa Tubs Revenue Forecast by Country (2025-2030) & (\$ millions)
- Table 69. APAC Acrylic Spa Tubs Sales Forecast by Region (2025-2030) & (K Units)
- Table 70. APAC Acrylic Spa Tubs Revenue Forecast by Region (2025-2030) & (\$ millions)
- Table 71. Europe Acrylic Spa Tubs Sales Forecast by Country (2025-2030) & (K Units)
- Table 72. Europe Acrylic Spa Tubs Revenue Forecast by Country (2025-2030) & (\$ millions)
- Table 73. Middle East & Africa Acrylic Spa Tubs Sales Forecast by Country (2025-2030) & (K Units)
- Table 74. Middle East & Africa Acrylic Spa Tubs Revenue Forecast by Country (2025-2030) & (\$ millions)
- Table 75. Global Acrylic Spa Tubs Sales Forecast by Type (2025-2030) & (K Units)
- Table 76. Global Acrylic Spa Tubs Revenue Forecast by Type (2025-2030) & (\$ Millions)
- Table 77. Global Acrylic Spa Tubs Sales Forecast by Application (2025-2030) & (K Units)
- Table 78. Global Acrylic Spa Tubs Revenue Forecast by Application (2025-2030) & (\$ Millions)
- Table 79. vivo spa Basic Information, Acrylic Spa Tubs Manufacturing Base, Sales Area and Its Competitors
- Table 80. vivo spa Acrylic Spa Tubs Product Portfolios and Specifications
- Table 81. vivo spa Acrylic Spa Tubs Sales (K Units), Revenue (\$ Million), Price (US\$/Unit) and Gross Margin (2019-2024)
- Table 82. vivo spa Main Business
- Table 83. vivo spa Latest Developments
- Table 84. Jacuzzi Basic Information, Acrylic Spa Tubs Manufacturing Base, Sales Area and Its Competitors
- Table 85. Jacuzzi Acrylic Spa Tubs Product Portfolios and Specifications
- Table 86. Jacuzzi Acrylic Spa Tubs Sales (K Units), Revenue (\$ Million), Price (US\$/Unit) and Gross Margin (2019-2024)
- Table 87. Jacuzzi Main Business



Table 88. Jacuzzi Latest Developments

Table 89. Nordic Hot Tubs Basic Information, Acrylic Spa Tubs Manufacturing Base, Sales Area and Its Competitors

Table 90. Nordic Hot Tubs Acrylic Spa Tubs Product Portfolios and Specifications

Table 91. Nordic Hot Tubs Acrylic Spa Tubs Sales (K Units), Revenue (\$ Million), Price (US\$/Unit) and Gross Margin (2019-2024)

Table 92. Nordic Hot Tubs Main Business

Table 93. Nordic Hot Tubs Latest Developments

Table 94. Canadian Spa Company Basic Information, Acrylic Spa Tubs Manufacturing Base, Sales Area and Its Competitors

Table 95. Canadian Spa Company Acrylic Spa Tubs Product Portfolios and Specifications

Table 96. Canadian Spa Company Acrylic Spa Tubs Sales (K Units), Revenue (\$ Million), Price (US\$/Unit) and Gross Margin (2019-2024)

Table 97. Canadian Spa Company Main Business

Table 98. Canadian Spa Company Latest Developments

Table 99. Cal Spas Basic Information, Acrylic Spa Tubs Manufacturing Base, Sales Area and Its Competitors

Table 100. Cal Spas Acrylic Spa Tubs Product Portfolios and Specifications

Table 101. Cal Spas Acrylic Spa Tubs Sales (K Units), Revenue (\$ Million), Price (US\$/Unit) and Gross Margin (2019-2024)

Table 102. Cal Spas Main Business

Table 103. Cal Spas Latest Developments

Table 104. FOREST SPA Basic Information, Acrylic Spa Tubs Manufacturing Base,

Sales Area and Its Competitors

Table 105. FOREST SPA Acrylic Spa Tubs Product Portfolios and Specifications

Table 106. FOREST SPA Acrylic Spa Tubs Sales (K Units), Revenue (\$ Million), Price (US\$/Unit) and Gross Margin (2019-2024)

Table 107. FOREST SPA Main Business

Table 108. FOREST SPA Latest Developments

Table 109. Whirlcare Industries GmbH Basic Information, Acrylic Spa Tubs

Manufacturing Base, Sales Area and Its Competitors

Table 110. Whirlcare Industries GmbH Acrylic Spa Tubs Product Portfolios and Specifications

Table 111. Whirlcare Industries GmbH Acrylic Spa Tubs Sales (K Units), Revenue (\$

Million), Price (US\$/Unit) and Gross Margin (2019-2024)

Table 112. Whirlcare Industries GmbH Main Business

Table 113. Whirlcare Industries GmbH Latest Developments

Table 114. WELLIS Basic Information, Acrylic Spa Tubs Manufacturing Base, Sales



# Area and Its Competitors

Table 115. WELLIS Acrylic Spa Tubs Product Portfolios and Specifications

Table 116. WELLIS Acrylic Spa Tubs Sales (K Units), Revenue (\$ Million), Price

(US\$/Unit) and Gross Margin (2019-2024)

Table 117. WELLIS Main Business

Table 118. WELLIS Latest Developments

Table 119. Aquavia Spa Basic Information, Acrylic Spa Tubs Manufacturing Base, Sales Area and Its Competitors

Table 120. Aquavia Spa Acrylic Spa Tubs Product Portfolios and Specifications

Table 121. Aquavia Spa Acrylic Spa Tubs Sales (K Units), Revenue (\$ Million), Price

(US\$/Unit) and Gross Margin (2019-2024)

Table 122. Aquavia Spa Main Business

Table 123. Aquavia Spa Latest Developments

Table 124. Bullfrog Spa Basic Information, Acrylic Spa Tubs Manufacturing Base, Sales Area and Its Competitors

Table 125. Bullfrog Spa Acrylic Spa Tubs Product Portfolios and Specifications

Table 126. Bullfrog Spa Acrylic Spa Tubs Sales (K Units), Revenue (\$ Million), Price

(US\$/Unit) and Gross Margin (2019-2024)

Table 127. Bullfrog Spa Main Business

Table 128. Bullfrog Spa Latest Developments

Table 129. Mexda Basic Information, Acrylic Spa Tubs Manufacturing Base, Sales Area and Its Competitors

Table 130. Mexda Acrylic Spa Tubs Product Portfolios and Specifications

Table 131. Mexda Acrylic Spa Tubs Sales (K Units), Revenue (\$ Million), Price

(US\$/Unit) and Gross Margin (2019-2024)

Table 132. Mexda Main Business

Table 133. Mexda Latest Developments

Table 134. Masco Basic Information, Acrylic Spa Tubs Manufacturing Base, Sales Area and Its Competitors

Table 135. Masco Acrylic Spa Tubs Product Portfolios and Specifications

Table 136. Masco Acrylic Spa Tubs Sales (K Units), Revenue (\$ Million), Price

(US\$/Unit) and Gross Margin (2019-2024)

Table 137. Masco Main Business

Table 138. Masco Latest Developments

Table 139. Mona Lisa Basic Information, Acrylic Spa Tubs Manufacturing Base, Sales Area and Its Competitors

Table 140. Mona Lisa Acrylic Spa Tubs Product Portfolios and Specifications

Table 141. Mona Lisa Acrylic Spa Tubs Sales (K Units), Revenue (\$ Million), Price

(US\$/Unit) and Gross Margin (2019-2024)



Table 142. Mona Lisa Main Business

Table 143. Mona Lisa Latest Developments

Table 144. Wisemaker Basic Information, Acrylic Spa Tubs Manufacturing Base, Sales Area and Its Competitors

Table 145. Wisemaker Acrylic Spa Tubs Product Portfolios and Specifications

Table 146. Wisemaker Acrylic Spa Tubs Sales (K Units), Revenue (\$ Million), Price

(US\$/Unit) and Gross Margin (2019-2024)

Table 147. Wisemaker Main Business

Table 148. Wisemaker Latest Developments



# **List Of Figures**

#### **LIST OF FIGURES**

- Figure 1. Picture of Acrylic Spa Tubs
- Figure 2. Acrylic Spa Tubs Report Years Considered
- Figure 3. Research Objectives
- Figure 4. Research Methodology
- Figure 5. Research Process and Data Source
- Figure 6. Global Acrylic Spa Tubs Sales Growth Rate 2019-2030 (K Units)
- Figure 7. Global Acrylic Spa Tubs Revenue Growth Rate 2019-2030 (\$ Millions)
- Figure 8. Acrylic Spa Tubs Sales by Region (2019, 2023 & 2030) & (\$ Millions)
- Figure 9. Product Picture of Small Hot Tub
- Figure 10. Product Picture of Medium Hot Tub
- Figure 11. Product Picture of Large Hot Tub
- Figure 12. Global Acrylic Spa Tubs Sales Market Share by Type in 2023
- Figure 13. Global Acrylic Spa Tubs Revenue Market Share by Type (2019-2024)
- Figure 14. Acrylic Spa Tubs Consumed in Residential
- Figure 15. Global Acrylic Spa Tubs Market: Residential (2019-2024) & (K Units)
- Figure 16. Acrylic Spa Tubs Consumed in Commercial
- Figure 17. Global Acrylic Spa Tubs Market: Commercial (2019-2024) & (K Units)
- Figure 18. Global Acrylic Spa Tubs Sales Market Share by Application (2023)
- Figure 19. Global Acrylic Spa Tubs Revenue Market Share by Application in 2023
- Figure 20. Acrylic Spa Tubs Sales Market by Company in 2023 (K Units)
- Figure 21. Global Acrylic Spa Tubs Sales Market Share by Company in 2023
- Figure 22. Acrylic Spa Tubs Revenue Market by Company in 2023 (\$ Million)
- Figure 23. Global Acrylic Spa Tubs Revenue Market Share by Company in 2023
- Figure 24. Global Acrylic Spa Tubs Sales Market Share by Geographic Region (2019-2024)
- Figure 25. Global Acrylic Spa Tubs Revenue Market Share by Geographic Region in 2023
- Figure 26. Americas Acrylic Spa Tubs Sales 2019-2024 (K Units)
- Figure 27. Americas Acrylic Spa Tubs Revenue 2019-2024 (\$ Millions)
- Figure 28. APAC Acrylic Spa Tubs Sales 2019-2024 (K Units)
- Figure 29. APAC Acrylic Spa Tubs Revenue 2019-2024 (\$ Millions)
- Figure 30. Europe Acrylic Spa Tubs Sales 2019-2024 (K Units)
- Figure 31. Europe Acrylic Spa Tubs Revenue 2019-2024 (\$ Millions)
- Figure 32. Middle East & Africa Acrylic Spa Tubs Sales 2019-2024 (K Units)
- Figure 33. Middle East & Africa Acrylic Spa Tubs Revenue 2019-2024 (\$ Millions)



- Figure 34. Americas Acrylic Spa Tubs Sales Market Share by Country in 2023
- Figure 35. Americas Acrylic Spa Tubs Revenue Market Share by Country in 2023
- Figure 36. Americas Acrylic Spa Tubs Sales Market Share by Type (2019-2024)
- Figure 37. Americas Acrylic Spa Tubs Sales Market Share by Application (2019-2024)
- Figure 38. United States Acrylic Spa Tubs Revenue Growth 2019-2024 (\$ Millions)
- Figure 39. Canada Acrylic Spa Tubs Revenue Growth 2019-2024 (\$ Millions)
- Figure 40. Mexico Acrylic Spa Tubs Revenue Growth 2019-2024 (\$ Millions)
- Figure 41. Brazil Acrylic Spa Tubs Revenue Growth 2019-2024 (\$ Millions)
- Figure 42. APAC Acrylic Spa Tubs Sales Market Share by Region in 2023
- Figure 43. APAC Acrylic Spa Tubs Revenue Market Share by Regions in 2023
- Figure 44. APAC Acrylic Spa Tubs Sales Market Share by Type (2019-2024)
- Figure 45. APAC Acrylic Spa Tubs Sales Market Share by Application (2019-2024)
- Figure 46. China Acrylic Spa Tubs Revenue Growth 2019-2024 (\$ Millions)
- Figure 47. Japan Acrylic Spa Tubs Revenue Growth 2019-2024 (\$ Millions)
- Figure 48. South Korea Acrylic Spa Tubs Revenue Growth 2019-2024 (\$ Millions)
- Figure 49. Southeast Asia Acrylic Spa Tubs Revenue Growth 2019-2024 (\$ Millions)
- Figure 50. India Acrylic Spa Tubs Revenue Growth 2019-2024 (\$ Millions)
- Figure 51. Australia Acrylic Spa Tubs Revenue Growth 2019-2024 (\$ Millions)
- Figure 52. China Taiwan Acrylic Spa Tubs Revenue Growth 2019-2024 (\$ Millions)
- Figure 53. Europe Acrylic Spa Tubs Sales Market Share by Country in 2023
- Figure 54. Europe Acrylic Spa Tubs Revenue Market Share by Country in 2023
- Figure 55. Europe Acrylic Spa Tubs Sales Market Share by Type (2019-2024)
- Figure 56. Europe Acrylic Spa Tubs Sales Market Share by Application (2019-2024)
- Figure 57. Germany Acrylic Spa Tubs Revenue Growth 2019-2024 (\$ Millions)
- Figure 58. France Acrylic Spa Tubs Revenue Growth 2019-2024 (\$ Millions)
- Figure 59. UK Acrylic Spa Tubs Revenue Growth 2019-2024 (\$ Millions)
- Figure 60. Italy Acrylic Spa Tubs Revenue Growth 2019-2024 (\$ Millions)
- Figure 61. Russia Acrylic Spa Tubs Revenue Growth 2019-2024 (\$ Millions)
- Figure 62. Middle East & Africa Acrylic Spa Tubs Sales Market Share by Country in 2023
- Figure 63. Middle East & Africa Acrylic Spa Tubs Revenue Market Share by Country in 2023
- Figure 64. Middle East & Africa Acrylic Spa Tubs Sales Market Share by Type (2019-2024)
- Figure 65. Middle East & Africa Acrylic Spa Tubs Sales Market Share by Application (2019-2024)
- Figure 66. Egypt Acrylic Spa Tubs Revenue Growth 2019-2024 (\$ Millions)
- Figure 67. South Africa Acrylic Spa Tubs Revenue Growth 2019-2024 (\$ Millions)
- Figure 68. Israel Acrylic Spa Tubs Revenue Growth 2019-2024 (\$ Millions)



- Figure 69. Turkey Acrylic Spa Tubs Revenue Growth 2019-2024 (\$ Millions)
- Figure 70. GCC Country Acrylic Spa Tubs Revenue Growth 2019-2024 (\$ Millions)
- Figure 71. Manufacturing Cost Structure Analysis of Acrylic Spa Tubs in 2023
- Figure 72. Manufacturing Process Analysis of Acrylic Spa Tubs
- Figure 73. Industry Chain Structure of Acrylic Spa Tubs
- Figure 74. Channels of Distribution
- Figure 75. Global Acrylic Spa Tubs Sales Market Forecast by Region (2025-2030)
- Figure 76. Global Acrylic Spa Tubs Revenue Market Share Forecast by Region (2025-2030)
- Figure 77. Global Acrylic Spa Tubs Sales Market Share Forecast by Type (2025-2030)
- Figure 78. Global Acrylic Spa Tubs Revenue Market Share Forecast by Type (2025-2030)
- Figure 79. Global Acrylic Spa Tubs Sales Market Share Forecast by Application (2025-2030)
- Figure 80. Global Acrylic Spa Tubs Revenue Market Share Forecast by Application (2025-2030)



#### I would like to order

Product name: Global Acrylic Spa Tubs Market Growth 2024-2030

Product link: <a href="https://marketpublishers.com/r/G2D4115D82E0EN.html">https://marketpublishers.com/r/G2D4115D82E0EN.html</a>

Price: US\$ 3,660.00 (Single User License / Electronic Delivery)

If you want to order Corporate License or Hard Copy, please, contact our Customer

Service:

info@marketpublishers.com

# **Payment**

To pay by Credit Card (Visa, MasterCard, American Express, PayPal), please, click button on product page <a href="https://marketpublishers.com/r/G2D4115D82E0EN.html">https://marketpublishers.com/r/G2D4115D82E0EN.html</a>

To pay by Wire Transfer, please, fill in your contact details in the form below:

First name:		
Last name:		
Email:		
Company:		
Address:		
City:		
Zip code:		
Country:		
Tel:		
Fax:		
Your message:		
	**All fields are required	
	Custumer signature	

Please, note that by ordering from marketpublishers.com you are agreeing to our Terms & Conditions at <a href="https://marketpublishers.com/docs/terms.html">https://marketpublishers.com/docs/terms.html</a>

To place an order via fax simply print this form, fill in the information below and fax the completed form to +44 20 7900 3970