

Global Acrylic Adhesives Market Growth 2024-2030

https://marketpublishers.com/r/G01CB4CDFBDCEN.html

Date: January 2024

Pages: 150

Price: US\$ 3,660.00 (Single User License)

ID: G01CB4CDFBDCEN

Abstracts

The report requires updating with new data and is sent in 48 hours after order is placed.

According to our LPI (LP Information) latest study, the global Acrylic Adhesives market size was valued at US\$ 5352.9 million in 2023. With growing demand in downstream market, the Acrylic Adhesives is forecast to a readjusted size of US\$ 6967.7 million by 2030 with a CAGR of 3.8% during review period.

The research report highlights the growth potential of the global Acrylic Adhesives market. Acrylic Adhesives are expected to show stable growth in the future market. However, product differentiation, reducing costs, and supply chain optimization remain crucial for the widespread adoption of Acrylic Adhesives. Market players need to invest in research and development, forge strategic partnerships, and align their offerings with evolving consumer preferences to capitalize on the immense opportunities presented by the Acrylic Adhesives market.

Acrylic adhesives are adhesives manufactured using methacrylate and acrylate monomers as a major feedstock. Polymer mixtures are dissolved in methacrylate or acrylate monomer and the adhesive is produced as two different components.

The acrylic adhesives industry is relatively dispersed, in the world wide, major manufacturers mainly are Henkel, 3M, Arkema, H.B. Fuller, Soken and Others. The top 5 manufacturers accounted 27.33% in 2019, while the Henkel is largest player in the global Acrylic Adhesives market, it occupied 14.29% in the industry.

Key Features:

The report on Acrylic Adhesives market reflects various aspects and provide valuable insights into the industry.



Market Size and Growth: The research report provide an overview of the current size and growth of the Acrylic Adhesives market. It may include historical data, market segmentation by Type (e.g., Water-based, Solvent-based), and regional breakdowns.

Market Drivers and Challenges: The report can identify and analyse the factors driving the growth of the Acrylic Adhesives market, such as government regulations, environmental concerns, technological advancements, and changing consumer preferences. It can also highlight the challenges faced by the industry, including infrastructure limitations, range anxiety, and high upfront costs.

Competitive Landscape: The research report provides analysis of the competitive landscape within the Acrylic Adhesives market. It includes profiles of key players, their market share, strategies, and product offerings. The report can also highlight emerging players and their potential impact on the market.

Technological Developments: The research report can delve into the latest technological developments in the Acrylic Adhesives industry. This include advancements in Acrylic Adhesives technology, Acrylic Adhesives new entrants, Acrylic Adhesives new investment, and other innovations that are shaping the future of Acrylic Adhesives.

Downstream Procumbent Preference: The report can shed light on customer procumbent behaviour and adoption trends in the Acrylic Adhesives market. It includes factors influencing customer 'purchasing decisions, preferences for Acrylic Adhesives product.

Government Policies and Incentives: The research report analyse the impact of government policies and incentives on the Acrylic Adhesives market. This may include an assessment of regulatory frameworks, subsidies, tax incentives, and other measures aimed at promoting Acrylic Adhesives market. The report also evaluates the effectiveness of these policies in driving market growth.

Environmental Impact and Sustainability: The research report assess the environmental impact and sustainability aspects of the Acrylic Adhesives market.

Market Forecasts and Future Outlook: Based on the analysis conducted, the research report provide market forecasts and outlook for the Acrylic Adhesives industry. This includes projections of market size, growth rates, regional trends, and predictions on

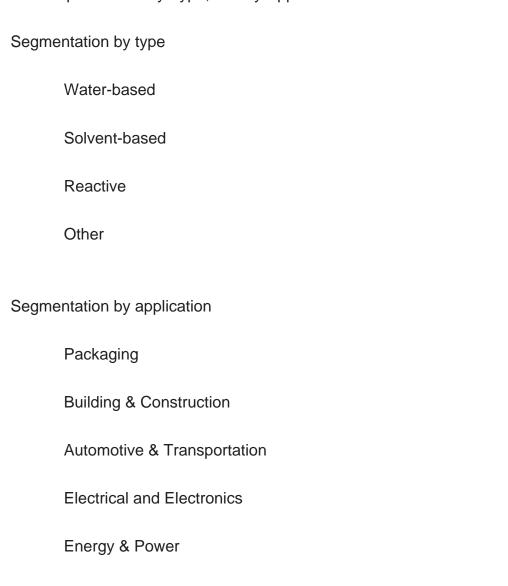


technological advancements and policy developments.

Recommendations and Opportunities: The report conclude with recommendations for industry stakeholders, policymakers, and investors. It highlights potential opportunities for market players to capitalize on emerging trends, overcome challenges, and contribute to the growth and development of the Acrylic Adhesives market.

Market Segmentation:

Acrylic Adhesives market is split by Type and by Application. For the period 2019-2030, the growth among segments provides accurate calculations and forecasts for consumption value by Type, and by Application in terms of volume and value.



Others

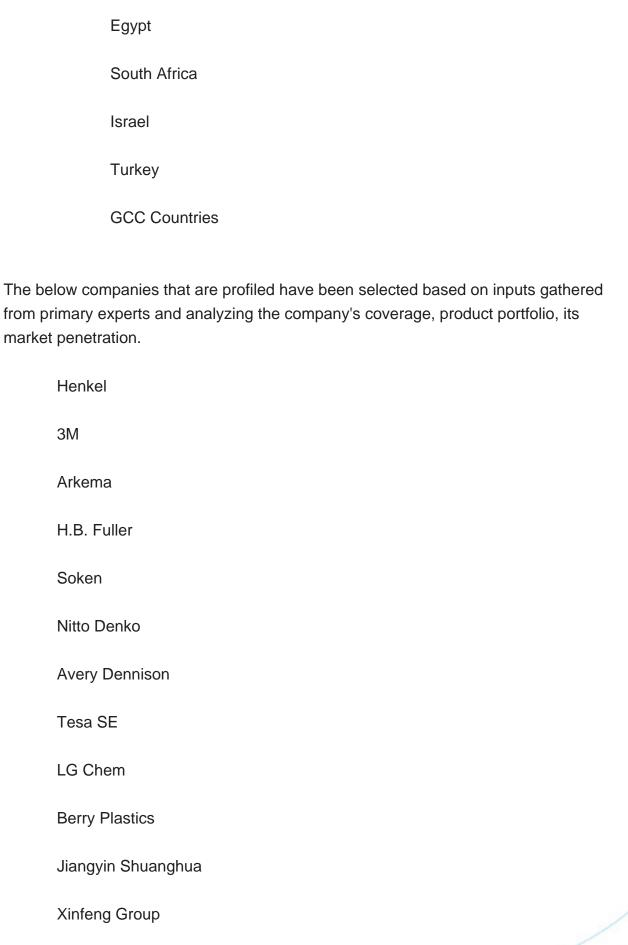


This report also splits the market by region:

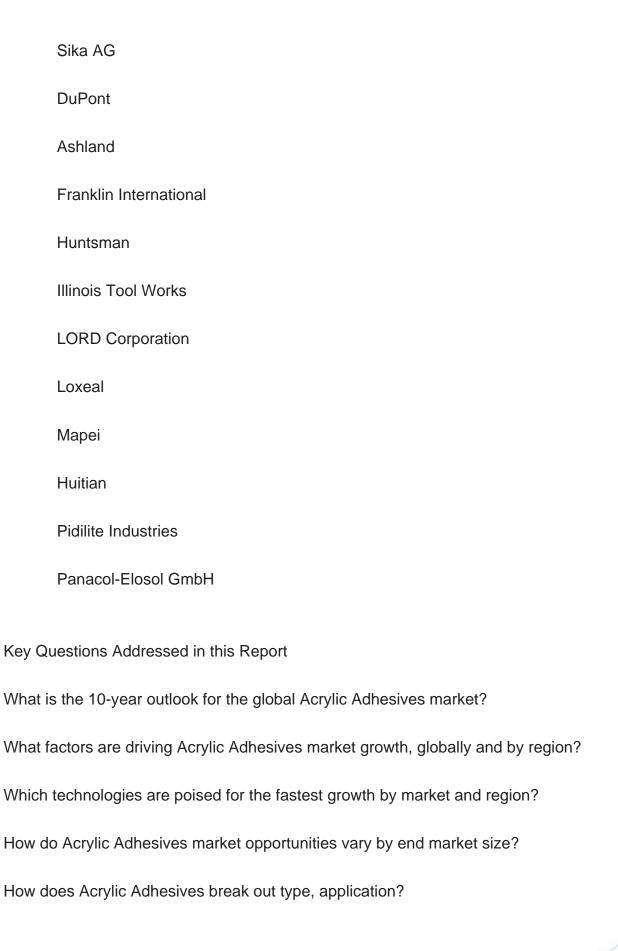
Americas		
	United States	
	Canada	
	Mexico	
	Brazil	
APAC		
	China	
	Japan	
	Korea	
	Southeast Asia	
	India	
	Australia	
Europe		
	Germany	
	France	
	UK	
	Italy	
	Russia	

Middle East & Africa











Contents

1 SCOPE OF THE REPORT

- 1.1 Market Introduction
- 1.2 Years Considered
- 1.3 Research Objectives
- 1.4 Market Research Methodology
- 1.5 Research Process and Data Source
- 1.6 Economic Indicators
- 1.7 Currency Considered
- 1.8 Market Estimation Caveats

2 EXECUTIVE SUMMARY

- 2.1 World Market Overview
 - 2.1.1 Global Acrylic Adhesives Annual Sales 2019-2030
- 2.1.2 World Current & Future Analysis for Acrylic Adhesives by Geographic Region, 2019, 2023 & 2030
- 2.1.3 World Current & Future Analysis for Acrylic Adhesives by Country/Region, 2019, 2023 & 2030
- 2.2 Acrylic Adhesives Segment by Type
 - 2.2.1 Water-based
 - 2.2.2 Solvent-based
 - 2.2.3 Reactive
 - 2.2.4 Other
- 2.3 Acrylic Adhesives Sales by Type
 - 2.3.1 Global Acrylic Adhesives Sales Market Share by Type (2019-2024)
 - 2.3.2 Global Acrylic Adhesives Revenue and Market Share by Type (2019-2024)
 - 2.3.3 Global Acrylic Adhesives Sale Price by Type (2019-2024)
- 2.4 Acrylic Adhesives Segment by Application
 - 2.4.1 Packaging
 - 2.4.2 Building & Construction
 - 2.4.3 Automotive & Transportation
 - 2.4.4 Electrical and Electronics
 - 2.4.5 Energy & Power
 - 2.4.6 Others
- 2.5 Acrylic Adhesives Sales by Application
 - 2.5.1 Global Acrylic Adhesives Sale Market Share by Application (2019-2024)



- 2.5.2 Global Acrylic Adhesives Revenue and Market Share by Application (2019-2024)
- 2.5.3 Global Acrylic Adhesives Sale Price by Application (2019-2024)

3 GLOBAL ACRYLIC ADHESIVES BY COMPANY

- 3.1 Global Acrylic Adhesives Breakdown Data by Company
 - 3.1.1 Global Acrylic Adhesives Annual Sales by Company (2019-2024)
- 3.1.2 Global Acrylic Adhesives Sales Market Share by Company (2019-2024)
- 3.2 Global Acrylic Adhesives Annual Revenue by Company (2019-2024)
 - 3.2.1 Global Acrylic Adhesives Revenue by Company (2019-2024)
 - 3.2.2 Global Acrylic Adhesives Revenue Market Share by Company (2019-2024)
- 3.3 Global Acrylic Adhesives Sale Price by Company
- 3.4 Key Manufacturers Acrylic Adhesives Producing Area Distribution, Sales Area, Product Type
 - 3.4.1 Key Manufacturers Acrylic Adhesives Product Location Distribution
 - 3.4.2 Players Acrylic Adhesives Products Offered
- 3.5 Market Concentration Rate Analysis
 - 3.5.1 Competition Landscape Analysis
 - 3.5.2 Concentration Ratio (CR3, CR5 and CR10) & (2019-2024)
- 3.6 New Products and Potential Entrants
- 3.7 Mergers & Acquisitions, Expansion

4 WORLD HISTORIC REVIEW FOR ACRYLIC ADHESIVES BY GEOGRAPHIC REGION

- 4.1 World Historic Acrylic Adhesives Market Size by Geographic Region (2019-2024)
- 4.1.1 Global Acrylic Adhesives Annual Sales by Geographic Region (2019-2024)
- 4.1.2 Global Acrylic Adhesives Annual Revenue by Geographic Region (2019-2024)
- 4.2 World Historic Acrylic Adhesives Market Size by Country/Region (2019-2024)
- 4.2.1 Global Acrylic Adhesives Annual Sales by Country/Region (2019-2024)
- 4.2.2 Global Acrylic Adhesives Annual Revenue by Country/Region (2019-2024)
- 4.3 Americas Acrylic Adhesives Sales Growth
- 4.4 APAC Acrylic Adhesives Sales Growth
- 4.5 Europe Acrylic Adhesives Sales Growth
- 4.6 Middle East & Africa Acrylic Adhesives Sales Growth

5 AMERICAS

5.1 Americas Acrylic Adhesives Sales by Country



- 5.1.1 Americas Acrylic Adhesives Sales by Country (2019-2024)
- 5.1.2 Americas Acrylic Adhesives Revenue by Country (2019-2024)
- 5.2 Americas Acrylic Adhesives Sales by Type
- 5.3 Americas Acrylic Adhesives Sales by Application
- 5.4 United States
- 5.5 Canada
- 5.6 Mexico
- 5.7 Brazil

6 APAC

- 6.1 APAC Acrylic Adhesives Sales by Region
 - 6.1.1 APAC Acrylic Adhesives Sales by Region (2019-2024)
 - 6.1.2 APAC Acrylic Adhesives Revenue by Region (2019-2024)
- 6.2 APAC Acrylic Adhesives Sales by Type
- 6.3 APAC Acrylic Adhesives Sales by Application
- 6.4 China
- 6.5 Japan
- 6.6 South Korea
- 6.7 Southeast Asia
- 6.8 India
- 6.9 Australia
- 6.10 China Taiwan

7 EUROPE

- 7.1 Europe Acrylic Adhesives by Country
 - 7.1.1 Europe Acrylic Adhesives Sales by Country (2019-2024)
 - 7.1.2 Europe Acrylic Adhesives Revenue by Country (2019-2024)
- 7.2 Europe Acrylic Adhesives Sales by Type
- 7.3 Europe Acrylic Adhesives Sales by Application
- 7.4 Germany
- 7.5 France
- 7.6 UK
- 7.7 Italy
- 7.8 Russia

8 MIDDLE EAST & AFRICA



- 8.1 Middle East & Africa Acrylic Adhesives by Country
 - 8.1.1 Middle East & Africa Acrylic Adhesives Sales by Country (2019-2024)
 - 8.1.2 Middle East & Africa Acrylic Adhesives Revenue by Country (2019-2024)
- 8.2 Middle East & Africa Acrylic Adhesives Sales by Type
- 8.3 Middle East & Africa Acrylic Adhesives Sales by Application
- 8.4 Egypt
- 8.5 South Africa
- 8.6 Israel
- 8.7 Turkey
- 8.8 GCC Countries

9 MARKET DRIVERS, CHALLENGES AND TRENDS

- 9.1 Market Drivers & Growth Opportunities
- 9.2 Market Challenges & Risks
- 9.3 Industry Trends

10 MANUFACTURING COST STRUCTURE ANALYSIS

- 10.1 Raw Material and Suppliers
- 10.2 Manufacturing Cost Structure Analysis of Acrylic Adhesives
- 10.3 Manufacturing Process Analysis of Acrylic Adhesives
- 10.4 Industry Chain Structure of Acrylic Adhesives

11 MARKETING, DISTRIBUTORS AND CUSTOMER

- 11.1 Sales Channel
 - 11.1.1 Direct Channels
 - 11.1.2 Indirect Channels
- 11.2 Acrylic Adhesives Distributors
- 11.3 Acrylic Adhesives Customer

12 WORLD FORECAST REVIEW FOR ACRYLIC ADHESIVES BY GEOGRAPHIC REGION

- 12.1 Global Acrylic Adhesives Market Size Forecast by Region
 - 12.1.1 Global Acrylic Adhesives Forecast by Region (2025-2030)
- 12.1.2 Global Acrylic Adhesives Annual Revenue Forecast by Region (2025-2030)
- 12.2 Americas Forecast by Country



- 12.3 APAC Forecast by Region
- 12.4 Europe Forecast by Country
- 12.5 Middle East & Africa Forecast by Country
- 12.6 Global Acrylic Adhesives Forecast by Type
- 12.7 Global Acrylic Adhesives Forecast by Application

13 KEY PLAYERS ANALYSIS

- 13.1 Henkel
 - 13.1.1 Henkel Company Information
 - 13.1.2 Henkel Acrylic Adhesives Product Portfolios and Specifications
 - 13.1.3 Henkel Acrylic Adhesives Sales, Revenue, Price and Gross Margin (2019-2024)
 - 13.1.4 Henkel Main Business Overview
 - 13.1.5 Henkel Latest Developments
- 13.2 3M
 - 13.2.1 3M Company Information
 - 13.2.2 3M Acrylic Adhesives Product Portfolios and Specifications
 - 13.2.3 3M Acrylic Adhesives Sales, Revenue, Price and Gross Margin (2019-2024)
 - 13.2.4 3M Main Business Overview
- 13.2.5 3M Latest Developments
- 13.3 Arkema
 - 13.3.1 Arkema Company Information
 - 13.3.2 Arkema Acrylic Adhesives Product Portfolios and Specifications
- 13.3.3 Arkema Acrylic Adhesives Sales, Revenue, Price and Gross Margin
- (2019-2024)
 - 13.3.4 Arkema Main Business Overview
 - 13.3.5 Arkema Latest Developments
- 13.4 H.B. Fuller
 - 13.4.1 H.B. Fuller Company Information
 - 13.4.2 H.B. Fuller Acrylic Adhesives Product Portfolios and Specifications
- 13.4.3 H.B. Fuller Acrylic Adhesives Sales, Revenue, Price and Gross Margin
- (2019-2024)
 - 13.4.4 H.B. Fuller Main Business Overview
 - 13.4.5 H.B. Fuller Latest Developments
- 13.5 Soken
 - 13.5.1 Soken Company Information
 - 13.5.2 Soken Acrylic Adhesives Product Portfolios and Specifications
 - 13.5.3 Soken Acrylic Adhesives Sales, Revenue, Price and Gross Margin (2019-2024)
- 13.5.4 Soken Main Business Overview



- 13.5.5 Soken Latest Developments
- 13.6 Nitto Denko
 - 13.6.1 Nitto Denko Company Information
 - 13.6.2 Nitto Denko Acrylic Adhesives Product Portfolios and Specifications
- 13.6.3 Nitto Denko Acrylic Adhesives Sales, Revenue, Price and Gross Margin (2019-2024)
 - 13.6.4 Nitto Denko Main Business Overview
 - 13.6.5 Nitto Denko Latest Developments
- 13.7 Avery Dennison
 - 13.7.1 Avery Dennison Company Information
 - 13.7.2 Avery Dennison Acrylic Adhesives Product Portfolios and Specifications
- 13.7.3 Avery Dennison Acrylic Adhesives Sales, Revenue, Price and Gross Margin (2019-2024)
 - 13.7.4 Avery Dennison Main Business Overview
 - 13.7.5 Avery Dennison Latest Developments
- 13.8 Tesa SE
 - 13.8.1 Tesa SE Company Information
 - 13.8.2 Tesa SE Acrylic Adhesives Product Portfolios and Specifications
- 13.8.3 Tesa SE Acrylic Adhesives Sales, Revenue, Price and Gross Margin (2019-2024)
 - 13.8.4 Tesa SE Main Business Overview
 - 13.8.5 Tesa SE Latest Developments
- 13.9 LG Chem
 - 13.9.1 LG Chem Company Information
 - 13.9.2 LG Chem Acrylic Adhesives Product Portfolios and Specifications
- 13.9.3 LG Chem Acrylic Adhesives Sales, Revenue, Price and Gross Margin (2019-2024)
 - 13.9.4 LG Chem Main Business Overview
 - 13.9.5 LG Chem Latest Developments
- 13.10 Berry Plastics
 - 13.10.1 Berry Plastics Company Information
 - 13.10.2 Berry Plastics Acrylic Adhesives Product Portfolios and Specifications
- 13.10.3 Berry Plastics Acrylic Adhesives Sales, Revenue, Price and Gross Margin (2019-2024)
 - 13.10.4 Berry Plastics Main Business Overview
 - 13.10.5 Berry Plastics Latest Developments
- 13.11 Jiangyin Shuanghua
 - 13.11.1 Jiangyin Shuanghua Company Information
- 13.11.2 Jiangyin Shuanghua Acrylic Adhesives Product Portfolios and Specifications



- 13.11.3 Jiangyin Shuanghua Acrylic Adhesives Sales, Revenue, Price and Gross Margin (2019-2024)
 - 13.11.4 Jiangyin Shuanghua Main Business Overview
 - 13.11.5 Jiangyin Shuanghua Latest Developments
- 13.12 Xinfeng Group
- 13.12.1 Xinfeng Group Company Information
- 13.12.2 Xinfeng Group Acrylic Adhesives Product Portfolios and Specifications
- 13.12.3 Xinfeng Group Acrylic Adhesives Sales, Revenue, Price and Gross Margin (2019-2024)
 - 13.12.4 Xinfeng Group Main Business Overview
 - 13.12.5 Xinfeng Group Latest Developments
- 13.13 Sika AG
- 13.13.1 Sika AG Company Information
- 13.13.2 Sika AG Acrylic Adhesives Product Portfolios and Specifications
- 13.13.3 Sika AG Acrylic Adhesives Sales, Revenue, Price and Gross Margin (2019-2024)
 - 13.13.4 Sika AG Main Business Overview
 - 13.13.5 Sika AG Latest Developments
- 13.14 DuPont
 - 13.14.1 DuPont Company Information
 - 13.14.2 DuPont Acrylic Adhesives Product Portfolios and Specifications
- 13.14.3 DuPont Acrylic Adhesives Sales, Revenue, Price and Gross Margin (2019-2024)
 - 13.14.4 DuPont Main Business Overview
 - 13.14.5 DuPont Latest Developments
- 13.15 Ashland
 - 13.15.1 Ashland Company Information
 - 13.15.2 Ashland Acrylic Adhesives Product Portfolios and Specifications
- 13.15.3 Ashland Acrylic Adhesives Sales, Revenue, Price and Gross Margin (2019-2024)
 - 13.15.4 Ashland Main Business Overview
 - 13.15.5 Ashland Latest Developments
- 13.16 Franklin International
 - 13.16.1 Franklin International Company Information
 - 13.16.2 Franklin International Acrylic Adhesives Product Portfolios and Specifications
- 13.16.3 Franklin International Acrylic Adhesives Sales, Revenue, Price and Gross Margin (2019-2024)
 - 13.16.4 Franklin International Main Business Overview
 - 13.16.5 Franklin International Latest Developments



- 13.17 Huntsman
 - 13.17.1 Huntsman Company Information
 - 13.17.2 Huntsman Acrylic Adhesives Product Portfolios and Specifications
- 13.17.3 Huntsman Acrylic Adhesives Sales, Revenue, Price and Gross Margin (2019-2024)
 - 13.17.4 Huntsman Main Business Overview
 - 13.17.5 Huntsman Latest Developments
- 13.18 Illinois Tool Works
 - 13.18.1 Illinois Tool Works Company Information
 - 13.18.2 Illinois Tool Works Acrylic Adhesives Product Portfolios and Specifications
- 13.18.3 Illinois Tool Works Acrylic Adhesives Sales, Revenue, Price and Gross Margin (2019-2024)
 - 13.18.4 Illinois Tool Works Main Business Overview
 - 13.18.5 Illinois Tool Works Latest Developments
- 13.19 LORD Corporation
 - 13.19.1 LORD Corporation Company Information
 - 13.19.2 LORD Corporation Acrylic Adhesives Product Portfolios and Specifications
- 13.19.3 LORD Corporation Acrylic Adhesives Sales, Revenue, Price and Gross Margin (2019-2024)
 - 13.19.4 LORD Corporation Main Business Overview
 - 13.19.5 LORD Corporation Latest Developments
- 13.20 Loxeal
 - 13.20.1 Loxeal Company Information
 - 13.20.2 Loxeal Acrylic Adhesives Product Portfolios and Specifications
- 13.20.3 Loxeal Acrylic Adhesives Sales, Revenue, Price and Gross Margin (2019-2024)
 - 13.20.4 Loxeal Main Business Overview
 - 13.20.5 Loxeal Latest Developments
- 13.21 Mapei
 - 13.21.1 Mapei Company Information
 - 13.21.2 Mapei Acrylic Adhesives Product Portfolios and Specifications
- 13.21.3 Mapei Acrylic Adhesives Sales, Revenue, Price and Gross Margin (2019-2024)
 - 13.21.4 Mapei Main Business Overview
 - 13.21.5 Mapei Latest Developments
- 13.22 Huitian
- 13.22.1 Huitian Company Information
- 13.22.2 Huitian Acrylic Adhesives Product Portfolios and Specifications
- 13.22.3 Huitian Acrylic Adhesives Sales, Revenue, Price and Gross Margin



(2019-2024)

- 13.22.4 Huitian Main Business Overview
- 13.22.5 Huitian Latest Developments
- 13.23 Pidilite Industries
- 13.23.1 Pidilite Industries Company Information
- 13.23.2 Pidilite Industries Acrylic Adhesives Product Portfolios and Specifications
- 13.23.3 Pidilite Industries Acrylic Adhesives Sales, Revenue, Price and Gross Margin (2019-2024)
 - 13.23.4 Pidilite Industries Main Business Overview
 - 13.23.5 Pidilite Industries Latest Developments
- 13.24 Panacol-Elosol GmbH
 - 13.24.1 Panacol-Elosol GmbH Company Information
 - 13.24.2 Panacol-Elosol GmbH Acrylic Adhesives Product Portfolios and Specifications
- 13.24.3 Panacol-Elosol GmbH Acrylic Adhesives Sales, Revenue, Price and Gross Margin (2019-2024)
 - 13.24.4 Panacol-Elosol GmbH Main Business Overview
 - 13.24.5 Panacol-Elosol GmbH Latest Developments

14 RESEARCH FINDINGS AND CONCLUSION



List Of Tables

LIST OF TABLES

- Table 1. Acrylic Adhesives Annual Sales CAGR by Geographic Region (2019, 2023 &
- 2030) & (\$ millions)
- Table 2. Acrylic Adhesives Annual Sales CAGR by Country/Region (2019, 2023 &
- 2030) & (\$ millions)
- Table 3. Major Players of Water-based
- Table 4. Major Players of Solvent-based
- Table 5. Major Players of Reactive
- Table 6. Major Players of Other
- Table 7. Global Acrylic Adhesives Sales by Type (2019-2024) & (MT)
- Table 8. Global Acrylic Adhesives Sales Market Share by Type (2019-2024)
- Table 9. Global Acrylic Adhesives Revenue by Type (2019-2024) & (\$ million)
- Table 10. Global Acrylic Adhesives Revenue Market Share by Type (2019-2024)
- Table 11. Global Acrylic Adhesives Sale Price by Type (2019-2024) & (USD/MT)
- Table 12. Global Acrylic Adhesives Sales by Application (2019-2024) & (MT)
- Table 13. Global Acrylic Adhesives Sales Market Share by Application (2019-2024)
- Table 14. Global Acrylic Adhesives Revenue by Application (2019-2024)
- Table 15. Global Acrylic Adhesives Revenue Market Share by Application (2019-2024)
- Table 16. Global Acrylic Adhesives Sale Price by Application (2019-2024) & (USD/MT)
- Table 17. Global Acrylic Adhesives Sales by Company (2019-2024) & (MT)
- Table 18. Global Acrylic Adhesives Sales Market Share by Company (2019-2024)
- Table 19. Global Acrylic Adhesives Revenue by Company (2019-2024) (\$ Millions)
- Table 20. Global Acrylic Adhesives Revenue Market Share by Company (2019-2024)
- Table 21. Global Acrylic Adhesives Sale Price by Company (2019-2024) & (USD/MT)
- Table 22. Key Manufacturers Acrylic Adhesives Producing Area Distribution and Sales Area
- Table 23. Players Acrylic Adhesives Products Offered
- Table 24. Acrylic Adhesives Concentration Ratio (CR3, CR5 and CR10) & (2019-2024)
- Table 25. New Products and Potential Entrants
- Table 26. Mergers & Acquisitions, Expansion
- Table 27. Global Acrylic Adhesives Sales by Geographic Region (2019-2024) & (MT)
- Table 28. Global Acrylic Adhesives Sales Market Share Geographic Region (2019-2024)
- Table 29. Global Acrylic Adhesives Revenue by Geographic Region (2019-2024) & (\$ millions)
- Table 30. Global Acrylic Adhesives Revenue Market Share by Geographic Region



(2019-2024)

- Table 31. Global Acrylic Adhesives Sales by Country/Region (2019-2024) & (MT)
- Table 32. Global Acrylic Adhesives Sales Market Share by Country/Region (2019-2024)
- Table 33. Global Acrylic Adhesives Revenue by Country/Region (2019-2024) & (\$ millions)
- Table 34. Global Acrylic Adhesives Revenue Market Share by Country/Region (2019-2024)
- Table 35. Americas Acrylic Adhesives Sales by Country (2019-2024) & (MT)
- Table 36. Americas Acrylic Adhesives Sales Market Share by Country (2019-2024)
- Table 37. Americas Acrylic Adhesives Revenue by Country (2019-2024) & (\$ Millions)
- Table 38. Americas Acrylic Adhesives Revenue Market Share by Country (2019-2024)
- Table 39. Americas Acrylic Adhesives Sales by Type (2019-2024) & (MT)
- Table 40. Americas Acrylic Adhesives Sales by Application (2019-2024) & (MT)
- Table 41. APAC Acrylic Adhesives Sales by Region (2019-2024) & (MT)
- Table 42. APAC Acrylic Adhesives Sales Market Share by Region (2019-2024)
- Table 43. APAC Acrylic Adhesives Revenue by Region (2019-2024) & (\$ Millions)
- Table 44. APAC Acrylic Adhesives Revenue Market Share by Region (2019-2024)
- Table 45. APAC Acrylic Adhesives Sales by Type (2019-2024) & (MT)
- Table 46. APAC Acrylic Adhesives Sales by Application (2019-2024) & (MT)
- Table 47. Europe Acrylic Adhesives Sales by Country (2019-2024) & (MT)
- Table 48. Europe Acrylic Adhesives Sales Market Share by Country (2019-2024)
- Table 49. Europe Acrylic Adhesives Revenue by Country (2019-2024) & (\$ Millions)
- Table 50. Europe Acrylic Adhesives Revenue Market Share by Country (2019-2024)
- Table 51. Europe Acrylic Adhesives Sales by Type (2019-2024) & (MT)
- Table 52. Europe Acrylic Adhesives Sales by Application (2019-2024) & (MT)
- Table 53. Middle East & Africa Acrylic Adhesives Sales by Country (2019-2024) & (MT)
- Table 54. Middle East & Africa Acrylic Adhesives Sales Market Share by Country (2019-2024)
- Table 55. Middle East & Africa Acrylic Adhesives Revenue by Country (2019-2024) & (\$ Millions)
- Table 56. Middle East & Africa Acrylic Adhesives Revenue Market Share by Country (2019-2024)
- Table 57. Middle East & Africa Acrylic Adhesives Sales by Type (2019-2024) & (MT)
- Table 58. Middle East & Africa Acrylic Adhesives Sales by Application (2019-2024) & (MT)
- Table 59. Key Market Drivers & Growth Opportunities of Acrylic Adhesives
- Table 60. Key Market Challenges & Risks of Acrylic Adhesives
- Table 61. Key Industry Trends of Acrylic Adhesives
- Table 62. Acrylic Adhesives Raw Material



- Table 63. Key Suppliers of Raw Materials
- Table 64. Acrylic Adhesives Distributors List
- Table 65. Acrylic Adhesives Customer List
- Table 66. Global Acrylic Adhesives Sales Forecast by Region (2025-2030) & (MT)
- Table 67. Global Acrylic Adhesives Revenue Forecast by Region (2025-2030) & (\$ millions)
- Table 68. Americas Acrylic Adhesives Sales Forecast by Country (2025-2030) & (MT)
- Table 69. Americas Acrylic Adhesives Revenue Forecast by Country (2025-2030) & (\$ millions)
- Table 70. APAC Acrylic Adhesives Sales Forecast by Region (2025-2030) & (MT)
- Table 71. APAC Acrylic Adhesives Revenue Forecast by Region (2025-2030) & (\$ millions)
- Table 72. Europe Acrylic Adhesives Sales Forecast by Country (2025-2030) & (MT)
- Table 73. Europe Acrylic Adhesives Revenue Forecast by Country (2025-2030) & (\$ millions)
- Table 74. Middle East & Africa Acrylic Adhesives Sales Forecast by Country (2025-2030) & (MT)
- Table 75. Middle East & Africa Acrylic Adhesives Revenue Forecast by Country (2025-2030) & (\$ millions)
- Table 76. Global Acrylic Adhesives Sales Forecast by Type (2025-2030) & (MT)
- Table 77. Global Acrylic Adhesives Revenue Forecast by Type (2025-2030) & (\$ Millions)
- Table 78. Global Acrylic Adhesives Sales Forecast by Application (2025-2030) & (MT)
- Table 79. Global Acrylic Adhesives Revenue Forecast by Application (2025-2030) & (\$ Millions)
- Table 80. Henkel Basic Information, Acrylic Adhesives Manufacturing Base, Sales Area and Its Competitors
- Table 81. Henkel Acrylic Adhesives Product Portfolios and Specifications
- Table 82. Henkel Acrylic Adhesives Sales (MT), Revenue (\$ Million), Price (USD/MT) and Gross Margin (2019-2024)
- Table 83. Henkel Main Business
- Table 84. Henkel Latest Developments
- Table 85. 3M Basic Information, Acrylic Adhesives Manufacturing Base, Sales Area and Its Competitors
- Table 86. 3M Acrylic Adhesives Product Portfolios and Specifications
- Table 87. 3M Acrylic Adhesives Sales (MT), Revenue (\$ Million), Price (USD/MT) and Gross Margin (2019-2024)
- Table 88. 3M Main Business
- Table 89. 3M Latest Developments



Table 90. Arkema Basic Information, Acrylic Adhesives Manufacturing Base, Sales Area and Its Competitors

Table 91. Arkema Acrylic Adhesives Product Portfolios and Specifications

Table 92. Arkema Acrylic Adhesives Sales (MT), Revenue (\$ Million), Price (USD/MT) and Gross Margin (2019-2024)

Table 93. Arkema Main Business

Table 94. Arkema Latest Developments

Table 95. H.B. Fuller Basic Information, Acrylic Adhesives Manufacturing Base, Sales Area and Its Competitors

Table 96. H.B. Fuller Acrylic Adhesives Product Portfolios and Specifications

Table 97. H.B. Fuller Acrylic Adhesives Sales (MT), Revenue (\$ Million), Price (USD/MT) and Gross Margin (2019-2024)

Table 98. H.B. Fuller Main Business

Table 99. H.B. Fuller Latest Developments

Table 100. Soken Basic Information, Acrylic Adhesives Manufacturing Base, Sales Area and Its Competitors

Table 101. Soken Acrylic Adhesives Product Portfolios and Specifications

Table 102. Soken Acrylic Adhesives Sales (MT), Revenue (\$ Million), Price (USD/MT) and Gross Margin (2019-2024)

Table 103. Soken Main Business

Table 104. Soken Latest Developments

Table 105. Nitto Denko Basic Information, Acrylic Adhesives Manufacturing Base, Sales Area and Its Competitors

Table 106. Nitto Denko Acrylic Adhesives Product Portfolios and Specifications

Table 107. Nitto Denko Acrylic Adhesives Sales (MT), Revenue (\$ Million), Price (USD/MT) and Gross Margin (2019-2024)

Table 108. Nitto Denko Main Business

Table 109. Nitto Denko Latest Developments

Table 110. Avery Dennison Basic Information, Acrylic Adhesives Manufacturing Base, Sales Area and Its Competitors

Table 111. Avery Dennison Acrylic Adhesives Product Portfolios and Specifications

Table 112. Avery Dennison Acrylic Adhesives Sales (MT), Revenue (\$ Million), Price (USD/MT) and Gross Margin (2019-2024)

Table 113. Avery Dennison Main Business

Table 114. Avery Dennison Latest Developments

Table 115. Tesa SE Basic Information, Acrylic Adhesives Manufacturing Base, Sales Area and Its Competitors

Table 116. Tesa SE Acrylic Adhesives Product Portfolios and Specifications

Table 117. Tesa SE Acrylic Adhesives Sales (MT), Revenue (\$ Million), Price (USD/MT)



and Gross Margin (2019-2024)

Table 118. Tesa SE Main Business

Table 119. Tesa SE Latest Developments

Table 120. LG Chem Basic Information, Acrylic Adhesives Manufacturing Base, Sales Area and Its Competitors

Table 121. LG Chem Acrylic Adhesives Product Portfolios and Specifications

Table 122. LG Chem Acrylic Adhesives Sales (MT), Revenue (\$ Million), Price

(USD/MT) and Gross Margin (2019-2024)

Table 123. LG Chem Main Business

Table 124. LG Chem Latest Developments

Table 125. Berry Plastics Basic Information, Acrylic Adhesives Manufacturing Base,

Sales Area and Its Competitors

Table 126. Berry Plastics Acrylic Adhesives Product Portfolios and Specifications

Table 127. Berry Plastics Acrylic Adhesives Sales (MT), Revenue (\$ Million), Price

(USD/MT) and Gross Margin (2019-2024)

Table 128. Berry Plastics Main Business

Table 129. Berry Plastics Latest Developments

Table 130. Jiangyin Shuanghua Basic Information, Acrylic Adhesives Manufacturing

Base, Sales Area and Its Competitors

Table 131. Jiangyin Shuanghua Acrylic Adhesives Product Portfolios and Specifications

Table 132. Jiangyin Shuanghua Acrylic Adhesives Sales (MT), Revenue (\$ Million),

Price (USD/MT) and Gross Margin (2019-2024)

Table 133. Jiangyin Shuanghua Main Business

Table 134. Jiangyin Shuanghua Latest Developments

Table 135. Xinfeng Group Basic Information, Acrylic Adhesives Manufacturing Base,

Sales Area and Its Competitors

Table 136. Xinfeng Group Acrylic Adhesives Product Portfolios and Specifications

Table 137. Xinfeng Group Acrylic Adhesives Sales (MT), Revenue (\$ Million), Price

(USD/MT) and Gross Margin (2019-2024)

Table 138. Xinfeng Group Main Business

Table 139. Xinfeng Group Latest Developments

Table 140. Sika AG Basic Information, Acrylic Adhesives Manufacturing Base, Sales

Area and Its Competitors

Table 141. Sika AG Acrylic Adhesives Product Portfolios and Specifications

Table 142. Sika AG Acrylic Adhesives Sales (MT), Revenue (\$ Million), Price (USD/MT)

and Gross Margin (2019-2024)

Table 143. Sika AG Main Business

Table 144. Sika AG Latest Developments

Table 145. DuPont Basic Information, Acrylic Adhesives Manufacturing Base, Sales



Area and Its Competitors

Table 146. DuPont Acrylic Adhesives Product Portfolios and Specifications

Table 147. DuPont Acrylic Adhesives Sales (MT), Revenue (\$ Million), Price (USD/MT)

and Gross Margin (2019-2024)

Table 148. DuPont Main Business

Table 149. DuPont Latest Developments

Table 150. Ashland Basic Information, Acrylic Adhesives Manufacturing Base, Sales

Area and Its Competitors

Table 151. Ashland Acrylic Adhesives Product Portfolios and Specifications

Table 152. Ashland Acrylic Adhesives Sales (MT), Revenue (\$ Million), Price (USD/MT)

and Gross Margin (2019-2024)

Table 153. Ashland Main Business

Table 154. Ashland Latest Developments

Table 155. Franklin International Basic Information, Acrylic Adhesives Manufacturing

Base, Sales Area and Its Competitors

Table 156. Franklin International Acrylic Adhesives Product Portfolios and

Specifications

Table 157. Franklin International Acrylic Adhesives Sales (MT), Revenue (\$ Million),

Price (USD/MT) and Gross Margin (2019-2024)

Table 158. Franklin International Main Business

Table 159. Franklin International Latest Developments

Table 160. Huntsman Basic Information, Acrylic Adhesives Manufacturing Base, Sales

Area and Its Competitors

Table 161. Huntsman Acrylic Adhesives Product Portfolios and Specifications

Table 162. Huntsman Acrylic Adhesives Sales (MT), Revenue (\$ Million), Price

(USD/MT) and Gross Margin (2019-2024)

Table 163. Huntsman Main Business

Table 164. Huntsman Latest Developments

Table 165. Illinois Tool Works Basic Information, Acrylic Adhesives Manufacturing Base,

Sales Area and Its Competitors

Table 166. Illinois Tool Works Acrylic Adhesives Product Portfolios and Specifications

Table 167. Illinois Tool Works Acrylic Adhesives Sales (MT), Revenue (\$ Million), Price

(USD/MT) and Gross Margin (2019-2024)

Table 168. Illinois Tool Works Main Business

Table 169. Illinois Tool Works Latest Developments

Table 170. LORD Corporation Basic Information, Acrylic Adhesives Manufacturing

Base, Sales Area and Its Competitors

Table 171. LORD Corporation Acrylic Adhesives Product Portfolios and Specifications

Table 172. LORD Corporation Acrylic Adhesives Sales (MT), Revenue (\$ Million), Price



(USD/MT) and Gross Margin (2019-2024)

Table 173. LORD Corporation Main Business

Table 174. LORD Corporation Latest Developments

Table 175. Loxeal Basic Information, Acrylic Adhesives Manufacturing Base, Sales Area and Its Competitors

Table 176. Loxeal Acrylic Adhesives Product Portfolios and Specifications

Table 177. Loxeal Acrylic Adhesives Sales (MT), Revenue (\$ Million), Price (USD/MT) and Gross Margin (2019-2024)

Table 178. Loxeal Main Business

Table 179. Loxeal Latest Developments

Table 180. Mapei Basic Information, Acrylic Adhesives Manufacturing Base, Sales Area and Its Competitors

Table 181. Mapei Acrylic Adhesives Product Portfolios and Specifications

Table 182. Mapei Acrylic Adhesives Sales (MT), Revenue (\$ Million), Price (USD/MT) and Gross Margin (2019-2024)

Table 183. Mapei Main Business

Table 184. Mapei Latest Developments

Table 185. Huitian Basic Information, Acrylic Adhesives Manufacturing Base, Sales Area and Its Competitors

Table 186. Huitian Acrylic Adhesives Product Portfolios and Specifications

Table 187. Huitian Acrylic Adhesives Sales (MT), Revenue (\$ Million), Price (USD/MT) and Gross Margin (2019-2024)

Table 188. Huitian Main Business

Table 189. Huitian Latest Developments

Table 190. Pidilite Industries Basic Information, Acrylic Adhesives Manufacturing Base,

Sales Area and Its Competitors

Table 191. Pidilite Industries Acrylic Adhesives Product Portfolios and Specifications

Table 192. Pidilite Industries Acrylic Adhesives Sales (MT), Revenue (\$ Million), Price (USD/MT) and Gross Margin (2019-2024)

Table 193. Pidilite Industries Main Business

Table 194. Pidilite Industries Latest Developments

Table 195. Panacol-Elosol GmbH Basic Information, Acrylic Adhesives Manufacturing

Base, Sales Area and Its Competitors

Table 196. Panacol-Elosol GmbH Acrylic Adhesives Product Portfolios and Specifications

Table 197. Panacol-Elosol GmbH Acrylic Adhesives Sales (MT), Revenue (\$ Million),

Price (USD/MT) and Gross Margin (2019-2024)

Table 198. Panacol-Elosol GmbH Main Business

Table 199. Panacol-Elosol GmbH Latest Developments







List Of Figures

LIST OF FIGURES

- Figure 1. Picture of Acrylic Adhesives
- Figure 2. Acrylic Adhesives Report Years Considered
- Figure 3. Research Objectives
- Figure 4. Research Methodology
- Figure 5. Research Process and Data Source
- Figure 6. Global Acrylic Adhesives Sales Growth Rate 2019-2030 (MT)
- Figure 7. Global Acrylic Adhesives Revenue Growth Rate 2019-2030 (\$ Millions)
- Figure 8. Acrylic Adhesives Sales by Region (2019, 2023 & 2030) & (\$ Millions)
- Figure 9. Product Picture of Water-based
- Figure 10. Product Picture of Solvent-based
- Figure 11. Product Picture of Reactive
- Figure 12. Product Picture of Other
- Figure 13. Global Acrylic Adhesives Sales Market Share by Type in 2023
- Figure 14. Global Acrylic Adhesives Revenue Market Share by Type (2019-2024)
- Figure 15. Acrylic Adhesives Consumed in Packaging
- Figure 16. Global Acrylic Adhesives Market: Packaging (2019-2024) & (MT)
- Figure 17. Acrylic Adhesives Consumed in Building & Construction
- Figure 18. Global Acrylic Adhesives Market: Building & Construction (2019-2024) & (MT)
- Figure 19. Acrylic Adhesives Consumed in Automotive & Transportation
- Figure 20. Global Acrylic Adhesives Market: Automotive & Transportation (2019-2024) & (MT)
- Figure 21. Acrylic Adhesives Consumed in Electrical and Electronics
- Figure 22. Global Acrylic Adhesives Market: Electrical and Electronics (2019-2024) & (MT)
- Figure 23. Acrylic Adhesives Consumed in Energy & Power
- Figure 24. Global Acrylic Adhesives Market: Energy & Power (2019-2024) & (MT)
- Figure 25. Acrylic Adhesives Consumed in Others
- Figure 26. Global Acrylic Adhesives Market: Others (2019-2024) & (MT)
- Figure 27. Global Acrylic Adhesives Sales Market Share by Application (2023)
- Figure 28. Global Acrylic Adhesives Revenue Market Share by Application in 2023
- Figure 29. Acrylic Adhesives Sales Market by Company in 2023 (MT)
- Figure 30. Global Acrylic Adhesives Sales Market Share by Company in 2023
- Figure 31. Acrylic Adhesives Revenue Market by Company in 2023 (\$ Million)
- Figure 32. Global Acrylic Adhesives Revenue Market Share by Company in 2023



Figure 33. Global Acrylic Adhesives Sales Market Share by Geographic Region (2019-2024)

Figure 34. Global Acrylic Adhesives Revenue Market Share by Geographic Region in 2023

Figure 35. Americas Acrylic Adhesives Sales 2019-2024 (MT)

Figure 36. Americas Acrylic Adhesives Revenue 2019-2024 (\$ Millions)

Figure 37. APAC Acrylic Adhesives Sales 2019-2024 (MT)

Figure 38. APAC Acrylic Adhesives Revenue 2019-2024 (\$ Millions)

Figure 39. Europe Acrylic Adhesives Sales 2019-2024 (MT)

Figure 40. Europe Acrylic Adhesives Revenue 2019-2024 (\$ Millions)

Figure 41. Middle East & Africa Acrylic Adhesives Sales 2019-2024 (MT)

Figure 42. Middle East & Africa Acrylic Adhesives Revenue 2019-2024 (\$ Millions)

Figure 43. Americas Acrylic Adhesives Sales Market Share by Country in 2023

Figure 44. Americas Acrylic Adhesives Revenue Market Share by Country in 2023

Figure 45. Americas Acrylic Adhesives Sales Market Share by Type (2019-2024)

Figure 46. Americas Acrylic Adhesives Sales Market Share by Application (2019-2024)

Figure 47. United States Acrylic Adhesives Revenue Growth 2019-2024 (\$ Millions)

Figure 48. Canada Acrylic Adhesives Revenue Growth 2019-2024 (\$ Millions)

Figure 49. Mexico Acrylic Adhesives Revenue Growth 2019-2024 (\$ Millions)

Figure 50. Brazil Acrylic Adhesives Revenue Growth 2019-2024 (\$ Millions)

Figure 51. APAC Acrylic Adhesives Sales Market Share by Region in 2023

Figure 52. APAC Acrylic Adhesives Revenue Market Share by Regions in 2023

Figure 53. APAC Acrylic Adhesives Sales Market Share by Type (2019-2024)

Figure 54. APAC Acrylic Adhesives Sales Market Share by Application (2019-2024)

Figure 55. China Acrylic Adhesives Revenue Growth 2019-2024 (\$ Millions)

Figure 56. Japan Acrylic Adhesives Revenue Growth 2019-2024 (\$ Millions)

Figure 57. South Korea Acrylic Adhesives Revenue Growth 2019-2024 (\$ Millions)

Figure 58. Southeast Asia Acrylic Adhesives Revenue Growth 2019-2024 (\$ Millions)

Figure 59. India Acrylic Adhesives Revenue Growth 2019-2024 (\$ Millions)

Figure 60. Australia Acrylic Adhesives Revenue Growth 2019-2024 (\$ Millions)

Figure 61. China Taiwan Acrylic Adhesives Revenue Growth 2019-2024 (\$ Millions)

Figure 62. Europe Acrylic Adhesives Sales Market Share by Country in 2023

Figure 63. Europe Acrylic Adhesives Revenue Market Share by Country in 2023

Figure 64. Europe Acrylic Adhesives Sales Market Share by Type (2019-2024)

Figure 65. Europe Acrylic Adhesives Sales Market Share by Application (2019-2024)

Figure 66. Germany Acrylic Adhesives Revenue Growth 2019-2024 (\$ Millions)

Figure 67. France Acrylic Adhesives Revenue Growth 2019-2024 (\$ Millions)

Figure 68. UK Acrylic Adhesives Revenue Growth 2019-2024 (\$ Millions)

Figure 69. Italy Acrylic Adhesives Revenue Growth 2019-2024 (\$ Millions)



- Figure 70. Russia Acrylic Adhesives Revenue Growth 2019-2024 (\$ Millions)
- Figure 71. Middle East & Africa Acrylic Adhesives Sales Market Share by Country in 2023
- Figure 72. Middle East & Africa Acrylic Adhesives Revenue Market Share by Country in 2023
- Figure 73. Middle East & Africa Acrylic Adhesives Sales Market Share by Type (2019-2024)
- Figure 74. Middle East & Africa Acrylic Adhesives Sales Market Share by Application (2019-2024)
- Figure 75. Egypt Acrylic Adhesives Revenue Growth 2019-2024 (\$ Millions)
- Figure 76. South Africa Acrylic Adhesives Revenue Growth 2019-2024 (\$ Millions)
- Figure 77. Israel Acrylic Adhesives Revenue Growth 2019-2024 (\$ Millions)
- Figure 78. Turkey Acrylic Adhesives Revenue Growth 2019-2024 (\$ Millions)
- Figure 79. GCC Country Acrylic Adhesives Revenue Growth 2019-2024 (\$ Millions)
- Figure 80. Manufacturing Cost Structure Analysis of Acrylic Adhesives in 2023
- Figure 81. Manufacturing Process Analysis of Acrylic Adhesives
- Figure 82. Industry Chain Structure of Acrylic Adhesives
- Figure 83. Channels of Distribution
- Figure 84. Global Acrylic Adhesives Sales Market Forecast by Region (2025-2030)
- Figure 85. Global Acrylic Adhesives Revenue Market Share Forecast by Region (2025-2030)
- Figure 86. Global Acrylic Adhesives Sales Market Share Forecast by Type (2025-2030)
- Figure 87. Global Acrylic Adhesives Revenue Market Share Forecast by Type (2025-2030)
- Figure 88. Global Acrylic Adhesives Sales Market Share Forecast by Application (2025-2030)
- Figure 89. Global Acrylic Adhesives Revenue Market Share Forecast by Application (2025-2030)



I would like to order

Product name: Global Acrylic Adhesives Market Growth 2024-2030

Product link: https://marketpublishers.com/r/G01CB4CDFBDCEN.html

Price: US\$ 3,660.00 (Single User License / Electronic Delivery)

If you want to order Corporate License or Hard Copy, please, contact our Customer

Service:

info@marketpublishers.com

Payment

To pay by Credit Card (Visa, MasterCard, American Express, PayPal), please, click button on product page https://marketpublishers.com/r/G01CB4CDFBDCEN.html

To pay by Wire Transfer, please, fill in your contact details in the form below:

First name:	
Last name:	
Email:	
Company:	
Address:	
City:	
Zip code:	
Country:	
Tel:	
Fax:	
Your message:	
	**All fields are required
	Custumer signature

Please, note that by ordering from marketpublishers.com you are agreeing to our Terms & Conditions at https://marketpublishers.com/docs/terms.html

To place an order via fax simply print this form, fill in the information below and fax the completed form to +44 20 7900 3970