

# Global Acoustic And Thermal Insulation Materials Market Growth 2024-2030

https://marketpublishers.com/r/G5314FE1D013EN.html

Date: November 2024

Pages: 127

Price: US\$ 3,660.00 (Single User License)

ID: G5314FE1D013EN

# **Abstracts**

The report requires updating with new data and is sent in 48 hours after order is placed.

Acoustic And Thermal Insulation Materials are special materials used to reduce heat transfer and sound transmission. The main purpose of these materials is to block or weaken the transfer of heat and sound through their physical properties, thereby providing the required thermal and sound insulation effects in different application scenarios.

The global Acoustic And Thermal Insulation Materials market size is projected to grow from US\$ million in 2024 to US\$ million in 2030; it is expected to grow at a CAGR of %from 2024 to 2030.

LP Information, Inc. (LPI) 'newest research report, the "Acoustic And Thermal Insulation Materials Industry Forecast" looks at past sales and reviews total world Acoustic And Thermal Insulation Materials sales in 2023, providing a comprehensive analysis by region and market sector of projected Acoustic And Thermal Insulation Materials sales for 2024 through 2030. With Acoustic And Thermal Insulation Materials sales broken down by region, market sector and sub-sector, this report provides a detailed analysis in US\$ millions of the world Acoustic And Thermal Insulation Materials industry.

This Insight Report provides a comprehensive analysis of the global Acoustic And Thermal Insulation Materials landscape and highlights key trends related to product segmentation, company formation, revenue, and market share, latest development, and M&A activity. This report also analyzes the strategies of leading global companies with a focus on Acoustic And Thermal Insulation Materials portfolios and capabilities, market



entry strategies, market positions, and geographic footprints, to better understand these firms' unique position in an accelerating global Acoustic And Thermal Insulation Materials market.

This Insight Report evaluates the key market trends, drivers, and affecting factors shaping the global outlook for Acoustic And Thermal Insulation Materials and breaks down the forecast by Type, by Application, geography, and market size to highlight emerging pockets of opportunity. With a transparent methodology based on hundreds of bottom-up qualitative and quantitative market inputs, this study forecast offers a highly nuanced view of the current state and future trajectory in the global Acoustic And Thermal Insulation Materials.

United States market for Acoustic And Thermal Insulation Materials is estimated to increase from US\$ million in 2023 to US\$ million by 2030, at a CAGR of % from 2024 through 2030.

China market for Acoustic And Thermal Insulation Materials is estimated to increase from US\$ million in 2023 to US\$ million by 2030, at a CAGR of % from 2024 through 2030.

Europe market for Acoustic And Thermal Insulation Materials is estimated to increase from US\$ million in 2023 to US\$ million by 2030, at a CAGR of % from 2024 through 2030.

Global key Acoustic And Thermal Insulation Materials players cover Aim Limited, Cellecta, Cellofoam, Dow, Grupo Flexicel, etc. In terms of revenue, the global two largest companies occupied for a share nearly

% in 2023.

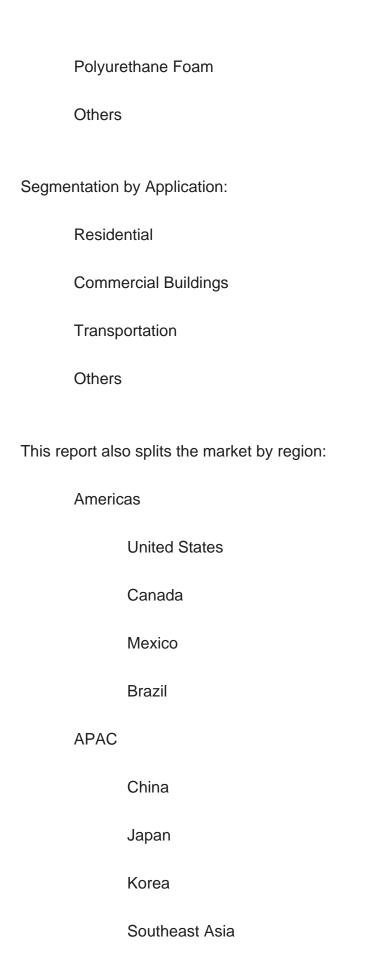
This report presents a comprehensive overview, market shares, and growth opportunities of Acoustic And Thermal Insulation Materials market by product type, application, key manufacturers and key regions and countries.

Segmentation by Type:

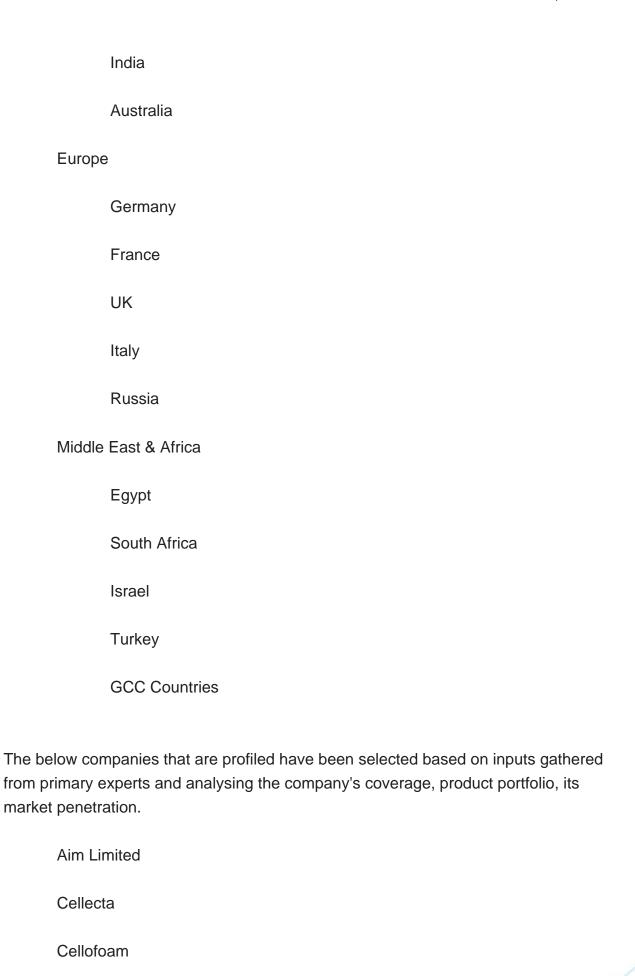
Polystyrene Foam

Mineral Wool

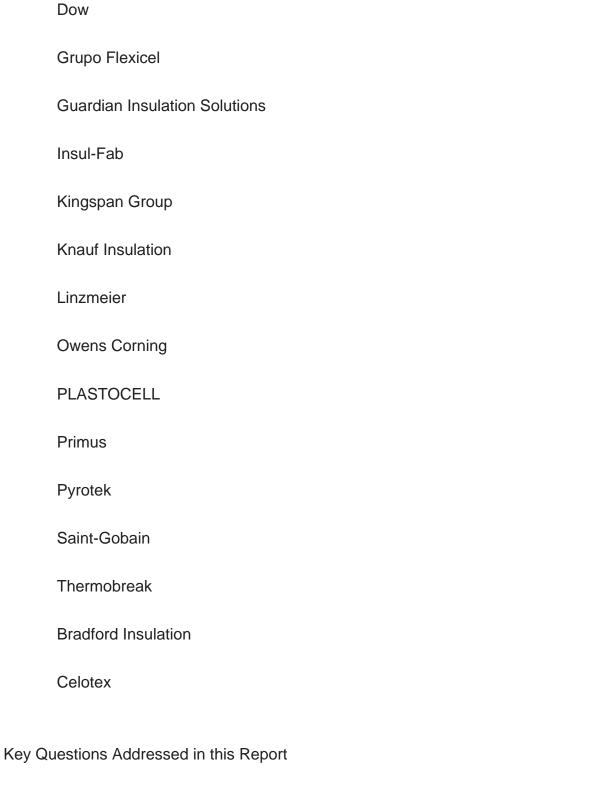












What is the 10-year outlook for the global Acoustic And Thermal Insulation Materials market?

What factors are driving Acoustic And Thermal Insulation Materials market growth, globally and by region?



Which technologies are poised for the fastest growth by market and region?

How do Acoustic And Thermal Insulation Materials market opportunities vary by end market size?

How does Acoustic And Thermal Insulation Materials break out by Type, by Application?



# **Contents**

#### 1 SCOPE OF THE REPORT

- 1.1 Market Introduction
- 1.2 Years Considered
- 1.3 Research Objectives
- 1.4 Market Research Methodology
- 1.5 Research Process and Data Source
- 1.6 Economic Indicators
- 1.7 Currency Considered
- 1.8 Market Estimation Caveats

# **2 EXECUTIVE SUMMARY**

- 2.1 World Market Overview
  - 2.1.1 Global Acoustic And Thermal Insulation Materials Annual Sales 2019-2030
- 2.1.2 World Current & Future Analysis for Acoustic And Thermal Insulation Materials by Geographic Region, 2019, 2023 & 2030
- 2.1.3 World Current & Future Analysis for Acoustic And Thermal Insulation Materials by Country/Region, 2019, 2023 & 2030
- 2.2 Acoustic And Thermal Insulation Materials Segment by Type
  - 2.2.1 Polystyrene Foam
  - 2.2.2 Mineral Wool
  - 2.2.3 Polyurethane Foam
  - 2.2.4 Others
- 2.3 Acoustic And Thermal Insulation Materials Sales by Type
- 2.3.1 Global Acoustic And Thermal Insulation Materials Sales Market Share by Type (2019-2024)
- 2.3.2 Global Acoustic And Thermal Insulation Materials Revenue and Market Share by Type (2019-2024)
- 2.3.3 Global Acoustic And Thermal Insulation Materials Sale Price by Type (2019-2024)
- 2.4 Acoustic And Thermal Insulation Materials Segment by Application
  - 2.4.1 Residential
  - 2.4.2 Commercial Buildings
  - 2.4.3 Transportation
  - 2.4.4 Others
- 2.5 Acoustic And Thermal Insulation Materials Sales by Application



- 2.5.1 Global Acoustic And Thermal Insulation Materials Sale Market Share by Application (2019-2024)
- 2.5.2 Global Acoustic And Thermal Insulation Materials Revenue and Market Share by Application (2019-2024)
- 2.5.3 Global Acoustic And Thermal Insulation Materials Sale Price by Application (2019-2024)

# **3 GLOBAL BY COMPANY**

- 3.1 Global Acoustic And Thermal Insulation Materials Breakdown Data by Company
- 3.1.1 Global Acoustic And Thermal Insulation Materials Annual Sales by Company (2019-2024)
- 3.1.2 Global Acoustic And Thermal Insulation Materials Sales Market Share by Company (2019-2024)
- 3.2 Global Acoustic And Thermal Insulation Materials Annual Revenue by Company (2019-2024)
- 3.2.1 Global Acoustic And Thermal Insulation Materials Revenue by Company (2019-2024)
- 3.2.2 Global Acoustic And Thermal Insulation Materials Revenue Market Share by Company (2019-2024)
- 3.3 Global Acoustic And Thermal Insulation Materials Sale Price by Company
- 3.4 Key Manufacturers Acoustic And Thermal Insulation Materials Producing Area Distribution, Sales Area, Product Type
- 3.4.1 Key Manufacturers Acoustic And Thermal Insulation Materials Product Location Distribution
- 3.4.2 Players Acoustic And Thermal Insulation Materials Products Offered
- 3.5 Market Concentration Rate Analysis
  - 3.5.1 Competition Landscape Analysis
  - 3.5.2 Concentration Ratio (CR3, CR5 and CR10) & (2019-2024)
- 3.6 New Products and Potential Entrants
- 3.7 Market M&A Activity & Strategy

# 4 WORLD HISTORIC REVIEW FOR ACOUSTIC AND THERMAL INSULATION MATERIALS BY GEOGRAPHIC REGION

- 4.1 World Historic Acoustic And Thermal Insulation Materials Market Size by Geographic Region (2019-2024)
- 4.1.1 Global Acoustic And Thermal Insulation Materials Annual Sales by Geographic Region (2019-2024)



- 4.1.2 Global Acoustic And Thermal Insulation Materials Annual Revenue by Geographic Region (2019-2024)
- 4.2 World Historic Acoustic And Thermal Insulation Materials Market Size by Country/Region (2019-2024)
- 4.2.1 Global Acoustic And Thermal Insulation Materials Annual Sales by Country/Region (2019-2024)
- 4.2.2 Global Acoustic And Thermal Insulation Materials Annual Revenue by Country/Region (2019-2024)
- 4.3 Americas Acoustic And Thermal Insulation Materials Sales Growth
- 4.4 APAC Acoustic And Thermal Insulation Materials Sales Growth
- 4.5 Europe Acoustic And Thermal Insulation Materials Sales Growth
- 4.6 Middle East & Africa Acoustic And Thermal Insulation Materials Sales Growth

#### **5 AMERICAS**

- 5.1 Americas Acoustic And Thermal Insulation Materials Sales by Country
- 5.1.1 Americas Acoustic And Thermal Insulation Materials Sales by Country (2019-2024)
- 5.1.2 Americas Acoustic And Thermal Insulation Materials Revenue by Country (2019-2024)
- 5.2 Americas Acoustic And Thermal Insulation Materials Sales by Type (2019-2024)
- 5.3 Americas Acoustic And Thermal Insulation Materials Sales by Application (2019-2024)
- 5.4 United States
- 5.5 Canada
- 5.6 Mexico
- 5.7 Brazil

# 6 APAC

- 6.1 APAC Acoustic And Thermal Insulation Materials Sales by Region
- 6.1.1 APAC Acoustic And Thermal Insulation Materials Sales by Region (2019-2024)
- 6.1.2 APAC Acoustic And Thermal Insulation Materials Revenue by Region (2019-2024)
- 6.2 APAC Acoustic And Thermal Insulation Materials Sales by Type (2019-2024)
- 6.3 APAC Acoustic And Thermal Insulation Materials Sales by Application (2019-2024)
- 6.4 China
- 6.5 Japan
- 6.6 South Korea



- 6.7 Southeast Asia
- 6.8 India
- 6.9 Australia
- 6.10 China Taiwan

### **7 EUROPE**

- 7.1 Europe Acoustic And Thermal Insulation Materials by Country
  - 7.1.1 Europe Acoustic And Thermal Insulation Materials Sales by Country (2019-2024)
- 7.1.2 Europe Acoustic And Thermal Insulation Materials Revenue by Country (2019-2024)
- 7.2 Europe Acoustic And Thermal Insulation Materials Sales by Type (2019-2024)
- 7.3 Europe Acoustic And Thermal Insulation Materials Sales by Application (2019-2024)
- 7.4 Germany
- 7.5 France
- 7.6 UK
- 7.7 Italy
- 7.8 Russia

# **8 MIDDLE EAST & AFRICA**

- 8.1 Middle East & Africa Acoustic And Thermal Insulation Materials by Country
- 8.1.1 Middle East & Africa Acoustic And Thermal Insulation Materials Sales by Country (2019-2024)
- 8.1.2 Middle East & Africa Acoustic And Thermal Insulation Materials Revenue by Country (2019-2024)
- 8.2 Middle East & Africa Acoustic And Thermal Insulation Materials Sales by Type (2019-2024)
- 8.3 Middle East & Africa Acoustic And Thermal Insulation Materials Sales by Application (2019-2024)
- 8.4 Egypt
- 8.5 South Africa
- 8.6 Israel
- 8.7 Turkey
- 8.8 GCC Countries

# 9 MARKET DRIVERS, CHALLENGES AND TRENDS

9.1 Market Drivers & Growth Opportunities



- 9.2 Market Challenges & Risks
- 9.3 Industry Trends

### 10 MANUFACTURING COST STRUCTURE ANALYSIS

- 10.1 Raw Material and Suppliers
- 10.2 Manufacturing Cost Structure Analysis of Acoustic And Thermal Insulation Materials
- 10.3 Manufacturing Process Analysis of Acoustic And Thermal Insulation Materials
- 10.4 Industry Chain Structure of Acoustic And Thermal Insulation Materials

# 11 MARKETING, DISTRIBUTORS AND CUSTOMER

- 11.1 Sales Channel
  - 11.1.1 Direct Channels
  - 11.1.2 Indirect Channels
- 11.2 Acoustic And Thermal Insulation Materials Distributors
- 11.3 Acoustic And Thermal Insulation Materials Customer

# 12 WORLD FORECAST REVIEW FOR ACOUSTIC AND THERMAL INSULATION MATERIALS BY GEOGRAPHIC REGION

- 12.1 Global Acoustic And Thermal Insulation Materials Market Size Forecast by Region 12.1.1 Global Acoustic And Thermal Insulation Materials Forecast by Region (2025-2030)
- 12.1.2 Global Acoustic And Thermal Insulation Materials Annual Revenue Forecast by Region (2025-2030)
- 12.2 Americas Forecast by Country (2025-2030)
- 12.3 APAC Forecast by Region (2025-2030)
- 12.4 Europe Forecast by Country (2025-2030)
- 12.5 Middle East & Africa Forecast by Country (2025-2030)
- 12.6 Global Acoustic And Thermal Insulation Materials Forecast by Type (2025-2030)
- 12.7 Global Acoustic And Thermal Insulation Materials Forecast by Application (2025-2030)

### 13 KEY PLAYERS ANALYSIS

- 13.1 Aim Limited
  - 13.1.1 Aim Limited Company Information



- 13.1.2 Aim Limited Acoustic And Thermal Insulation Materials Product Portfolios and Specifications
- 13.1.3 Aim Limited Acoustic And Thermal Insulation Materials Sales, Revenue, Price and Gross Margin (2019-2024)
  - 13.1.4 Aim Limited Main Business Overview
  - 13.1.5 Aim Limited Latest Developments
- 13.2 Cellecta
  - 13.2.1 Cellecta Company Information
- 13.2.2 Cellecta Acoustic And Thermal Insulation Materials Product Portfolios and Specifications
- 13.2.3 Cellecta Acoustic And Thermal Insulation Materials Sales, Revenue, Price and Gross Margin (2019-2024)
  - 13.2.4 Cellecta Main Business Overview
  - 13.2.5 Cellecta Latest Developments
- 13.3 Cellofoam
  - 13.3.1 Cellofoam Company Information
- 13.3.2 Cellofoam Acoustic And Thermal Insulation Materials Product Portfolios and Specifications
- 13.3.3 Cellofoam Acoustic And Thermal Insulation Materials Sales, Revenue, Price and Gross Margin (2019-2024)
  - 13.3.4 Cellofoam Main Business Overview
  - 13.3.5 Cellofoam Latest Developments
- 13.4 Dow
  - 13.4.1 Dow Company Information
- 13.4.2 Dow Acoustic And Thermal Insulation Materials Product Portfolios and Specifications
- 13.4.3 Dow Acoustic And Thermal Insulation Materials Sales, Revenue, Price and Gross Margin (2019-2024)
  - 13.4.4 Dow Main Business Overview
  - 13.4.5 Dow Latest Developments
- 13.5 Grupo Flexicel
  - 13.5.1 Grupo Flexicel Company Information
- 13.5.2 Grupo Flexicel Acoustic And Thermal Insulation Materials Product Portfolios and Specifications
- 13.5.3 Grupo Flexicel Acoustic And Thermal Insulation Materials Sales, Revenue, Price and Gross Margin (2019-2024)
  - 13.5.4 Grupo Flexicel Main Business Overview
  - 13.5.5 Grupo Flexicel Latest Developments
- 13.6 Guardian Insulation Solutions



- 13.6.1 Guardian Insulation Solutions Company Information
- 13.6.2 Guardian Insulation Solutions Acoustic And Thermal Insulation Materials Product Portfolios and Specifications
- 13.6.3 Guardian Insulation Solutions Acoustic And Thermal Insulation Materials Sales, Revenue, Price and Gross Margin (2019-2024)
  - 13.6.4 Guardian Insulation Solutions Main Business Overview
  - 13.6.5 Guardian Insulation Solutions Latest Developments
- 13.7 Insul-Fab
  - 13.7.1 Insul-Fab Company Information
- 13.7.2 Insul-Fab Acoustic And Thermal Insulation Materials Product Portfolios and Specifications
- 13.7.3 Insul-Fab Acoustic And Thermal Insulation Materials Sales, Revenue, Price and Gross Margin (2019-2024)
  - 13.7.4 Insul-Fab Main Business Overview
  - 13.7.5 Insul-Fab Latest Developments
- 13.8 Kingspan Group
  - 13.8.1 Kingspan Group Company Information
- 13.8.2 Kingspan Group Acoustic And Thermal Insulation Materials Product Portfolios and Specifications
- 13.8.3 Kingspan Group Acoustic And Thermal Insulation Materials Sales, Revenue, Price and Gross Margin (2019-2024)
  - 13.8.4 Kingspan Group Main Business Overview
  - 13.8.5 Kingspan Group Latest Developments
- 13.9 Knauf Insulation
  - 13.9.1 Knauf Insulation Company Information
- 13.9.2 Knauf Insulation Acoustic And Thermal Insulation Materials Product Portfolios and Specifications
- 13.9.3 Knauf Insulation Acoustic And Thermal Insulation Materials Sales, Revenue, Price and Gross Margin (2019-2024)
  - 13.9.4 Knauf Insulation Main Business Overview
  - 13.9.5 Knauf Insulation Latest Developments
- 13.10 Linzmeier
  - 13.10.1 Linzmeier Company Information
- 13.10.2 Linzmeier Acoustic And Thermal Insulation Materials Product Portfolios and Specifications
- 13.10.3 Linzmeier Acoustic And Thermal Insulation Materials Sales, Revenue, Price and Gross Margin (2019-2024)
  - 13.10.4 Linzmeier Main Business Overview
  - 13.10.5 Linzmeier Latest Developments



- 13.11 Owens Corning
  - 13.11.1 Owens Corning Company Information
- 13.11.2 Owens Corning Acoustic And Thermal Insulation Materials Product Portfolios and Specifications
- 13.11.3 Owens Corning Acoustic And Thermal Insulation Materials Sales, Revenue, Price and Gross Margin (2019-2024)
  - 13.11.4 Owens Corning Main Business Overview
  - 13.11.5 Owens Corning Latest Developments
- 13.12 PLASTOCELL
  - 13.12.1 PLASTOCELL Company Information
- 13.12.2 PLASTOCELL Acoustic And Thermal Insulation Materials Product Portfolios and Specifications
- 13.12.3 PLASTOCELL Acoustic And Thermal Insulation Materials Sales, Revenue, Price and Gross Margin (2019-2024)
  - 13.12.4 PLASTOCELL Main Business Overview
  - 13.12.5 PLASTOCELL Latest Developments
- **13.13 Primus** 
  - 13.13.1 Primus Company Information
- 13.13.2 Primus Acoustic And Thermal Insulation Materials Product Portfolios and Specifications
- 13.13.3 Primus Acoustic And Thermal Insulation Materials Sales, Revenue, Price and Gross Margin (2019-2024)
  - 13.13.4 Primus Main Business Overview
  - 13.13.5 Primus Latest Developments
- 13.14 Pyrotek
  - 13.14.1 Pyrotek Company Information
- 13.14.2 Pyrotek Acoustic And Thermal Insulation Materials Product Portfolios and Specifications
- 13.14.3 Pyrotek Acoustic And Thermal Insulation Materials Sales, Revenue, Price and Gross Margin (2019-2024)
  - 13.14.4 Pyrotek Main Business Overview
  - 13.14.5 Pyrotek Latest Developments
- 13.15 Saint-Gobain
  - 13.15.1 Saint-Gobain Company Information
- 13.15.2 Saint-Gobain Acoustic And Thermal Insulation Materials Product Portfolios and Specifications
- 13.15.3 Saint-Gobain Acoustic And Thermal Insulation Materials Sales, Revenue, Price and Gross Margin (2019-2024)
  - 13.15.4 Saint-Gobain Main Business Overview



- 13.15.5 Saint-Gobain Latest Developments
- 13.16 Thermobreak
- 13.16.1 Thermobreak Company Information
- 13.16.2 Thermobreak Acoustic And Thermal Insulation Materials Product Portfolios and Specifications
- 13.16.3 Thermobreak Acoustic And Thermal Insulation Materials Sales, Revenue, Price and Gross Margin (2019-2024)
  - 13.16.4 Thermobreak Main Business Overview
  - 13.16.5 Thermobreak Latest Developments
- 13.17 Bradford Insulation
  - 13.17.1 Bradford Insulation Company Information
- 13.17.2 Bradford Insulation Acoustic And Thermal Insulation Materials Product Portfolios and Specifications
- 13.17.3 Bradford Insulation Acoustic And Thermal Insulation Materials Sales, Revenue, Price and Gross Margin (2019-2024)
  - 13.17.4 Bradford Insulation Main Business Overview
  - 13.17.5 Bradford Insulation Latest Developments
- 13.18 Celotex
  - 13.18.1 Celotex Company Information
- 13.18.2 Celotex Acoustic And Thermal Insulation Materials Product Portfolios and Specifications
- 13.18.3 Celotex Acoustic And Thermal Insulation Materials Sales, Revenue, Price and Gross Margin (2019-2024)
  - 13.18.4 Celotex Main Business Overview
  - 13.18.5 Celotex Latest Developments

### 14 RESEARCH FINDINGS AND CONCLUSION

#### LIST OFTABLES

- Table 1. Acoustic AndThermal Insulation Materials Annual Sales CAGR by Geographic Region (2019, 2023 & 2030) & (\$ millions)
- Table 2. Acoustic AndThermal Insulation Materials Annual Sales CAGR by
- Country/Region (2019, 2023 & 2030) & (\$ millions)
- Table 3. Major Players of PolystyreneFoam
- Table 4. Major Players of Mineral Wool
- Table 5. Major Players of PolyurethaneFoam
- Table 6. Major Players of Others



- Table 7. Global Acoustic AndThermal Insulation Materials Sales byType (2019-2024) & (Tons)
- Table 8. Global Acoustic AndThermal Insulation Materials Sales Market Share byType (2019-2024)
- Table 9. Global Acoustic AndThermal Insulation Materials Revenue byType (2019-2024) & (\$ million)
- Table 10. Global Acoustic AndThermal Insulation Materials Revenue Market Share byType (2019-2024)
- Table 11. Global Acoustic AndThermal Insulation Materials Sale Price byType (2019-2024) & (US\$/Ton)
- Table 12. Global Acoustic AndThermal Insulation Materials Sale by Application (2019-2024) & (Tons)
- Table 13. Global Acoustic AndThermal Insulation Materials Sale Market Share by Application (2019-2024)
- Table 14. Global Acoustic AndThermal Insulation Materials Revenue by Application (2019-2024) & (\$ million)
- Table 15. Global Acoustic AndThermal Insulation Materials Revenue Market Share by Application (2019-2024)
- Table 16. Global Acoustic AndThermal Insulation Materials Sale Price by Application (2019-2024) & (US\$/Ton)
- Table 17. Global Acoustic AndThermal Insulation Materials Sales by Company (2019-2024) & (Tons)
- Table 18. Global Acoustic AndThermal Insulation Materials Sales Market Share by Company (2019-2024)
- Table 19. Global Acoustic AndThermal Insulation Materials Revenue by Company (2019-2024) & (\$ millions)
- Table 20. Global Acoustic AndThermal Insulation Materials Revenue Market Share by Company (2019-2024)
- Table 21. Global Acoustic AndThermal Insulation Materials Sale Price by Company (2019-2024) & (US\$/Ton)
- Table 22. Key Manufacturers Acoustic AndThermal Insulation Materials Producing Area Distribution and Sales Area
- Table 23. Players Acoustic AndThermal Insulation Materials Products Offered
- Table 24. Acoustic AndThermal Insulation Materials Concentration Ratio (CR3, CR5 and CR10) & (2019-2024)
- Table 25. New Products and Potential Entrants
- Table 26. Market M&A Activity & Strategy
- Table 27. Global Acoustic AndThermal Insulation Materials Sales by Geographic Region (2019-2024) & (Tons)



- Table 28. Global Acoustic AndThermal Insulation Materials Sales Market Share Geographic Region (2019-2024)
- Table 29. Global Acoustic AndThermal Insulation Materials Revenue by Geographic Region (2019-2024) & (\$ millions)
- Table 30. Global Acoustic AndThermal Insulation Materials Revenue Market Share by Geographic Region (2019-2024)
- Table 31. Global Acoustic AndThermal Insulation Materials Sales by Country/Region (2019-2024) & (Tons)
- Table 32. Global Acoustic AndThermal Insulation Materials Sales Market Share by Country/Region (2019-2024)
- Table 33. Global Acoustic AndThermal Insulation Materials Revenue by Country/Region (2019-2024) & (\$ millions)
- Table 34. Global Acoustic AndThermal Insulation Materials Revenue Market Share by Country/Region (2019-2024)
- Table 35. Americas Acoustic AndThermal Insulation Materials Sales by Country (2019-2024) & (Tons)
- Table 36. Americas Acoustic AndThermal Insulation Materials Sales Market Share by Country (2019-2024)
- Table 37. Americas Acoustic AndThermal Insulation Materials Revenue by Country (2019-2024) & (\$ millions)
- Table 38. Americas Acoustic AndThermal Insulation Materials Sales byType (2019-2024) & (Tons)
- Table 39. Americas Acoustic AndThermal Insulation Materials Sales by Application (2019-2024) & (Tons)
- Table 40. APAC Acoustic AndThermal Insulation Materials Sales by Region (2019-2024) & (Tons)
- Table 41. APAC Acoustic AndThermal Insulation Materials Sales Market Share by Region (2019-2024)
- Table 42. APAC Acoustic AndThermal Insulation Materials Revenue by Region (2019-2024) & (\$ millions)
- Table 43. APAC Acoustic AndThermal Insulation Materials Sales byType (2019-2024) & (Tons)
- Table 44. APAC Acoustic AndThermal Insulation Materials Sales by Application (2019-2024) & (Tons)
- Table 45. Europe Acoustic AndThermal Insulation Materials Sales by Country (2019-2024) & (Tons)
- Table 46. Europe Acoustic AndThermal Insulation Materials Revenue by Country (2019-2024) & (\$ millions)
- Table 47. Europe Acoustic AndThermal Insulation Materials Sales byType (2019-2024)



& (Tons)

Table 48. Europe Acoustic AndThermal Insulation Materials Sales by Application (2019-2024) & (Tons)

Table 49. Middle East & Africa Acoustic AndThermal Insulation Materials Sales by Country (2019-2024) & (Tons)

Table 50. Middle East & Africa Acoustic AndThermal Insulation Materials Revenue Market Share by Country (2019-2024)

Table 51. Middle East & Africa Acoustic AndThermal Insulation Materials Sales byType (2019-2024) & (Tons)

Table 52. Middle East & Africa Acoustic AndThermal Insulation Materials Sales by Application (2019-2024) & (Tons)

Table 53. Key Market Drivers & Growth Opportunities of Acoustic AndThermal Insulation Materials

Table 54. Key Market Challenges & Risks of Acoustic AndThermal Insulation Materials

Table 55. Key IndustryTrends of Acoustic AndThermal Insulation Materials

Table 56. Acoustic AndThermal Insulation Materials Raw Material

Table 57. Key Suppliers of Raw Materials

Table 58. Acoustic AndThermal Insulation Materials Distributors List

Table 59. Acoustic AndThermal Insulation Materials Customer List

Table 60. Global Acoustic AndThermal Insulation Materials SalesForecast by Region (2025-2030) & (Tons)

Table 61. Global Acoustic AndThermal Insulation Materials RevenueForecast by Region (2025-2030) & (\$ millions)

Table 62. Americas Acoustic AndThermal Insulation Materials SalesForecast by Country (2025-2030) & (Tons)

Table 63. Americas Acoustic AndThermal Insulation Materials Annual RevenueForecast by Country (2025-2030) & (\$ millions)

Table 64. APAC Acoustic AndThermal Insulation Materials SalesForecast by Region (2025-2030) & (Tons)

Table 65. APAC Acoustic AndThermal Insulation Materials Annual RevenueForecast by Region (2025-2030) & (\$ millions)

Table 66. Europe Acoustic AndThermal Insulation Materials SalesForecast by Country (2025-2030) & (Tons)

Table 67. Europe Acoustic AndThermal Insulation Materials RevenueForecast by Country (2025-2030) & (\$ millions)

Table 68. Middle East & Africa Acoustic AndThermal Insulation Materials SalesForecast by Country (2025-2030) & (Tons)

Table 69. Middle East & Africa Acoustic AndThermal Insulation Materials RevenueForecast by Country (2025-2030) & (\$ millions)



Table 70. Global Acoustic AndThermal Insulation Materials SalesForecast byType (2025-2030) & (Tons)

Table 71. Global Acoustic AndThermal Insulation Materials RevenueForecast byType (2025-2030) & (\$ millions)

Table 72. Global Acoustic AndThermal Insulation Materials SalesForecast by Application (2025-2030) & (Tons)

Table 73. Global Acoustic AndThermal Insulation Materials RevenueForecast by Application (2025-2030) & (\$ millions)

Table 74. Aim Limited Basic Information, Acoustic AndThermal Insulation Materials Manufacturing Base, Sales Area and Its Competitors

Table 75. Aim Limited Acoustic AndThermal Insulation Materials Product Portfolios and Specifications

Table 76. Aim Limited Acoustic AndThermal Insulation Materials Sales (Tons), Revenue (\$ Million), Price (US\$/Ton) and Gross Margin (2019-2024)

Table 77. Aim Limited Main Business

Table 78. Aim Limited Latest Developments

Table 79. Cellecta Basic Information, Acoustic AndThermal Insulation Materials Manufacturing Base, Sales Area and Its Competitors

Table 80. Cellecta Acoustic AndThermal Insulation Materials Product Portfolios and Specifications

Table 81. Cellecta Acoustic AndThermal Insulation Materials Sales (Tons), Revenue (\$ Million), Price (US\$/Ton) and Gross Margin (2019-2024)

Table 82. Cellecta Main Business

Table 83. Cellecta Latest Developments

Table 84. Cellofoam Basic Information, Acoustic AndThermal Insulation Materials Manufacturing Base, Sales Area and Its Competitors

Table 85. Cellofoam Acoustic AndThermal Insulation Materials Product Portfolios and Specifications

Table 86. Cellofoam Acoustic AndThermal Insulation Materials Sales (Tons), Revenue (\$ Million), Price (US\$/Ton) and Gross Margin (2019-2024)

Table 87. Cellofoam Main Business

Table 88. Cellofoam Latest Developments

Table 89. Dow Basic Information, Acoustic AndThermal Insulation Materials Manufacturing Base, Sales Area and Its Competitors

Table 90. Dow Acoustic AndThermal Insulation Materials Product Portfolios and Specifications

Table 91. Dow Acoustic AndThermal Insulation Materials Sales (Tons), Revenue (\$ Million), Price (US\$/Ton) and Gross Margin (2019-2024)

Table 92. Dow Main Business



Table 93. Dow Latest Developments

Table 94. GrupoFlexicel Basic Information, Acoustic AndThermal Insulation Materials Manufacturing Base, Sales Area and Its Competitors

Table 95. GrupoFlexicel Acoustic AndThermal Insulation Materials Product Portfolios and Specifications

Table 96. GrupoFlexicel Acoustic AndThermal Insulation Materials Sales (Tons),

Revenue (\$ Million), Price (US\$/Ton) and Gross Margin (2019-2024)

Table 97. GrupoFlexicel Main Business

Table 98. GrupoFlexicel Latest Developments

Table 99. Guardian Insulation Solutions Basic Information, Acoustic AndThermal Insulation Materials Manufacturing Base, Sales Area and Its Competitors

Table 100. Guardian Insulation Solutions Acoustic AndThermal Insulation Materials Product Portfolios and Specifications

Table 101. Guardian Insulation Solutions Acoustic AndThermal Insulation Materials

Sales (Tons), Revenue (\$ Million), Price (US\$/Ton) and Gross Margin (2019-2024)

Table 102. Guardian Insulation Solutions Main Business

Table 103. Guardian Insulation Solutions Latest Developments

Table 104. Insul-Fab Basic Information, Acoustic AndThermal Insulation Materials Manufacturing Base, Sales Area and Its Competitors

Table 105. Insul-Fab Acoustic AndThermal Insulation Materials Product Portfolios and Specifications

Table 106. Insul-Fab Acoustic AndThermal Insulation Materials Sales (Tons), Revenue (\$ Million), Price (US\$/Ton) and Gross Margin (2019-2024)

Table 107. Insul-Fab Main Business

Table 108. Insul-Fab Latest Developments

Table 109. Kingspan Group Basic Information, Acoustic AndThermal Insulation

Materials Manufacturing Base, Sales Area and Its Competitors

Table 110. Kingspan Group Acoustic AndThermal Insulation Materials Product Portfolios and Specifications

Table 111. Kingspan Group Acoustic AndThermal Insulation Materials Sales (Tons),

Revenue (\$ Million), Price (US\$/Ton) and Gross Margin (2019-2024)

Table 112. Kingspan Group Main Business

Table 113. Kingspan Group Latest Developments

Table 114. Knauf Insulation Basic Information, Acoustic AndThermal Insulation

Materials Manufacturing Base, Sales Area and Its Competitors

Table 115. Knauf Insulation Acoustic AndThermal Insulation Materials Product Portfolios and Specifications

Table 116. Knauf Insulation Acoustic AndThermal Insulation Materials Sales (Tons), Revenue (\$ Million), Price (US\$/Ton) and Gross Margin (2019-2024)



- Table 117. Knauf Insulation Main Business
- Table 118. Knauf Insulation Latest Developments
- Table 119. Linzmeier Basic Information, Acoustic AndThermal Insulation Materials

Manufacturing Base, Sales Area and Its Competitors

Table 120. Linzmeier Acoustic AndThermal Insulation Materials Product Portfolios and Specifications

Table 121. Linzmeier Acoustic AndThermal Insulation Materials Sales (Tons), Revenue (\$ Million), Price (US\$/Ton) and Gross Margin (2019-2024)

Table 122. Linzmeier Main Business

Table 123. Linzmeier Latest Developments

Table 124. Owens Corning Basic Information, Acoustic AndThermal Insulation Materials Manufacturing Base, Sales Area and Its Competitors

Table 125. Owens Corning Acoustic AndThermal Insulation Materials Product Portfolios and Specifications

Table 126. Owens Corning Acoustic AndThermal Insulation Materials Sales (Tons),

Revenue (\$ Million), Price (US\$/Ton) and Gross Margin (2019-2024)

Table 127. Owens Corning Main Business

Table 128. Owens Corning Latest Developments

Table 129. PLASTOCELL Basic Information, Acoustic AndThermal Insulation Materials Manufacturing Base, Sales Area and Its Competitors

Table 130. PLASTOCELL Acoustic AndThermal Insulation Materials Product Portfolios and Specifications

Table 131. PLASTOCELL Acoustic AndThermal Insulation Materials Sales (Tons),

Revenue (\$ Million), Price (US\$/Ton) and Gross Margin (2019-2024)

Table 132. PLASTOCELL Main Business

Table 133. PLASTOCELL Latest Developments

Table 134. Primus Basic Information, Acoustic AndThermal Insulation Materials

Manufacturing Base, Sales Area and Its Competitors

Table 135. Primus Acoustic AndThermal Insulation Materials Product Portfolios and Specifications

Table 136. Primus Acoustic AndThermal Insulation Materials Sales (Tons), Revenue (\$ Million), Price (US\$/Ton) and Gross Margin (2019-2024)

Table 137. Primus Main Business

Table 138. Primus Latest Developments

Table 139. Pyrotek Basic Information, Acoustic AndThermal Insulation Materials Manufacturing Base, Sales Area and Its Competitors

Table 140. Pyrotek Acoustic AndThermal Insulation Materials Product Portfolios and Specifications

Table 141. Pyrotek Acoustic AndThermal Insulation Materials Sales (Tons), Revenue (\$



Million), Price (US\$/Ton) and Gross Margin (2019-2024)

Table 142. Pyrotek Main Business

Table 143. Pyrotek Latest Developments

Table 144. Saint-Gobain Basic Information, Acoustic AndThermal Insulation Materials Manufacturing Base, Sales Area and Its Competitors

Table 145. Saint-Gobain Acoustic AndThermal Insulation Materials Product Portfolios and Specifications

Table 146. Saint-Gobain Acoustic AndThermal Insulation Materials Sales (Tons),

Revenue (\$ Million), Price (US\$/Ton) and Gross Margin (2019-2024)

Table 147. Saint-Gobain Main Business

Table 148. Saint-Gobain Latest Developments

Table 149. Thermobreak Basic Information, Acoustic AndThermal Insulation Materials Manufacturing Base, Sales Area and Its Competitors

Table 150. Thermobreak Acoustic And Thermal Insulation Materials Product Portfolios and Specifications

Table 151. Thermobreak Acoustic And Thermal Insulation Materials Sales (Tons),

Revenue (\$ Million), Price (US\$/Ton) and Gross Margin (2019-2024)

Table 152. Thermobreak Main Business

Table 153. Thermobreak Latest Developments

Table 154. Bradford Insulation Basic Information, Acoustic AndThermal Insulation Materials Manufacturing Base, Sales Area and Its Competitors

Table 155. Bradford Insulation Acoustic AndThermal Insulation Materials Product Portfolios and Specifications

Table 156. Bradford Insulation Acoustic AndThermal Insulation Materials Sales (Tons),

Revenue (\$ Million), Price (US\$/Ton) and Gross Margin (2019-2024)

Table 157. Bradford Insulation Main Business

Table 158. Bradford Insulation Latest Developments

Table 159. Celotex Basic Information, Acoustic AndThermal Insulation Materials

Manufacturing Base, Sales Area and Its Competitors

Table 160. Celotex Acoustic AndThermal Insulation Materials Product Portfolios and Specifications

Table 161. Celotex Acoustic AndThermal Insulation Materials Sales (Tons), Revenue (\$ Million), Price (US\$/Ton) and Gross Margin (2019-2024)

Table 162. Celotex Main Business

Table 163. Celotex Latest Developments

# LIST OFFIGURES



- Figure 1. Picture of Acoustic AndThermal Insulation Materials
- Figure 2. Acoustic AndThermal Insulation Materials Report Years Considered
- Figure 3. Research Objectives
- Figure 4. Research Methodology
- Figure 5. Research Process and Data Source
- Figure 6. Global Acoustic AndThermal Insulation Materials Sales Growth Rate 2019-2030 (Tons)
- Figure 7. Global Acoustic AndThermal Insulation Materials Revenue Growth Rate 2019-2030 (\$ millions)
- Figure 8. Acoustic AndThermal Insulation Materials Sales by Geographic Region (2019, 2023 & 2030) & (\$ millions)
- Figure 9. Acoustic AndThermal Insulation Materials Sales Market Share by Country/Region (2023)
- Figure 10. Acoustic AndThermal Insulation Materials Sales Market Share by Country/Region (2019, 2023 & 2030)
- Figure 11. Product Picture of PolystyreneFoam
- Figure 12. Product Picture of Mineral Wool
- Figure 13. Product Picture of PolyurethaneFoam
- Figure 14. Product Picture of Others
- Figure 15. Global Acoustic AndThermal Insulation Materials Sales Market Share byType in 2023
- Figure 16. Global Acoustic AndThermal Insulation Materials Revenue Market Share byType (2019-2024)
- Figure 17. Acoustic AndThermal Insulation Materials Consumed in Residential
- Figure 18. Global Acoustic AndThermal Insulation Materials Market: Residential (2019-2024) & (Tons)
- Figure 19. Acoustic AndThermal Insulation Materials Consumed in Commercial Buildings
- Figure 20. Global Acoustic AndThermal Insulation Materials Market: Commercial Buildings (2019-2024) & (Tons)
- Figure 21. Acoustic AndThermal Insulation Materials Consumed inTransportation
- Figure 22. Global Acoustic AndThermal Insulation Materials Market:Transportation (2019-2024) & (Tons)
- Figure 23. Acoustic AndThermal Insulation Materials Consumed in Others
- Figure 24. Global Acoustic AndThermal Insulation Materials Market: Others (2019-2024) & (Tons)
- Figure 25. Global Acoustic AndThermal Insulation Materials Sale Market Share by Application (2023)



- Figure 26. Global Acoustic AndThermal Insulation Materials Revenue Market Share by Application in 2023
- Figure 27. Acoustic AndThermal Insulation Materials Sales by Company in 2023 (Tons)
- Figure 28. Global Acoustic AndThermal Insulation Materials Sales Market Share by Company in 2023
- Figure 29. Acoustic AndThermal Insulation Materials Revenue by Company in 2023 (\$ millions)
- Figure 30. Global Acoustic AndThermal Insulation Materials Revenue Market Share by Company in 2023
- Figure 31. Global Acoustic AndThermal Insulation Materials Sales Market Share by Geographic Region (2019-2024)
- Figure 32. Global Acoustic AndThermal Insulation Materials Revenue Market Share by Geographic Region in 2023
- Figure 33. Americas Acoustic AndThermal Insulation Materials Sales 2019-2024 (Tons)
- Figure 34. Americas Acoustic AndThermal Insulation Materials Revenue 2019-2024 (\$ millions)
- Figure 35. APAC Acoustic AndThermal Insulation Materials Sales 2019-2024 (Tons)
- Figure 36. APAC Acoustic AndThermal Insulation Materials Revenue 2019-2024 (\$ millions)
- Figure 37. Europe Acoustic AndThermal Insulation Materials Sales 2019-2024 (Tons)
- Figure 38. Europe Acoustic AndThermal Insulation Materials Revenue 2019-2024 (\$ millions)
- Figure 39. Middle East & Africa Acoustic AndThermal Insulation Materials Sales 2019-2024 (Tons)
- Figure 40. Middle East & Africa Acoustic AndThermal Insulation Materials Revenue 2019-2024 (\$ millions)
- Figure 41. Americas Acoustic AndThermal Insulation Materials Sales Market Share by Country in 2023
- Figure 42. Americas Acoustic AndThermal Insulation Materials Revenue Market Share by Country (2019-2024)
- Figure 43. Americas Acoustic AndThermal Insulation Materials Sales Market Share byType (2019-2024)
- Figure 44. Americas Acoustic AndThermal Insulation Materials Sales Market Share by Application (2019-2024)
- Figure 45. United States Acoustic AndThermal Insulation Materials Revenue Growth 2019-2024 (\$ millions)
- Figure 46. Canada Acoustic AndThermal Insulation Materials Revenue Growth 2019-2024 (\$ millions)
- Figure 47. Mexico Acoustic AndThermal Insulation Materials Revenue Growth



2019-2024 (\$ millions)

Figure 48. Brazil Acoustic AndThermal Insulation Materials Revenue Growth 2019-2024 (\$ millions)

Figure 49. APAC Acoustic AndThermal Insulation Materials Sales Market Share by Region in 2023

Figure 50. APAC Acoustic AndThermal Insulation Materials Revenue Market Share by Region (2019-2024)

Figure 51. APAC Acoustic AndThermal Insulation Materials Sales Market Share byType (2019-2024)

Figure 52. APAC Acoustic AndThermal Insulation Materials Sales Market Share by Application (2019-2024)

Figure 53. China Acoustic AndThermal Insulation Materials Revenue Growth 2019-2024 (\$ millions)

Figure 54. Japan Acoustic AndThermal Insulation Materials Revenue Growth 2019-2024 (\$ millions)

Figure 55. South Korea Acoustic AndThermal Insulation Materials Revenue Growth 2019-2024 (\$ millions)

Figure 56. Southeast Asia Acoustic AndThermal Insulation Materials Revenue Growth 2019-2024 (\$ millions)

Figure 57. India Acoustic AndThermal Insulation Materials Revenue Growth 2019-2024 (\$ millions)

Figure 58. Australia Acoustic AndThermal Insulation Materials Revenue Growth 2019-2024 (\$ millions)

Figure 59. ChinaTaiwan Acoustic AndThermal Insulation Materials Revenue Growth 2019-2024 (\$ millions)

Figure 60. Europe Acoustic AndThermal Insulation Materials Sales Market Share by Country in 2023

Figure 61. Europe Acoustic AndThermal Insulation Materials Revenue Market Share by Country (2019-2024)

Figure 62. Europe Acoustic AndThermal Insulation Materials Sales Market Share byType (2019-2024)

Figure 63. Europe Acoustic AndThermal Insulation Materials Sales Market Share by Application (2019-2024)

Figure 64. Germany Acoustic AndThermal Insulation Materials Revenue Growth 2019-2024 (\$ millions)

Figure 65.France Acoustic AndThermal Insulation Materials Revenue Growth 2019-2024 (\$ millions)

Figure 66. UK Acoustic AndThermal Insulation Materials Revenue Growth 2019-2024 (\$ millions)



Figure 67. Italy Acoustic AndThermal Insulation Materials Revenue Growth 2019-2024 (\$ millions)

Figure 68. Russia Acoustic AndThermal Insulation Materials Revenue Growth 2019-2024 (\$ millions)

Figure 69. Middle East & Africa Acoustic AndThermal Insulation Materials Sales Market Share by Country (2019-2024)

Figure 70. Middle East & Africa Acoustic AndThermal Insulation Materials Sales Market Share byType (2019-2024)

Figure 71. Middle East & Africa Acoustic AndThermal Insulation Materials Sales Market Share by Application (2019-2024)

Figure 72. Egypt Acoustic AndThermal Insulation Materials Revenue Growth 2019-2024 (\$ millions)

Figure 73. South Africa Acoustic AndThermal Insulation Materials Revenue Growth 2019-2024 (\$ millions)

Figure 74. Israel Acoustic AndThermal Insulation Materials Revenue Growth 2019-2024 (\$ millions)

Figure 75. Turkey Acoustic AndThermal Insulation Materials Revenue Growth 2019-2024 (\$ millions)

Figure 76. GCC Countries Acoustic AndThermal Insulation Materials Revenue Growth 2019-2024 (\$ millions)

Figure 77. Manufacturing Cost Structure Analysis of Acoustic AndThermal Insulation Materials in 2023

Figure 78. Manufacturing Process Analysis of Acoustic AndThermal Insulation Materials

Figure 79. Industry Chain Structure of Acoustic AndThermal Insulation Materials

Figure 80. Channels of Distribution

Figure 81. Global Acoustic AndThermal Insulation Materials Sales MarketForecast by Region (2025-2030)

Figure 82. Global Acoustic AndThermal Insulation Materials Revenue Market ShareForecast by Region (2025-2030)

Figure 83. Global Acoustic AndThermal Insulation Materials Sales Market ShareForecast byType (2025-2030)

Figure 84. Global Acoustic AndThermal Insulation Materials Revenue Market ShareForecast byType (2025-2030)

Figure 85. Global Acoustic AndThermal Insulation Materials Sales Market ShareForecast by Application (2025-2030)

Figure 86. Global Acoustic AndThermal Insulation Materials Revenue Market ShareForecast by Application (2025-2030)



# I would like to order

Product name: Global Acoustic And Thermal Insulation Materials Market Growth 2024-2030

Product link: <a href="https://marketpublishers.com/r/G5314FE1D013EN.html">https://marketpublishers.com/r/G5314FE1D013EN.html</a>

Price: US\$ 3,660.00 (Single User License / Electronic Delivery)

If you want to order Corporate License or Hard Copy, please, contact our Customer

Service:

info@marketpublishers.com

# **Payment**

To pay by Credit Card (Visa, MasterCard, American Express, PayPal), please, click button on product page <a href="https://marketpublishers.com/r/G5314FE1D013EN.html">https://marketpublishers.com/r/G5314FE1D013EN.html</a>

To pay by Wire Transfer, please, fill in your contact details in the form below:

First name:	
Last name:	
Email:	
Company:	
Address:	
City:	
Zip code:	
Country:	
Tel:	
Fax:	
Your message:	
	**All fields are required
	Custumer signature

Please, note that by ordering from marketpublishers.com you are agreeing to our Terms & Conditions at <a href="https://marketpublishers.com/docs/terms.html">https://marketpublishers.com/docs/terms.html</a>

To place an order via fax simply print this form, fill in the information below and fax the completed form to +44 20 7900 3970