

Global Acoustic Carpet Underlay Market Growth 2023-2029

https://marketpublishers.com/r/G801C74E07BCEN.html

Date: November 2023

Pages: 131

Price: US\$ 3,660.00 (Single User License)

ID: G801C74E07BCEN

Abstracts

The report requires updating with new data and is sent in 48 hours after order is placed.

According to our LPI (LP Information) latest study, the global Acoustic Carpet Underlay market size was valued at US\$ million in 2022. With growing demand in downstream market, the Acoustic Carpet Underlay is forecast to a readjusted size of US\$ million by 2029 with a CAGR of % during review period.

The research report highlights the growth potential of the global Acoustic Carpet Underlay market. Acoustic Carpet Underlay are expected to show stable growth in the future market. However, product differentiation, reducing costs, and supply chain optimization remain crucial for the widespread adoption of Acoustic Carpet Underlay. Market players need to invest in research and development, forge strategic partnerships, and align their offerings with evolving consumer preferences to capitalize on the immense opportunities presented by the Acoustic Carpet Underlay market.

Additionally, carpet soundproofing pads can provide extra comfort and insulation. It provides a soft pedaling feel, reducing the impact on joints when walking, while also keeping the ground warm in winter.

Key Features:

The report on Acoustic Carpet Underlay market reflects various aspects and provide valuable insights into the industry.

Market Size and Growth: The research report provide an overview of the current size and growth of the Acoustic Carpet Underlay market. It may include historical data,



market segmentation by Type (e.g., Polyurethane Foam, Rubber), and regional breakdowns.

Market Drivers and Challenges: The report can identify and analyse the factors driving the growth of the Acoustic Carpet Underlay market, such as government regulations, environmental concerns, technological advancements, and changing consumer preferences. It can also highlight the challenges faced by the industry, including infrastructure limitations, range anxiety, and high upfront costs.

Competitive Landscape: The research report provides analysis of the competitive landscape within the Acoustic Carpet Underlay market. It includes profiles of key players, their market share, strategies, and product offerings. The report can also highlight emerging players and their potential impact on the market.

Technological Developments: The research report can delve into the latest technological developments in the Acoustic Carpet Underlay industry. This include advancements in Acoustic Carpet Underlay technology, Acoustic Carpet Underlay new entrants, Acoustic Carpet Underlay new investment, and other innovations that are shaping the future of Acoustic Carpet Underlay.

Downstream Procumbent Preference: The report can shed light on customer procumbent behaviour and adoption trends in the Acoustic Carpet Underlay market. It includes factors influencing customer 'purchasing decisions, preferences for Acoustic Carpet Underlay product.

Government Policies and Incentives: The research report analyse the impact of government policies and incentives on the Acoustic Carpet Underlay market. This may include an assessment of regulatory frameworks, subsidies, tax incentives, and other measures aimed at promoting Acoustic Carpet Underlay market. The report also evaluates the effectiveness of these policies in driving market growth.

Environmental Impact and Sustainability: The research report assess the environmental impact and sustainability aspects of the Acoustic Carpet Underlay market.

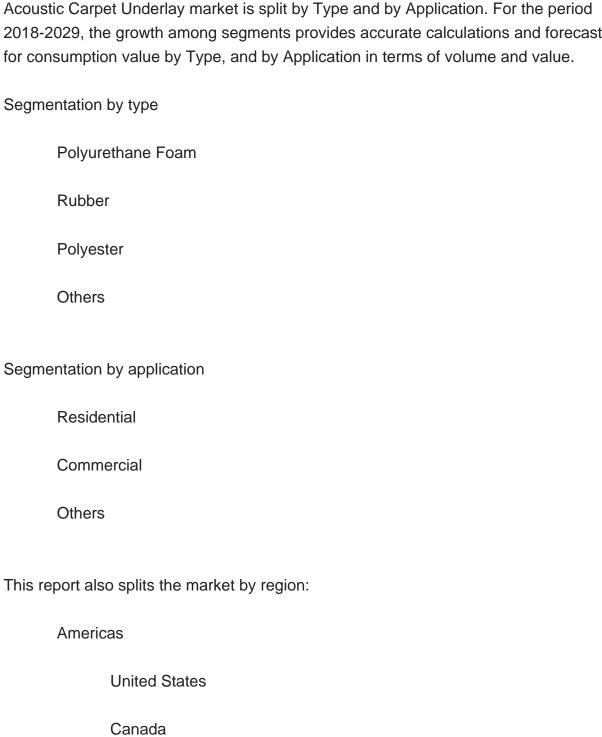
Market Forecasts and Future Outlook: Based on the analysis conducted, the research report provide market forecasts and outlook for the Acoustic Carpet Underlay industry. This includes projections of market size, growth rates, regional trends, and predictions on technological advancements and policy developments.



Recommendations and Opportunities: The report conclude with recommendations for industry stakeholders, policymakers, and investors. It highlights potential opportunities for market players to capitalize on emerging trends, overcome challenges, and contribute to the growth and development of the Acoustic Carpet Underlay market.

Market Segmentation:

Acoustic Carpet Underlay market is split by Type and by Application. For the period 2018-2029, the growth among segments provides accurate calculations and forecasts





	Mexico
	Brazil
APAC	
	China
	Japan
	Korea
	Southeast Asia
	India
	Australia
Europ	е
	Germany
	France
	UK
	Italy
	Russia
Middle	e East & Africa
	Egypt
	South Africa
	Israel

Turkey



GCC Countries

The below companies that are profiled have been selected based on inputs gathered from primary experts and analyzing the company's coverage, product portfolio, its market penetration.

Amorim Cork
Regupol
Acoustical Solutions
Maxxon
PROFLEX Products
AcoustiTECH
Acoustiblok
Sound Isolation
Acoustical Surfaces
Hush Acoustics
Pliteq
iKoustic Soundproofing
KRAIBURG Relastec (Damtec)
DAIKEN
Interfloor (Victoria)



Key Questions Addressed in this Report

What is the 10-year outlook for the global Acoustic Carpet Underlay market?

What factors are driving Acoustic Carpet Underlay market growth, globally and by region?

Which technologies are poised for the fastest growth by market and region?

How do Acoustic Carpet Underlay market opportunities vary by end market size?

How does Acoustic Carpet Underlay break out type, application?



Contents

The report requires updating with new data and is sent in 48 hours after order is placed.

According to our LPI (LP Information) latest study, the global Acoustic Carpet Underlay market size was valued at US\$ million in 2022. With growing demand in downstream market, the Acoustic Carpet Underlay is forecast to a readjusted size of US\$ million by 2029 with a CAGR of % during review period.

The research report highlights the growth potential of the global Acoustic Carpet Underlay market. Acoustic Carpet Underlay are expected to show stable growth in the future market. However, product differentiation, reducing costs, and supply chain optimization remain crucial for the widespread adoption of Acoustic Carpet Underlay. Market players need to invest in research and development, forge strategic partnerships, and align their offerings with evolving consumer preferences to capitalize on the immense opportunities presented by the Acoustic Carpet Underlay market.

Additionally, carpet soundproofing pads can provide extra comfort and insulation. It provides a soft pedaling feel, reducing the impact on joints when walking, while also keeping the ground warm in winter.

Key Features:

The report on Acoustic Carpet Underlay market reflects various aspects and provide valuable insights into the industry.

Market Size and Growth: The research report provide an overview of the current size and growth of the Acoustic Carpet Underlay market. It may include historical data, market segmentation by Type (e.g., Polyurethane Foam, Rubber), and regional breakdowns.

Market Drivers and Challenges: The report can identify and analyse the factors driving the growth of the Acoustic Carpet Underlay market, such as government regulations, environmental concerns, technological advancements, and changing consumer preferences. It can also highlight the challenges faced by the industry, including infrastructure limitations, range anxiety, and high upfront costs.

Competitive Landscape: The research report provides analysis of the competitive



landscape within the Acoustic Carpet Underlay market. It includes profiles of key players, their market share, strategies, and product offerings. The report can also highlight emerging players and their potential impact on the market.

Technological Developments: The research report can delve into the latest technological developments in the Acoustic Carpet Underlay industry. This include advancements in Acoustic Carpet Underlay technology, Acoustic Carpet Underlay new entrants, Acoustic Carpet Underlay new investment, and other innovations that are shaping the future of Acoustic Carpet Underlay.

Downstream Procumbent Preference: The report can shed light on customer procumbent behaviour and adoption trends in the Acoustic Carpet Underlay market. It includes factors influencing customer 'purchasing decisions, preferences for Acoustic Carpet Underlay product.

Government Policies and Incentives: The research report analyse the impact of government policies and incentives on the Acoustic Carpet Underlay market. This may include an assessment of regulatory frameworks, subsidies, tax incentives, and other measures aimed at promoting Acoustic Carpet Underlay market. The report also evaluates the effectiveness of these policies in driving market growth.

Environmental Impact and Sustainability: The research report assess the environmental impact and sustainability aspects of the Acoustic Carpet Underlay market.

Market Forecasts and Future Outlook: Based on the analysis conducted, the research report provide market forecasts and outlook for the Acoustic Carpet Underlay industry. This includes projections of market size, growth rates, regional trends, and predictions on technological advancements and policy developments.

Recommendations and Opportunities: The report conclude with recommendations for industry stakeholders, policymakers, and investors. It highlights potential opportunities for market players to capitalize on emerging trends, overcome challenges, and contribute to the growth and development of the Acoustic Carpet Underlay market.

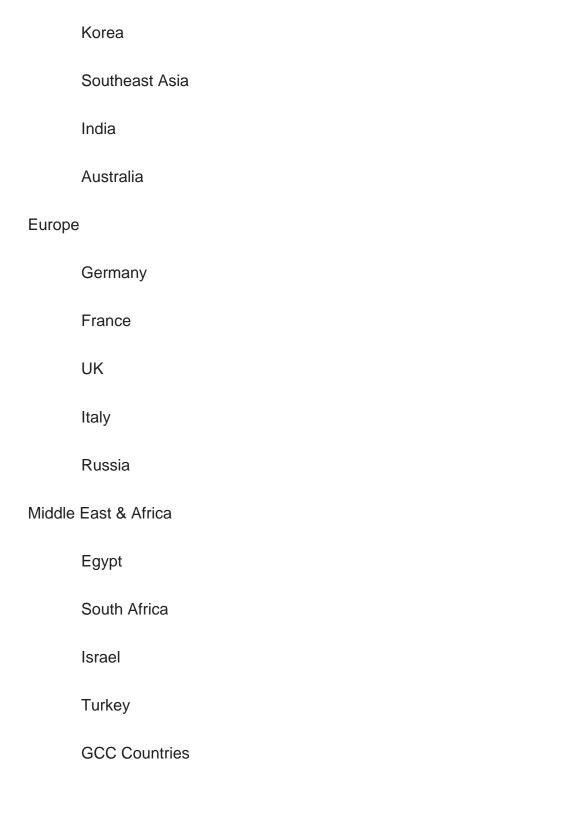
Market Segmentation:

Acoustic Carpet Underlay market is split by Type and by Application. For the period 2018-2029, the growth among segments provides accurate calculations and forecasts for consumption value by Type, and by Application in terms of volume and value.





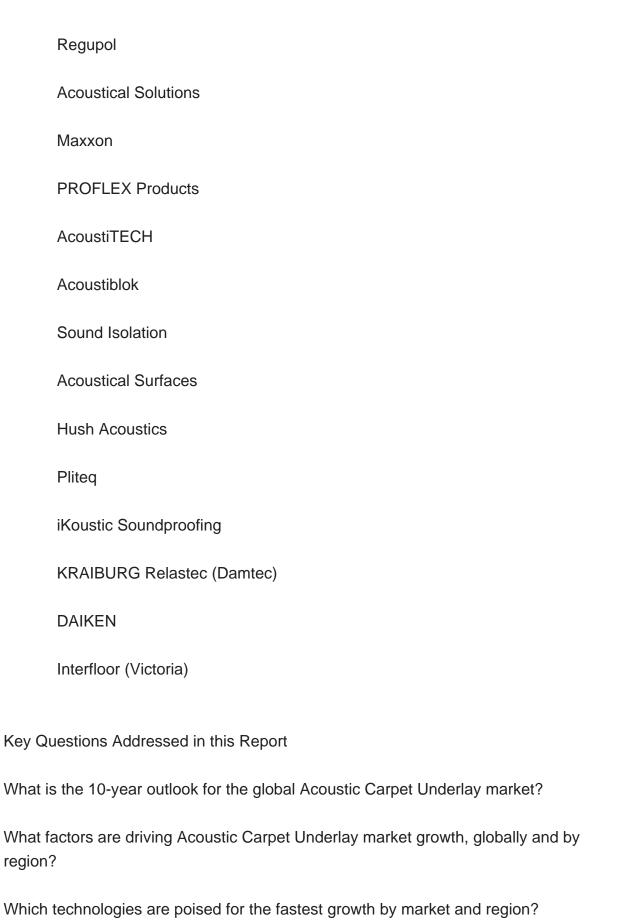




The below companies that are profiled have been selected based on inputs gathered from primary experts and analyzing the company's coverage, product portfolio, its market penetration.

Amorim Cork





How do Acoustic Carpet Underlay market opportunities vary by end market size?

Global Acoustic Carpet Underlay Market Growth 2023-2029



How does Acoustic Carpet Underlay break out type, application?



List Of Tables

LIST OF TABLES

- Table 1. Acoustic Carpet Underlay Annual Sales CAGR by Geographic Region (2018, 2022 & 2029) & (\$ millions)
- Table 2. Acoustic Carpet Underlay Annual Sales CAGR by Country/Region (2018, 2022 & 2029) & (\$ millions)
- Table 3. Major Players of Polyurethane Foam
- Table 4. Major Players of Rubber
- Table 5. Major Players of Polyester
- Table 6. Major Players of Others
- Table 7. Global Acoustic Carpet Underlay Sales by Type (2018-2023) & (K Sqm)
- Table 8. Global Acoustic Carpet Underlay Sales Market Share by Type (2018-2023)
- Table 9. Global Acoustic Carpet Underlay Revenue by Type (2018-2023) & (\$ million)
- Table 10. Global Acoustic Carpet Underlay Revenue Market Share by Type (2018-2023)
- Table 11. Global Acoustic Carpet Underlay Sale Price by Type (2018-2023) & (US\$/Sqm)
- Table 12. Global Acoustic Carpet Underlay Sales by Application (2018-2023) & (K Sqm)
- Table 13. Global Acoustic Carpet Underlay Sales Market Share by Application (2018-2023)
- Table 14. Global Acoustic Carpet Underlay Revenue by Application (2018-2023)
- Table 15. Global Acoustic Carpet Underlay Revenue Market Share by Application (2018-2023)
- Table 16. Global Acoustic Carpet Underlay Sale Price by Application (2018-2023) & (US\$/Sqm)
- Table 17. Global Acoustic Carpet Underlay Sales by Company (2018-2023) & (K Sqm)
- Table 18. Global Acoustic Carpet Underlay Sales Market Share by Company (2018-2023)
- Table 19. Global Acoustic Carpet Underlay Revenue by Company (2018-2023) (\$ Millions)
- Table 20. Global Acoustic Carpet Underlay Revenue Market Share by Company (2018-2023)
- Table 21. Global Acoustic Carpet Underlay Sale Price by Company (2018-2023) & (US\$/Sqm)
- Table 22. Key Manufacturers Acoustic Carpet Underlay Producing Area Distribution and Sales Area
- Table 23. Players Acoustic Carpet Underlay Products Offered



- Table 24. Acoustic Carpet Underlay Concentration Ratio (CR3, CR5 and CR10) & (2018-2023)
- Table 25. New Products and Potential Entrants
- Table 26. Mergers & Acquisitions, Expansion
- Table 27. Global Acoustic Carpet Underlay Sales by Geographic Region (2018-2023) & (K Sqm)
- Table 28. Global Acoustic Carpet Underlay Sales Market Share Geographic Region (2018-2023)
- Table 29. Global Acoustic Carpet Underlay Revenue by Geographic Region (2018-2023) & (\$ millions)
- Table 30. Global Acoustic Carpet Underlay Revenue Market Share by Geographic Region (2018-2023)
- Table 31. Global Acoustic Carpet Underlay Sales by Country/Region (2018-2023) & (K Sqm)
- Table 32. Global Acoustic Carpet Underlay Sales Market Share by Country/Region (2018-2023)
- Table 33. Global Acoustic Carpet Underlay Revenue by Country/Region (2018-2023) & (\$ millions)
- Table 34. Global Acoustic Carpet Underlay Revenue Market Share by Country/Region (2018-2023)
- Table 35. Americas Acoustic Carpet Underlay Sales by Country (2018-2023) & (K Sqm)
- Table 36. Americas Acoustic Carpet Underlay Sales Market Share by Country (2018-2023)
- Table 37. Americas Acoustic Carpet Underlay Revenue by Country (2018-2023) & (\$ Millions)
- Table 38. Americas Acoustic Carpet Underlay Revenue Market Share by Country (2018-2023)
- Table 39. Americas Acoustic Carpet Underlay Sales by Type (2018-2023) & (K Sqm)
- Table 40. Americas Acoustic Carpet Underlay Sales by Application (2018-2023) & (K Sqm)
- Table 41. APAC Acoustic Carpet Underlay Sales by Region (2018-2023) & (K Sqm)
- Table 42. APAC Acoustic Carpet Underlay Sales Market Share by Region (2018-2023)
- Table 43. APAC Acoustic Carpet Underlay Revenue by Region (2018-2023) & (\$ Millions)
- Table 44. APAC Acoustic Carpet Underlay Revenue Market Share by Region (2018-2023)
- Table 45. APAC Acoustic Carpet Underlay Sales by Type (2018-2023) & (K Sqm)
- Table 46. APAC Acoustic Carpet Underlay Sales by Application (2018-2023) & (K Sqm)
- Table 47. Europe Acoustic Carpet Underlay Sales by Country (2018-2023) & (K Sqm)



- Table 48. Europe Acoustic Carpet Underlay Sales Market Share by Country (2018-2023)
- Table 49. Europe Acoustic Carpet Underlay Revenue by Country (2018-2023) & (\$ Millions)
- Table 50. Europe Acoustic Carpet Underlay Revenue Market Share by Country (2018-2023)
- Table 51. Europe Acoustic Carpet Underlay Sales by Type (2018-2023) & (K Sqm)
- Table 52. Europe Acoustic Carpet Underlay Sales by Application (2018-2023) & (K Sqm)
- Table 53. Middle East & Africa Acoustic Carpet Underlay Sales by Country (2018-2023) & (K Sqm)
- Table 54. Middle East & Africa Acoustic Carpet Underlay Sales Market Share by Country (2018-2023)
- Table 55. Middle East & Africa Acoustic Carpet Underlay Revenue by Country (2018-2023) & (\$ Millions)
- Table 56. Middle East & Africa Acoustic Carpet Underlay Revenue Market Share by Country (2018-2023)
- Table 57. Middle East & Africa Acoustic Carpet Underlay Sales by Type (2018-2023) & (K Sqm)
- Table 58. Middle East & Africa Acoustic Carpet Underlay Sales by Application (2018-2023) & (K Sqm)
- Table 59. Key Market Drivers & Growth Opportunities of Acoustic Carpet Underlay
- Table 60. Key Market Challenges & Risks of Acoustic Carpet Underlay
- Table 61. Key Industry Trends of Acoustic Carpet Underlay
- Table 62. Acoustic Carpet Underlay Raw Material
- Table 63. Key Suppliers of Raw Materials
- Table 64. Acoustic Carpet Underlay Distributors List
- Table 65. Acoustic Carpet Underlay Customer List
- Table 66. Global Acoustic Carpet Underlay Sales Forecast by Region (2024-2029) & (K Sqm)
- Table 67. Global Acoustic Carpet Underlay Revenue Forecast by Region (2024-2029) & (\$ millions)
- Table 68. Americas Acoustic Carpet Underlay Sales Forecast by Country (2024-2029) & (K Sqm)
- Table 69. Americas Acoustic Carpet Underlay Revenue Forecast by Country (2024-2029) & (\$ millions)
- Table 70. APAC Acoustic Carpet Underlay Sales Forecast by Region (2024-2029) & (K Sqm)
- Table 71. APAC Acoustic Carpet Underlay Revenue Forecast by Region (2024-2029) &



(\$ millions)

Table 72. Europe Acoustic Carpet Underlay Sales Forecast by Country (2024-2029) & (K Sqm)

Table 73. Europe Acoustic Carpet Underlay Revenue Forecast by Country (2024-2029) & (\$ millions)

Table 74. Middle East & Africa Acoustic Carpet Underlay Sales Forecast by Country (2024-2029) & (K Sqm)

Table 75. Middle East & Africa Acoustic Carpet Underlay Revenue Forecast by Country (2024-2029) & (\$ millions)

Table 76. Global Acoustic Carpet Underlay Sales Forecast by Type (2024-2029) & (K Sqm)

Table 77. Global Acoustic Carpet Underlay Revenue Forecast by Type (2024-2029) & (\$ Millions)

Table 78. Global Acoustic Carpet Underlay Sales Forecast by Application (2024-2029) & (K Sqm)

Table 79. Global Acoustic Carpet Underlay Revenue Forecast by Application (2024-2029) & (\$ Millions)

Table 80. Amorim Cork Basic Information, Acoustic Carpet Underlay Manufacturing Base, Sales Area and Its Competitors

Table 81. Amorim Cork Acoustic Carpet Underlay Product Portfolios and Specifications

Table 82. Amorim Cork Acoustic Carpet Underlay Sales (K Sqm), Revenue (\$ Million),

Price (US\$/Sqm) and Gross Margin (2018-2023)

Table 83. Amorim Cork Main Business

Table 84. Amorim Cork Latest Developments

Table 85. Regupol Basic Information, Acoustic Carpet Underlay Manufacturing Base,

Sales Area and Its Competitors

Table 86. Regupol Acoustic Carpet Underlay Product Portfolios and Specifications

Table 87. Regupol Acoustic Carpet Underlay Sales (K Sqm), Revenue (\$ Million), Price (US\$/Sqm) and Gross Margin (2018-2023)

Table 88. Regupol Main Business

Table 89. Regupol Latest Developments

Table 90. Acoustical Solutions Basic Information, Acoustic Carpet Underlay

Manufacturing Base, Sales Area and Its Competitors

Table 91. Acoustical Solutions Acoustic Carpet Underlay Product Portfolios and Specifications

Table 92. Acoustical Solutions Acoustic Carpet Underlay Sales (K Sqm), Revenue (\$ Million), Price (US\$/Sqm) and Gross Margin (2018-2023)

Table 93. Acoustical Solutions Main Business

Table 94. Acoustical Solutions Latest Developments



Table 95. Maxxon Basic Information, Acoustic Carpet Underlay Manufacturing Base, Sales Area and Its Competitors

Table 96. Maxxon Acoustic Carpet Underlay Product Portfolios and Specifications

Table 97. Maxxon Acoustic Carpet Underlay Sales (K Sqm), Revenue (\$ Million), Price (US\$/Sqm) and Gross Margin (2018-2023)

Table 98. Maxxon Main Business

Table 99. Maxxon Latest Developments

Table 100. PROFLEX Products Basic Information, Acoustic Carpet Underlay

Manufacturing Base, Sales Area and Its Competitors

Table 101. PROFLEX Products Acoustic Carpet Underlay Product Portfolios and Specifications

Table 102. PROFLEX Products Acoustic Carpet Underlay Sales (K Sqm), Revenue (\$ Million), Price (US\$/Sqm) and Gross Margin (2018-2023)

Table 103. PROFLEX Products Main Business

Table 104. PROFLEX Products Latest Developments

Table 105. AcoustiTECH Basic Information, Acoustic Carpet Underlay Manufacturing

Base, Sales Area and Its Competitors

Table 106. AcoustiTECH Acoustic Carpet Underlay Product Portfolios and Specifications

Table 107. AcoustiTECH Acoustic Carpet Underlay Sales (K Sqm), Revenue (\$ Million),

Price (US\$/Sgm) and Gross Margin (2018-2023)

Table 108. AcoustiTECH Main Business

Table 109. AcoustiTECH Latest Developments

Table 110. Acoustiblok Basic Information, Acoustic Carpet Underlay Manufacturing

Base, Sales Area and Its Competitors

Table 111. Acoustiblok Acoustic Carpet Underlay Product Portfolios and Specifications

Table 112. Acoustiblok Acoustic Carpet Underlay Sales (K Sqm), Revenue (\$ Million),

Price (US\$/Sqm) and Gross Margin (2018-2023)

Table 113. Acoustiblok Main Business

Table 114. Acoustiblok Latest Developments

Table 115. Sound Isolation Basic Information, Acoustic Carpet Underlay Manufacturing

Base, Sales Area and Its Competitors

Table 116. Sound Isolation Acoustic Carpet Underlay Product Portfolios and Specifications

Table 117. Sound Isolation Acoustic Carpet Underlay Sales (K Sqm), Revenue (\$

Million), Price (US\$/Sqm) and Gross Margin (2018-2023)

Table 118. Sound Isolation Main Business

Table 119. Sound Isolation Latest Developments

Table 120. Acoustical Surfaces Basic Information, Acoustic Carpet Underlay



Manufacturing Base, Sales Area and Its Competitors

Table 121. Acoustical Surfaces Acoustic Carpet Underlay Product Portfolios and Specifications

Table 122. Acoustical Surfaces Acoustic Carpet Underlay Sales (K Sqm), Revenue (\$ Million), Price (US\$/Sqm) and Gross Margin (2018-2023)

Table 123. Acoustical Surfaces Main Business

Table 124. Acoustical Surfaces Latest Developments

Table 125. Hush Acoustics Basic Information, Acoustic Carpet Underlay Manufacturing Base, Sales Area and Its Competitors

Table 126. Hush Acoustics Acoustic Carpet Underlay Product Portfolios and Specifications

Table 127. Hush Acoustics Acoustic Carpet Underlay Sales (K Sqm), Revenue (\$ Million), Price (US\$/Sqm) and Gross Margin (2018-2023)

Table 128. Hush Acoustics Main Business

Table 129. Hush Acoustics Latest Developments

Table 130. Pliteq Basic Information, Acoustic Carpet Underlay Manufacturing Base,

Sales Area and Its Competitors

Table 131. Pliteg Acoustic Carpet Underlay Product Portfolios and Specifications

Table 132. Pliteq Acoustic Carpet Underlay Sales (K Sqm), Revenue (\$ Million), Price (US\$/Sqm) and Gross Margin (2018-2023)

Table 133. Pliteg Main Business

Table 134. Pliteq Latest Developments

Table 135. iKoustic Soundproofing Basic Information, Acoustic Carpet Underlay Manufacturing Base, Sales Area and Its Competitors

Table 136. iKoustic Soundproofing Acoustic Carpet Underlay Product Portfolios and Specifications

Table 137. iKoustic Soundproofing Acoustic Carpet Underlay Sales (K Sqm), Revenue (\$ Million), Price (US\$/Sqm) and Gross Margin (2018-2023)

Table 138. iKoustic Soundproofing Main Business

Table 139. iKoustic Soundproofing Latest Developments

Table 140. KRAIBURG Relastec (Damtec) Basic Information, Acoustic Carpet Underlay Manufacturing Base, Sales Area and Its Competitors

Table 141. KRAIBURG Relastec (Damtec) Acoustic Carpet Underlay Product Portfolios and Specifications

Table 142. KRAIBURG Relastec (Damtec) Acoustic Carpet Underlay Sales (K Sqm),

Revenue (\$ Million), Price (US\$/Sqm) and Gross Margin (2018-2023)

Table 143. KRAIBURG Relastec (Damtec) Main Business

Table 144. KRAIBURG Relastec (Damtec) Latest Developments

Table 145. DAIKEN Basic Information, Acoustic Carpet Underlay Manufacturing Base,



Sales Area and Its Competitors

Table 146. DAIKEN Acoustic Carpet Underlay Product Portfolios and Specifications

Table 147. DAIKEN Acoustic Carpet Underlay Sales (K Sqm), Revenue (\$ Million),

Price (US\$/Sqm) and Gross Margin (2018-2023)

Table 148. DAIKEN Main Business

Table 149. DAIKEN Latest Developments

Table 150. Interfloor (Victoria) Basic Information, Acoustic Carpet Underlay

Manufacturing Base, Sales Area and Its Competitors

Table 151. Interfloor (Victoria) Acoustic Carpet Underlay Product Portfolios and Specifications

Table 152. Interfloor (Victoria) Acoustic Carpet Underlay Sales (K Sqm), Revenue (\$ Million), Price (US\$/Sqm) and Gross Margin (2018-2023)

Table 153. Interfloor (Victoria) Main Business

Table 154. Interfloor (Victoria) Latest Developments



List Of Figures

LIST OF FIGURES

- Figure 1. Picture of Acoustic Carpet Underlay
- Figure 2. Acoustic Carpet Underlay Report Years Considered
- Figure 3. Research Objectives
- Figure 4. Research Methodology
- Figure 5. Research Process and Data Source
- Figure 6. Global Acoustic Carpet Underlay Sales Growth Rate 2018-2029 (K Sqm)
- Figure 7. Global Acoustic Carpet Underlay Revenue Growth Rate 2018-2029 (\$ Millions)
- Figure 8. Acoustic Carpet Underlay Sales by Region (2018, 2022 & 2029) & (\$ Millions)
- Figure 9. Product Picture of Polyurethane Foam
- Figure 10. Product Picture of Rubber
- Figure 11. Product Picture of Polyester
- Figure 12. Product Picture of Others
- Figure 13. Global Acoustic Carpet Underlay Sales Market Share by Type in 2022
- Figure 14. Global Acoustic Carpet Underlay Revenue Market Share by Type (2018-2023)
- Figure 15. Acoustic Carpet Underlay Consumed in Residential
- Figure 16. Global Acoustic Carpet Underlay Market: Residential (2018-2023) & (K Sqm)
- Figure 17. Acoustic Carpet Underlay Consumed in Commercial
- Figure 18. Global Acoustic Carpet Underlay Market: Commercial (2018-2023) & (K Sqm)
- Figure 19. Acoustic Carpet Underlay Consumed in Others
- Figure 20. Global Acoustic Carpet Underlay Market: Others (2018-2023) & (K Sqm)
- Figure 21. Global Acoustic Carpet Underlay Sales Market Share by Application (2022)
- Figure 22. Global Acoustic Carpet Underlay Revenue Market Share by Application in 2022
- Figure 23. Acoustic Carpet Underlay Sales Market by Company in 2022 (K Sqm)
- Figure 24. Global Acoustic Carpet Underlay Sales Market Share by Company in 2022
- Figure 25. Acoustic Carpet Underlay Revenue Market by Company in 2022 (\$ Million)
- Figure 26. Global Acoustic Carpet Underlay Revenue Market Share by Company in 2022
- Figure 27. Global Acoustic Carpet Underlay Sales Market Share by Geographic Region (2018-2023)
- Figure 28. Global Acoustic Carpet Underlay Revenue Market Share by Geographic Region in 2022



- Figure 29. Americas Acoustic Carpet Underlay Sales 2018-2023 (K Sqm)
- Figure 30. Americas Acoustic Carpet Underlay Revenue 2018-2023 (\$ Millions)
- Figure 31. APAC Acoustic Carpet Underlay Sales 2018-2023 (K Sqm)
- Figure 32. APAC Acoustic Carpet Underlay Revenue 2018-2023 (\$ Millions)
- Figure 33. Europe Acoustic Carpet Underlay Sales 2018-2023 (K Sqm)
- Figure 34. Europe Acoustic Carpet Underlay Revenue 2018-2023 (\$ Millions)
- Figure 35. Middle East & Africa Acoustic Carpet Underlay Sales 2018-2023 (K Sqm)
- Figure 36. Middle East & Africa Acoustic Carpet Underlay Revenue 2018-2023 (\$ Millions)
- Figure 37. Americas Acoustic Carpet Underlay Sales Market Share by Country in 2022
- Figure 38. Americas Acoustic Carpet Underlay Revenue Market Share by Country in 2022
- Figure 39. Americas Acoustic Carpet Underlay Sales Market Share by Type (2018-2023)
- Figure 40. Americas Acoustic Carpet Underlay Sales Market Share by Application (2018-2023)
- Figure 41. United States Acoustic Carpet Underlay Revenue Growth 2018-2023 (\$ Millions)
- Figure 42. Canada Acoustic Carpet Underlay Revenue Growth 2018-2023 (\$ Millions)
- Figure 43. Mexico Acoustic Carpet Underlay Revenue Growth 2018-2023 (\$ Millions)
- Figure 44. Brazil Acoustic Carpet Underlay Revenue Growth 2018-2023 (\$ Millions)
- Figure 45. APAC Acoustic Carpet Underlay Sales Market Share by Region in 2022
- Figure 46. APAC Acoustic Carpet Underlay Revenue Market Share by Regions in 2022
- Figure 47. APAC Acoustic Carpet Underlay Sales Market Share by Type (2018-2023)
- Figure 48. APAC Acoustic Carpet Underlay Sales Market Share by Application (2018-2023)
- Figure 49. China Acoustic Carpet Underlay Revenue Growth 2018-2023 (\$ Millions)
- Figure 50. Japan Acoustic Carpet Underlay Revenue Growth 2018-2023 (\$ Millions)
- Figure 51. South Korea Acoustic Carpet Underlay Revenue Growth 2018-2023 (\$ Millions)
- Figure 52. Southeast Asia Acoustic Carpet Underlay Revenue Growth 2018-2023 (\$ Millions)
- Figure 53. India Acoustic Carpet Underlay Revenue Growth 2018-2023 (\$ Millions)
- Figure 54. Australia Acoustic Carpet Underlay Revenue Growth 2018-2023 (\$ Millions)
- Figure 55. China Taiwan Acoustic Carpet Underlay Revenue Growth 2018-2023 (\$ Millions)
- Figure 56. Europe Acoustic Carpet Underlay Sales Market Share by Country in 2022
- Figure 57. Europe Acoustic Carpet Underlay Revenue Market Share by Country in 2022
- Figure 58. Europe Acoustic Carpet Underlay Sales Market Share by Type (2018-2023)



- Figure 59. Europe Acoustic Carpet Underlay Sales Market Share by Application (2018-2023)
- Figure 60. Germany Acoustic Carpet Underlay Revenue Growth 2018-2023 (\$ Millions)
- Figure 61. France Acoustic Carpet Underlay Revenue Growth 2018-2023 (\$ Millions)
- Figure 62. UK Acoustic Carpet Underlay Revenue Growth 2018-2023 (\$ Millions)
- Figure 63. Italy Acoustic Carpet Underlay Revenue Growth 2018-2023 (\$ Millions)
- Figure 64. Russia Acoustic Carpet Underlay Revenue Growth 2018-2023 (\$ Millions)
- Figure 65. Middle East & Africa Acoustic Carpet Underlay Sales Market Share by Country in 2022
- Figure 66. Middle East & Africa Acoustic Carpet Underlay Revenue Market Share by Country in 2022
- Figure 67. Middle East & Africa Acoustic Carpet Underlay Sales Market Share by Type (2018-2023)
- Figure 68. Middle East & Africa Acoustic Carpet Underlay Sales Market Share by Application (2018-2023)
- Figure 69. Egypt Acoustic Carpet Underlay Revenue Growth 2018-2023 (\$ Millions)
- Figure 70. South Africa Acoustic Carpet Underlay Revenue Growth 2018-2023 (\$ Millions)
- Figure 71. Israel Acoustic Carpet Underlay Revenue Growth 2018-2023 (\$ Millions)
- Figure 72. Turkey Acoustic Carpet Underlay Revenue Growth 2018-2023 (\$ Millions)
- Figure 73. GCC Country Acoustic Carpet Underlay Revenue Growth 2018-2023 (\$ Millions)
- Figure 74. Manufacturing Cost Structure Analysis of Acoustic Carpet Underlay in 2022
- Figure 75. Manufacturing Process Analysis of Acoustic Carpet Underlay
- Figure 76. Industry Chain Structure of Acoustic Carpet Underlay
- Figure 77. Channels of Distribution
- Figure 78. Global Acoustic Carpet Underlay Sales Market Forecast by Region (2024-2029)
- Figure 79. Global Acoustic Carpet Underlay Revenue Market Share Forecast by Region (2024-2029)
- Figure 80. Global Acoustic Carpet Underlay Sales Market Share Forecast by Type (2024-2029)
- Figure 81. Global Acoustic Carpet Underlay Revenue Market Share Forecast by Type (2024-2029)
- Figure 82. Global Acoustic Carpet Underlay Sales Market Share Forecast by Application (2024-2029)
- Figure 83. Global Acoustic Carpet Underlay Revenue Market Share Forecast by Application (2024-2029)



I would like to order

Product name: Global Acoustic Carpet Underlay Market Growth 2023-2029

Product link: https://marketpublishers.com/r/G801C74E07BCEN.html

Price: US\$ 3,660.00 (Single User License / Electronic Delivery)

If you want to order Corporate License or Hard Copy, please, contact our Customer

Service:

info@marketpublishers.com

Payment

To pay by Credit Card (Visa, MasterCard, American Express, PayPal), please, click button on product page https://marketpublishers.com/r/G801C74E07BCEN.html

To pay by Wire Transfer, please, fill in your contact details in the form below:

First name:		
Last name:		
Email:		
Company:		
Address:		
City:		
Zip code:		
Country:		
Tel:		
Fax:		
Your message:		
	**All fields are required	
	Custumer signature	

Please, note that by ordering from marketpublishers.com you are agreeing to our Terms & Conditions at https://marketpublishers.com/docs/terms.html

To place an order via fax simply print this form, fill in the information below and fax the completed form to +44 20 7900 3970