

Global Accelerators for Rubber Manufacturing Market Growth 2023-2029

https://marketpublishers.com/r/G337CC584007EN.html

Date: March 2023

Pages: 110

Price: US\$ 3,660.00 (Single User License)

ID: G337CC584007EN

Abstracts

The report requires updating with new data and is sent in 48 hours after order is placed.

LPI (LP Information)' newest research report, the "Accelerators for Rubber Manufacturing Industry Forecast" looks at past sales and reviews total world Accelerators for Rubber Manufacturing sales in 2022, providing a comprehensive analysis by region and market sector of projected Accelerators for Rubber Manufacturing sales for 2023 through 2029. With Accelerators for Rubber Manufacturing sales broken down by region, market sector and sub-sector, this report provides a detailed analysis in US\$ millions of the world Accelerators for Rubber Manufacturing industry.

This Insight Report provides a comprehensive analysis of the global Accelerators for Rubber Manufacturing landscape and highlights key trends related to product segmentation, company formation, revenue, and market share, latest development, and M&A activity. This report also analyzes the strategies of leading global companies with a focus on Accelerators for Rubber Manufacturing portfolios and capabilities, market entry strategies, market positions, and geographic footprints, to better understand these firms' unique position in an accelerating global Accelerators for Rubber Manufacturing market.

This Insight Report evaluates the key market trends, drivers, and affecting factors shaping the global outlook for Accelerators for Rubber Manufacturing and breaks down the forecast by type, by application, geography, and market size to highlight emerging pockets of opportunity. With a transparent methodology based on hundreds of bottom-up qualitative and quantitative market inputs, this study forecast offers a highly nuanced view of the current state and future trajectory in the global Accelerators for Rubber



Manufacturing.

The global Accelerators for Rubber Manufacturing market size is projected to grow from US\$ million in 2022 to US\$ million in 2029; it is expected to grow at a CAGR of % from 2023 to 2029.

United States market for Accelerators for Rubber Manufacturing is estimated to increase from US\$ million in 2022 to US\$ million by 2029, at a CAGR of % from 2023 through 2029.

China market for Accelerators for Rubber Manufacturing is estimated to increase from US\$ million in 2022 to US\$ million by 2029, at a CAGR of % from 2023 through 2029.

Europe market for Accelerators for Rubber Manufacturing is estimated to increase from US\$ million in 2022 to US\$ million by 2029, at a CAGR of % from 2023 through 2029.

Global key Accelerators for Rubber Manufacturing players cover Sunsine, Shandong Yanggu Huatai Chemical, Kemai Chemical, Puyang Willing Chemicals, Sennics, Henan Kailun Chemical, Stair Chemical & Technology, Rongcheng Chemical and Huaxia Chemical, etc. In terms of revenue, the global two largest companies occupied for a share nearly % in 2022.

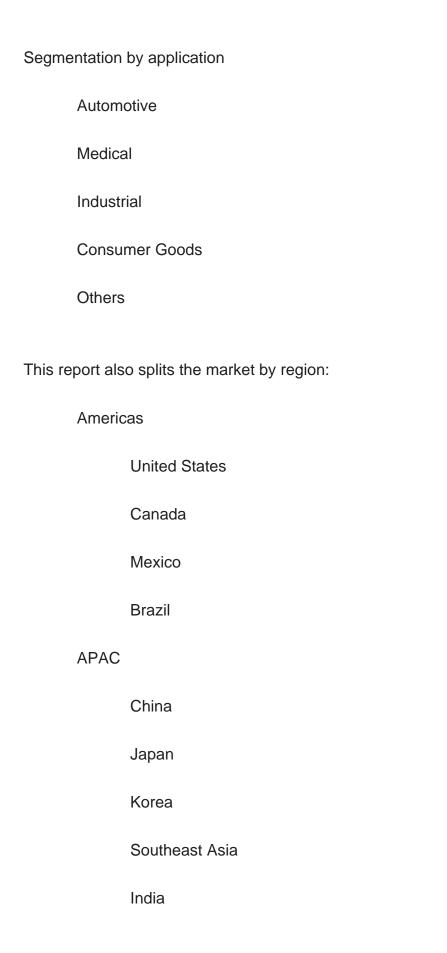
This report presents a comprehensive overview, market shares, and growth opportunities of Accelerators for Rubber Manufacturing market by product type, application, key manufacturers and key regions and countries.

application, key manufacturers and key regions and countries.	
Market Segmentation:	
Segmentation by type	
MBT	
MBTS	
CBS	

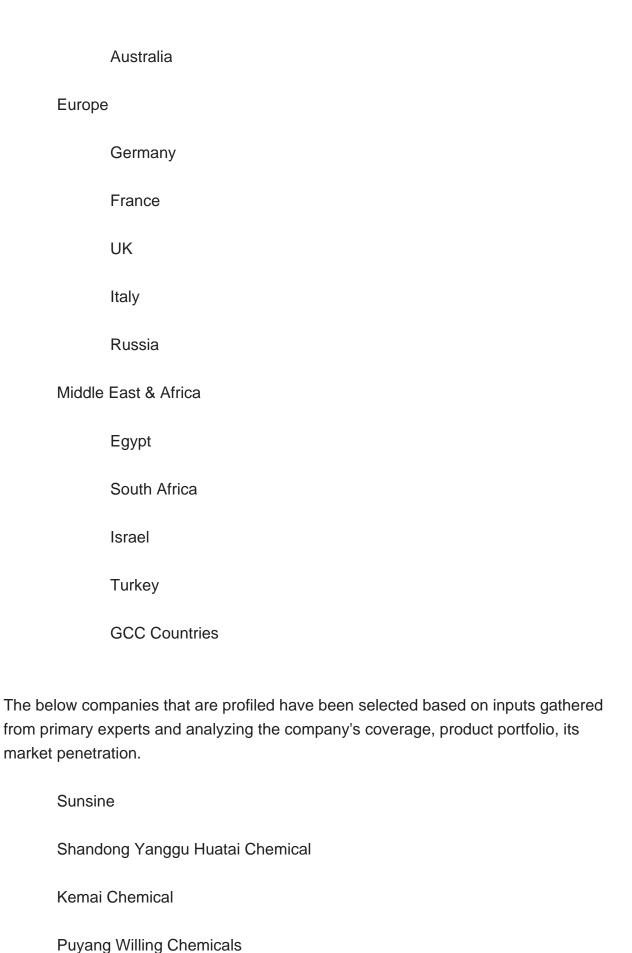
TBBS

Others

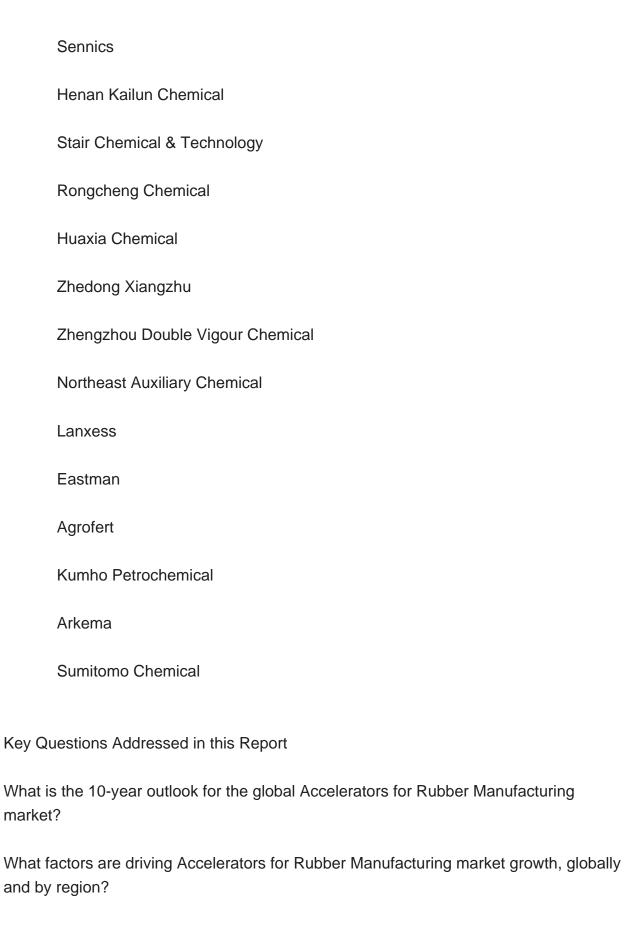












Which technologies are poised for the fastest growth by market and region?



How do Accelerators for Rubber Manufacturing market opportunities vary by end market size?

How does Accelerators for Rubber Manufacturing break out type, application?

What are the influences of COVID-19 and Russia-Ukraine war?



Contents

1 SCOPE OF THE REPORT

- 1.1 Market Introduction
- 1.2 Years Considered
- 1.3 Research Objectives
- 1.4 Market Research Methodology
- 1.5 Research Process and Data Source
- 1.6 Economic Indicators
- 1.7 Currency Considered
- 1.8 Market Estimation Caveats

2 EXECUTIVE SUMMARY

- 2.1 World Market Overview
 - 2.1.1 Global Accelerators for Rubber Manufacturing Annual Sales 2018-2029
- 2.1.2 World Current & Future Analysis for Accelerators for Rubber Manufacturing by Geographic Region, 2018, 2022 & 2029
- 2.1.3 World Current & Future Analysis for Accelerators for Rubber Manufacturing by Country/Region, 2018, 2022 & 2029
- 2.2 Accelerators for Rubber Manufacturing Segment by Type
 - 2.2.1 MBT
 - 2.2.2 MBTS
 - 2.2.3 CBS
 - 2.2.4 TBBS
 - 2.2.5 Others
- 2.3 Accelerators for Rubber Manufacturing Sales by Type
- 2.3.1 Global Accelerators for Rubber Manufacturing Sales Market Share by Type (2018-2023)
- 2.3.2 Global Accelerators for Rubber Manufacturing Revenue and Market Share by Type (2018-2023)
 - 2.3.3 Global Accelerators for Rubber Manufacturing Sale Price by Type (2018-2023)
- 2.4 Accelerators for Rubber Manufacturing Segment by Application
 - 2.4.1 Automotive
 - 2.4.2 Medical
 - 2.4.3 Industrial
 - 2.4.4 Consumer Goods
 - 2.4.5 Others



- 2.5 Accelerators for Rubber Manufacturing Sales by Application
- 2.5.1 Global Accelerators for Rubber Manufacturing Sale Market Share by Application (2018-2023)
- 2.5.2 Global Accelerators for Rubber Manufacturing Revenue and Market Share by Application (2018-2023)
- 2.5.3 Global Accelerators for Rubber Manufacturing Sale Price by Application (2018-2023)

3 GLOBAL ACCELERATORS FOR RUBBER MANUFACTURING BY COMPANY

- 3.1 Global Accelerators for Rubber Manufacturing Breakdown Data by Company
- 3.1.1 Global Accelerators for Rubber Manufacturing Annual Sales by Company (2018-2023)
- 3.1.2 Global Accelerators for Rubber Manufacturing Sales Market Share by Company (2018-2023)
- 3.2 Global Accelerators for Rubber Manufacturing Annual Revenue by Company (2018-2023)
- 3.2.1 Global Accelerators for Rubber Manufacturing Revenue by Company (2018-2023)
- 3.2.2 Global Accelerators for Rubber Manufacturing Revenue Market Share by Company (2018-2023)
- 3.3 Global Accelerators for Rubber Manufacturing Sale Price by Company
- 3.4 Key Manufacturers Accelerators for Rubber Manufacturing Producing Area Distribution, Sales Area, Product Type
- 3.4.1 Key Manufacturers Accelerators for Rubber Manufacturing Product Location Distribution
- 3.4.2 Players Accelerators for Rubber Manufacturing Products Offered
- 3.5 Market Concentration Rate Analysis
 - 3.5.1 Competition Landscape Analysis
 - 3.5.2 Concentration Ratio (CR3, CR5 and CR10) & (2018-2023)
- 3.6 New Products and Potential Entrants
- 3.7 Mergers & Acquisitions, Expansion

4 WORLD HISTORIC REVIEW FOR ACCELERATORS FOR RUBBER MANUFACTURING BY GEOGRAPHIC REGION

- 4.1 World Historic Accelerators for Rubber Manufacturing Market Size by Geographic Region (2018-2023)
 - 4.1.1 Global Accelerators for Rubber Manufacturing Annual Sales by Geographic



Region (2018-2023)

- 4.1.2 Global Accelerators for Rubber Manufacturing Annual Revenue by Geographic Region (2018-2023)
- 4.2 World Historic Accelerators for Rubber Manufacturing Market Size by Country/Region (2018-2023)
- 4.2.1 Global Accelerators for Rubber Manufacturing Annual Sales by Country/Region (2018-2023)
- 4.2.2 Global Accelerators for Rubber Manufacturing Annual Revenue by Country/Region (2018-2023)
- 4.3 Americas Accelerators for Rubber Manufacturing Sales Growth
- 4.4 APAC Accelerators for Rubber Manufacturing Sales Growth
- 4.5 Europe Accelerators for Rubber Manufacturing Sales Growth
- 4.6 Middle East & Africa Accelerators for Rubber Manufacturing Sales Growth

5 AMERICAS

- 5.1 Americas Accelerators for Rubber Manufacturing Sales by Country
 - 5.1.1 Americas Accelerators for Rubber Manufacturing Sales by Country (2018-2023)
- 5.1.2 Americas Accelerators for Rubber Manufacturing Revenue by Country (2018-2023)
- 5.2 Americas Accelerators for Rubber Manufacturing Sales by Type
- 5.3 Americas Accelerators for Rubber Manufacturing Sales by Application
- 5.4 United States
- 5.5 Canada
- 5.6 Mexico
- 5.7 Brazil

6 APAC

- 6.1 APAC Accelerators for Rubber Manufacturing Sales by Region
- 6.1.1 APAC Accelerators for Rubber Manufacturing Sales by Region (2018-2023)
- 6.1.2 APAC Accelerators for Rubber Manufacturing Revenue by Region (2018-2023)
- 6.2 APAC Accelerators for Rubber Manufacturing Sales by Type
- 6.3 APAC Accelerators for Rubber Manufacturing Sales by Application
- 6.4 China
- 6.5 Japan
- 6.6 South Korea
- 6.7 Southeast Asia
- 6.8 India



- 6.9 Australia
- 6.10 China Taiwan

7 EUROPE

- 7.1 Europe Accelerators for Rubber Manufacturing by Country
 - 7.1.1 Europe Accelerators for Rubber Manufacturing Sales by Country (2018-2023)
- 7.1.2 Europe Accelerators for Rubber Manufacturing Revenue by Country (2018-2023)
- 7.2 Europe Accelerators for Rubber Manufacturing Sales by Type
- 7.3 Europe Accelerators for Rubber Manufacturing Sales by Application
- 7.4 Germany
- 7.5 France
- 7.6 UK
- 7.7 Italy
- 7.8 Russia

8 MIDDLE EAST & AFRICA

- 8.1 Middle East & Africa Accelerators for Rubber Manufacturing by Country
- 8.1.1 Middle East & Africa Accelerators for Rubber Manufacturing Sales by Country (2018-2023)
- 8.1.2 Middle East & Africa Accelerators for Rubber Manufacturing Revenue by Country (2018-2023)
- 8.2 Middle East & Africa Accelerators for Rubber Manufacturing Sales by Type
- 8.3 Middle East & Africa Accelerators for Rubber Manufacturing Sales by Application
- 8.4 Egypt
- 8.5 South Africa
- 8.6 Israel
- 8.7 Turkey
- 8.8 GCC Countries

9 MARKET DRIVERS, CHALLENGES AND TRENDS

- 9.1 Market Drivers & Growth Opportunities
- 9.2 Market Challenges & Risks
- 9.3 Industry Trends

10 MANUFACTURING COST STRUCTURE ANALYSIS



- 10.1 Raw Material and Suppliers
- 10.2 Manufacturing Cost Structure Analysis of Accelerators for Rubber Manufacturing
- 10.3 Manufacturing Process Analysis of Accelerators for Rubber Manufacturing
- 10.4 Industry Chain Structure of Accelerators for Rubber Manufacturing

11 MARKETING, DISTRIBUTORS AND CUSTOMER

- 11.1 Sales Channel
 - 11.1.1 Direct Channels
 - 11.1.2 Indirect Channels
- 11.2 Accelerators for Rubber Manufacturing Distributors
- 11.3 Accelerators for Rubber Manufacturing Customer

12 WORLD FORECAST REVIEW FOR ACCELERATORS FOR RUBBER MANUFACTURING BY GEOGRAPHIC REGION

- 12.1 Global Accelerators for Rubber Manufacturing Market Size Forecast by Region
- 12.1.1 Global Accelerators for Rubber Manufacturing Forecast by Region (2024-2029)
- 12.1.2 Global Accelerators for Rubber Manufacturing Annual Revenue Forecast by Region (2024-2029)
- 12.2 Americas Forecast by Country
- 12.3 APAC Forecast by Region
- 12.4 Europe Forecast by Country
- 12.5 Middle East & Africa Forecast by Country
- 12.6 Global Accelerators for Rubber Manufacturing Forecast by Type
- 12.7 Global Accelerators for Rubber Manufacturing Forecast by Application

13 KEY PLAYERS ANALYSIS

- 13.1 Sunsine
 - 13.1.1 Sunsine Company Information
- 13.1.2 Sunsine Accelerators for Rubber Manufacturing Product Portfolios and Specifications
- 13.1.3 Sunsine Accelerators for Rubber Manufacturing Sales, Revenue, Price and Gross Margin (2018-2023)
 - 13.1.4 Sunsine Main Business Overview
 - 13.1.5 Sunsine Latest Developments
- 13.2 Shandong Yanggu Huatai Chemical
 - 13.2.1 Shandong Yanggu Huatai Chemical Company Information



- 13.2.2 Shandong Yanggu Huatai Chemical Accelerators for Rubber Manufacturing Product Portfolios and Specifications
- 13.2.3 Shandong Yanggu Huatai Chemical Accelerators for Rubber Manufacturing Sales, Revenue, Price and Gross Margin (2018-2023)
- 13.2.4 Shandong Yanggu Huatai Chemical Main Business Overview
- 13.2.5 Shandong Yanggu Huatai Chemical Latest Developments
- 13.3 Kemai Chemical
- 13.3.1 Kemai Chemical Company Information
- 13.3.2 Kemai Chemical Accelerators for Rubber Manufacturing Product Portfolios and Specifications
- 13.3.3 Kemai Chemical Accelerators for Rubber Manufacturing Sales, Revenue, Price and Gross Margin (2018-2023)
 - 13.3.4 Kemai Chemical Main Business Overview
 - 13.3.5 Kemai Chemical Latest Developments
- 13.4 Puyang Willing Chemicals
 - 13.4.1 Puyang Willing Chemicals Company Information
- 13.4.2 Puyang Willing Chemicals Accelerators for Rubber Manufacturing Product Portfolios and Specifications
- 13.4.3 Puyang Willing Chemicals Accelerators for Rubber Manufacturing Sales, Revenue, Price and Gross Margin (2018-2023)
- 13.4.4 Puyang Willing Chemicals Main Business Overview
- 13.4.5 Puyang Willing Chemicals Latest Developments
- 13.5 Sennics
 - 13.5.1 Sennics Company Information
- 13.5.2 Sennics Accelerators for Rubber Manufacturing Product Portfolios and Specifications
- 13.5.3 Sennics Accelerators for Rubber Manufacturing Sales, Revenue, Price and Gross Margin (2018-2023)
 - 13.5.4 Sennics Main Business Overview
 - 13.5.5 Sennics Latest Developments
- 13.6 Henan Kailun Chemical
 - 13.6.1 Henan Kailun Chemical Company Information
- 13.6.2 Henan Kailun Chemical Accelerators for Rubber Manufacturing Product Portfolios and Specifications
- 13.6.3 Henan Kailun Chemical Accelerators for Rubber Manufacturing Sales,
- Revenue, Price and Gross Margin (2018-2023)
 - 13.6.4 Henan Kailun Chemical Main Business Overview
 - 13.6.5 Henan Kailun Chemical Latest Developments
- 13.7 Stair Chemical & Technology



- 13.7.1 Stair Chemical & Technology Company Information
- 13.7.2 Stair Chemical & Technology Accelerators for Rubber Manufacturing Product Portfolios and Specifications
- 13.7.3 Stair Chemical & Technology Accelerators for Rubber Manufacturing Sales, Revenue, Price and Gross Margin (2018-2023)
- 13.7.4 Stair Chemical & Technology Main Business Overview
- 13.7.5 Stair Chemical & Technology Latest Developments
- 13.8 Rongcheng Chemical
 - 13.8.1 Rongcheng Chemical Company Information
- 13.8.2 Rongcheng Chemical Accelerators for Rubber Manufacturing Product Portfolios and Specifications
- 13.8.3 Rongcheng Chemical Accelerators for Rubber Manufacturing Sales, Revenue, Price and Gross Margin (2018-2023)
 - 13.8.4 Rongcheng Chemical Main Business Overview
- 13.8.5 Rongcheng Chemical Latest Developments
- 13.9 Huaxia Chemical
 - 13.9.1 Huaxia Chemical Company Information
- 13.9.2 Huaxia Chemical Accelerators for Rubber Manufacturing Product Portfolios and Specifications
- 13.9.3 Huaxia Chemical Accelerators for Rubber Manufacturing Sales, Revenue, Price and Gross Margin (2018-2023)
 - 13.9.4 Huaxia Chemical Main Business Overview
 - 13.9.5 Huaxia Chemical Latest Developments
- 13.10 Zhedong Xiangzhu
 - 13.10.1 Zhedong Xiangzhu Company Information
- 13.10.2 Zhedong Xiangzhu Accelerators for Rubber Manufacturing Product Portfolios and Specifications
- 13.10.3 Zhedong Xiangzhu Accelerators for Rubber Manufacturing Sales, Revenue, Price and Gross Margin (2018-2023)
 - 13.10.4 Zhedong Xiangzhu Main Business Overview
 - 13.10.5 Zhedong Xiangzhu Latest Developments
- 13.11 Zhengzhou Double Vigour Chemical
 - 13.11.1 Zhengzhou Double Vigour Chemical Company Information
- 13.11.2 Zhengzhou Double Vigour Chemical Accelerators for Rubber Manufacturing Product Portfolios and Specifications
- 13.11.3 Zhengzhou Double Vigour Chemical Accelerators for Rubber Manufacturing Sales, Revenue, Price and Gross Margin (2018-2023)
 - 13.11.4 Zhengzhou Double Vigour Chemical Main Business Overview
 - 13.11.5 Zhengzhou Double Vigour Chemical Latest Developments



- 13.12 Northeast Auxiliary Chemical
 - 13.12.1 Northeast Auxiliary Chemical Company Information
- 13.12.2 Northeast Auxiliary Chemical Accelerators for Rubber Manufacturing Product Portfolios and Specifications
- 13.12.3 Northeast Auxiliary Chemical Accelerators for Rubber Manufacturing Sales, Revenue, Price and Gross Margin (2018-2023)
 - 13.12.4 Northeast Auxiliary Chemical Main Business Overview
 - 13.12.5 Northeast Auxiliary Chemical Latest Developments
- 13.13 Lanxess
 - 13.13.1 Lanxess Company Information
- 13.13.2 Lanxess Accelerators for Rubber Manufacturing Product Portfolios and Specifications
- 13.13.3 Lanxess Accelerators for Rubber Manufacturing Sales, Revenue, Price and Gross Margin (2018-2023)
 - 13.13.4 Lanxess Main Business Overview
 - 13.13.5 Lanxess Latest Developments
- 13.14 Eastman
 - 13.14.1 Eastman Company Information
- 13.14.2 Eastman Accelerators for Rubber Manufacturing Product Portfolios and Specifications
- 13.14.3 Eastman Accelerators for Rubber Manufacturing Sales, Revenue, Price and Gross Margin (2018-2023)
 - 13.14.4 Eastman Main Business Overview
 - 13.14.5 Eastman Latest Developments
- 13.15 Agrofert
 - 13.15.1 Agrofert Company Information
- 13.15.2 Agrofert Accelerators for Rubber Manufacturing Product Portfolios and Specifications
- 13.15.3 Agrofert Accelerators for Rubber Manufacturing Sales, Revenue, Price and Gross Margin (2018-2023)
 - 13.15.4 Agrofert Main Business Overview
 - 13.15.5 Agrofert Latest Developments
- 13.16 Kumho Petrochemical
 - 13.16.1 Kumho Petrochemical Company Information
- 13.16.2 Kumho Petrochemical Accelerators for Rubber Manufacturing Product Portfolios and Specifications
 - 13.16.3 Kumho Petrochemical Accelerators for Rubber Manufacturing Sales,
- Revenue, Price and Gross Margin (2018-2023)
 - 13.16.4 Kumho Petrochemical Main Business Overview



- 13.16.5 Kumho Petrochemical Latest Developments
- 13.17 Arkema
 - 13.17.1 Arkema Company Information
- 13.17.2 Arkema Accelerators for Rubber Manufacturing Product Portfolios and Specifications
- 13.17.3 Arkema Accelerators for Rubber Manufacturing Sales, Revenue, Price and Gross Margin (2018-2023)
 - 13.17.4 Arkema Main Business Overview
 - 13.17.5 Arkema Latest Developments
- 13.18 Sumitomo Chemical
- 13.18.1 Sumitomo Chemical Company Information
- 13.18.2 Sumitomo Chemical Accelerators for Rubber Manufacturing Product Portfolios and Specifications
- 13.18.3 Sumitomo Chemical Accelerators for Rubber Manufacturing Sales, Revenue, Price and Gross Margin (2018-2023)
 - 13.18.4 Sumitomo Chemical Main Business Overview
 - 13.18.5 Sumitomo Chemical Latest Developments

14 RESEARCH FINDINGS AND CONCLUSION



List Of Tables

LIST OF TABLES

Table 1. Accelerators for Rubber Manufacturing Annual Sales CAGR by Geographic Region (2018, 2022 & 2029) & (\$ millions)

Table 2. Accelerators for Rubber Manufacturing Annual Sales CAGR by Country/Region (2018, 2022 & 2029) & (\$ millions)

Table 3. Major Players of MBT

Table 4. Major Players of MBTS

Table 5. Major Players of CBS

Table 6. Major Players of TBBS

Table 7. Major Players of Others

Table 8. Global Accelerators for Rubber Manufacturing Sales by Type (2018-2023) & (Kiloton)

Table 9. Global Accelerators for Rubber Manufacturing Sales Market Share by Type (2018-2023)

Table 10. Global Accelerators for Rubber Manufacturing Revenue by Type (2018-2023) & (\$ million)

Table 11. Global Accelerators for Rubber Manufacturing Revenue Market Share by Type (2018-2023)

Table 12. Global Accelerators for Rubber Manufacturing Sale Price by Type (2018-2023) & (US\$/Ton)

Table 13. Global Accelerators for Rubber Manufacturing Sales by Application (2018-2023) & (Kiloton)

Table 14. Global Accelerators for Rubber Manufacturing Sales Market Share by Application (2018-2023)

Table 15. Global Accelerators for Rubber Manufacturing Revenue by Application (2018-2023)

Table 16. Global Accelerators for Rubber Manufacturing Revenue Market Share by Application (2018-2023)

Table 17. Global Accelerators for Rubber Manufacturing Sale Price by Application (2018-2023) & (US\$/Ton)

Table 18. Global Accelerators for Rubber Manufacturing Sales by Company (2018-2023) & (Kiloton)

Table 19. Global Accelerators for Rubber Manufacturing Sales Market Share by Company (2018-2023)

Table 20. Global Accelerators for Rubber Manufacturing Revenue by Company (2018-2023) (\$ Millions)



- Table 21. Global Accelerators for Rubber Manufacturing Revenue Market Share by Company (2018-2023)
- Table 22. Global Accelerators for Rubber Manufacturing Sale Price by Company (2018-2023) & (US\$/Ton)
- Table 23. Key Manufacturers Accelerators for Rubber Manufacturing Producing Area Distribution and Sales Area
- Table 24. Players Accelerators for Rubber Manufacturing Products Offered
- Table 25. Accelerators for Rubber Manufacturing Concentration Ratio (CR3, CR5 and CR10) & (2018-2023)
- Table 26. New Products and Potential Entrants
- Table 27. Mergers & Acquisitions, Expansion
- Table 28. Global Accelerators for Rubber Manufacturing Sales by Geographic Region (2018-2023) & (Kiloton)
- Table 29. Global Accelerators for Rubber Manufacturing Sales Market Share Geographic Region (2018-2023)
- Table 30. Global Accelerators for Rubber Manufacturing Revenue by Geographic Region (2018-2023) & (\$ millions)
- Table 31. Global Accelerators for Rubber Manufacturing Revenue Market Share by Geographic Region (2018-2023)
- Table 32. Global Accelerators for Rubber Manufacturing Sales by Country/Region (2018-2023) & (Kiloton)
- Table 33. Global Accelerators for Rubber Manufacturing Sales Market Share by Country/Region (2018-2023)
- Table 34. Global Accelerators for Rubber Manufacturing Revenue by Country/Region (2018-2023) & (\$ millions)
- Table 35. Global Accelerators for Rubber Manufacturing Revenue Market Share by Country/Region (2018-2023)
- Table 36. Americas Accelerators for Rubber Manufacturing Sales by Country (2018-2023) & (Kiloton)
- Table 37. Americas Accelerators for Rubber Manufacturing Sales Market Share by Country (2018-2023)
- Table 38. Americas Accelerators for Rubber Manufacturing Revenue by Country (2018-2023) & (\$ Millions)
- Table 39. Americas Accelerators for Rubber Manufacturing Revenue Market Share by Country (2018-2023)
- Table 40. Americas Accelerators for Rubber Manufacturing Sales by Type (2018-2023) & (Kiloton)
- Table 41. Americas Accelerators for Rubber Manufacturing Sales by Application (2018-2023) & (Kiloton)



- Table 42. APAC Accelerators for Rubber Manufacturing Sales by Region (2018-2023) & (Kiloton)
- Table 43. APAC Accelerators for Rubber Manufacturing Sales Market Share by Region (2018-2023)
- Table 44. APAC Accelerators for Rubber Manufacturing Revenue by Region (2018-2023) & (\$ Millions)
- Table 45. APAC Accelerators for Rubber Manufacturing Revenue Market Share by Region (2018-2023)
- Table 46. APAC Accelerators for Rubber Manufacturing Sales by Type (2018-2023) & (Kiloton)
- Table 47. APAC Accelerators for Rubber Manufacturing Sales by Application (2018-2023) & (Kiloton)
- Table 48. Europe Accelerators for Rubber Manufacturing Sales by Country (2018-2023) & (Kiloton)
- Table 49. Europe Accelerators for Rubber Manufacturing Sales Market Share by Country (2018-2023)
- Table 50. Europe Accelerators for Rubber Manufacturing Revenue by Country (2018-2023) & (\$ Millions)
- Table 51. Europe Accelerators for Rubber Manufacturing Revenue Market Share by Country (2018-2023)
- Table 52. Europe Accelerators for Rubber Manufacturing Sales by Type (2018-2023) & (Kiloton)
- Table 53. Europe Accelerators for Rubber Manufacturing Sales by Application (2018-2023) & (Kiloton)
- Table 54. Middle East & Africa Accelerators for Rubber Manufacturing Sales by Country (2018-2023) & (Kiloton)
- Table 55. Middle East & Africa Accelerators for Rubber Manufacturing Sales Market Share by Country (2018-2023)
- Table 56. Middle East & Africa Accelerators for Rubber Manufacturing Revenue by Country (2018-2023) & (\$ Millions)
- Table 57. Middle East & Africa Accelerators for Rubber Manufacturing Revenue Market Share by Country (2018-2023)
- Table 58. Middle East & Africa Accelerators for Rubber Manufacturing Sales by Type (2018-2023) & (Kiloton)
- Table 59. Middle East & Africa Accelerators for Rubber Manufacturing Sales by Application (2018-2023) & (Kiloton)
- Table 60. Key Market Drivers & Growth Opportunities of Accelerators for Rubber Manufacturing
- Table 61. Key Market Challenges & Risks of Accelerators for Rubber Manufacturing



- Table 62. Key Industry Trends of Accelerators for Rubber Manufacturing
- Table 63. Accelerators for Rubber Manufacturing Raw Material
- Table 64. Key Suppliers of Raw Materials
- Table 65. Accelerators for Rubber Manufacturing Distributors List
- Table 66. Accelerators for Rubber Manufacturing Customer List
- Table 67. Global Accelerators for Rubber Manufacturing Sales Forecast by Region (2024-2029) & (Kiloton)
- Table 68. Global Accelerators for Rubber Manufacturing Revenue Forecast by Region (2024-2029) & (\$ millions)
- Table 69. Americas Accelerators for Rubber Manufacturing Sales Forecast by Country (2024-2029) & (Kiloton)
- Table 70. Americas Accelerators for Rubber Manufacturing Revenue Forecast by Country (2024-2029) & (\$ millions)
- Table 71. APAC Accelerators for Rubber Manufacturing Sales Forecast by Region (2024-2029) & (Kiloton)
- Table 72. APAC Accelerators for Rubber Manufacturing Revenue Forecast by Region (2024-2029) & (\$ millions)
- Table 73. Europe Accelerators for Rubber Manufacturing Sales Forecast by Country (2024-2029) & (Kiloton)
- Table 74. Europe Accelerators for Rubber Manufacturing Revenue Forecast by Country (2024-2029) & (\$ millions)
- Table 75. Middle East & Africa Accelerators for Rubber Manufacturing Sales Forecast by Country (2024-2029) & (Kiloton)
- Table 76. Middle East & Africa Accelerators for Rubber Manufacturing Revenue Forecast by Country (2024-2029) & (\$ millions)
- Table 77. Global Accelerators for Rubber Manufacturing Sales Forecast by Type (2024-2029) & (Kiloton)
- Table 78. Global Accelerators for Rubber Manufacturing Revenue Forecast by Type (2024-2029) & (\$ Millions)
- Table 79. Global Accelerators for Rubber Manufacturing Sales Forecast by Application (2024-2029) & (Kiloton)
- Table 80. Global Accelerators for Rubber Manufacturing Revenue Forecast by Application (2024-2029) & (\$ Millions)
- Table 81. Sunsine Basic Information, Accelerators for Rubber Manufacturing Manufacturing Base, Sales Area and Its Competitors
- Table 82. Sunsine Accelerators for Rubber Manufacturing Product Portfolios and Specifications
- Table 83. Sunsine Accelerators for Rubber Manufacturing Sales (Kiloton), Revenue (\$ Million), Price (US\$/Ton) and Gross Margin (2018-2023)



Table 84. Sunsine Main Business

Table 85. Sunsine Latest Developments

Table 86. Shandong Yanggu Huatai Chemical Basic Information, Accelerators for

Rubber Manufacturing Manufacturing Base, Sales Area and Its Competitors

Table 87. Shandong Yanggu Huatai Chemical Accelerators for Rubber Manufacturing Product Portfolios and Specifications

Table 88. Shandong Yanggu Huatai Chemical Accelerators for Rubber Manufacturing

Sales (Kiloton), Revenue (\$ Million), Price (US\$/Ton) and Gross Margin (2018-2023)

Table 89. Shandong Yanggu Huatai Chemical Main Business

Table 90. Shandong Yanggu Huatai Chemical Latest Developments

Table 91. Kemai Chemical Basic Information, Accelerators for Rubber Manufacturing Manufacturing Base, Sales Area and Its Competitors

Table 92. Kemai Chemical Accelerators for Rubber Manufacturing Product Portfolios and Specifications

Table 93. Kemai Chemical Accelerators for Rubber Manufacturing Sales (Kiloton),

Revenue (\$ Million), Price (US\$/Ton) and Gross Margin (2018-2023)

Table 94. Kemai Chemical Main Business

Table 95. Kemai Chemical Latest Developments

Table 96. Puyang Willing Chemicals Basic Information, Accelerators for Rubber

Manufacturing Manufacturing Base, Sales Area and Its Competitors

Table 97. Puyang Willing Chemicals Accelerators for Rubber Manufacturing Product Portfolios and Specifications

Table 98. Puyang Willing Chemicals Accelerators for Rubber Manufacturing Sales

(Kiloton), Revenue (\$ Million), Price (US\$/Ton) and Gross Margin (2018-2023)

Table 99. Puyang Willing Chemicals Main Business

Table 100. Puyang Willing Chemicals Latest Developments

Table 101. Sennics Basic Information, Accelerators for Rubber Manufacturing

Manufacturing Base, Sales Area and Its Competitors

Table 102. Sennics Accelerators for Rubber Manufacturing Product Portfolios and Specifications

Table 103. Sennics Accelerators for Rubber Manufacturing Sales (Kiloton), Revenue (\$ Million), Price (US\$/Ton) and Gross Margin (2018-2023)

Table 104. Sennics Main Business

Table 105. Sennics Latest Developments

Table 106. Henan Kailun Chemical Basic Information, Accelerators for Rubber

Manufacturing Manufacturing Base, Sales Area and Its Competitors

Table 107. Henan Kailun Chemical Accelerators for Rubber Manufacturing Product Portfolios and Specifications

Table 108. Henan Kailun Chemical Accelerators for Rubber Manufacturing Sales



(Kiloton), Revenue (\$ Million), Price (US\$/Ton) and Gross Margin (2018-2023)

Table 109. Henan Kailun Chemical Main Business

Table 110. Henan Kailun Chemical Latest Developments

Table 111. Stair Chemical & Technology Basic Information, Accelerators for Rubber

Manufacturing Manufacturing Base, Sales Area and Its Competitors

Table 112. Stair Chemical & Technology Accelerators for Rubber Manufacturing

Product Portfolios and Specifications

Table 113. Stair Chemical & Technology Accelerators for Rubber Manufacturing Sales

(Kiloton), Revenue (\$ Million), Price (US\$/Ton) and Gross Margin (2018-2023)

Table 114. Stair Chemical & Technology Main Business

Table 115. Stair Chemical & Technology Latest Developments

Table 116. Rongcheng Chemical Basic Information, Accelerators for Rubber

Manufacturing Manufacturing Base, Sales Area and Its Competitors

Table 117. Rongcheng Chemical Accelerators for Rubber Manufacturing Product

Portfolios and Specifications

Table 118. Rongcheng Chemical Accelerators for Rubber Manufacturing Sales

(Kiloton), Revenue (\$ Million), Price (US\$/Ton) and Gross Margin (2018-2023)

Table 119. Rongcheng Chemical Main Business

Table 120. Rongcheng Chemical Latest Developments

Table 121. Huaxia Chemical Basic Information, Accelerators for Rubber Manufacturing

Manufacturing Base, Sales Area and Its Competitors

Table 122. Huaxia Chemical Accelerators for Rubber Manufacturing Product Portfolios

and Specifications

Table 123. Huaxia Chemical Accelerators for Rubber Manufacturing Sales (Kiloton),

Revenue (\$ Million), Price (US\$/Ton) and Gross Margin (2018-2023)

Table 124. Huaxia Chemical Main Business

Table 125. Huaxia Chemical Latest Developments

Table 126. Zhedong Xiangzhu Basic Information, Accelerators for Rubber

Manufacturing Manufacturing Base, Sales Area and Its Competitors

Table 127. Zhedong Xiangzhu Accelerators for Rubber Manufacturing Product

Portfolios and Specifications

Table 128. Zhedong Xiangzhu Accelerators for Rubber Manufacturing Sales (Kiloton),

Revenue (\$ Million), Price (US\$/Ton) and Gross Margin (2018-2023)

Table 129. Zhedong Xiangzhu Main Business

Table 130. Zhedong Xiangzhu Latest Developments

Table 131. Zhengzhou Double Vigour Chemical Basic Information, Accelerators for

Rubber Manufacturing Manufacturing Base, Sales Area and Its Competitors

Table 132. Zhengzhou Double Vigour Chemical Accelerators for Rubber Manufacturing

Product Portfolios and Specifications



Table 133. Zhengzhou Double Vigour Chemical Accelerators for Rubber Manufacturing

Sales (Kiloton), Revenue (\$ Million), Price (US\$/Ton) and Gross Margin (2018-2023)

Table 134. Zhengzhou Double Vigour Chemical Main Business

Table 135. Zhengzhou Double Vigour Chemical Latest Developments

Table 136. Northeast Auxiliary Chemical Basic Information, Accelerators for Rubber

Manufacturing Manufacturing Base, Sales Area and Its Competitors

Table 137. Northeast Auxiliary Chemical Accelerators for Rubber Manufacturing

Product Portfolios and Specifications

Table 138. Northeast Auxiliary Chemical Accelerators for Rubber Manufacturing Sales

(Kiloton), Revenue (\$ Million), Price (US\$/Ton) and Gross Margin (2018-2023)

Table 139. Northeast Auxiliary Chemical Main Business

Table 140. Northeast Auxiliary Chemical Latest Developments

Table 141. Lanxess Basic Information, Accelerators for Rubber Manufacturing

Manufacturing Base, Sales Area and Its Competitors

Table 142. Lanxess Accelerators for Rubber Manufacturing Product Portfolios and

Specifications

Table 143. Lanxess Accelerators for Rubber Manufacturing Sales (Kiloton), Revenue (\$

Million), Price (US\$/Ton) and Gross Margin (2018-2023)

Table 144. Lanxess Main Business

Table 145. Lanxess Latest Developments

Table 146. Eastman Basic Information, Accelerators for Rubber Manufacturing

Manufacturing Base, Sales Area and Its Competitors

Table 147. Eastman Accelerators for Rubber Manufacturing Product Portfolios and

Specifications

Table 148. Eastman Accelerators for Rubber Manufacturing Sales (Kiloton), Revenue (\$

Million), Price (US\$/Ton) and Gross Margin (2018-2023)

Table 149. Eastman Main Business

Table 150. Eastman Latest Developments

Table 151. Agrofert Basic Information, Accelerators for Rubber Manufacturing

Manufacturing Base, Sales Area and Its Competitors

Table 152. Agrofert Accelerators for Rubber Manufacturing Product Portfolios and

Specifications

Table 153. Agrofert Accelerators for Rubber Manufacturing Sales (Kiloton), Revenue (\$

Million), Price (US\$/Ton) and Gross Margin (2018-2023)

Table 154. Agrofert Main Business

Table 155. Agrofert Latest Developments

Table 156. Kumho Petrochemical Basic Information, Accelerators for Rubber

Manufacturing Manufacturing Base, Sales Area and Its Competitors

Table 157. Kumho Petrochemical Accelerators for Rubber Manufacturing Product



Portfolios and Specifications

Table 158. Kumho Petrochemical Accelerators for Rubber Manufacturing Sales

(Kiloton), Revenue (\$ Million), Price (US\$/Ton) and Gross Margin (2018-2023)

Table 159. Kumho Petrochemical Main Business

Table 160. Kumho Petrochemical Latest Developments

Table 161. Arkema Basic Information, Accelerators for Rubber Manufacturing

Manufacturing Base, Sales Area and Its Competitors

Table 162. Arkema Accelerators for Rubber Manufacturing Product Portfolios and

Specifications

Table 163. Arkema Accelerators for Rubber Manufacturing Sales (Kiloton), Revenue (\$

Million), Price (US\$/Ton) and Gross Margin (2018-2023)

Table 164. Arkema Main Business

Table 165. Arkema Latest Developments

Table 166. Sumitomo Chemical Basic Information, Accelerators for Rubber

Manufacturing Manufacturing Base, Sales Area and Its Competitors

Table 167. Sumitomo Chemical Accelerators for Rubber Manufacturing Product

Portfolios and Specifications

Table 168. Sumitomo Chemical Accelerators for Rubber Manufacturing Sales (Kiloton),

Revenue (\$ Million), Price (US\$/Ton) and Gross Margin (2018-2023)

Table 169. Sumitomo Chemical Main Business

Table 170. Sumitomo Chemical Latest Developments



List Of Figures

LIST OF FIGURES

- Figure 1. Picture of Accelerators for Rubber Manufacturing
- Figure 2. Accelerators for Rubber Manufacturing Report Years Considered
- Figure 3. Research Objectives
- Figure 4. Research Methodology
- Figure 5. Research Process and Data Source
- Figure 6. Global Accelerators for Rubber Manufacturing Sales Growth Rate 2018-2029 (Kiloton)
- Figure 7. Global Accelerators for Rubber Manufacturing Revenue Growth Rate 2018-2029 (\$ Millions)
- Figure 8. Accelerators for Rubber Manufacturing Sales by Region (2018, 2022 & 2029) & (\$ Millions)
- Figure 9. Product Picture of MBT
- Figure 10. Product Picture of MBTS
- Figure 11. Product Picture of CBS
- Figure 12. Product Picture of TBBS
- Figure 13. Product Picture of Others
- Figure 14. Global Accelerators for Rubber Manufacturing Sales Market Share by Type in 2022
- Figure 15. Global Accelerators for Rubber Manufacturing Revenue Market Share by Type (2018-2023)
- Figure 16. Accelerators for Rubber Manufacturing Consumed in Automotive
- Figure 17. Global Accelerators for Rubber Manufacturing Market: Automotive (2018-2023) & (Kiloton)
- Figure 18. Accelerators for Rubber Manufacturing Consumed in Medical
- Figure 19. Global Accelerators for Rubber Manufacturing Market: Medical (2018-2023) & (Kiloton)
- Figure 20. Accelerators for Rubber Manufacturing Consumed in Industrial
- Figure 21. Global Accelerators for Rubber Manufacturing Market: Industrial (2018-2023) & (Kiloton)
- Figure 22. Accelerators for Rubber Manufacturing Consumed in Consumer Goods
- Figure 23. Global Accelerators for Rubber Manufacturing Market: Consumer Goods (2018-2023) & (Kiloton)
- Figure 24. Accelerators for Rubber Manufacturing Consumed in Others
- Figure 25. Global Accelerators for Rubber Manufacturing Market: Others (2018-2023) & (Kiloton)



- Figure 26. Global Accelerators for Rubber Manufacturing Sales Market Share by Application (2022)
- Figure 27. Global Accelerators for Rubber Manufacturing Revenue Market Share by Application in 2022
- Figure 28. Accelerators for Rubber Manufacturing Sales Market by Company in 2022 (Kiloton)
- Figure 29. Global Accelerators for Rubber Manufacturing Sales Market Share by Company in 2022
- Figure 30. Accelerators for Rubber Manufacturing Revenue Market by Company in 2022 (\$ Million)
- Figure 31. Global Accelerators for Rubber Manufacturing Revenue Market Share by Company in 2022
- Figure 32. Global Accelerators for Rubber Manufacturing Sales Market Share by Geographic Region (2018-2023)
- Figure 33. Global Accelerators for Rubber Manufacturing Revenue Market Share by Geographic Region in 2022
- Figure 34. Americas Accelerators for Rubber Manufacturing Sales 2018-2023 (Kiloton)
- Figure 35. Americas Accelerators for Rubber Manufacturing Revenue 2018-2023 (\$ Millions)
- Figure 36. APAC Accelerators for Rubber Manufacturing Sales 2018-2023 (Kiloton)
- Figure 37. APAC Accelerators for Rubber Manufacturing Revenue 2018-2023 (\$ Millions)
- Figure 38. Europe Accelerators for Rubber Manufacturing Sales 2018-2023 (Kiloton)
- Figure 39. Europe Accelerators for Rubber Manufacturing Revenue 2018-2023 (\$ Millions)
- Figure 40. Middle East & Africa Accelerators for Rubber Manufacturing Sales 2018-2023 (Kiloton)
- Figure 41. Middle East & Africa Accelerators for Rubber Manufacturing Revenue 2018-2023 (\$ Millions)
- Figure 42. Americas Accelerators for Rubber Manufacturing Sales Market Share by Country in 2022
- Figure 43. Americas Accelerators for Rubber Manufacturing Revenue Market Share by Country in 2022
- Figure 44. Americas Accelerators for Rubber Manufacturing Sales Market Share by Type (2018-2023)
- Figure 45. Americas Accelerators for Rubber Manufacturing Sales Market Share by Application (2018-2023)
- Figure 46. United States Accelerators for Rubber Manufacturing Revenue Growth 2018-2023 (\$ Millions)



Figure 47. Canada Accelerators for Rubber Manufacturing Revenue Growth 2018-2023 (\$ Millions)

Figure 48. Mexico Accelerators for Rubber Manufacturing Revenue Growth 2018-2023 (\$ Millions)

Figure 49. Brazil Accelerators for Rubber Manufacturing Revenue Growth 2018-2023 (\$ Millions)

Figure 50. APAC Accelerators for Rubber Manufacturing Sales Market Share by Region in 2022

Figure 51. APAC Accelerators for Rubber Manufacturing Revenue Market Share by Regions in 2022

Figure 52. APAC Accelerators for Rubber Manufacturing Sales Market Share by Type (2018-2023)

Figure 53. APAC Accelerators for Rubber Manufacturing Sales Market Share by Application (2018-2023)

Figure 54. China Accelerators for Rubber Manufacturing Revenue Growth 2018-2023 (\$ Millions)

Figure 55. Japan Accelerators for Rubber Manufacturing Revenue Growth 2018-2023 (\$ Millions)

Figure 56. South Korea Accelerators for Rubber Manufacturing Revenue Growth 2018-2023 (\$ Millions)

Figure 57. Southeast Asia Accelerators for Rubber Manufacturing Revenue Growth 2018-2023 (\$ Millions)

Figure 58. India Accelerators for Rubber Manufacturing Revenue Growth 2018-2023 (\$ Millions)

Figure 59. Australia Accelerators for Rubber Manufacturing Revenue Growth 2018-2023 (\$ Millions)

Figure 60. China Taiwan Accelerators for Rubber Manufacturing Revenue Growth 2018-2023 (\$ Millions)

Figure 61. Europe Accelerators for Rubber Manufacturing Sales Market Share by Country in 2022

Figure 62. Europe Accelerators for Rubber Manufacturing Revenue Market Share by Country in 2022

Figure 63. Europe Accelerators for Rubber Manufacturing Sales Market Share by Type (2018-2023)

Figure 64. Europe Accelerators for Rubber Manufacturing Sales Market Share by Application (2018-2023)

Figure 65. Germany Accelerators for Rubber Manufacturing Revenue Growth 2018-2023 (\$ Millions)

Figure 66. France Accelerators for Rubber Manufacturing Revenue Growth 2018-2023



(\$ Millions)

Figure 67. UK Accelerators for Rubber Manufacturing Revenue Growth 2018-2023 (\$ Millions)

Figure 68. Italy Accelerators for Rubber Manufacturing Revenue Growth 2018-2023 (\$ Millions)

Figure 69. Russia Accelerators for Rubber Manufacturing Revenue Growth 2018-2023 (\$ Millions)

Figure 70. Middle East & Africa Accelerators for Rubber Manufacturing Sales Market Share by Country in 2022

Figure 71. Middle East & Africa Accelerators for Rubber Manufacturing Revenue Market Share by Country in 2022

Figure 72. Middle East & Africa Accelerators for Rubber Manufacturing Sales Market Share by Type (2018-2023)

Figure 73. Middle East & Africa Accelerators for Rubber Manufacturing Sales Market Share by Application (2018-2023)

Figure 74. Egypt Accelerators for Rubber Manufacturing Revenue Growth 2018-2023 (\$ Millions)

Figure 75. South Africa Accelerators for Rubber Manufacturing Revenue Growth 2018-2023 (\$ Millions)

Figure 76. Israel Accelerators for Rubber Manufacturing Revenue Growth 2018-2023 (\$ Millions)

Figure 77. Turkey Accelerators for Rubber Manufacturing Revenue Growth 2018-2023 (\$ Millions)

Figure 78. GCC Country Accelerators for Rubber Manufacturing Revenue Growth 2018-2023 (\$ Millions)

Figure 79. Manufacturing Cost Structure Analysis of Accelerators for Rubber Manufacturing in 2022

Figure 80. Manufacturing Process Analysis of Accelerators for Rubber Manufacturing

Figure 81. Industry Chain Structure of Accelerators for Rubber Manufacturing

Figure 82. Channels of Distribution

Figure 83. Global Accelerators for Rubber Manufacturing Sales Market Forecast by Region (2024-2029)

Figure 84. Global Accelerators for Rubber Manufacturing Revenue Market Share Forecast by Region (2024-2029)

Figure 85. Global Accelerators for Rubber Manufacturing Sales Market Share Forecast by Type (2024-2029)

Figure 86. Global Accelerators for Rubber Manufacturing Revenue Market Share Forecast by Type (2024-2029)

Figure 87. Global Accelerators for Rubber Manufacturing Sales Market Share Forecast



by Application (2024-2029)

Figure 88. Global Accelerators for Rubber Manufacturing Revenue Market Share Forecast by Application (2024-2029)



I would like to order

Product name: Global Accelerators for Rubber Manufacturing Market Growth 2023-2029

Product link: https://marketpublishers.com/r/G337CC584007EN.html

Price: US\$ 3,660.00 (Single User License / Electronic Delivery)

If you want to order Corporate License or Hard Copy, please, contact our Customer

Service:

info@marketpublishers.com

Payment

To pay by Credit Card (Visa, MasterCard, American Express, PayPal), please, click button on product page https://marketpublishers.com/r/G337CC584007EN.html

To pay by Wire Transfer, please, fill in your contact details in the form below:

First name:	
Last name:	
Email:	
Company:	
Address:	
City:	
Zip code:	
Country:	
Tel:	
Fax:	
Your message:	
	**All fields are required
	Custumer signature

Please, note that by ordering from marketpublishers.com you are agreeing to our Terms & Conditions at https://marketpublishers.com/docs/terms.html

To place an order via fax simply print this form, fill in the information below and fax the completed form to +44 20 7900 3970