

Global AC Leakage Clamp Meter Market Growth 2023-2029

https://marketpublishers.com/r/GE0734FBDD9BEN.html

Date: November 2023

Pages: 157

Price: US\$ 3,660.00 (Single User License)

ID: GE0734FBDD9BEN

Abstracts

The report requires updating with new data and is sent in 48 hours after order is placed.

According to our LPI (LP Information) latest study, the global AC Leakage Clamp Meter market size was valued at US\$ million in 2022. With growing demand in downstream market, the AC Leakage Clamp Meter is forecast to a readjusted size of US\$ million by 2029 with a CAGR of % during review period.

The research report highlights the growth potential of the global AC Leakage Clamp Meter market. AC Leakage Clamp Meter are expected to show stable growth in the future market. However, product differentiation, reducing costs, and supply chain optimization remain crucial for the widespread adoption of AC Leakage Clamp Meter. Market players need to invest in research and development, forge strategic partnerships, and align their offerings with evolving consumer preferences to capitalize on the immense opportunities presented by the AC Leakage Clamp Meter market.

Key Features:

The report on AC Leakage Clamp Meter market reflects various aspects and provide valuable insights into the industry.

Market Size and Growth: The research report provide an overview of the current size and growth of the AC Leakage Clamp Meter market. It may include historical data, market segmentation by Type (e.g., AC Leakage Digital Clamp Meter, Non-digital AC Leakage Clamp Meter), and regional breakdowns.

Market Drivers and Challenges: The report can identify and analyse the factors driving



the growth of the AC Leakage Clamp Meter market, such as government regulations, environmental concerns, technological advancements, and changing consumer preferences. It can also highlight the challenges faced by the industry, including infrastructure limitations, range anxiety, and high upfront costs.

Competitive Landscape: The research report provides analysis of the competitive landscape within the AC Leakage Clamp Meter market. It includes profiles of key players, their market share, strategies, and product offerings. The report can also highlight emerging players and their potential impact on the market.

Technological Developments: The research report can delve into the latest technological developments in the AC Leakage Clamp Meter industry. This include advancements in AC Leakage Clamp Meter technology, AC Leakage Clamp Meter new entrants, AC Leakage Clamp Meter new investment, and other innovations that are shaping the future of AC Leakage Clamp Meter.

Downstream Procumbent Preference: The report can shed light on customer procumbent behaviour and adoption trends in the AC Leakage Clamp Meter market. It includes factors influencing customer 'purchasing decisions, preferences for AC Leakage Clamp Meter product.

Government Policies and Incentives: The research report analyse the impact of government policies and incentives on the AC Leakage Clamp Meter market. This may include an assessment of regulatory frameworks, subsidies, tax incentives, and other measures aimed at promoting AC Leakage Clamp Meter market. The report also evaluates the effectiveness of these policies in driving market growth.

Environmental Impact and Sustainability: The research report assess the environmental impact and sustainability aspects of the AC Leakage Clamp Meter market.

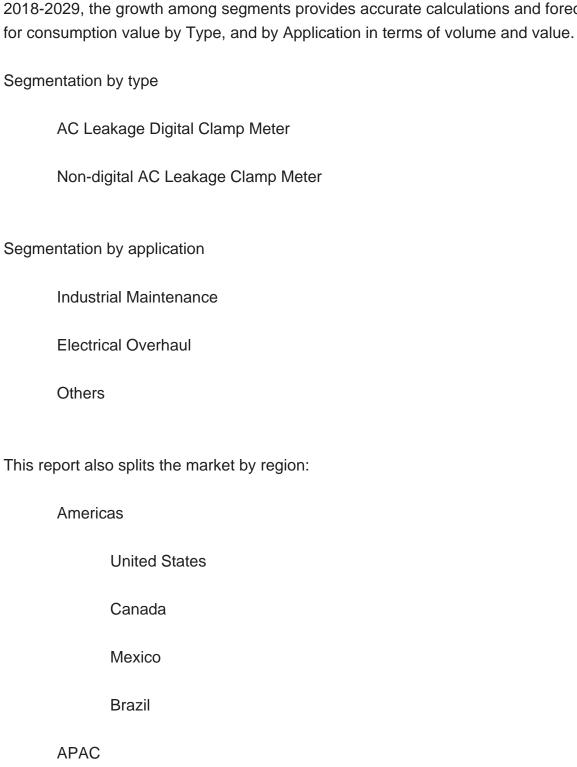
Market Forecasts and Future Outlook: Based on the analysis conducted, the research report provide market forecasts and outlook for the AC Leakage Clamp Meter industry. This includes projections of market size, growth rates, regional trends, and predictions on technological advancements and policy developments.

Recommendations and Opportunities: The report conclude with recommendations for industry stakeholders, policymakers, and investors. It highlights potential opportunities for market players to capitalize on emerging trends, overcome challenges, and contribute to the growth and development of the AC Leakage Clamp Meter market.



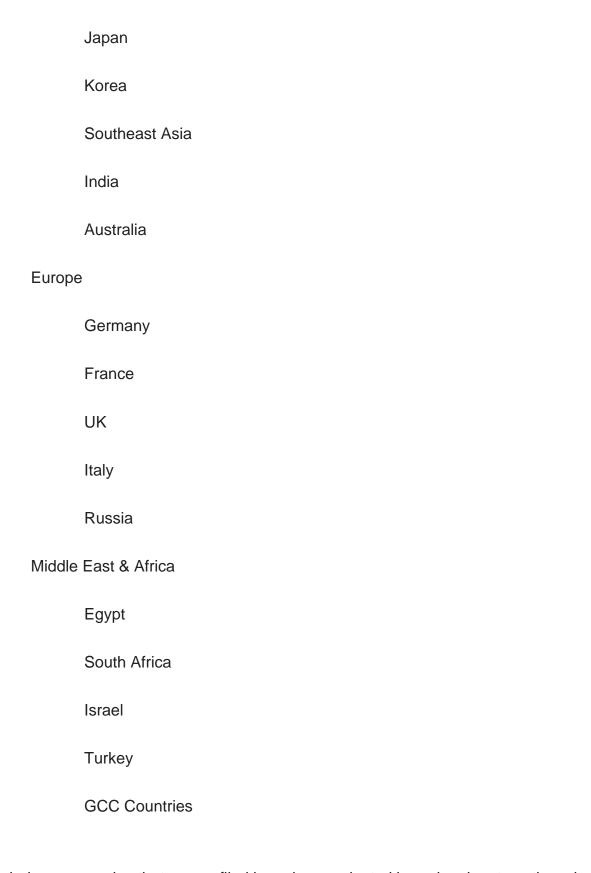
Market Segmentation:

AC Leakage Clamp Meter market is split by Type and by Application. For the period 2018-2029, the growth among segments provides accurate calculations and forecasts



China





The below companies that are profiled have been selected based on inputs gathered from primary experts and analyzing the company's coverage, product portfolio, its market penetration.



HIOKI EE CORPORATION

KYORITSU ELECTRICAL INSTRUMENTS WORKS, LTD
Fluke Corporation
HT Instruments
AEMC Instruments
Megger
Benning
PROVA
Amprobe
Metrel
Greenlee
REED Instruments
Kusam-meco
Extech
Yokogawa Electric Corporation
Hoyt Electrical Instrument Works Inc.
TECPEL CO.,LTD.
Metravi Instruments Pvt. Ltd.
Mastech Goup

Sanwa Electric Instrument Co., Ltd.



UNI-TREND TECHNOLOGY CO., LTD.

Stanlay

Kimo Electronic Pvt. Ltd.

Key Questions Addressed in this Report

What is the 10-year outlook for the global AC Leakage Clamp Meter market?

What factors are driving AC Leakage Clamp Meter market growth, globally and by region?

Which technologies are poised for the fastest growth by market and region?

How do AC Leakage Clamp Meter market opportunities vary by end market size?

How does AC Leakage Clamp Meter break out type, application?



Contents

The report requires updating with new data and is sent in 48 hours after order is placed.

According to our LPI (LP Information) latest study, the global AC Leakage Clamp Meter market size was valued at US\$ million in 2022. With growing demand in downstream market, the AC Leakage Clamp Meter is forecast to a readjusted size of US\$ million by 2029 with a CAGR of % during review period.

The research report highlights the growth potential of the global AC Leakage Clamp Meter market. AC Leakage Clamp Meter are expected to show stable growth in the future market. However, product differentiation, reducing costs, and supply chain optimization remain crucial for the widespread adoption of AC Leakage Clamp Meter. Market players need to invest in research and development, forge strategic partnerships, and align their offerings with evolving consumer preferences to capitalize on the immense opportunities presented by the AC Leakage Clamp Meter market.

Key Features:

The report on AC Leakage Clamp Meter market reflects various aspects and provide valuable insights into the industry.

Market Size and Growth: The research report provide an overview of the current size and growth of the AC Leakage Clamp Meter market. It may include historical data, market segmentation by Type (e.g., AC Leakage Digital Clamp Meter, Non-digital AC Leakage Clamp Meter), and regional breakdowns.

Market Drivers and Challenges: The report can identify and analyse the factors driving the growth of the AC Leakage Clamp Meter market, such as government regulations, environmental concerns, technological advancements, and changing consumer preferences. It can also highlight the challenges faced by the industry, including infrastructure limitations, range anxiety, and high upfront costs.

Competitive Landscape: The research report provides analysis of the competitive landscape within the AC Leakage Clamp Meter market. It includes profiles of key players, their market share, strategies, and product offerings. The report can also highlight emerging players and their potential impact on the market.



Technological Developments: The research report can delve into the latest technological developments in the AC Leakage Clamp Meter industry. This include advancements in AC Leakage Clamp Meter technology, AC Leakage Clamp Meter new entrants, AC Leakage Clamp Meter new investment, and other innovations that are shaping the future of AC Leakage Clamp Meter.

Downstream Procumbent Preference: The report can shed light on customer procumbent behaviour and adoption trends in the AC Leakage Clamp Meter market. It includes factors influencing customer 'purchasing decisions, preferences for AC Leakage Clamp Meter product.

Government Policies and Incentives: The research report analyse the impact of government policies and incentives on the AC Leakage Clamp Meter market. This may include an assessment of regulatory frameworks, subsidies, tax incentives, and other measures aimed at promoting AC Leakage Clamp Meter market. The report also evaluates the effectiveness of these policies in driving market growth.

Environmental Impact and Sustainability: The research report assess the environmental impact and sustainability aspects of the AC Leakage Clamp Meter market.

Market Forecasts and Future Outlook: Based on the analysis conducted, the research report provide market forecasts and outlook for the AC Leakage Clamp Meter industry. This includes projections of market size, growth rates, regional trends, and predictions on technological advancements and policy developments.

Recommendations and Opportunities: The report conclude with recommendations for industry stakeholders, policymakers, and investors. It highlights potential opportunities for market players to capitalize on emerging trends, overcome challenges, and contribute to the growth and development of the AC Leakage Clamp Meter market.

Market Segmentation:

AC Leakage Clamp Meter market is split by Type and by Application. For the period 2018-2029, the growth among segments provides accurate calculations and forecasts for consumption value by Type, and by Application in terms of volume and value.

Segmentation by type

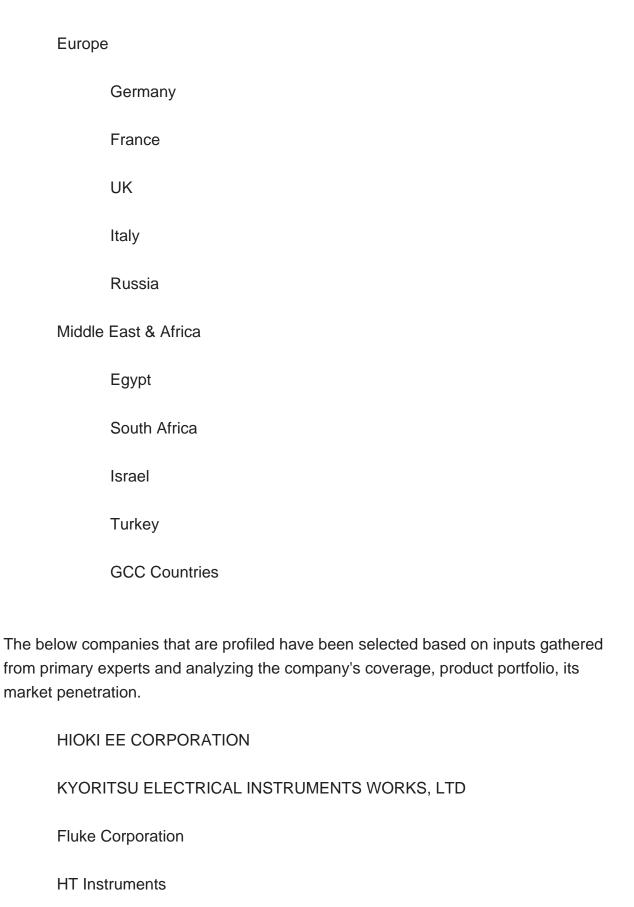
AC Leakage Digital Clamp Meter



Non-digital AC Leakage Clamp Meter

Segmentation	by application
Industr	ial Maintenance
Electric	cal Overhaul
Others	
This report als	o splits the market by region:
Americ	as
	United States
	Canada
	Mexico
	Brazil
APAC	
	China
	Japan
	Korea
	Southeast Asia
	India
	Australia





AEMC Instruments



Megger
Benning
PROVA
Amprobe
Metrel
Greenlee
REED Instruments
Kusam-meco
Extech
Yokogawa Electric Corporation
Hoyt Electrical Instrument Works Inc.
TECPEL CO.,LTD.
Metravi Instruments Pvt. Ltd.
Mastech Goup
Sanwa Electric Instrument Co., Ltd.
UNI-TREND TECHNOLOGY CO., LTD.
Stanlay
Kimo Electronic Pvt. Ltd.

Key Questions Addressed in this Report



What is the 10-year outlook for the global AC Leakage Clamp Meter market?

What factors are driving AC Leakage Clamp Meter market growth, globally and by region?

Which technologies are poised for the fastest growth by market and region?

How do AC Leakage Clamp Meter market opportunities vary by end market size?

How does AC Leakage Clamp Meter break out type, application?



List Of Tables

LIST OF TABLES

- Table 1. AC Leakage Clamp Meter Annual Sales CAGR by Geographic Region (2018, 2022 & 2029) & (\$ millions)
- Table 2. AC Leakage Clamp Meter Annual Sales CAGR by Country/Region (2018, 2022 & 2029) & (\$ millions)
- Table 3. Major Players of AC Leakage Digital Clamp Meter
- Table 4. Major Players of Non-digital AC Leakage Clamp Meter
- Table 5. Global AC Leakage Clamp Meter Sales by Type (2018-2023) & (K Units)
- Table 6. Global AC Leakage Clamp Meter Sales Market Share by Type (2018-2023)
- Table 7. Global AC Leakage Clamp Meter Revenue by Type (2018-2023) & (\$ million)
- Table 8. Global AC Leakage Clamp Meter Revenue Market Share by Type (2018-2023)
- Table 9. Global AC Leakage Clamp Meter Sale Price by Type (2018-2023) & (US\$/Unit)
- Table 10. Global AC Leakage Clamp Meter Sales by Application (2018-2023) & (K Units)
- Table 11. Global AC Leakage Clamp Meter Sales Market Share by Application (2018-2023)
- Table 12. Global AC Leakage Clamp Meter Revenue by Application (2018-2023)
- Table 13. Global AC Leakage Clamp Meter Revenue Market Share by Application (2018-2023)
- Table 14. Global AC Leakage Clamp Meter Sale Price by Application (2018-2023) & (US\$/Unit)
- Table 15. Global AC Leakage Clamp Meter Sales by Company (2018-2023) & (K Units)
- Table 16. Global AC Leakage Clamp Meter Sales Market Share by Company (2018-2023)
- Table 17. Global AC Leakage Clamp Meter Revenue by Company (2018-2023) (\$ Millions)
- Table 18. Global AC Leakage Clamp Meter Revenue Market Share by Company (2018-2023)
- Table 19. Global AC Leakage Clamp Meter Sale Price by Company (2018-2023) & (US\$/Unit)
- Table 20. Key Manufacturers AC Leakage Clamp Meter Producing Area Distribution and Sales Area
- Table 21. Players AC Leakage Clamp Meter Products Offered
- Table 22. AC Leakage Clamp Meter Concentration Ratio (CR3, CR5 and CR10) & (2018-2023)
- Table 23. New Products and Potential Entrants



- Table 24. Mergers & Acquisitions, Expansion
- Table 25. Global AC Leakage Clamp Meter Sales by Geographic Region (2018-2023) & (K Units)
- Table 26. Global AC Leakage Clamp Meter Sales Market Share Geographic Region (2018-2023)
- Table 27. Global AC Leakage Clamp Meter Revenue by Geographic Region (2018-2023) & (\$ millions)
- Table 28. Global AC Leakage Clamp Meter Revenue Market Share by Geographic Region (2018-2023)
- Table 29. Global AC Leakage Clamp Meter Sales by Country/Region (2018-2023) & (K Units)
- Table 30. Global AC Leakage Clamp Meter Sales Market Share by Country/Region (2018-2023)
- Table 31. Global AC Leakage Clamp Meter Revenue by Country/Region (2018-2023) & (\$ millions)
- Table 32. Global AC Leakage Clamp Meter Revenue Market Share by Country/Region (2018-2023)
- Table 33. Americas AC Leakage Clamp Meter Sales by Country (2018-2023) & (K Units)
- Table 34. Americas AC Leakage Clamp Meter Sales Market Share by Country (2018-2023)
- Table 35. Americas AC Leakage Clamp Meter Revenue by Country (2018-2023) & (\$ Millions)
- Table 36. Americas AC Leakage Clamp Meter Revenue Market Share by Country (2018-2023)
- Table 37. Americas AC Leakage Clamp Meter Sales by Type (2018-2023) & (K Units)
- Table 38. Americas AC Leakage Clamp Meter Sales by Application (2018-2023) & (K Units)
- Table 39. APAC AC Leakage Clamp Meter Sales by Region (2018-2023) & (K Units)
- Table 40. APAC AC Leakage Clamp Meter Sales Market Share by Region (2018-2023)
- Table 41. APAC AC Leakage Clamp Meter Revenue by Region (2018-2023) & (\$ Millions)
- Table 42. APAC AC Leakage Clamp Meter Revenue Market Share by Region (2018-2023)
- Table 43. APAC AC Leakage Clamp Meter Sales by Type (2018-2023) & (K Units)
- Table 44. APAC AC Leakage Clamp Meter Sales by Application (2018-2023) & (K Units)
- Table 45. Europe AC Leakage Clamp Meter Sales by Country (2018-2023) & (K Units)
- Table 46. Europe AC Leakage Clamp Meter Sales Market Share by Country



(2018-2023)

Table 47. Europe AC Leakage Clamp Meter Revenue by Country (2018-2023) & (\$ Millions)

Table 48. Europe AC Leakage Clamp Meter Revenue Market Share by Country (2018-2023)

Table 49. Europe AC Leakage Clamp Meter Sales by Type (2018-2023) & (K Units)

Table 50. Europe AC Leakage Clamp Meter Sales by Application (2018-2023) & (K Units)

Table 51. Middle East & Africa AC Leakage Clamp Meter Sales by Country (2018-2023) & (K Units)

Table 52. Middle East & Africa AC Leakage Clamp Meter Sales Market Share by Country (2018-2023)

Table 53. Middle East & Africa AC Leakage Clamp Meter Revenue by Country (2018-2023) & (\$ Millions)

Table 54. Middle East & Africa AC Leakage Clamp Meter Revenue Market Share by Country (2018-2023)

Table 55. Middle East & Africa AC Leakage Clamp Meter Sales by Type (2018-2023) & (K Units)

Table 56. Middle East & Africa AC Leakage Clamp Meter Sales by Application (2018-2023) & (K Units)

Table 57. Key Market Drivers & Growth Opportunities of AC Leakage Clamp Meter

Table 58. Key Market Challenges & Risks of AC Leakage Clamp Meter

Table 59. Key Industry Trends of AC Leakage Clamp Meter

Table 60. AC Leakage Clamp Meter Raw Material

Table 61. Key Suppliers of Raw Materials

Table 62. AC Leakage Clamp Meter Distributors List

Table 63. AC Leakage Clamp Meter Customer List

Table 64. Global AC Leakage Clamp Meter Sales Forecast by Region (2024-2029) & (K Units)

Table 65. Global AC Leakage Clamp Meter Revenue Forecast by Region (2024-2029) & (\$ millions)

Table 66. Americas AC Leakage Clamp Meter Sales Forecast by Country (2024-2029) & (K Units)

Table 67. Americas AC Leakage Clamp Meter Revenue Forecast by Country (2024-2029) & (\$ millions)

Table 68. APAC AC Leakage Clamp Meter Sales Forecast by Region (2024-2029) & (K Units)

Table 69. APAC AC Leakage Clamp Meter Revenue Forecast by Region (2024-2029) & (\$ millions)



Table 70. Europe AC Leakage Clamp Meter Sales Forecast by Country (2024-2029) & (K Units)

Table 71. Europe AC Leakage Clamp Meter Revenue Forecast by Country (2024-2029) & (\$ millions)

Table 72. Middle East & Africa AC Leakage Clamp Meter Sales Forecast by Country (2024-2029) & (K Units)

Table 73. Middle East & Africa AC Leakage Clamp Meter Revenue Forecast by Country (2024-2029) & (\$ millions)

Table 74. Global AC Leakage Clamp Meter Sales Forecast by Type (2024-2029) & (K Units)

Table 75. Global AC Leakage Clamp Meter Revenue Forecast by Type (2024-2029) & (\$ Millions)

Table 76. Global AC Leakage Clamp Meter Sales Forecast by Application (2024-2029) & (K Units)

Table 77. Global AC Leakage Clamp Meter Revenue Forecast by Application (2024-2029) & (\$ Millions)

Table 78. HIOKI EE CORPORATION Basic Information, AC Leakage Clamp Meter Manufacturing Base, Sales Area and Its Competitors

Table 79. HIOKI EE CORPORATION AC Leakage Clamp Meter Product Portfolios and Specifications

Table 80. HIOKI EE CORPORATION AC Leakage Clamp Meter Sales (K Units),

Revenue (\$ Million), Price (US\$/Unit) and Gross Margin (2018-2023)

Table 81. HIOKI EE CORPORATION Main Business

Table 82. HIOKI EE CORPORATION Latest Developments

Table 83. KYORITSU ELECTRICAL INSTRUMENTS WORKS, LTD Basic Information,

AC Leakage Clamp Meter Manufacturing Base, Sales Area and Its Competitors

Table 84. KYORITSU ELECTRICAL INSTRUMENTS WORKS, LTD AC Leakage Clamp Meter Product Portfolios and Specifications

Table 85. KYORITSU ELECTRICAL INSTRUMENTS WORKS, LTD AC Leakage Clamp Meter Sales (K Units), Revenue (\$ Million), Price (US\$/Unit) and Gross Margin (2018-2023)

Table 86. KYORITSU ELECTRICAL INSTRUMENTS WORKS, LTD Main Business Table 87. KYORITSU ELECTRICAL INSTRUMENTS WORKS, LTD Latest Developments

Table 88. Fluke Corporation Basic Information, AC Leakage Clamp Meter Manufacturing Base, Sales Area and Its Competitors

Table 89. Fluke Corporation AC Leakage Clamp Meter Product Portfolios and Specifications

Table 90. Fluke Corporation AC Leakage Clamp Meter Sales (K Units), Revenue (\$



Million), Price (US\$/Unit) and Gross Margin (2018-2023)

Table 91. Fluke Corporation Main Business

Table 92. Fluke Corporation Latest Developments

Table 93. HT Instruments Basic Information, AC Leakage Clamp Meter Manufacturing

Base, Sales Area and Its Competitors

Table 94. HT Instruments AC Leakage Clamp Meter Product Portfolios and Specifications

Table 95. HT Instruments AC Leakage Clamp Meter Sales (K Units), Revenue (\$

Million), Price (US\$/Unit) and Gross Margin (2018-2023)

Table 96. HT Instruments Main Business

Table 97. HT Instruments Latest Developments

Table 98. AEMC Instruments Basic Information, AC Leakage Clamp Meter

Manufacturing Base, Sales Area and Its Competitors

Table 99. AEMC Instruments AC Leakage Clamp Meter Product Portfolios and Specifications

Table 100. AEMC Instruments AC Leakage Clamp Meter Sales (K Units), Revenue (\$

Million), Price (US\$/Unit) and Gross Margin (2018-2023)

Table 101. AEMC Instruments Main Business

Table 102. AEMC Instruments Latest Developments

Table 103. Megger Basic Information, AC Leakage Clamp Meter Manufacturing Base,

Sales Area and Its Competitors

Table 104. Megger AC Leakage Clamp Meter Product Portfolios and Specifications

Table 105. Megger AC Leakage Clamp Meter Sales (K Units), Revenue (\$ Million),

Price (US\$/Unit) and Gross Margin (2018-2023)

Table 106. Megger Main Business

Table 107. Megger Latest Developments

Table 108. Benning Basic Information, AC Leakage Clamp Meter Manufacturing Base,

Sales Area and Its Competitors

Table 109. Benning AC Leakage Clamp Meter Product Portfolios and Specifications

Table 110. Benning AC Leakage Clamp Meter Sales (K Units), Revenue (\$ Million),

Price (US\$/Unit) and Gross Margin (2018-2023)

Table 111. Benning Main Business

Table 112. Benning Latest Developments

Table 113. PROVA Basic Information, AC Leakage Clamp Meter Manufacturing Base,

Sales Area and Its Competitors

Table 114. PROVA AC Leakage Clamp Meter Product Portfolios and Specifications

Table 115. PROVA AC Leakage Clamp Meter Sales (K Units), Revenue (\$ Million),

Price (US\$/Unit) and Gross Margin (2018-2023)

Table 116. PROVA Main Business



Table 117. PROVA Latest Developments

Table 118. Amprobe Basic Information, AC Leakage Clamp Meter Manufacturing Base,

Sales Area and Its Competitors

Table 119. Amprobe AC Leakage Clamp Meter Product Portfolios and Specifications

Table 120. Amprobe AC Leakage Clamp Meter Sales (K Units), Revenue (\$ Million),

Price (US\$/Unit) and Gross Margin (2018-2023)

Table 121. Amprobe Main Business

Table 122. Amprobe Latest Developments

Table 123. Metrel Basic Information, AC Leakage Clamp Meter Manufacturing Base,

Sales Area and Its Competitors

Table 124. Metrel AC Leakage Clamp Meter Product Portfolios and Specifications

Table 125. Metrel AC Leakage Clamp Meter Sales (K Units), Revenue (\$ Million), Price

(US\$/Unit) and Gross Margin (2018-2023)

Table 126. Metrel Main Business

Table 127. Metrel Latest Developments

Table 128. Greenlee Basic Information, AC Leakage Clamp Meter Manufacturing Base,

Sales Area and Its Competitors

Table 129. Greenlee AC Leakage Clamp Meter Product Portfolios and Specifications

Table 130. Greenlee AC Leakage Clamp Meter Sales (K Units), Revenue (\$ Million),

Price (US\$/Unit) and Gross Margin (2018-2023)

Table 131. Greenlee Main Business

Table 132. Greenlee Latest Developments

Table 133. REED Instruments Basic Information, AC Leakage Clamp Meter

Manufacturing Base, Sales Area and Its Competitors

Table 134. REED Instruments AC Leakage Clamp Meter Product Portfolios and

Specifications

Table 135. REED Instruments AC Leakage Clamp Meter Sales (K Units), Revenue (\$

Million), Price (US\$/Unit) and Gross Margin (2018-2023)

Table 136. REED Instruments Main Business

Table 137. REED Instruments Latest Developments

Table 138. Kusam-meco Basic Information, AC Leakage Clamp Meter Manufacturing

Base, Sales Area and Its Competitors

Table 139. Kusam-meco AC Leakage Clamp Meter Product Portfolios and

Specifications

Table 140. Kusam-meco AC Leakage Clamp Meter Sales (K Units), Revenue (\$

Million), Price (US\$/Unit) and Gross Margin (2018-2023)

Table 141. Kusam-meco Main Business

Table 142. Kusam-meco Latest Developments

Table 143. Extech Basic Information, AC Leakage Clamp Meter Manufacturing Base,



Sales Area and Its Competitors

Table 144. Extech AC Leakage Clamp Meter Product Portfolios and Specifications

Table 145. Extech AC Leakage Clamp Meter Sales (K Units), Revenue (\$ Million), Price (US\$/Unit) and Gross Margin (2018-2023)

Table 146. Extech Main Business

Table 147. Extech Latest Developments

Table 148. Yokogawa Electric Corporation Basic Information, AC Leakage Clamp Meter Manufacturing Base, Sales Area and Its Competitors

Table 149. Yokogawa Electric Corporation AC Leakage Clamp Meter Product Portfolios and Specifications

Table 150. Yokogawa Electric Corporation AC Leakage Clamp Meter Sales (K Units),

Revenue (\$ Million), Price (US\$/Unit) and Gross Margin (2018-2023)

Table 151. Yokogawa Electric Corporation Main Business

Table 152. Yokogawa Electric Corporation Latest Developments

Table 153. Hoyt Electrical Instrument Works Inc. Basic Information, AC Leakage Clamp Meter Manufacturing Base, Sales Area and Its Competitors

Table 154. Hoyt Electrical Instrument Works Inc. AC Leakage Clamp Meter Product Portfolios and Specifications

Table 155. Hoyt Electrical Instrument Works Inc. AC Leakage Clamp Meter Sales (K

Units), Revenue (\$ Million), Price (US\$/Unit) and Gross Margin (2018-2023)

Table 156. Hoyt Electrical Instrument Works Inc. Main Business

Table 157. Hoyt Electrical Instrument Works Inc. Latest Developments

Table 158. TECPEL CO., LTD. Basic Information, AC Leakage Clamp Meter

Manufacturing Base, Sales Area and Its Competitors

Table 159. TECPEL CO.,LTD. AC Leakage Clamp Meter Product Portfolios and Specifications

Table 160. TECPEL CO.,LTD. AC Leakage Clamp Meter Sales (K Units), Revenue (\$ Million), Price (US\$/Unit) and Gross Margin (2018-2023)

Table 161. TECPEL CO.,LTD. Main Business

Table 162. TECPEL CO.,LTD. Latest Developments

Table 163. Metravi Instruments Pvt. Ltd. Basic Information, AC Leakage Clamp Meter Manufacturing Base, Sales Area and Its Competitors

Table 164. Metravi Instruments Pvt. Ltd. AC Leakage Clamp Meter Product Portfolios and Specifications

Table 165. Metravi Instruments Pvt. Ltd. AC Leakage Clamp Meter Sales (K Units),

Revenue (\$ Million), Price (US\$/Unit) and Gross Margin (2018-2023)

Table 166. Metravi Instruments Pvt. Ltd. Main Business

Table 167. Metravi Instruments Pvt. Ltd. Latest Developments

Table 168. Mastech Goup Basic Information, AC Leakage Clamp Meter Manufacturing



Base, Sales Area and Its Competitors

Table 169. Mastech Goup AC Leakage Clamp Meter Product Portfolios and Specifications

Table 170. Mastech Goup AC Leakage Clamp Meter Sales (K Units), Revenue (\$ Million), Price (US\$/Unit) and Gross Margin (2018-2023)

Table 171. Mastech Goup Main Business

Table 172. Mastech Goup Latest Developments

Table 173. Sanwa Electric Instrument Co., Ltd. Basic Information, AC Leakage Clamp Meter Manufacturing Base, Sales Area and Its Competitors

Table 174. Sanwa Electric Instrument Co., Ltd. AC Leakage Clamp Meter Product Portfolios and Specifications

Table 175. Sanwa Electric Instrument Co., Ltd. AC Leakage Clamp Meter Sales (K Units), Revenue (\$ Million), Price (US\$/Unit) and Gross Margin (2018-2023)

Table 176. Sanwa Electric Instrument Co., Ltd. Main Business

Table 177. Sanwa Electric Instrument Co., Ltd. Latest Developments

Table 178. UNI-TREND TECHNOLOGY CO., LTD. Basic Information, AC Leakage

Clamp Meter Manufacturing Base, Sales Area and Its Competitors

Table 179. UNI-TREND TECHNOLOGY CO., LTD. AC Leakage Clamp Meter Product Portfolios and Specifications

Table 180. UNI-TREND TECHNOLOGY CO., LTD. AC Leakage Clamp Meter Sales (K Units), Revenue (\$ Million), Price (US\$/Unit) and Gross Margin (2018-2023)

Table 181. UNI-TREND TECHNOLOGY CO., LTD. Main Business

Table 182. UNI-TREND TECHNOLOGY CO., LTD. Latest Developments

Table 183. Stanlay Basic Information, AC Leakage Clamp Meter Manufacturing Base, Sales Area and Its Competitors

Table 184. Stanlay AC Leakage Clamp Meter Product Portfolios and Specifications

Table 185. Stanlay AC Leakage Clamp Meter Sales (K Units), Revenue (\$ Million),

Price (US\$/Unit) and Gross Margin (2018-2023)

Table 186. Stanlay Main Business

Table 187. Stanlay Latest Developments

Table 188. Kimo Electronic Pvt. Ltd. Basic Information, AC Leakage Clamp Meter Manufacturing Base, Sales Area and Its Competitors

Table 189. Kimo Electronic Pvt. Ltd. AC Leakage Clamp Meter Product Portfolios and Specifications

Table 190. Kimo Electronic Pvt. Ltd. AC Leakage Clamp Meter Sales (K Units),

Revenue (\$ Million), Price (US\$/Unit) and Gross Margin (2018-2023)

Table 191. Kimo Electronic Pvt. Ltd. Main Business

Table 192. Kimo Electronic Pvt. Ltd. Latest Developments



List Of Figures

LIST OF FIGURES

- Figure 1. Picture of AC Leakage Clamp Meter
- Figure 2. AC Leakage Clamp Meter Report Years Considered
- Figure 3. Research Objectives
- Figure 4. Research Methodology
- Figure 5. Research Process and Data Source
- Figure 6. Global AC Leakage Clamp Meter Sales Growth Rate 2018-2029 (K Units)
- Figure 7. Global AC Leakage Clamp Meter Revenue Growth Rate 2018-2029 (\$ Millions)
- Figure 8. AC Leakage Clamp Meter Sales by Region (2018, 2022 & 2029) & (\$ Millions)
- Figure 9. Product Picture of AC Leakage Digital Clamp Meter
- Figure 10. Product Picture of Non-digital AC Leakage Clamp Meter
- Figure 11. Global AC Leakage Clamp Meter Sales Market Share by Type in 2022
- Figure 12. Global AC Leakage Clamp Meter Revenue Market Share by Type (2018-2023)
- Figure 13. AC Leakage Clamp Meter Consumed in Industrial Maintenance
- Figure 14. Global AC Leakage Clamp Meter Market: Industrial Maintenance (2018-2023) & (K Units)
- Figure 15. AC Leakage Clamp Meter Consumed in Electrical Overhaul
- Figure 16. Global AC Leakage Clamp Meter Market: Electrical Overhaul (2018-2023) & (K Units)
- Figure 17. AC Leakage Clamp Meter Consumed in Others
- Figure 18. Global AC Leakage Clamp Meter Market: Others (2018-2023) & (K Units)
- Figure 19. Global AC Leakage Clamp Meter Sales Market Share by Application (2022)
- Figure 20. Global AC Leakage Clamp Meter Revenue Market Share by Application in 2022
- Figure 21. AC Leakage Clamp Meter Sales Market by Company in 2022 (K Units)
- Figure 22. Global AC Leakage Clamp Meter Sales Market Share by Company in 2022
- Figure 23. AC Leakage Clamp Meter Revenue Market by Company in 2022 (\$ Million)
- Figure 24. Global AC Leakage Clamp Meter Revenue Market Share by Company in 2022
- Figure 25. Global AC Leakage Clamp Meter Sales Market Share by Geographic Region (2018-2023)
- Figure 26. Global AC Leakage Clamp Meter Revenue Market Share by Geographic Region in 2022
- Figure 27. Americas AC Leakage Clamp Meter Sales 2018-2023 (K Units)



- Figure 28. Americas AC Leakage Clamp Meter Revenue 2018-2023 (\$ Millions)
- Figure 29. APAC AC Leakage Clamp Meter Sales 2018-2023 (K Units)
- Figure 30. APAC AC Leakage Clamp Meter Revenue 2018-2023 (\$ Millions)
- Figure 31. Europe AC Leakage Clamp Meter Sales 2018-2023 (K Units)
- Figure 32. Europe AC Leakage Clamp Meter Revenue 2018-2023 (\$ Millions)
- Figure 33. Middle East & Africa AC Leakage Clamp Meter Sales 2018-2023 (K Units)
- Figure 34. Middle East & Africa AC Leakage Clamp Meter Revenue 2018-2023 (\$ Millions)
- Figure 35. Americas AC Leakage Clamp Meter Sales Market Share by Country in 2022
- Figure 36. Americas AC Leakage Clamp Meter Revenue Market Share by Country in 2022
- Figure 37. Americas AC Leakage Clamp Meter Sales Market Share by Type (2018-2023)
- Figure 38. Americas AC Leakage Clamp Meter Sales Market Share by Application (2018-2023)
- Figure 39. United States AC Leakage Clamp Meter Revenue Growth 2018-2023 (\$ Millions)
- Figure 40. Canada AC Leakage Clamp Meter Revenue Growth 2018-2023 (\$ Millions)
- Figure 41. Mexico AC Leakage Clamp Meter Revenue Growth 2018-2023 (\$ Millions)
- Figure 42. Brazil AC Leakage Clamp Meter Revenue Growth 2018-2023 (\$ Millions)
- Figure 43. APAC AC Leakage Clamp Meter Sales Market Share by Region in 2022
- Figure 44. APAC AC Leakage Clamp Meter Revenue Market Share by Regions in 2022
- Figure 45. APAC AC Leakage Clamp Meter Sales Market Share by Type (2018-2023)
- Figure 46. APAC AC Leakage Clamp Meter Sales Market Share by Application (2018-2023)
- Figure 47. China AC Leakage Clamp Meter Revenue Growth 2018-2023 (\$ Millions)
- Figure 48. Japan AC Leakage Clamp Meter Revenue Growth 2018-2023 (\$ Millions)
- Figure 49. South Korea AC Leakage Clamp Meter Revenue Growth 2018-2023 (\$ Millions)
- Figure 50. Southeast Asia AC Leakage Clamp Meter Revenue Growth 2018-2023 (\$ Millions)
- Figure 51. India AC Leakage Clamp Meter Revenue Growth 2018-2023 (\$ Millions)
- Figure 52. Australia AC Leakage Clamp Meter Revenue Growth 2018-2023 (\$ Millions)
- Figure 53. China Taiwan AC Leakage Clamp Meter Revenue Growth 2018-2023 (\$ Millions)
- Figure 54. Europe AC Leakage Clamp Meter Sales Market Share by Country in 2022
- Figure 55. Europe AC Leakage Clamp Meter Revenue Market Share by Country in 2022
- Figure 56. Europe AC Leakage Clamp Meter Sales Market Share by Type (2018-2023)



- Figure 57. Europe AC Leakage Clamp Meter Sales Market Share by Application (2018-2023)
- Figure 58. Germany AC Leakage Clamp Meter Revenue Growth 2018-2023 (\$ Millions)
- Figure 59. France AC Leakage Clamp Meter Revenue Growth 2018-2023 (\$ Millions)
- Figure 60. UK AC Leakage Clamp Meter Revenue Growth 2018-2023 (\$ Millions)
- Figure 61. Italy AC Leakage Clamp Meter Revenue Growth 2018-2023 (\$ Millions)
- Figure 62. Russia AC Leakage Clamp Meter Revenue Growth 2018-2023 (\$ Millions)
- Figure 63. Middle East & Africa AC Leakage Clamp Meter Sales Market Share by Country in 2022
- Figure 64. Middle East & Africa AC Leakage Clamp Meter Revenue Market Share by Country in 2022
- Figure 65. Middle East & Africa AC Leakage Clamp Meter Sales Market Share by Type (2018-2023)
- Figure 66. Middle East & Africa AC Leakage Clamp Meter Sales Market Share by Application (2018-2023)
- Figure 67. Egypt AC Leakage Clamp Meter Revenue Growth 2018-2023 (\$ Millions)
- Figure 68. South Africa AC Leakage Clamp Meter Revenue Growth 2018-2023 (\$ Millions)
- Figure 69. Israel AC Leakage Clamp Meter Revenue Growth 2018-2023 (\$ Millions)
- Figure 70. Turkey AC Leakage Clamp Meter Revenue Growth 2018-2023 (\$ Millions)
- Figure 71. GCC Country AC Leakage Clamp Meter Revenue Growth 2018-2023 (\$ Millions)
- Figure 72. Manufacturing Cost Structure Analysis of AC Leakage Clamp Meter in 2022
- Figure 73. Manufacturing Process Analysis of AC Leakage Clamp Meter
- Figure 74. Industry Chain Structure of AC Leakage Clamp Meter
- Figure 75. Channels of Distribution
- Figure 76. Global AC Leakage Clamp Meter Sales Market Forecast by Region (2024-2029)
- Figure 77. Global AC Leakage Clamp Meter Revenue Market Share Forecast by Region (2024-2029)
- Figure 78. Global AC Leakage Clamp Meter Sales Market Share Forecast by Type (2024-2029)
- Figure 79. Global AC Leakage Clamp Meter Revenue Market Share Forecast by Type (2024-2029)
- Figure 80. Global AC Leakage Clamp Meter Sales Market Share Forecast by Application (2024-2029)
- Figure 81. Global AC Leakage Clamp Meter Revenue Market Share Forecast by Application (2024-2029)



I would like to order

Product name: Global AC Leakage Clamp Meter Market Growth 2023-2029

Product link: https://marketpublishers.com/r/GE0734FBDD9BEN.html

Price: US\$ 3,660.00 (Single User License / Electronic Delivery)

If you want to order Corporate License or Hard Copy, please, contact our Customer

Service:

info@marketpublishers.com

Payment

First name:

To pay by Credit Card (Visa, MasterCard, American Express, PayPal), please, click button on product page https://marketpublishers.com/r/GE0734FBDD9BEN.html

To pay by Wire Transfer, please, fill in your contact details in the form below:

Last name:	
Email:	
Company:	
Address:	
City:	
Zip code:	
Country:	
Tel:	
Fax:	
Your message:	
	**All fields are required
	Custumer signature

Please, note that by ordering from marketpublishers.com you are agreeing to our Terms & Conditions at https://marketpublishers.com/docs/terms.html

To place an order via fax simply print this form, fill in the information below and fax the completed form to +44 20 7900 3970