

Global Absolute Optical Rotary Encoder Market Growth 2023-2029

https://marketpublishers.com/r/GF5C9E9337B9EN.html

Date: February 2023

Pages: 101

Price: US\$ 3,660.00 (Single User License)

ID: GF5C9E9337B9EN

Abstracts

The report requires updating with new data and is sent in 48 hours after order is placed.

An optical rotary encoder uses a reliable, defined pattern of light-and-dark to determine the position of the shaft and, therefore, the position of an object.

LPI (LP Information)' newest research report, the "Absolute Optical Rotary Encoder Industry Forecast" looks at past sales and reviews total world Absolute Optical Rotary Encoder sales in 2022, providing a comprehensive analysis by region and market sector of projected Absolute Optical Rotary Encoder sales for 2023 through 2029. With Absolute Optical Rotary Encoder sales broken down by region, market sector and subsector, this report provides a detailed analysis in US\$ millions of the world Absolute Optical Rotary Encoder industry.

This Insight Report provides a comprehensive analysis of the global Absolute Optical Rotary Encoder landscape and highlights key trends related to product segmentation, company formation, revenue, and market share, latest development, and M&A activity. This report also analyzes the strategies of leading global companies with a focus on Absolute Optical Rotary Encoder portfolios and capabilities, market entry strategies, market positions, and geographic footprints, to better understand these firms' unique position in an accelerating global Absolute Optical Rotary Encoder market.

This Insight Report evaluates the key market trends, drivers, and affecting factors shaping the global outlook for Absolute Optical Rotary Encoder and breaks down the forecast by type, by application, geography, and market size to highlight emerging pockets of opportunity. With a transparent methodology based on hundreds of bottom-up qualitative and quantitative market inputs, this study forecast offers a highly nuanced



view of the current state and future trajectory in the global Absolute Optical Rotary Encoder.

The global Absolute Optical Rotary Encoder market size is projected to grow from US\$ million in 2022 to US\$ million in 2029; it is expected to grow at a CAGR of % from 2023 to 2029.

United States market for Absolute Optical Rotary Encoder is estimated to increase from US\$ million in 2022 to US\$ million by 2029, at a CAGR of % from 2023 through 2029.

China market for Absolute Optical Rotary Encoder is estimated to increase from US\$ million in 2022 to US\$ million by 2029, at a CAGR of % from 2023 through 2029.

Europe market for Absolute Optical Rotary Encoder is estimated to increase from US\$ million in 2022 to US\$ million by 2029, at a CAGR of % from 2023 through 2029.

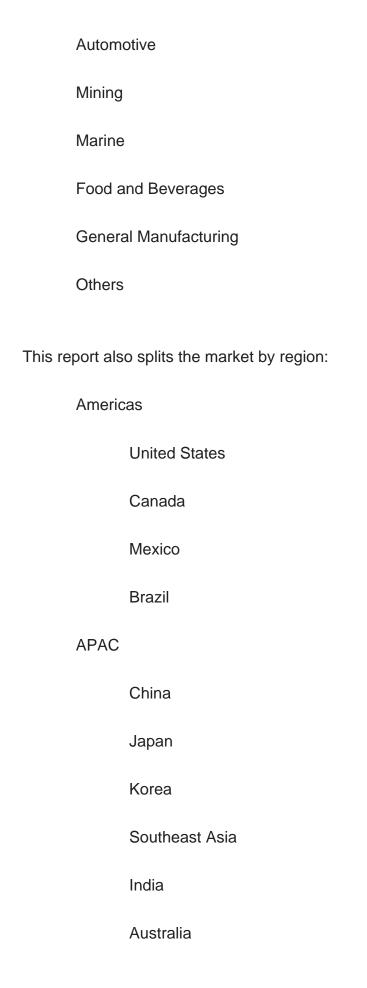
Global key Absolute Optical Rotary Encoder players cover Siko, RENISHAW, HENGSTLER, Kubler, MEGATRON Elektronik, TR Electronics, JVL/AS, Opkon and Givi Misure, etc. In terms of revenue, the global two largest companies occupied for a share nearly % in 2022.

This report presents a comprehensive overview, market shares, and growth opportunities of Absolute Optical Rotary Encoder market by product type, application, key manufacturers and key regions and countries.

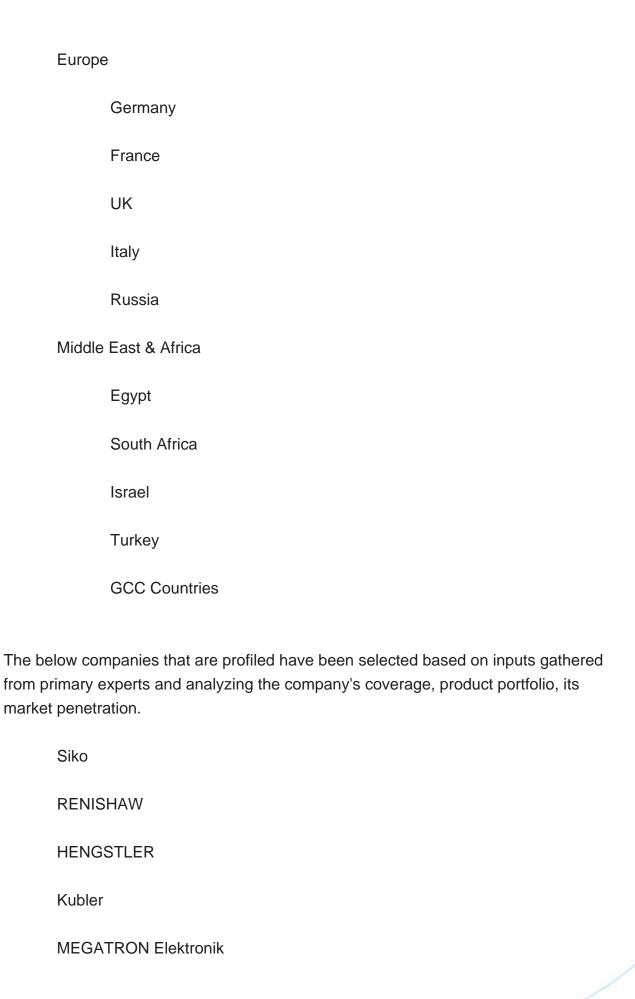
Market Segmentation:
Segmentation by type
Stainless Steel
Aluminum
Plastic
Others

Segmentation by application

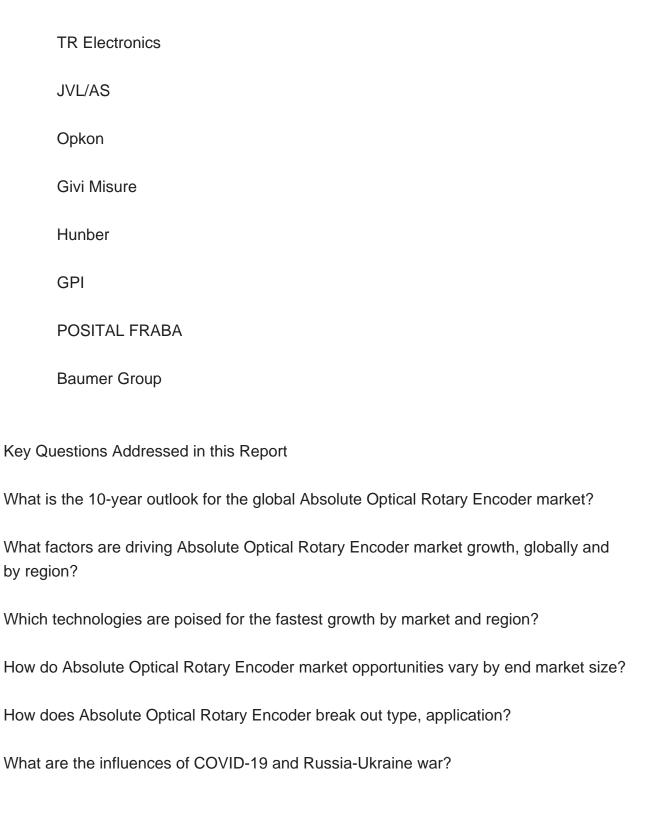














Contents

1 SCOPE OF THE REPORT

- 1.1 Market Introduction
- 1.2 Years Considered
- 1.3 Research Objectives
- 1.4 Market Research Methodology
- 1.5 Research Process and Data Source
- 1.6 Economic Indicators
- 1.7 Currency Considered
- 1.8 Market Estimation Caveats

2 EXECUTIVE SUMMARY

- 2.1 World Market Overview
 - 2.1.1 Global Absolute Optical Rotary Encoder Annual Sales 2018-2029
- 2.1.2 World Current & Future Analysis for Absolute Optical Rotary Encoder by Geographic Region, 2018, 2022 & 2029
- 2.1.3 World Current & Future Analysis for Absolute Optical Rotary Encoder by Country/Region, 2018, 2022 & 2029
- 2.2 Absolute Optical Rotary Encoder Segment by Type
 - 2.2.1 Stainless Steel
 - 2.2.2 Aluminum
 - 2.2.3 Plastic
 - 2.2.4 Others
- 2.3 Absolute Optical Rotary Encoder Sales by Type
- 2.3.1 Global Absolute Optical Rotary Encoder Sales Market Share by Type (2018-2023)
- 2.3.2 Global Absolute Optical Rotary Encoder Revenue and Market Share by Type (2018-2023)
 - 2.3.3 Global Absolute Optical Rotary Encoder Sale Price by Type (2018-2023)
- 2.4 Absolute Optical Rotary Encoder Segment by Application
 - 2.4.1 Automotive
 - 2.4.2 Mining
 - 2.4.3 Marine
 - 2.4.4 Food and Beverages
 - 2.4.5 General Manufacturing
 - 2.4.6 Others



- 2.5 Absolute Optical Rotary Encoder Sales by Application
- 2.5.1 Global Absolute Optical Rotary Encoder Sale Market Share by Application (2018-2023)
- 2.5.2 Global Absolute Optical Rotary Encoder Revenue and Market Share by Application (2018-2023)
 - 2.5.3 Global Absolute Optical Rotary Encoder Sale Price by Application (2018-2023)

3 GLOBAL ABSOLUTE OPTICAL ROTARY ENCODER BY COMPANY

- 3.1 Global Absolute Optical Rotary Encoder Breakdown Data by Company
 - 3.1.1 Global Absolute Optical Rotary Encoder Annual Sales by Company (2018-2023)
- 3.1.2 Global Absolute Optical Rotary Encoder Sales Market Share by Company (2018-2023)
- 3.2 Global Absolute Optical Rotary Encoder Annual Revenue by Company (2018-2023)
 - 3.2.1 Global Absolute Optical Rotary Encoder Revenue by Company (2018-2023)
- 3.2.2 Global Absolute Optical Rotary Encoder Revenue Market Share by Company (2018-2023)
- 3.3 Global Absolute Optical Rotary Encoder Sale Price by Company
- 3.4 Key Manufacturers Absolute Optical Rotary Encoder Producing Area Distribution, Sales Area, Product Type
- 3.4.1 Key Manufacturers Absolute Optical Rotary Encoder Product Location Distribution
- 3.4.2 Players Absolute Optical Rotary Encoder Products Offered
- 3.5 Market Concentration Rate Analysis
 - 3.5.1 Competition Landscape Analysis
 - 3.5.2 Concentration Ratio (CR3, CR5 and CR10) & (2018-2023)
- 3.6 New Products and Potential Entrants
- 3.7 Mergers & Acquisitions, Expansion

4 WORLD HISTORIC REVIEW FOR ABSOLUTE OPTICAL ROTARY ENCODER BY GEOGRAPHIC REGION

- 4.1 World Historic Absolute Optical Rotary Encoder Market Size by Geographic Region (2018-2023)
- 4.1.1 Global Absolute Optical Rotary Encoder Annual Sales by Geographic Region (2018-2023)
- 4.1.2 Global Absolute Optical Rotary Encoder Annual Revenue by Geographic Region (2018-2023)
- 4.2 World Historic Absolute Optical Rotary Encoder Market Size by Country/Region



(2018-2023)

- 4.2.1 Global Absolute Optical Rotary Encoder Annual Sales by Country/Region (2018-2023)
- 4.2.2 Global Absolute Optical Rotary Encoder Annual Revenue by Country/Region (2018-2023)
- 4.3 Americas Absolute Optical Rotary Encoder Sales Growth
- 4.4 APAC Absolute Optical Rotary Encoder Sales Growth
- 4.5 Europe Absolute Optical Rotary Encoder Sales Growth
- 4.6 Middle East & Africa Absolute Optical Rotary Encoder Sales Growth

5 AMERICAS

- 5.1 Americas Absolute Optical Rotary Encoder Sales by Country
- 5.1.1 Americas Absolute Optical Rotary Encoder Sales by Country (2018-2023)
- 5.1.2 Americas Absolute Optical Rotary Encoder Revenue by Country (2018-2023)
- 5.2 Americas Absolute Optical Rotary Encoder Sales by Type
- 5.3 Americas Absolute Optical Rotary Encoder Sales by Application
- 5.4 United States
- 5.5 Canada
- 5.6 Mexico
- 5.7 Brazil

6 APAC

- 6.1 APAC Absolute Optical Rotary Encoder Sales by Region
 - 6.1.1 APAC Absolute Optical Rotary Encoder Sales by Region (2018-2023)
 - 6.1.2 APAC Absolute Optical Rotary Encoder Revenue by Region (2018-2023)
- 6.2 APAC Absolute Optical Rotary Encoder Sales by Type
- 6.3 APAC Absolute Optical Rotary Encoder Sales by Application
- 6.4 China
- 6.5 Japan
- 6.6 South Korea
- 6.7 Southeast Asia
- 6.8 India
- 6.9 Australia
- 6.10 China Taiwan

7 EUROPE



- 7.1 Europe Absolute Optical Rotary Encoder by Country
- 7.1.1 Europe Absolute Optical Rotary Encoder Sales by Country (2018-2023)
- 7.1.2 Europe Absolute Optical Rotary Encoder Revenue by Country (2018-2023)
- 7.2 Europe Absolute Optical Rotary Encoder Sales by Type
- 7.3 Europe Absolute Optical Rotary Encoder Sales by Application
- 7.4 Germany
- 7.5 France
- 7.6 UK
- 7.7 Italy
- 7.8 Russia

8 MIDDLE EAST & AFRICA

- 8.1 Middle East & Africa Absolute Optical Rotary Encoder by Country
- 8.1.1 Middle East & Africa Absolute Optical Rotary Encoder Sales by Country (2018-2023)
- 8.1.2 Middle East & Africa Absolute Optical Rotary Encoder Revenue by Country (2018-2023)
- 8.2 Middle East & Africa Absolute Optical Rotary Encoder Sales by Type
- 8.3 Middle East & Africa Absolute Optical Rotary Encoder Sales by Application
- 8.4 Egypt
- 8.5 South Africa
- 8.6 Israel
- 8.7 Turkey
- 8.8 GCC Countries

9 MARKET DRIVERS, CHALLENGES AND TRENDS

- 9.1 Market Drivers & Growth Opportunities
- 9.2 Market Challenges & Risks
- 9.3 Industry Trends

10 MANUFACTURING COST STRUCTURE ANALYSIS

- 10.1 Raw Material and Suppliers
- 10.2 Manufacturing Cost Structure Analysis of Absolute Optical Rotary Encoder
- 10.3 Manufacturing Process Analysis of Absolute Optical Rotary Encoder
- 10.4 Industry Chain Structure of Absolute Optical Rotary Encoder



11 MARKETING, DISTRIBUTORS AND CUSTOMER

- 11.1 Sales Channel
 - 11.1.1 Direct Channels
 - 11.1.2 Indirect Channels
- 11.2 Absolute Optical Rotary Encoder Distributors
- 11.3 Absolute Optical Rotary Encoder Customer

12 WORLD FORECAST REVIEW FOR ABSOLUTE OPTICAL ROTARY ENCODER BY GEOGRAPHIC REGION

- 12.1 Global Absolute Optical Rotary Encoder Market Size Forecast by Region
 - 12.1.1 Global Absolute Optical Rotary Encoder Forecast by Region (2024-2029)
- 12.1.2 Global Absolute Optical Rotary Encoder Annual Revenue Forecast by Region (2024-2029)
- 12.2 Americas Forecast by Country
- 12.3 APAC Forecast by Region
- 12.4 Europe Forecast by Country
- 12.5 Middle East & Africa Forecast by Country
- 12.6 Global Absolute Optical Rotary Encoder Forecast by Type
- 12.7 Global Absolute Optical Rotary Encoder Forecast by Application

13 KEY PLAYERS ANALYSIS

- 13.1 Siko
 - 13.1.1 Siko Company Information
 - 13.1.2 Siko Absolute Optical Rotary Encoder Product Portfolios and Specifications
- 13.1.3 Siko Absolute Optical Rotary Encoder Sales, Revenue, Price and Gross Margin (2018-2023)
 - 13.1.4 Siko Main Business Overview
 - 13.1.5 Siko Latest Developments
- 13.2 RENISHAW
 - 13.2.1 RENISHAW Company Information
- 13.2.2 RENISHAW Absolute Optical Rotary Encoder Product Portfolios and Specifications
- 13.2.3 RENISHAW Absolute Optical Rotary Encoder Sales, Revenue, Price and Gross Margin (2018-2023)
 - 13.2.4 RENISHAW Main Business Overview
 - 13.2.5 RENISHAW Latest Developments



- 13.3 HENGSTLER
 - 13.3.1 HENGSTLER Company Information
- 13.3.2 HENGSTLER Absolute Optical Rotary Encoder Product Portfolios and Specifications
- 13.3.3 HENGSTLER Absolute Optical Rotary Encoder Sales, Revenue, Price and Gross Margin (2018-2023)
 - 13.3.4 HENGSTLER Main Business Overview
 - 13.3.5 HENGSTLER Latest Developments
- 13.4 Kubler
 - 13.4.1 Kubler Company Information
- 13.4.2 Kubler Absolute Optical Rotary Encoder Product Portfolios and Specifications
- 13.4.3 Kubler Absolute Optical Rotary Encoder Sales, Revenue, Price and Gross Margin (2018-2023)
 - 13.4.4 Kubler Main Business Overview
 - 13.4.5 Kubler Latest Developments
- 13.5 MEGATRON Elektronik
 - 13.5.1 MEGATRON Elektronik Company Information
- 13.5.2 MEGATRON Elektronik Absolute Optical Rotary Encoder Product Portfolios and Specifications
- 13.5.3 MEGATRON Elektronik Absolute Optical Rotary Encoder Sales, Revenue, Price and Gross Margin (2018-2023)
 - 13.5.4 MEGATRON Elektronik Main Business Overview
 - 13.5.5 MEGATRON Elektronik Latest Developments
- 13.6 TR Electronics
 - 13.6.1 TR Electronics Company Information
- 13.6.2 TR Electronics Absolute Optical Rotary Encoder Product Portfolios and Specifications
- 13.6.3 TR Electronics Absolute Optical Rotary Encoder Sales, Revenue, Price and Gross Margin (2018-2023)
 - 13.6.4 TR Electronics Main Business Overview
 - 13.6.5 TR Electronics Latest Developments
- 13.7 JVL/AS
 - 13.7.1 JVL/AS Company Information
 - 13.7.2 JVL/AS Absolute Optical Rotary Encoder Product Portfolios and Specifications
- 13.7.3 JVL/AS Absolute Optical Rotary Encoder Sales, Revenue, Price and Gross Margin (2018-2023)
- **5** (,
- 13.7.4 JVL/AS Main Business Overview
- 13.7.5 JVL/AS Latest Developments
- 13.8 Opkon



- 13.8.1 Opkon Company Information
- 13.8.2 Opkon Absolute Optical Rotary Encoder Product Portfolios and Specifications
- 13.8.3 Opkon Absolute Optical Rotary Encoder Sales, Revenue, Price and Gross Margin (2018-2023)
 - 13.8.4 Opkon Main Business Overview
 - 13.8.5 Opkon Latest Developments
- 13.9 Givi Misure
 - 13.9.1 Givi Misure Company Information
- 13.9.2 Givi Misure Absolute Optical Rotary Encoder Product Portfolios and Specifications
- 13.9.3 Givi Misure Absolute Optical Rotary Encoder Sales, Revenue, Price and Gross Margin (2018-2023)
 - 13.9.4 Givi Misure Main Business Overview
 - 13.9.5 Givi Misure Latest Developments
- 13.10 Hunber
 - 13.10.1 Hunber Company Information
 - 13.10.2 Hunber Absolute Optical Rotary Encoder Product Portfolios and Specifications
- 13.10.3 Hunber Absolute Optical Rotary Encoder Sales, Revenue, Price and Gross Margin (2018-2023)
 - 13.10.4 Hunber Main Business Overview
 - 13.10.5 Hunber Latest Developments
- 13.11 GPI
 - 13.11.1 GPI Company Information
 - 13.11.2 GPI Absolute Optical Rotary Encoder Product Portfolios and Specifications
- 13.11.3 GPI Absolute Optical Rotary Encoder Sales, Revenue, Price and Gross Margin (2018-2023)
 - 13.11.4 GPI Main Business Overview
 - 13.11.5 GPI Latest Developments
- 13.12 POSITAL FRABA
- 13.12.1 POSITAL FRABA Company Information
- 13.12.2 POSITAL FRABA Absolute Optical Rotary Encoder Product Portfolios and Specifications
- 13.12.3 POSITAL FRABA Absolute Optical Rotary Encoder Sales, Revenue, Price and Gross Margin (2018-2023)
 - 13.12.4 POSITAL FRABA Main Business Overview
 - 13.12.5 POSITAL FRABA Latest Developments
- 13.13 Baumer Group
 - 13.13.1 Baumer Group Company Information
- 13.13.2 Baumer Group Absolute Optical Rotary Encoder Product Portfolios and



Specifications

13.13.3 Baumer Group Absolute Optical Rotary Encoder Sales, Revenue, Price and Gross Margin (2018-2023)

13.13.4 Baumer Group Main Business Overview

13.13.5 Baumer Group Latest Developments

14 RESEARCH FINDINGS AND CONCLUSION



List Of Tables

LIST OF TABLES

Table 1. Absolute Optical Rotary Encoder Annual Sales CAGR by Geographic Region (2018, 2022 & 2029) & (\$ millions)

Table 2. Absolute Optical Rotary Encoder Annual Sales CAGR by Country/Region (2018, 2022 & 2029) & (\$ millions)

Table 3. Major Players of Stainless Steel

Table 4. Major Players of Aluminum

Table 5. Major Players of Plastic

Table 6. Major Players of Others

Table 7. Global Absolute Optical Rotary Encoder Sales by Type (2018-2023) & (K Units)

Table 8. Global Absolute Optical Rotary Encoder Sales Market Share by Type (2018-2023)

Table 9. Global Absolute Optical Rotary Encoder Revenue by Type (2018-2023) & (\$ million)

Table 10. Global Absolute Optical Rotary Encoder Revenue Market Share by Type (2018-2023)

Table 11. Global Absolute Optical Rotary Encoder Sale Price by Type (2018-2023) & (US\$/Unit)

Table 12. Global Absolute Optical Rotary Encoder Sales by Application (2018-2023) & (K Units)

Table 13. Global Absolute Optical Rotary Encoder Sales Market Share by Application (2018-2023)

Table 14. Global Absolute Optical Rotary Encoder Revenue by Application (2018-2023)

Table 15. Global Absolute Optical Rotary Encoder Revenue Market Share by Application (2018-2023)

Table 16. Global Absolute Optical Rotary Encoder Sale Price by Application (2018-2023) & (US\$/Unit)

Table 17. Global Absolute Optical Rotary Encoder Sales by Company (2018-2023) & (K Units)

Table 18. Global Absolute Optical Rotary Encoder Sales Market Share by Company (2018-2023)

Table 19. Global Absolute Optical Rotary Encoder Revenue by Company (2018-2023) (\$ Millions)

Table 20. Global Absolute Optical Rotary Encoder Revenue Market Share by Company (2018-2023)



Table 21. Global Absolute Optical Rotary Encoder Sale Price by Company (2018-2023) & (US\$/Unit)

Table 22. Key Manufacturers Absolute Optical Rotary Encoder Producing Area Distribution and Sales Area

Table 23. Players Absolute Optical Rotary Encoder Products Offered

Table 24. Absolute Optical Rotary Encoder Concentration Ratio (CR3, CR5 and CR10) & (2018-2023)

Table 25. New Products and Potential Entrants

Table 26. Mergers & Acquisitions, Expansion

Table 27. Global Absolute Optical Rotary Encoder Sales by Geographic Region (2018-2023) & (K Units)

Table 28. Global Absolute Optical Rotary Encoder Sales Market Share Geographic Region (2018-2023)

Table 29. Global Absolute Optical Rotary Encoder Revenue by Geographic Region (2018-2023) & (\$ millions)

Table 30. Global Absolute Optical Rotary Encoder Revenue Market Share by Geographic Region (2018-2023)

Table 31. Global Absolute Optical Rotary Encoder Sales by Country/Region (2018-2023) & (K Units)

Table 32. Global Absolute Optical Rotary Encoder Sales Market Share by Country/Region (2018-2023)

Table 33. Global Absolute Optical Rotary Encoder Revenue by Country/Region (2018-2023) & (\$ millions)

Table 34. Global Absolute Optical Rotary Encoder Revenue Market Share by Country/Region (2018-2023)

Table 35. Americas Absolute Optical Rotary Encoder Sales by Country (2018-2023) & (K Units)

Table 36. Americas Absolute Optical Rotary Encoder Sales Market Share by Country (2018-2023)

Table 37. Americas Absolute Optical Rotary Encoder Revenue by Country (2018-2023) & (\$ Millions)

Table 38. Americas Absolute Optical Rotary Encoder Revenue Market Share by Country (2018-2023)

Table 39. Americas Absolute Optical Rotary Encoder Sales by Type (2018-2023) & (K Units)

Table 40. Americas Absolute Optical Rotary Encoder Sales by Application (2018-2023) & (K Units)

Table 41. APAC Absolute Optical Rotary Encoder Sales by Region (2018-2023) & (K Units)



- Table 42. APAC Absolute Optical Rotary Encoder Sales Market Share by Region (2018-2023)
- Table 43. APAC Absolute Optical Rotary Encoder Revenue by Region (2018-2023) & (\$ Millions)
- Table 44. APAC Absolute Optical Rotary Encoder Revenue Market Share by Region (2018-2023)
- Table 45. APAC Absolute Optical Rotary Encoder Sales by Type (2018-2023) & (K Units)
- Table 46. APAC Absolute Optical Rotary Encoder Sales by Application (2018-2023) & (K Units)
- Table 47. Europe Absolute Optical Rotary Encoder Sales by Country (2018-2023) & (K Units)
- Table 48. Europe Absolute Optical Rotary Encoder Sales Market Share by Country (2018-2023)
- Table 49. Europe Absolute Optical Rotary Encoder Revenue by Country (2018-2023) & (\$ Millions)
- Table 50. Europe Absolute Optical Rotary Encoder Revenue Market Share by Country (2018-2023)
- Table 51. Europe Absolute Optical Rotary Encoder Sales by Type (2018-2023) & (K Units)
- Table 52. Europe Absolute Optical Rotary Encoder Sales by Application (2018-2023) & (K Units)
- Table 53. Middle East & Africa Absolute Optical Rotary Encoder Sales by Country (2018-2023) & (K Units)
- Table 54. Middle East & Africa Absolute Optical Rotary Encoder Sales Market Share by Country (2018-2023)
- Table 55. Middle East & Africa Absolute Optical Rotary Encoder Revenue by Country (2018-2023) & (\$ Millions)
- Table 56. Middle East & Africa Absolute Optical Rotary Encoder Revenue Market Share by Country (2018-2023)
- Table 57. Middle East & Africa Absolute Optical Rotary Encoder Sales by Type (2018-2023) & (K Units)
- Table 58. Middle East & Africa Absolute Optical Rotary Encoder Sales by Application (2018-2023) & (K Units)
- Table 59. Key Market Drivers & Growth Opportunities of Absolute Optical Rotary Encoder
- Table 60. Key Market Challenges & Risks of Absolute Optical Rotary Encoder
- Table 61. Key Industry Trends of Absolute Optical Rotary Encoder
- Table 62. Absolute Optical Rotary Encoder Raw Material



Table 63. Key Suppliers of Raw Materials

Table 64. Absolute Optical Rotary Encoder Distributors List

Table 65. Absolute Optical Rotary Encoder Customer List

Table 66. Global Absolute Optical Rotary Encoder Sales Forecast by Region (2024-2029) & (K Units)

Table 67. Global Absolute Optical Rotary Encoder Revenue Forecast by Region (2024-2029) & (\$ millions)

Table 68. Americas Absolute Optical Rotary Encoder Sales Forecast by Country (2024-2029) & (K Units)

Table 69. Americas Absolute Optical Rotary Encoder Revenue Forecast by Country (2024-2029) & (\$ millions)

Table 70. APAC Absolute Optical Rotary Encoder Sales Forecast by Region (2024-2029) & (K Units)

Table 71. APAC Absolute Optical Rotary Encoder Revenue Forecast by Region (2024-2029) & (\$ millions)

Table 72. Europe Absolute Optical Rotary Encoder Sales Forecast by Country (2024-2029) & (K Units)

Table 73. Europe Absolute Optical Rotary Encoder Revenue Forecast by Country (2024-2029) & (\$ millions)

Table 74. Middle East & Africa Absolute Optical Rotary Encoder Sales Forecast by Country (2024-2029) & (K Units)

Table 75. Middle East & Africa Absolute Optical Rotary Encoder Revenue Forecast by Country (2024-2029) & (\$ millions)

Table 76. Global Absolute Optical Rotary Encoder Sales Forecast by Type (2024-2029) & (K Units)

Table 77. Global Absolute Optical Rotary Encoder Revenue Forecast by Type (2024-2029) & (\$ Millions)

Table 78. Global Absolute Optical Rotary Encoder Sales Forecast by Application (2024-2029) & (K Units)

Table 79. Global Absolute Optical Rotary Encoder Revenue Forecast by Application (2024-2029) & (\$ Millions)

Table 80. Siko Basic Information, Absolute Optical Rotary Encoder Manufacturing Base, Sales Area and Its Competitors

Table 81. Siko Absolute Optical Rotary Encoder Product Portfolios and Specifications

Table 82. Siko Absolute Optical Rotary Encoder Sales (K Units), Revenue (\$ Million),

Price (US\$/Unit) and Gross Margin (2018-2023)

Table 83. Siko Main Business

Table 84. Siko Latest Developments

Table 85. RENISHAW Basic Information, Absolute Optical Rotary Encoder



Manufacturing Base, Sales Area and Its Competitors

Table 86. RENISHAW Absolute Optical Rotary Encoder Product Portfolios and Specifications

Table 87. RENISHAW Absolute Optical Rotary Encoder Sales (K Units), Revenue (\$ Million), Price (US\$/Unit) and Gross Margin (2018-2023)

Table 88. RENISHAW Main Business

Table 89. RENISHAW Latest Developments

Table 90. HENGSTLER Basic Information, Absolute Optical Rotary Encoder

Manufacturing Base, Sales Area and Its Competitors

Table 91. HENGSTLER Absolute Optical Rotary Encoder Product Portfolios and Specifications

Table 92. HENGSTLER Absolute Optical Rotary Encoder Sales (K Units), Revenue (\$ Million), Price (US\$/Unit) and Gross Margin (2018-2023)

Table 93. HENGSTLER Main Business

Table 94. HENGSTLER Latest Developments

Table 95. Kubler Basic Information, Absolute Optical Rotary Encoder Manufacturing

Base, Sales Area and Its Competitors

Table 96. Kubler Absolute Optical Rotary Encoder Product Portfolios and Specifications

Table 97. Kubler Absolute Optical Rotary Encoder Sales (K Units), Revenue (\$ Million),

Price (US\$/Unit) and Gross Margin (2018-2023)

Table 98. Kubler Main Business

Table 99. Kubler Latest Developments

Table 100. MEGATRON Elektronik Basic Information, Absolute Optical Rotary Encoder Manufacturing Base, Sales Area and Its Competitors

Table 101. MEGATRON Elektronik Absolute Optical Rotary Encoder Product Portfolios and Specifications

Table 102. MEGATRON Elektronik Absolute Optical Rotary Encoder Sales (K Units),

Revenue (\$ Million), Price (US\$/Unit) and Gross Margin (2018-2023)

Table 103. MEGATRON Elektronik Main Business

Table 104. MEGATRON Elektronik Latest Developments

Table 105. TR Electronics Basic Information, Absolute Optical Rotary Encoder

Manufacturing Base, Sales Area and Its Competitors

Table 106. TR Electronics Absolute Optical Rotary Encoder Product Portfolios and Specifications

Table 107. TR Electronics Absolute Optical Rotary Encoder Sales (K Units), Revenue (\$ Million), Price (US\$/Unit) and Gross Margin (2018-2023)

Table 108. TR Electronics Main Business

Table 109. TR Electronics Latest Developments

Table 110. JVL/AS Basic Information, Absolute Optical Rotary Encoder Manufacturing



Base, Sales Area and Its Competitors

Table 111. JVL/AS Absolute Optical Rotary Encoder Product Portfolios and **Specifications**

Table 112. JVL/AS Absolute Optical Rotary Encoder Sales (K Units), Revenue (\$

Million), Price (US\$/Unit) and Gross Margin (2018-2023)

Table 113. JVL/AS Main Business

Table 114. JVL/AS Latest Developments

Table 115. Opkon Basic Information, Absolute Optical Rotary Encoder Manufacturing

Base, Sales Area and Its Competitors

Table 116. Opkon Absolute Optical Rotary Encoder Product Portfolios and **Specifications**

Table 117. Opkon Absolute Optical Rotary Encoder Sales (K Units), Revenue (\$

Million), Price (US\$/Unit) and Gross Margin (2018-2023)

Table 118. Opkon Main Business

Table 119. Opkon Latest Developments

Table 120. Givi Misure Basic Information, Absolute Optical Rotary Encoder

Manufacturing Base, Sales Area and Its Competitors

Table 121. Givi Misure Absolute Optical Rotary Encoder Product Portfolios and **Specifications**

Table 122. Givi Misure Absolute Optical Rotary Encoder Sales (K Units), Revenue (\$

Million), Price (US\$/Unit) and Gross Margin (2018-2023)

Table 123. Givi Misure Main Business

Table 124. Givi Misure Latest Developments

Table 125. Hunber Basic Information, Absolute Optical Rotary Encoder Manufacturing

Base, Sales Area and Its Competitors

Table 126. Hunber Absolute Optical Rotary Encoder Product Portfolios and

Specifications

Table 127. Hunber Absolute Optical Rotary Encoder Sales (K Units), Revenue (\$

Million), Price (US\$/Unit) and Gross Margin (2018-2023)

Table 128. Hunber Main Business

Table 129. Hunber Latest Developments

Table 130. GPI Basic Information, Absolute Optical Rotary Encoder Manufacturing

Base, Sales Area and Its Competitors

Table 131. GPI Absolute Optical Rotary Encoder Product Portfolios and Specifications

Table 132. GPI Absolute Optical Rotary Encoder Sales (K Units), Revenue (\$ Million),

Price (US\$/Unit) and Gross Margin (2018-2023)

Table 133. GPI Main Business

Table 134. GPI Latest Developments

Table 135. POSITAL FRABA Basic Information, Absolute Optical Rotary Encoder



Manufacturing Base, Sales Area and Its Competitors

Table 136. POSITAL FRABA Absolute Optical Rotary Encoder Product Portfolios and Specifications

Table 137. POSITAL FRABA Absolute Optical Rotary Encoder Sales (K Units),

Revenue (\$ Million), Price (US\$/Unit) and Gross Margin (2018-2023)

Table 138. POSITAL FRABA Main Business

Table 139. POSITAL FRABA Latest Developments

Table 140. Baumer Group Basic Information, Absolute Optical Rotary Encoder Manufacturing Base, Sales Area and Its Competitors

Table 141. Baumer Group Absolute Optical Rotary Encoder Product Portfolios and Specifications

Table 142. Baumer Group Absolute Optical Rotary Encoder Sales (K Units), Revenue (\$ Million), Price (US\$/Unit) and Gross Margin (2018-2023)

Table 143. Baumer Group Main Business

Table 144. Baumer Group Latest Developments



List Of Figures

LIST OF FIGURES

- Figure 1. Picture of Absolute Optical Rotary Encoder
- Figure 2. Absolute Optical Rotary Encoder Report Years Considered
- Figure 3. Research Objectives
- Figure 4. Research Methodology
- Figure 5. Research Process and Data Source
- Figure 6. Global Absolute Optical Rotary Encoder Sales Growth Rate 2018-2029 (K Units)
- Figure 7. Global Absolute Optical Rotary Encoder Revenue Growth Rate 2018-2029 (\$ Millions)
- Figure 8. Absolute Optical Rotary Encoder Sales by Region (2018, 2022 & 2029) & (\$ Millions)
- Figure 9. Product Picture of Stainless Steel
- Figure 10. Product Picture of Aluminum
- Figure 11. Product Picture of Plastic
- Figure 12. Product Picture of Others
- Figure 13. Global Absolute Optical Rotary Encoder Sales Market Share by Type in 2022
- Figure 14. Global Absolute Optical Rotary Encoder Revenue Market Share by Type (2018-2023)
- Figure 15. Absolute Optical Rotary Encoder Consumed in Automotive
- Figure 16. Global Absolute Optical Rotary Encoder Market: Automotive (2018-2023) & (K Units)
- Figure 17. Absolute Optical Rotary Encoder Consumed in Mining
- Figure 18. Global Absolute Optical Rotary Encoder Market: Mining (2018-2023) & (K Units)
- Figure 19. Absolute Optical Rotary Encoder Consumed in Marine
- Figure 20. Global Absolute Optical Rotary Encoder Market: Marine (2018-2023) & (K Units)
- Figure 21. Absolute Optical Rotary Encoder Consumed in Food and Beverages
- Figure 22. Global Absolute Optical Rotary Encoder Market: Food and Beverages (2018-2023) & (K Units)
- Figure 23. Absolute Optical Rotary Encoder Consumed in General Manufacturing
- Figure 24. Global Absolute Optical Rotary Encoder Market: General Manufacturing (2018-2023) & (K Units)
- Figure 25. Absolute Optical Rotary Encoder Consumed in Others
- Figure 26. Global Absolute Optical Rotary Encoder Market: Others (2018-2023) & (K



Units)

Figure 27. Global Absolute Optical Rotary Encoder Sales Market Share by Application (2022)

Figure 28. Global Absolute Optical Rotary Encoder Revenue Market Share by Application in 2022

Figure 29. Absolute Optical Rotary Encoder Sales Market by Company in 2022 (K Units)

Figure 30. Global Absolute Optical Rotary Encoder Sales Market Share by Company in 2022

Figure 31. Absolute Optical Rotary Encoder Revenue Market by Company in 2022 (\$ Million)

Figure 32. Global Absolute Optical Rotary Encoder Revenue Market Share by Company in 2022

Figure 33. Global Absolute Optical Rotary Encoder Sales Market Share by Geographic Region (2018-2023)

Figure 34. Global Absolute Optical Rotary Encoder Revenue Market Share by Geographic Region in 2022

Figure 35. Americas Absolute Optical Rotary Encoder Sales 2018-2023 (K Units)

Figure 36. Americas Absolute Optical Rotary Encoder Revenue 2018-2023 (\$ Millions)

Figure 37. APAC Absolute Optical Rotary Encoder Sales 2018-2023 (K Units)

Figure 38. APAC Absolute Optical Rotary Encoder Revenue 2018-2023 (\$ Millions)

Figure 39. Europe Absolute Optical Rotary Encoder Sales 2018-2023 (K Units)

Figure 40. Europe Absolute Optical Rotary Encoder Revenue 2018-2023 (\$ Millions)

Figure 41. Middle East & Africa Absolute Optical Rotary Encoder Sales 2018-2023 (K Units)

Figure 42. Middle East & Africa Absolute Optical Rotary Encoder Revenue 2018-2023 (\$ Millions)

Figure 43. Americas Absolute Optical Rotary Encoder Sales Market Share by Country in 2022

Figure 44. Americas Absolute Optical Rotary Encoder Revenue Market Share by Country in 2022

Figure 45. Americas Absolute Optical Rotary Encoder Sales Market Share by Type (2018-2023)

Figure 46. Americas Absolute Optical Rotary Encoder Sales Market Share by Application (2018-2023)

Figure 47. United States Absolute Optical Rotary Encoder Revenue Growth 2018-2023 (\$ Millions)

Figure 48. Canada Absolute Optical Rotary Encoder Revenue Growth 2018-2023 (\$ Millions)



- Figure 49. Mexico Absolute Optical Rotary Encoder Revenue Growth 2018-2023 (\$ Millions)
- Figure 50. Brazil Absolute Optical Rotary Encoder Revenue Growth 2018-2023 (\$ Millions)
- Figure 51. APAC Absolute Optical Rotary Encoder Sales Market Share by Region in 2022
- Figure 52. APAC Absolute Optical Rotary Encoder Revenue Market Share by Regions in 2022
- Figure 53. APAC Absolute Optical Rotary Encoder Sales Market Share by Type (2018-2023)
- Figure 54. APAC Absolute Optical Rotary Encoder Sales Market Share by Application (2018-2023)
- Figure 55. China Absolute Optical Rotary Encoder Revenue Growth 2018-2023 (\$ Millions)
- Figure 56. Japan Absolute Optical Rotary Encoder Revenue Growth 2018-2023 (\$ Millions)
- Figure 57. South Korea Absolute Optical Rotary Encoder Revenue Growth 2018-2023 (\$ Millions)
- Figure 58. Southeast Asia Absolute Optical Rotary Encoder Revenue Growth 2018-2023 (\$ Millions)
- Figure 59. India Absolute Optical Rotary Encoder Revenue Growth 2018-2023 (\$ Millions)
- Figure 60. Australia Absolute Optical Rotary Encoder Revenue Growth 2018-2023 (\$ Millions)
- Figure 61. China Taiwan Absolute Optical Rotary Encoder Revenue Growth 2018-2023 (\$ Millions)
- Figure 62. Europe Absolute Optical Rotary Encoder Sales Market Share by Country in 2022
- Figure 63. Europe Absolute Optical Rotary Encoder Revenue Market Share by Country in 2022
- Figure 64. Europe Absolute Optical Rotary Encoder Sales Market Share by Type (2018-2023)
- Figure 65. Europe Absolute Optical Rotary Encoder Sales Market Share by Application (2018-2023)
- Figure 66. Germany Absolute Optical Rotary Encoder Revenue Growth 2018-2023 (\$ Millions)
- Figure 67. France Absolute Optical Rotary Encoder Revenue Growth 2018-2023 (\$ Millions)
- Figure 68. UK Absolute Optical Rotary Encoder Revenue Growth 2018-2023 (\$ Millions)



- Figure 69. Italy Absolute Optical Rotary Encoder Revenue Growth 2018-2023 (\$ Millions)
- Figure 70. Russia Absolute Optical Rotary Encoder Revenue Growth 2018-2023 (\$ Millions)
- Figure 71. Middle East & Africa Absolute Optical Rotary Encoder Sales Market Share by Country in 2022
- Figure 72. Middle East & Africa Absolute Optical Rotary Encoder Revenue Market Share by Country in 2022
- Figure 73. Middle East & Africa Absolute Optical Rotary Encoder Sales Market Share by Type (2018-2023)
- Figure 74. Middle East & Africa Absolute Optical Rotary Encoder Sales Market Share by Application (2018-2023)
- Figure 75. Egypt Absolute Optical Rotary Encoder Revenue Growth 2018-2023 (\$ Millions)
- Figure 76. South Africa Absolute Optical Rotary Encoder Revenue Growth 2018-2023 (\$ Millions)
- Figure 77. Israel Absolute Optical Rotary Encoder Revenue Growth 2018-2023 (\$ Millions)
- Figure 78. Turkey Absolute Optical Rotary Encoder Revenue Growth 2018-2023 (\$ Millions)
- Figure 79. GCC Country Absolute Optical Rotary Encoder Revenue Growth 2018-2023 (\$ Millions)
- Figure 80. Manufacturing Cost Structure Analysis of Absolute Optical Rotary Encoder in 2022
- Figure 81. Manufacturing Process Analysis of Absolute Optical Rotary Encoder
- Figure 82. Industry Chain Structure of Absolute Optical Rotary Encoder
- Figure 83. Channels of Distribution
- Figure 84. Global Absolute Optical Rotary Encoder Sales Market Forecast by Region (2024-2029)
- Figure 85. Global Absolute Optical Rotary Encoder Revenue Market Share Forecast by Region (2024-2029)
- Figure 86. Global Absolute Optical Rotary Encoder Sales Market Share Forecast by Type (2024-2029)
- Figure 87. Global Absolute Optical Rotary Encoder Revenue Market Share Forecast by Type (2024-2029)
- Figure 88. Global Absolute Optical Rotary Encoder Sales Market Share Forecast by Application (2024-2029)
- Figure 89. Global Absolute Optical Rotary Encoder Revenue Market Share Forecast by Application (2024-2029)



I would like to order

Product name: Global Absolute Optical Rotary Encoder Market Growth 2023-2029

Product link: https://marketpublishers.com/r/GF5C9E9337B9EN.html

Price: US\$ 3,660.00 (Single User License / Electronic Delivery)

If you want to order Corporate License or Hard Copy, please, contact our Customer

Service:

info@marketpublishers.com

Payment

To pay by Credit Card (Visa, MasterCard, American Express, PayPal), please, click button on product page https://marketpublishers.com/r/GF5C9E9337B9EN.html

To pay by Wire Transfer, please, fill in your contact details in the form below:

First name:	
Last name:	
Email:	
Company:	
Address:	
City:	
Zip code:	
Country:	
Tel:	
Fax:	
Your message:	
	**All fields are required
	Custumer signature

& Conditions at https://marketpublishers.com/docs/terms.html

Please, note that by ordering from marketpublishers.com you are agreeing to our Terms

To place an order via fax simply print this form, fill in the information below and fax the completed form to +44 20 7900 3970