

# Global 5-axis Milling Machine Market Growth 2023-2029

https://marketpublishers.com/r/G6BBF64C6B14EN.html

Date: June 2023

Pages: 112

Price: US\$ 3,660.00 (Single User License)

ID: G6BBF64C6B14EN

#### **Abstracts**

The report requires updating with new data and is sent in 48 hours after order is placed.

The global 5-axis Milling Machine market size is projected to grow from US\$ million in 2022 to US\$ million in 2029; it is expected to grow at a CAGR of % from 2023 to 2029.

United States market for 5-axis Milling Machine is estimated to increase from US\$ million in 2022 to US\$ million by 2029, at a CAGR of % from 2023 through 2029.

China market for 5-axis Milling Machine is estimated to increase from US\$ million in 2022 to US\$ million by 2029, at a CAGR of % from 2023 through 2029.

Europe market for 5-axis Milling Machine is estimated to increase from US\$ million in 2022 to US\$ million by 2029, at a CAGR of % from 2023 through 2029.

Global key 5-axis Milling Machine players cover DMG MORI, Haas Automation, Mazak, Okuma, Hurco, Doosan, Samsung, Hermle USA Inc. and Impro Industries USA, Inc., etc. In terms of revenue, the global two largest companies occupied for a share nearly % in 2022.

5-axis Milling Machine rely on a tool that moves in five different directions — X, Y, and Z, as well as A and B, around which the tool rotates. Using a 5-axis CNC machine lets operators approach a part from all directions in a single operation, eliminating the need to manually reposition the workpiece between operations.

LPI (LP Information)' newest research report, the "5-axis Milling Machine Industry Forecast" looks at past sales and reviews total world 5-axis Milling Machine sales in



2022, providing a comprehensive analysis by region and market sector of projected 5-axis Milling Machine sales for 2023 through 2029. With 5-axis Milling Machine sales broken down by region, market sector and sub-sector, this report provides a detailed analysis in US\$ millions of the world 5-axis Milling Machine industry.

This Insight Report provides a comprehensive analysis of the global 5-axis Milling Machine landscape and highlights key trends related to product segmentation, company formation, revenue, and market share, latest development, and M&A activity. This report also analyzes the strategies of leading global companies with a focus on 5-axis Milling Machine portfolios and capabilities, market entry strategies, market positions, and geographic footprints, to better understand these firms' unique position in an accelerating global 5-axis Milling Machine market.

This Insight Report evaluates the key market trends, drivers, and affecting factors shaping the global outlook for 5-axis Milling Machine and breaks down the forecast by type, by application, geography, and market size to highlight emerging pockets of opportunity. With a transparent methodology based on hundreds of bottom-up qualitative and quantitative market inputs, this study forecast offers a highly nuanced view of the current state and future trajectory in the global 5-axis Milling Machine.

This report presents a comprehensive overview, market shares, and growth opportunities of 5-axis Milling Machine market by product type, application, key manufacturers and key regions and countries.

manufacturers and key regions and countries.

Market Segmentation:

Segmentation by type

Fully Automatic

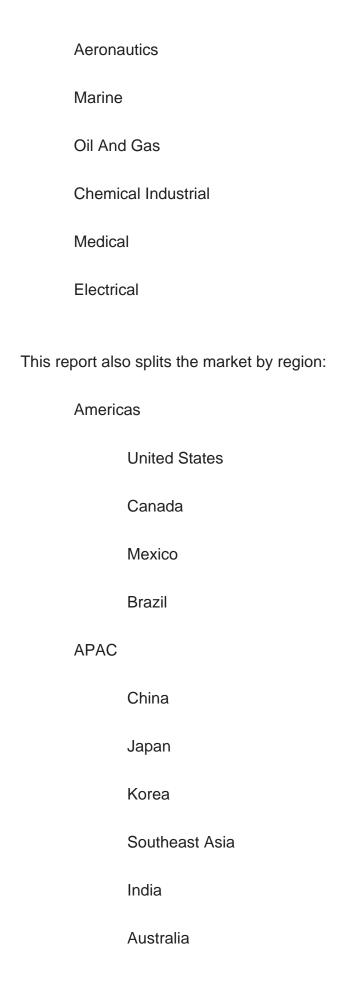
Semi Automatic

Segmentation by application

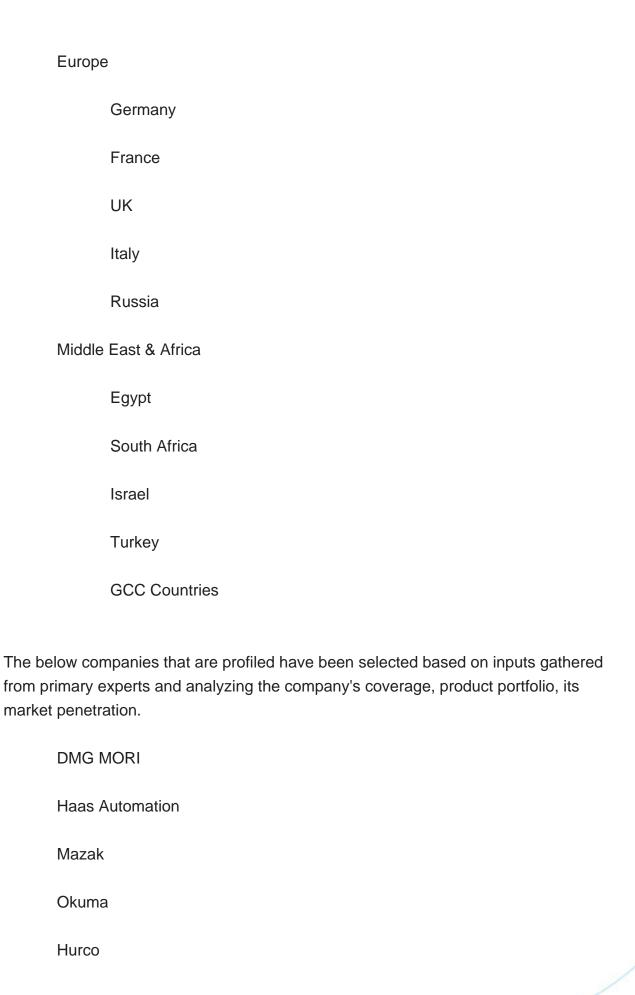
Mechanical Engineering

Automotive

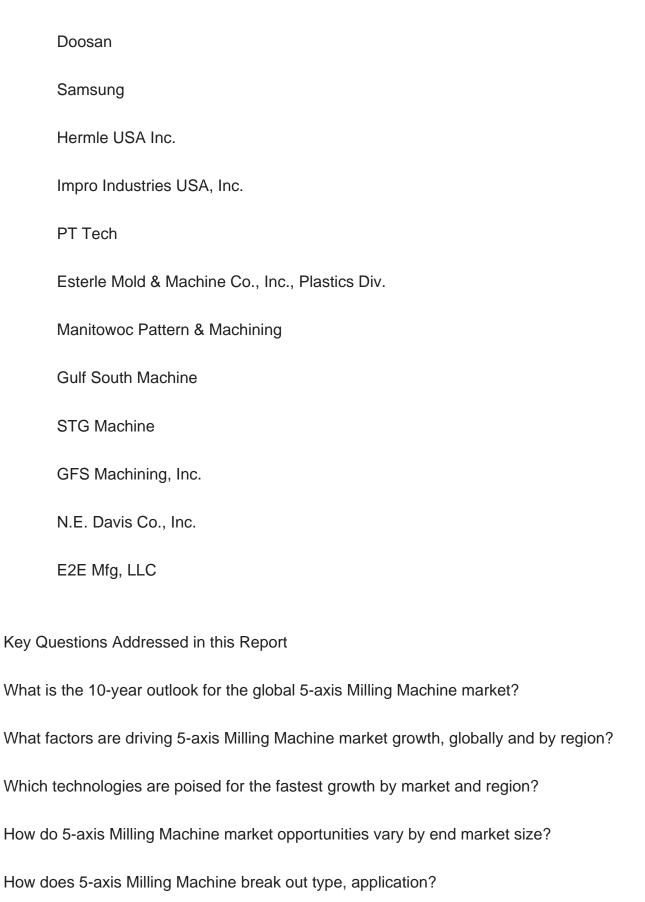












What are the influences of COVID-19 and Russia-Ukraine war?



#### **Contents**

#### 1 SCOPE OF THE REPORT

- 1.1 Market Introduction
- 1.2 Years Considered
- 1.3 Research Objectives
- 1.4 Market Research Methodology
- 1.5 Research Process and Data Source
- 1.6 Economic Indicators
- 1.7 Currency Considered
- 1.8 Market Estimation Caveats

#### **2 EXECUTIVE SUMMARY**

- 2.1 World Market Overview
- 2.1.1 Global 5-axis Milling Machine Annual Sales 2018-2029
- 2.1.2 World Current & Future Analysis for 5-axis Milling Machine by Geographic Region, 2018, 2022 & 2029
- 2.1.3 World Current & Future Analysis for 5-axis Milling Machine by Country/Region, 2018, 2022 & 2029
- 2.2 5-axis Milling Machine Segment by Type
  - 2.2.1 Fully Automatic
  - 2.2.2 Semi Automatic
- 2.3 5-axis Milling Machine Sales by Type
  - 2.3.1 Global 5-axis Milling Machine Sales Market Share by Type (2018-2023)
  - 2.3.2 Global 5-axis Milling Machine Revenue and Market Share by Type (2018-2023)
  - 2.3.3 Global 5-axis Milling Machine Sale Price by Type (2018-2023)
- 2.4 5-axis Milling Machine Segment by Application
  - 2.4.1 Mechanical Engineering
  - 2.4.2 Automotive
  - 2.4.3 Aeronautics
  - 2.4.4 Marine
  - 2.4.5 Oil And Gas
  - 2.4.6 Chemical Industrial
  - 2.4.7 Medical
  - 2.4.8 Electrical
- 2.5 5-axis Milling Machine Sales by Application
  - 2.5.1 Global 5-axis Milling Machine Sale Market Share by Application (2018-2023)



- 2.5.2 Global 5-axis Milling Machine Revenue and Market Share by Application (2018-2023)
- 2.5.3 Global 5-axis Milling Machine Sale Price by Application (2018-2023)

#### **3 GLOBAL 5-AXIS MILLING MACHINE BY COMPANY**

- 3.1 Global 5-axis Milling Machine Breakdown Data by Company
  - 3.1.1 Global 5-axis Milling Machine Annual Sales by Company (2018-2023)
  - 3.1.2 Global 5-axis Milling Machine Sales Market Share by Company (2018-2023)
- 3.2 Global 5-axis Milling Machine Annual Revenue by Company (2018-2023)
  - 3.2.1 Global 5-axis Milling Machine Revenue by Company (2018-2023)
  - 3.2.2 Global 5-axis Milling Machine Revenue Market Share by Company (2018-2023)
- 3.3 Global 5-axis Milling Machine Sale Price by Company
- 3.4 Key Manufacturers 5-axis Milling Machine Producing Area Distribution, Sales Area, Product Type
  - 3.4.1 Key Manufacturers 5-axis Milling Machine Product Location Distribution
  - 3.4.2 Players 5-axis Milling Machine Products Offered
- 3.5 Market Concentration Rate Analysis
  - 3.5.1 Competition Landscape Analysis
  - 3.5.2 Concentration Ratio (CR3, CR5 and CR10) & (2018-2023)
- 3.6 New Products and Potential Entrants
- 3.7 Mergers & Acquisitions, Expansion

# 4 WORLD HISTORIC REVIEW FOR 5-AXIS MILLING MACHINE BY GEOGRAPHIC REGION

- 4.1 World Historic 5-axis Milling Machine Market Size by Geographic Region (2018-2023)
  - 4.1.1 Global 5-axis Milling Machine Annual Sales by Geographic Region (2018-2023)
- 4.1.2 Global 5-axis Milling Machine Annual Revenue by Geographic Region (2018-2023)
- 4.2 World Historic 5-axis Milling Machine Market Size by Country/Region (2018-2023)
  - 4.2.1 Global 5-axis Milling Machine Annual Sales by Country/Region (2018-2023)
- 4.2.2 Global 5-axis Milling Machine Annual Revenue by Country/Region (2018-2023)
- 4.3 Americas 5-axis Milling Machine Sales Growth
- 4.4 APAC 5-axis Milling Machine Sales Growth
- 4.5 Europe 5-axis Milling Machine Sales Growth
- 4.6 Middle East & Africa 5-axis Milling Machine Sales Growth



#### **5 AMERICAS**

- 5.1 Americas 5-axis Milling Machine Sales by Country
  - 5.1.1 Americas 5-axis Milling Machine Sales by Country (2018-2023)
  - 5.1.2 Americas 5-axis Milling Machine Revenue by Country (2018-2023)
- 5.2 Americas 5-axis Milling Machine Sales by Type
- 5.3 Americas 5-axis Milling Machine Sales by Application
- 5.4 United States
- 5.5 Canada
- 5.6 Mexico
- 5.7 Brazil

#### 6 APAC

- 6.1 APAC 5-axis Milling Machine Sales by Region
  - 6.1.1 APAC 5-axis Milling Machine Sales by Region (2018-2023)
  - 6.1.2 APAC 5-axis Milling Machine Revenue by Region (2018-2023)
- 6.2 APAC 5-axis Milling Machine Sales by Type
- 6.3 APAC 5-axis Milling Machine Sales by Application
- 6.4 China
- 6.5 Japan
- 6.6 South Korea
- 6.7 Southeast Asia
- 6.8 India
- 6.9 Australia
- 6.10 China Taiwan

#### **7 EUROPE**

- 7.1 Europe 5-axis Milling Machine by Country
  - 7.1.1 Europe 5-axis Milling Machine Sales by Country (2018-2023)
  - 7.1.2 Europe 5-axis Milling Machine Revenue by Country (2018-2023)
- 7.2 Europe 5-axis Milling Machine Sales by Type
- 7.3 Europe 5-axis Milling Machine Sales by Application
- 7.4 Germany
- 7.5 France
- 7.6 UK
- 7.7 Italy
- 7.8 Russia



#### 8 MIDDLE EAST & AFRICA

- 8.1 Middle East & Africa 5-axis Milling Machine by Country
  - 8.1.1 Middle East & Africa 5-axis Milling Machine Sales by Country (2018-2023)
  - 8.1.2 Middle East & Africa 5-axis Milling Machine Revenue by Country (2018-2023)
- 8.2 Middle East & Africa 5-axis Milling Machine Sales by Type
- 8.3 Middle East & Africa 5-axis Milling Machine Sales by Application
- 8.4 Egypt
- 8.5 South Africa
- 8.6 Israel
- 8.7 Turkey
- 8.8 GCC Countries

#### 9 MARKET DRIVERS, CHALLENGES AND TRENDS

- 9.1 Market Drivers & Growth Opportunities
- 9.2 Market Challenges & Risks
- 9.3 Industry Trends

#### 10 MANUFACTURING COST STRUCTURE ANALYSIS

- 10.1 Raw Material and Suppliers
- 10.2 Manufacturing Cost Structure Analysis of 5-axis Milling Machine
- 10.3 Manufacturing Process Analysis of 5-axis Milling Machine
- 10.4 Industry Chain Structure of 5-axis Milling Machine

#### 11 MARKETING, DISTRIBUTORS AND CUSTOMER

- 11.1 Sales Channel
  - 11.1.1 Direct Channels
- 11.1.2 Indirect Channels
- 11.2 5-axis Milling Machine Distributors
- 11.3 5-axis Milling Machine Customer

# 12 WORLD FORECAST REVIEW FOR 5-AXIS MILLING MACHINE BY GEOGRAPHIC REGION

12.1 Global 5-axis Milling Machine Market Size Forecast by Region



- 12.1.1 Global 5-axis Milling Machine Forecast by Region (2024-2029)
- 12.1.2 Global 5-axis Milling Machine Annual Revenue Forecast by Region (2024-2029)
- 12.2 Americas Forecast by Country
- 12.3 APAC Forecast by Region
- 12.4 Europe Forecast by Country
- 12.5 Middle East & Africa Forecast by Country
- 12.6 Global 5-axis Milling Machine Forecast by Type
- 12.7 Global 5-axis Milling Machine Forecast by Application

#### 13 KEY PLAYERS ANALYSIS

- 13.1 DMG MORI
  - 13.1.1 DMG MORI Company Information
  - 13.1.2 DMG MORI 5-axis Milling Machine Product Portfolios and Specifications
- 13.1.3 DMG MORI 5-axis Milling Machine Sales, Revenue, Price and Gross Margin (2018-2023)
  - 13.1.4 DMG MORI Main Business Overview
  - 13.1.5 DMG MORI Latest Developments
- 13.2 Haas Automation
  - 13.2.1 Haas Automation Company Information
  - 13.2.2 Haas Automation 5-axis Milling Machine Product Portfolios and Specifications
- 13.2.3 Haas Automation 5-axis Milling Machine Sales, Revenue, Price and Gross Margin (2018-2023)
  - 13.2.4 Haas Automation Main Business Overview
  - 13.2.5 Haas Automation Latest Developments
- 13.3 Mazak
  - 13.3.1 Mazak Company Information
  - 13.3.2 Mazak 5-axis Milling Machine Product Portfolios and Specifications
- 13.3.3 Mazak 5-axis Milling Machine Sales, Revenue, Price and Gross Margin (2018-2023)
  - 13.3.4 Mazak Main Business Overview
  - 13.3.5 Mazak Latest Developments
- 13.4 Okuma
  - 13.4.1 Okuma Company Information
  - 13.4.2 Okuma 5-axis Milling Machine Product Portfolios and Specifications
- 13.4.3 Okuma 5-axis Milling Machine Sales, Revenue, Price and Gross Margin (2018-2023)
  - 13.4.4 Okuma Main Business Overview
  - 13.4.5 Okuma Latest Developments



- 13.5 Hurco
  - 13.5.1 Hurco Company Information
  - 13.5.2 Hurco 5-axis Milling Machine Product Portfolios and Specifications
- 13.5.3 Hurco 5-axis Milling Machine Sales, Revenue, Price and Gross Margin (2018-2023)
  - 13.5.4 Hurco Main Business Overview
  - 13.5.5 Hurco Latest Developments
- 13.6 Doosan
  - 13.6.1 Doosan Company Information
  - 13.6.2 Doosan 5-axis Milling Machine Product Portfolios and Specifications
- 13.6.3 Doosan 5-axis Milling Machine Sales, Revenue, Price and Gross Margin (2018-2023)
  - 13.6.4 Doosan Main Business Overview
  - 13.6.5 Doosan Latest Developments
- 13.7 Samsung
  - 13.7.1 Samsung Company Information
  - 13.7.2 Samsung 5-axis Milling Machine Product Portfolios and Specifications
- 13.7.3 Samsung 5-axis Milling Machine Sales, Revenue, Price and Gross Margin (2018-2023)
  - 13.7.4 Samsung Main Business Overview
  - 13.7.5 Samsung Latest Developments
- 13.8 Hermle USA Inc.
  - 13.8.1 Hermle USA Inc. Company Information
  - 13.8.2 Hermle USA Inc. 5-axis Milling Machine Product Portfolios and Specifications
- 13.8.3 Hermle USA Inc. 5-axis Milling Machine Sales, Revenue, Price and Gross Margin (2018-2023)
  - 13.8.4 Hermle USA Inc. Main Business Overview
  - 13.8.5 Hermle USA Inc. Latest Developments
- 13.9 Impro Industries USA, Inc.
  - 13.9.1 Impro Industries USA, Inc. Company Information
- 13.9.2 Impro Industries USA, Inc. 5-axis Milling Machine Product Portfolios and Specifications
- 13.9.3 Impro Industries USA, Inc. 5-axis Milling Machine Sales, Revenue, Price and Gross Margin (2018-2023)
  - 13.9.4 Impro Industries USA, Inc. Main Business Overview
  - 13.9.5 Impro Industries USA, Inc. Latest Developments
- 13.10 PT Tech
  - 13.10.1 PT Tech Company Information
- 13.10.2 PT Tech 5-axis Milling Machine Product Portfolios and Specifications



- 13.10.3 PT Tech 5-axis Milling Machine Sales, Revenue, Price and Gross Margin (2018-2023)
  - 13.10.4 PT Tech Main Business Overview
  - 13.10.5 PT Tech Latest Developments
- 13.11 Esterle Mold & Machine Co., Inc., Plastics Div.
- 13.11.1 Esterle Mold & Machine Co., Inc., Plastics Div. Company Information
- 13.11.2 Esterle Mold & Machine Co., Inc., Plastics Div. 5-axis Milling Machine Product Portfolios and Specifications
- 13.11.3 Esterle Mold & Machine Co., Inc., Plastics Div. 5-axis Milling Machine Sales, Revenue, Price and Gross Margin (2018-2023)
  - 13.11.4 Esterle Mold & Machine Co., Inc., Plastics Div. Main Business Overview
- 13.11.5 Esterle Mold & Machine Co., Inc., Plastics Div. Latest Developments
- 13.12 Manitowoc Pattern & Machining
  - 13.12.1 Manitowoc Pattern & Machining Company Information
- 13.12.2 Manitowoc Pattern & Machining 5-axis Milling Machine Product Portfolios and Specifications
- 13.12.3 Manitowoc Pattern & Machining 5-axis Milling Machine Sales, Revenue, Price and Gross Margin (2018-2023)
  - 13.12.4 Manitowoc Pattern & Machining Main Business Overview
  - 13.12.5 Manitowoc Pattern & Machining Latest Developments
- 13.13 Gulf South Machine
  - 13.13.1 Gulf South Machine Company Information
- 13.13.2 Gulf South Machine 5-axis Milling Machine Product Portfolios and Specifications
- 13.13.3 Gulf South Machine 5-axis Milling Machine Sales, Revenue, Price and Gross Margin (2018-2023)
  - 13.13.4 Gulf South Machine Main Business Overview
  - 13.13.5 Gulf South Machine Latest Developments
- 13.14 STG Machine
  - 13.14.1 STG Machine Company Information
  - 13.14.2 STG Machine 5-axis Milling Machine Product Portfolios and Specifications
- 13.14.3 STG Machine 5-axis Milling Machine Sales, Revenue, Price and Gross Margin (2018-2023)
  - 13.14.4 STG Machine Main Business Overview
  - 13.14.5 STG Machine Latest Developments
- 13.15 GFS Machining, Inc.
  - 13.15.1 GFS Machining, Inc. Company Information
- 13.15.2 GFS Machining, Inc. 5-axis Milling Machine Product Portfolios and Specifications



- 13.15.3 GFS Machining, Inc. 5-axis Milling Machine Sales, Revenue, Price and Gross Margin (2018-2023)
  - 13.15.4 GFS Machining, Inc. Main Business Overview
  - 13.15.5 GFS Machining, Inc. Latest Developments
- 13.16 N.E. Davis Co., Inc.
  - 13.16.1 N.E. Davis Co., Inc. Company Information
- 13.16.2 N.E. Davis Co., Inc. 5-axis Milling Machine Product Portfolios and Specifications
- 13.16.3 N.E. Davis Co., Inc. 5-axis Milling Machine Sales, Revenue, Price and Gross Margin (2018-2023)
  - 13.16.4 N.E. Davis Co., Inc. Main Business Overview
  - 13.16.5 N.E. Davis Co., Inc. Latest Developments
- 13.17 E2E Mfg, LLC
  - 13.17.1 E2E Mfg, LLC Company Information
  - 13.17.2 E2E Mfg, LLC 5-axis Milling Machine Product Portfolios and Specifications
- 13.17.3 E2E Mfg, LLC 5-axis Milling Machine Sales, Revenue, Price and Gross Margin (2018-2023)
  - 13.17.4 E2E Mfg, LLC Main Business Overview
  - 13.17.5 E2E Mfg, LLC Latest Developments

#### 14 RESEARCH FINDINGS AND CONCLUSION



#### **List Of Tables**

#### LIST OF TABLES

- Table 1. 5-axis Milling Machine Annual Sales CAGR by Geographic Region (2018, 2022 & 2029) & (\$ millions)
- Table 2. 5-axis Milling Machine Annual Sales CAGR by Country/Region (2018, 2022 & 2029) & (\$ millions)
- Table 3. Major Players of Fully Automatic
- Table 4. Major Players of Semi Automatic
- Table 5. Global 5-axis Milling Machine Sales by Type (2018-2023) & (K Units)
- Table 6. Global 5-axis Milling Machine Sales Market Share by Type (2018-2023)
- Table 7. Global 5-axis Milling Machine Revenue by Type (2018-2023) & (\$ million)
- Table 8. Global 5-axis Milling Machine Revenue Market Share by Type (2018-2023)
- Table 9. Global 5-axis Milling Machine Sale Price by Type (2018-2023) & (US\$/Unit)
- Table 10. Global 5-axis Milling Machine Sales by Application (2018-2023) & (K Units)
- Table 11. Global 5-axis Milling Machine Sales Market Share by Application (2018-2023)
- Table 12. Global 5-axis Milling Machine Revenue by Application (2018-2023)
- Table 13. Global 5-axis Milling Machine Revenue Market Share by Application (2018-2023)
- Table 14. Global 5-axis Milling Machine Sale Price by Application (2018-2023) & (US\$/Unit)
- Table 15. Global 5-axis Milling Machine Sales by Company (2018-2023) & (K Units)
- Table 16. Global 5-axis Milling Machine Sales Market Share by Company (2018-2023)
- Table 17. Global 5-axis Milling Machine Revenue by Company (2018-2023) (\$ Millions)
- Table 18. Global 5-axis Milling Machine Revenue Market Share by Company (2018-2023)
- Table 19. Global 5-axis Milling Machine Sale Price by Company (2018-2023) & (US\$/Unit)
- Table 20. Key Manufacturers 5-axis Milling Machine Producing Area Distribution and Sales Area
- Table 21. Players 5-axis Milling Machine Products Offered
- Table 22. 5-axis Milling Machine Concentration Ratio (CR3, CR5 and CR10) & (2018-2023)
- Table 23. New Products and Potential Entrants
- Table 24. Mergers & Acquisitions, Expansion
- Table 25. Global 5-axis Milling Machine Sales by Geographic Region (2018-2023) & (K Units)
- Table 26. Global 5-axis Milling Machine Sales Market Share Geographic Region



(2018-2023)

- Table 27. Global 5-axis Milling Machine Revenue by Geographic Region (2018-2023) & (\$ millions)
- Table 28. Global 5-axis Milling Machine Revenue Market Share by Geographic Region (2018-2023)
- Table 29. Global 5-axis Milling Machine Sales by Country/Region (2018-2023) & (K Units)
- Table 30. Global 5-axis Milling Machine Sales Market Share by Country/Region (2018-2023)
- Table 31. Global 5-axis Milling Machine Revenue by Country/Region (2018-2023) & (\$ millions)
- Table 32. Global 5-axis Milling Machine Revenue Market Share by Country/Region (2018-2023)
- Table 33. Americas 5-axis Milling Machine Sales by Country (2018-2023) & (K Units)
- Table 34. Americas 5-axis Milling Machine Sales Market Share by Country (2018-2023)
- Table 35. Americas 5-axis Milling Machine Revenue by Country (2018-2023) & (\$ Millions)
- Table 36. Americas 5-axis Milling Machine Revenue Market Share by Country (2018-2023)
- Table 37. Americas 5-axis Milling Machine Sales by Type (2018-2023) & (K Units)
- Table 38. Americas 5-axis Milling Machine Sales by Application (2018-2023) & (K Units)
- Table 39. APAC 5-axis Milling Machine Sales by Region (2018-2023) & (K Units)
- Table 40. APAC 5-axis Milling Machine Sales Market Share by Region (2018-2023)
- Table 41. APAC 5-axis Milling Machine Revenue by Region (2018-2023) & (\$ Millions)
- Table 42. APAC 5-axis Milling Machine Revenue Market Share by Region (2018-2023)
- Table 43. APAC 5-axis Milling Machine Sales by Type (2018-2023) & (K Units)
- Table 44. APAC 5-axis Milling Machine Sales by Application (2018-2023) & (K Units)
- Table 45. Europe 5-axis Milling Machine Sales by Country (2018-2023) & (K Units)
- Table 46. Europe 5-axis Milling Machine Sales Market Share by Country (2018-2023)
- Table 47. Europe 5-axis Milling Machine Revenue by Country (2018-2023) & (\$ Millions)
- Table 48. Europe 5-axis Milling Machine Revenue Market Share by Country (2018-2023)
- Table 49. Europe 5-axis Milling Machine Sales by Type (2018-2023) & (K Units)
- Table 50. Europe 5-axis Milling Machine Sales by Application (2018-2023) & (K Units)
- Table 51. Middle East & Africa 5-axis Milling Machine Sales by Country (2018-2023) & (K Units)
- Table 52. Middle East & Africa 5-axis Milling Machine Sales Market Share by Country (2018-2023)
- Table 53. Middle East & Africa 5-axis Milling Machine Revenue by Country (2018-2023)



& (\$ Millions)

Table 54. Middle East & Africa 5-axis Milling Machine Revenue Market Share by Country (2018-2023)

Table 55. Middle East & Africa 5-axis Milling Machine Sales by Type (2018-2023) & (K Units)

Table 56. Middle East & Africa 5-axis Milling Machine Sales by Application (2018-2023) & (K Units)

Table 57. Key Market Drivers & Growth Opportunities of 5-axis Milling Machine

Table 58. Key Market Challenges & Risks of 5-axis Milling Machine

Table 59. Key Industry Trends of 5-axis Milling Machine

Table 60. 5-axis Milling Machine Raw Material

Table 61. Key Suppliers of Raw Materials

Table 62. 5-axis Milling Machine Distributors List

Table 63. 5-axis Milling Machine Customer List

Table 64. Global 5-axis Milling Machine Sales Forecast by Region (2024-2029) & (K Units)

Table 65. Global 5-axis Milling Machine Revenue Forecast by Region (2024-2029) & (\$ millions)

Table 66. Americas 5-axis Milling Machine Sales Forecast by Country (2024-2029) & (K Units)

Table 67. Americas 5-axis Milling Machine Revenue Forecast by Country (2024-2029) & (\$ millions)

Table 68. APAC 5-axis Milling Machine Sales Forecast by Region (2024-2029) & (K Units)

Table 69. APAC 5-axis Milling Machine Revenue Forecast by Region (2024-2029) & (\$ millions)

Table 70. Europe 5-axis Milling Machine Sales Forecast by Country (2024-2029) & (K Units)

Table 71. Europe 5-axis Milling Machine Revenue Forecast by Country (2024-2029) & (\$ millions)

Table 72. Middle East & Africa 5-axis Milling Machine Sales Forecast by Country (2024-2029) & (K Units)

Table 73. Middle East & Africa 5-axis Milling Machine Revenue Forecast by Country (2024-2029) & (\$ millions)

Table 74. Global 5-axis Milling Machine Sales Forecast by Type (2024-2029) & (K Units)

Table 75. Global 5-axis Milling Machine Revenue Forecast by Type (2024-2029) & (\$ Millions)

Table 76. Global 5-axis Milling Machine Sales Forecast by Application (2024-2029) & (K



Units)

Table 77. Global 5-axis Milling Machine Revenue Forecast by Application (2024-2029) & (\$ Millions)

Table 78. DMG MORI Basic Information, 5-axis Milling Machine Manufacturing Base, Sales Area and Its Competitors

Table 79. DMG MORI 5-axis Milling Machine Product Portfolios and Specifications

Table 80. DMG MORI 5-axis Milling Machine Sales (K Units), Revenue (\$ Million), Price (US\$/Unit) and Gross Margin (2018-2023)

Table 81. DMG MORI Main Business

Table 82. DMG MORI Latest Developments

Table 83. Haas Automation Basic Information, 5-axis Milling Machine Manufacturing

Base, Sales Area and Its Competitors

Table 84. Haas Automation 5-axis Milling Machine Product Portfolios and Specifications

Table 85. Haas Automation 5-axis Milling Machine Sales (K Units), Revenue (\$ Million),

Price (US\$/Unit) and Gross Margin (2018-2023)

Table 86. Haas Automation Main Business

Table 87. Haas Automation Latest Developments

Table 88. Mazak Basic Information, 5-axis Milling Machine Manufacturing Base, Sales Area and Its Competitors

Table 89. Mazak 5-axis Milling Machine Product Portfolios and Specifications

Table 90. Mazak 5-axis Milling Machine Sales (K Units), Revenue (\$ Million), Price (US\$/Unit) and Gross Margin (2018-2023)

Table 91. Mazak Main Business

Table 92. Mazak Latest Developments

Table 93. Okuma Basic Information, 5-axis Milling Machine Manufacturing Base, Sales Area and Its Competitors

Table 94. Okuma 5-axis Milling Machine Product Portfolios and Specifications

Table 95. Okuma 5-axis Milling Machine Sales (K Units), Revenue (\$ Million), Price (US\$/Unit) and Gross Margin (2018-2023)

Table 96. Okuma Main Business

Table 97. Okuma Latest Developments

Table 98. Hurco Basic Information, 5-axis Milling Machine Manufacturing Base, Sales Area and Its Competitors

Table 99. Hurco 5-axis Milling Machine Product Portfolios and Specifications

Table 100. Hurco 5-axis Milling Machine Sales (K Units), Revenue (\$ Million), Price (US\$/Unit) and Gross Margin (2018-2023)

Table 101. Hurco Main Business

Table 102. Hurco Latest Developments

Table 103. Doosan Basic Information, 5-axis Milling Machine Manufacturing Base,



Sales Area and Its Competitors

Table 104. Doosan 5-axis Milling Machine Product Portfolios and Specifications

Table 105. Doosan 5-axis Milling Machine Sales (K Units), Revenue (\$ Million), Price

(US\$/Unit) and Gross Margin (2018-2023)

Table 106. Doosan Main Business

Table 107. Doosan Latest Developments

Table 108. Samsung Basic Information, 5-axis Milling Machine Manufacturing Base,

Sales Area and Its Competitors

Table 109. Samsung 5-axis Milling Machine Product Portfolios and Specifications

Table 110. Samsung 5-axis Milling Machine Sales (K Units), Revenue (\$ Million), Price

(US\$/Unit) and Gross Margin (2018-2023)

Table 111. Samsung Main Business

Table 112. Samsung Latest Developments

Table 113. Hermle USA Inc. Basic Information, 5-axis Milling Machine Manufacturing

Base, Sales Area and Its Competitors

Table 114. Hermle USA Inc. 5-axis Milling Machine Product Portfolios and

Specifications

Table 115. Hermle USA Inc. 5-axis Milling Machine Sales (K Units), Revenue (\$ Million),

Price (US\$/Unit) and Gross Margin (2018-2023)

Table 116. Hermle USA Inc. Main Business

Table 117. Hermle USA Inc. Latest Developments

Table 118. Impro Industries USA, Inc. Basic Information, 5-axis Milling Machine

Manufacturing Base, Sales Area and Its Competitors

Table 119. Impro Industries USA, Inc. 5-axis Milling Machine Product Portfolios and

Specifications

Table 120. Impro Industries USA, Inc. 5-axis Milling Machine Sales (K Units), Revenue

(\$ Million), Price (US\$/Unit) and Gross Margin (2018-2023)

Table 121. Impro Industries USA, Inc. Main Business

Table 122. Impro Industries USA, Inc. Latest Developments

Table 123. PT Tech Basic Information, 5-axis Milling Machine Manufacturing Base,

Sales Area and Its Competitors

Table 124. PT Tech 5-axis Milling Machine Product Portfolios and Specifications

Table 125. PT Tech 5-axis Milling Machine Sales (K Units), Revenue (\$ Million), Price

(US\$/Unit) and Gross Margin (2018-2023)

Table 126. PT Tech Main Business

Table 127. PT Tech Latest Developments

Table 128. Esterle Mold & Machine Co., Inc., Plastics Div. Basic Information, 5-axis

Milling Machine Manufacturing Base, Sales Area and Its Competitors

Table 129. Esterle Mold & Machine Co., Inc., Plastics Div. 5-axis Milling Machine



**Product Portfolios and Specifications** 

Table 130. Esterle Mold & Machine Co., Inc., Plastics Div. 5-axis Milling Machine Sales

(K Units), Revenue (\$ Million), Price (US\$/Unit) and Gross Margin (2018-2023)

Table 131. Esterle Mold & Machine Co., Inc., Plastics Div. Main Business

Table 132. Esterle Mold & Machine Co., Inc., Plastics Div. Latest Developments

Table 133. Manitowoc Pattern & Machining Basic Information, 5-axis Milling Machine

Manufacturing Base, Sales Area and Its Competitors

Table 134. Manitowoc Pattern & Machining 5-axis Milling Machine Product Portfolios and Specifications

Table 135. Manitowoc Pattern & Machining 5-axis Milling Machine Sales (K Units),

Revenue (\$ Million), Price (US\$/Unit) and Gross Margin (2018-2023)

Table 136. Manitowoc Pattern & Machining Main Business

Table 137. Manitowoc Pattern & Machining Latest Developments

Table 138. Gulf South Machine Basic Information, 5-axis Milling Machine Manufacturing

Base, Sales Area and Its Competitors

Table 139. Gulf South Machine 5-axis Milling Machine Product Portfolios and

Specifications

Table 140. Gulf South Machine 5-axis Milling Machine Sales (K Units), Revenue (\$

Million), Price (US\$/Unit) and Gross Margin (2018-2023)

Table 141. Gulf South Machine Main Business

Table 142. Gulf South Machine Latest Developments

Table 143. STG Machine Basic Information, 5-axis Milling Machine Manufacturing Base,

Sales Area and Its Competitors

Table 144. STG Machine 5-axis Milling Machine Product Portfolios and Specifications

Table 145. STG Machine 5-axis Milling Machine Sales (K Units), Revenue (\$ Million),

Price (US\$/Unit) and Gross Margin (2018-2023)

Table 146. STG Machine Main Business

Table 147. STG Machine Latest Developments

Table 148. GFS Machining, Inc. Basic Information, 5-axis Milling Machine

Manufacturing Base, Sales Area and Its Competitors

Table 149. GFS Machining, Inc. 5-axis Milling Machine Product Portfolios and

Specifications

Table 150. GFS Machining, Inc. 5-axis Milling Machine Sales (K Units), Revenue (\$

Million), Price (US\$/Unit) and Gross Margin (2018-2023)

Table 151. GFS Machining, Inc. Main Business

Table 152. GFS Machining, Inc. Latest Developments

Table 153. N.E. Davis Co., Inc. Basic Information, 5-axis Milling Machine Manufacturing

Base, Sales Area and Its Competitors

Table 154. N.E. Davis Co., Inc. 5-axis Milling Machine Product Portfolios and



#### Specifications

Table 155. N.E. Davis Co., Inc. 5-axis Milling Machine Sales (K Units), Revenue (\$

Million), Price (US\$/Unit) and Gross Margin (2018-2023)

Table 156. N.E. Davis Co., Inc. Main Business

Table 157. N.E. Davis Co., Inc. Latest Developments

Table 158. E2E Mfg, LLC Basic Information, 5-axis Milling Machine Manufacturing

Base, Sales Area and Its Competitors

Table 159. E2E Mfg, LLC 5-axis Milling Machine Product Portfolios and Specifications

Table 160. E2E Mfg, LLC 5-axis Milling Machine Sales (K Units), Revenue (\$ Million),

Price (US\$/Unit) and Gross Margin (2018-2023)

Table 161. E2E Mfg, LLC Main Business

Table 162. E2E Mfg, LLC Latest Developments



### **List Of Figures**

#### LIST OF FIGURES

- Figure 1. Picture of 5-axis Milling Machine
- Figure 2. 5-axis Milling Machine Report Years Considered
- Figure 3. Research Objectives
- Figure 4. Research Methodology
- Figure 5. Research Process and Data Source
- Figure 6. Global 5-axis Milling Machine Sales Growth Rate 2018-2029 (K Units)
- Figure 7. Global 5-axis Milling Machine Revenue Growth Rate 2018-2029 (\$ Millions)
- Figure 8. 5-axis Milling Machine Sales by Region (2018, 2022 & 2029) & (\$ Millions)
- Figure 9. Product Picture of Fully Automatic
- Figure 10. Product Picture of Semi Automatic
- Figure 11. Global 5-axis Milling Machine Sales Market Share by Type in 2022
- Figure 12. Global 5-axis Milling Machine Revenue Market Share by Type (2018-2023)
- Figure 13. 5-axis Milling Machine Consumed in Mechanical Engineering
- Figure 14. Global 5-axis Milling Machine Market: Mechanical Engineering (2018-2023) & (K Units)
- Figure 15. 5-axis Milling Machine Consumed in Automotive
- Figure 16. Global 5-axis Milling Machine Market: Automotive (2018-2023) & (K Units)
- Figure 17. 5-axis Milling Machine Consumed in Aeronautics
- Figure 18. Global 5-axis Milling Machine Market: Aeronautics (2018-2023) & (K Units)
- Figure 19. 5-axis Milling Machine Consumed in Marine
- Figure 20. Global 5-axis Milling Machine Market: Marine (2018-2023) & (K Units)
- Figure 21. 5-axis Milling Machine Consumed in Oil And Gas
- Figure 22. Global 5-axis Milling Machine Market: Oil And Gas (2018-2023) & (K Units)
- Figure 23. 5-axis Milling Machine Consumed in Chemical Industrial
- Figure 24. Global 5-axis Milling Machine Market: Chemical Industrial (2018-2023) & (K Units)
- Figure 25. 5-axis Milling Machine Consumed in Medical
- Figure 26. Global 5-axis Milling Machine Market: Medical (2018-2023) & (K Units)
- Figure 27. 5-axis Milling Machine Consumed in Electrical
- Figure 28. Global 5-axis Milling Machine Market: Electrical (2018-2023) & (K Units)
- Figure 29. Global 5-axis Milling Machine Sales Market Share by Application (2022)
- Figure 30. Global 5-axis Milling Machine Revenue Market Share by Application in 2022
- Figure 31. 5-axis Milling Machine Sales Market by Company in 2022 (K Units)
- Figure 32. Global 5-axis Milling Machine Sales Market Share by Company in 2022
- Figure 33. 5-axis Milling Machine Revenue Market by Company in 2022 (\$ Million)



Figure 34. Global 5-axis Milling Machine Revenue Market Share by Company in 2022

Figure 35. Global 5-axis Milling Machine Sales Market Share by Geographic Region (2018-2023)

Figure 36. Global 5-axis Milling Machine Revenue Market Share by Geographic Region in 2022

Figure 37. Americas 5-axis Milling Machine Sales 2018-2023 (K Units)

Figure 38. Americas 5-axis Milling Machine Revenue 2018-2023 (\$ Millions)

Figure 39. APAC 5-axis Milling Machine Sales 2018-2023 (K Units)

Figure 40. APAC 5-axis Milling Machine Revenue 2018-2023 (\$ Millions)

Figure 41. Europe 5-axis Milling Machine Sales 2018-2023 (K Units)

Figure 42. Europe 5-axis Milling Machine Revenue 2018-2023 (\$ Millions)

Figure 43. Middle East & Africa 5-axis Milling Machine Sales 2018-2023 (K Units)

Figure 44. Middle East & Africa 5-axis Milling Machine Revenue 2018-2023 (\$ Millions)

Figure 45. Americas 5-axis Milling Machine Sales Market Share by Country in 2022

Figure 46. Americas 5-axis Milling Machine Revenue Market Share by Country in 2022

Figure 47. Americas 5-axis Milling Machine Sales Market Share by Type (2018-2023)

Figure 48. Americas 5-axis Milling Machine Sales Market Share by Application (2018-2023)

Figure 49. United States 5-axis Milling Machine Revenue Growth 2018-2023 (\$ Millions)

Figure 50. Canada 5-axis Milling Machine Revenue Growth 2018-2023 (\$ Millions)

Figure 51. Mexico 5-axis Milling Machine Revenue Growth 2018-2023 (\$ Millions)

Figure 52. Brazil 5-axis Milling Machine Revenue Growth 2018-2023 (\$ Millions)

Figure 53. APAC 5-axis Milling Machine Sales Market Share by Region in 2022

Figure 54. APAC 5-axis Milling Machine Revenue Market Share by Regions in 2022

Figure 55. APAC 5-axis Milling Machine Sales Market Share by Type (2018-2023)

Figure 56. APAC 5-axis Milling Machine Sales Market Share by Application (2018-2023)

Figure 57. China 5-axis Milling Machine Revenue Growth 2018-2023 (\$ Millions)

Figure 58. Japan 5-axis Milling Machine Revenue Growth 2018-2023 (\$ Millions)

Figure 59. South Korea 5-axis Milling Machine Revenue Growth 2018-2023 (\$ Millions)

Figure 60. Southeast Asia 5-axis Milling Machine Revenue Growth 2018-2023 (\$ Millions)

Figure 61. India 5-axis Milling Machine Revenue Growth 2018-2023 (\$ Millions)

Figure 62. Australia 5-axis Milling Machine Revenue Growth 2018-2023 (\$ Millions)

Figure 63. China Taiwan 5-axis Milling Machine Revenue Growth 2018-2023 (\$ Millions)

Figure 64. Europe 5-axis Milling Machine Sales Market Share by Country in 2022

Figure 65. Europe 5-axis Milling Machine Revenue Market Share by Country in 2022

Figure 66. Europe 5-axis Milling Machine Sales Market Share by Type (2018-2023)

Figure 67. Europe 5-axis Milling Machine Sales Market Share by Application (2018-2023)



- Figure 68. Germany 5-axis Milling Machine Revenue Growth 2018-2023 (\$ Millions)
- Figure 69. France 5-axis Milling Machine Revenue Growth 2018-2023 (\$ Millions)
- Figure 70. UK 5-axis Milling Machine Revenue Growth 2018-2023 (\$ Millions)
- Figure 71. Italy 5-axis Milling Machine Revenue Growth 2018-2023 (\$ Millions)
- Figure 72. Russia 5-axis Milling Machine Revenue Growth 2018-2023 (\$ Millions)
- Figure 73. Middle East & Africa 5-axis Milling Machine Sales Market Share by Country in 2022
- Figure 74. Middle East & Africa 5-axis Milling Machine Revenue Market Share by Country in 2022
- Figure 75. Middle East & Africa 5-axis Milling Machine Sales Market Share by Type (2018-2023)
- Figure 76. Middle East & Africa 5-axis Milling Machine Sales Market Share by Application (2018-2023)
- Figure 77. Egypt 5-axis Milling Machine Revenue Growth 2018-2023 (\$ Millions)
- Figure 78. South Africa 5-axis Milling Machine Revenue Growth 2018-2023 (\$ Millions)
- Figure 79. Israel 5-axis Milling Machine Revenue Growth 2018-2023 (\$ Millions)
- Figure 80. Turkey 5-axis Milling Machine Revenue Growth 2018-2023 (\$ Millions)
- Figure 81. GCC Country 5-axis Milling Machine Revenue Growth 2018-2023 (\$ Millions)
- Figure 82. Manufacturing Cost Structure Analysis of 5-axis Milling Machine in 2022
- Figure 83. Manufacturing Process Analysis of 5-axis Milling Machine
- Figure 84. Industry Chain Structure of 5-axis Milling Machine
- Figure 85. Channels of Distribution
- Figure 86. Global 5-axis Milling Machine Sales Market Forecast by Region (2024-2029)
- Figure 87. Global 5-axis Milling Machine Revenue Market Share Forecast by Region (2024-2029)
- Figure 88. Global 5-axis Milling Machine Sales Market Share Forecast by Type (2024-2029)
- Figure 89. Global 5-axis Milling Machine Revenue Market Share Forecast by Type (2024-2029)
- Figure 90. Global 5-axis Milling Machine Sales Market Share Forecast by Application (2024-2029)
- Figure 91. Global 5-axis Milling Machine Revenue Market Share Forecast by Application (2024-2029)



#### I would like to order

Product name: Global 5-axis Milling Machine Market Growth 2023-2029
Product link: <a href="https://marketpublishers.com/r/G6BBF64C6B14EN.html">https://marketpublishers.com/r/G6BBF64C6B14EN.html</a>

Price: US\$ 3,660.00 (Single User License / Electronic Delivery)

If you want to order Corporate License or Hard Copy, please, contact our Customer

Service:

info@marketpublishers.com

### **Payment**

To pay by Credit Card (Visa, MasterCard, American Express, PayPal), please, click button on product page <a href="https://marketpublishers.com/r/G6BBF64C6B14EN.html">https://marketpublishers.com/r/G6BBF64C6B14EN.html</a>

To pay by Wire Transfer, please, fill in your contact details in the form below:

First name:	
Last name:	
Email:	
Company:	
Address:	
City:	
Zip code:	
Country:	
Tel:	
Fax:	
Your message:	
	**All fields are required
	Custumer signature

Please, note that by ordering from marketpublishers.com you are agreeing to our Terms & Conditions at <a href="https://marketpublishers.com/docs/terms.html">https://marketpublishers.com/docs/terms.html</a>

To place an order via fax simply print this form, fill in the information below and fax the completed form to +44 20 7900 3970