

Global 3D Printing Plastic Filament Material Market Growth 2024-2030

https://marketpublishers.com/r/G41607D3EE42EN.html

Date: August 2024

Pages: 204

Price: US\$ 3,660.00 (Single User License)

ID: G41607D3EE42EN

Abstracts

The report requires updating with new data and is sent in 48 hours after order is placed.

3D printing plastic filament material refers to plastic materials used for 3D printers to print objects. Common 3D printing plastic consumables include PLA, ABS, PET (PETG) and other materials.

The global 3D Printing Plastic Filament Material market size is projected to grow from US\$ million in 2024 to US\$ million in 2030; it is expected to grow at a CAGR of %from 2024 to 2030.

LP Information, Inc. (LPI) 'newest research report, the "3D Printing Plastic Filament Material Industry Forecast" looks at past sales and reviews total world 3D Printing Plastic Filament Material sales in 2023, providing a comprehensive analysis by region and market sector of projected 3D Printing Plastic Filament Material sales for 2024 through 2030. With 3D Printing Plastic Filament Material sales broken down by region, market sector and sub-sector, this report provides a detailed analysis in US\$ millions of the world 3D Printing Plastic Filament Material industry.

This Insight Report provides a comprehensive analysis of the global 3D Printing Plastic Filament Material landscape and highlights key trends related to product segmentation, company formation, revenue, and market share, latest development, and M&A activity. This report also analyzes the strategies of leading global companies with a focus on 3D Printing Plastic Filament Material portfolios and capabilities, market entry strategies, market positions, and geographic footprints, to better understand these firms' unique position in an accelerating global 3D Printing Plastic Filament Material market.



This Insight Report evaluates the key market trends, drivers, and affecting factors shaping the global outlook for 3D Printing Plastic Filament Material and breaks down the forecast by Type, by Application, geography, and market size to highlight emerging pockets of opportunity. With a transparent methodology based on hundreds of bottom-up qualitative and quantitative market inputs, this study forecast offers a highly nuanced view of the current state and future trajectory in the global 3D Printing Plastic Filament Material.

United States market for 3D Printing Plastic Filament Material is estimated to increase from US\$ million in 2023 to US\$ million by 2030, at a CAGR of % from 2024 through 2030.

China market for 3D Printing Plastic Filament Material is estimated to increase from US\$ million in 2023 to US\$ million by 2030, at a CAGR of % from 2024 through 2030.

Europe market for 3D Printing Plastic Filament Material is estimated to increase from US\$ million in 2023 to US\$ million by 2030, at a CAGR of % from 2024 through 2030.

Global key 3D Printing Plastic Filament Material players cover BASF, Asahi-Kasei, NatureWorks, Xtellar, ColorFabb, etc. In terms of revenue, the global two largest companies occupied for a share nearly

% in 2023.

This report presents a comprehensive overview, market shares, and growth opportunities of 3D Printing Plastic Filament Material market by product type, application, key manufacturers and key regions and countries.

Segmentation by Type:

ABS Material

PLA Material

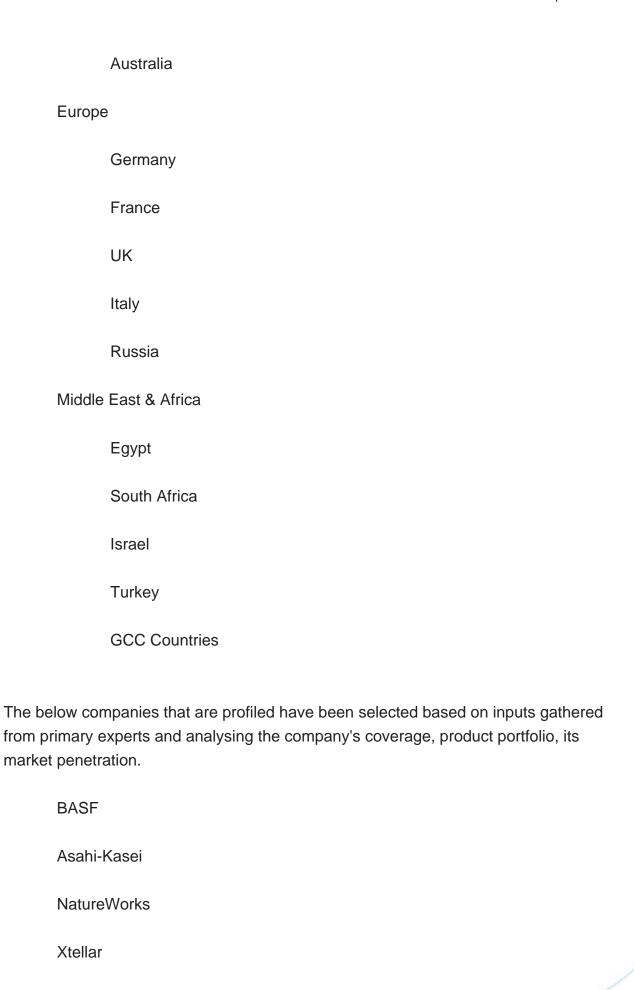
PET Material

Other

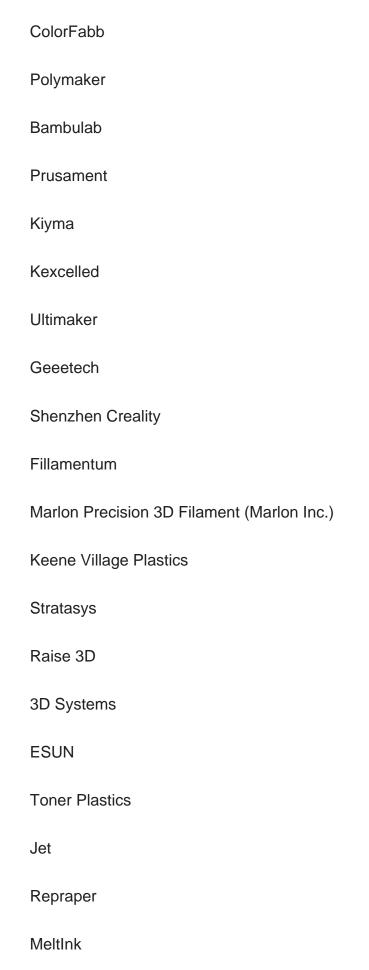


Segmentation by Application: Medical Automotive Aerospace Manufacturing Military Other This report also splits the market by region: Americas **United States** Canada Mexico Brazil **APAC** China Japan Korea Southeast Asia India

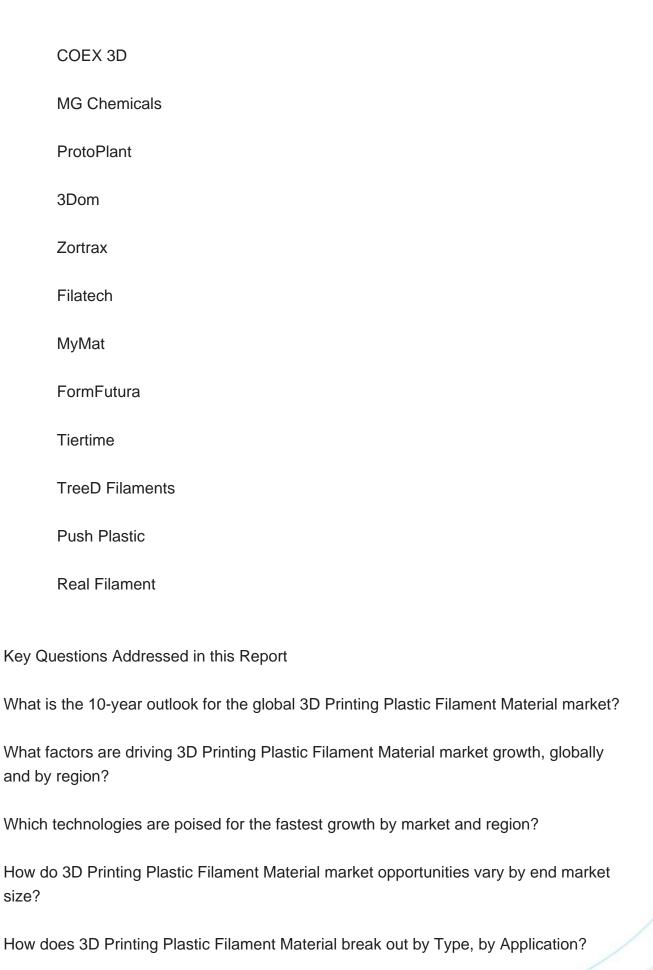














Contents

1 SCOPE OF THE REPORT

- 1.1 Market Introduction
- 1.2 Years Considered
- 1.3 Research Objectives
- 1.4 Market Research Methodology
- 1.5 Research Process and Data Source
- 1.6 Economic Indicators
- 1.7 Currency Considered
- 1.8 Market Estimation Caveats

2 EXECUTIVE SUMMARY

- 2.1 World Market Overview
 - 2.1.1 Global 3D Printing Plastic Filament Material Annual Sales 2019-2030
- 2.1.2 World Current & Future Analysis for 3D Printing Plastic Filament Material by Geographic Region, 2019, 2023 & 2030
- 2.1.3 World Current & Future Analysis for 3D Printing Plastic Filament Material by Country/Region, 2019, 2023 & 2030
- 2.2 3D Printing Plastic Filament Material Segment by Type
 - 2.2.1 ABS Material
 - 2.2.2 PLA Material
 - 2.2.3 PET Material
 - 2.2.4 Other
- 2.3 3D Printing Plastic Filament Material Sales by Type
- 2.3.1 Global 3D Printing Plastic Filament Material Sales Market Share by Type (2019-2024)
- 2.3.2 Global 3D Printing Plastic Filament Material Revenue and Market Share by Type (2019-2024)
 - 2.3.3 Global 3D Printing Plastic Filament Material Sale Price by Type (2019-2024)
- 2.4 3D Printing Plastic Filament Material Segment by Application
 - 2.4.1 Medical
 - 2.4.2 Automotive
 - 2.4.3 Aerospace
 - 2.4.4 Manufacturing
 - 2.4.5 Military
 - 2.4.6 Other



- 2.5 3D Printing Plastic Filament Material Sales by Application
- 2.5.1 Global 3D Printing Plastic Filament Material Sale Market Share by Application (2019-2024)
- 2.5.2 Global 3D Printing Plastic Filament Material Revenue and Market Share by Application (2019-2024)
- 2.5.3 Global 3D Printing Plastic Filament Material Sale Price by Application (2019-2024)

3 GLOBAL BY COMPANY

- 3.1 Global 3D Printing Plastic Filament Material Breakdown Data by Company
- 3.1.1 Global 3D Printing Plastic Filament Material Annual Sales by Company (2019-2024)
- 3.1.2 Global 3D Printing Plastic Filament Material Sales Market Share by Company (2019-2024)
- 3.2 Global 3D Printing Plastic Filament Material Annual Revenue by Company (2019-2024)
 - 3.2.1 Global 3D Printing Plastic Filament Material Revenue by Company (2019-2024)
- 3.2.2 Global 3D Printing Plastic Filament Material Revenue Market Share by Company (2019-2024)
- 3.3 Global 3D Printing Plastic Filament Material Sale Price by Company
- 3.4 Key Manufacturers 3D Printing Plastic Filament Material Producing Area Distribution, Sales Area, Product Type
- 3.4.1 Key Manufacturers 3D Printing Plastic Filament Material Product Location Distribution
- 3.4.2 Players 3D Printing Plastic Filament Material Products Offered
- 3.5 Market Concentration Rate Analysis
 - 3.5.1 Competition Landscape Analysis
 - 3.5.2 Concentration Ratio (CR3, CR5 and CR10) & (2019-2024)
- 3.6 New Products and Potential Entrants
- 3.7 Market M&A Activity & Strategy

4 WORLD HISTORIC REVIEW FOR 3D PRINTING PLASTIC FILAMENT MATERIAL BY GEOGRAPHIC REGION

- 4.1 World Historic 3D Printing Plastic Filament Material Market Size by Geographic Region (2019-2024)
- 4.1.1 Global 3D Printing Plastic Filament Material Annual Sales by Geographic Region (2019-2024)



- 4.1.2 Global 3D Printing Plastic Filament Material Annual Revenue by Geographic Region (2019-2024)
- 4.2 World Historic 3D Printing Plastic Filament Material Market Size by Country/Region (2019-2024)
- 4.2.1 Global 3D Printing Plastic Filament Material Annual Sales by Country/Region (2019-2024)
- 4.2.2 Global 3D Printing Plastic Filament Material Annual Revenue by Country/Region (2019-2024)
- 4.3 Americas 3D Printing Plastic Filament Material Sales Growth
- 4.4 APAC 3D Printing Plastic Filament Material Sales Growth
- 4.5 Europe 3D Printing Plastic Filament Material Sales Growth
- 4.6 Middle East & Africa 3D Printing Plastic Filament Material Sales Growth

5 AMERICAS

- 5.1 Americas 3D Printing Plastic Filament Material Sales by Country
 - 5.1.1 Americas 3D Printing Plastic Filament Material Sales by Country (2019-2024)
 - 5.1.2 Americas 3D Printing Plastic Filament Material Revenue by Country (2019-2024)
- 5.2 Americas 3D Printing Plastic Filament Material Sales by Type (2019-2024)
- 5.3 Americas 3D Printing Plastic Filament Material Sales by Application (2019-2024)
- 5.4 United States
- 5.5 Canada
- 5.6 Mexico
- 5.7 Brazil

6 APAC

- 6.1 APAC 3D Printing Plastic Filament Material Sales by Region
 - 6.1.1 APAC 3D Printing Plastic Filament Material Sales by Region (2019-2024)
- 6.1.2 APAC 3D Printing Plastic Filament Material Revenue by Region (2019-2024)
- 6.2 APAC 3D Printing Plastic Filament Material Sales by Type (2019-2024)
- 6.3 APAC 3D Printing Plastic Filament Material Sales by Application (2019-2024)
- 6.4 China
- 6.5 Japan
- 6.6 South Korea
- 6.7 Southeast Asia
- 6.8 India
- 6.9 Australia
- 6.10 China Taiwan



7 EUROPE

- 7.1 Europe 3D Printing Plastic Filament Material by Country
 - 7.1.1 Europe 3D Printing Plastic Filament Material Sales by Country (2019-2024)
 - 7.1.2 Europe 3D Printing Plastic Filament Material Revenue by Country (2019-2024)
- 7.2 Europe 3D Printing Plastic Filament Material Sales by Type (2019-2024)
- 7.3 Europe 3D Printing Plastic Filament Material Sales by Application (2019-2024)
- 7.4 Germany
- 7.5 France
- 7.6 UK
- 7.7 Italy
- 7.8 Russia

8 MIDDLE EAST & AFRICA

- 8.1 Middle East & Africa 3D Printing Plastic Filament Material by Country
- 8.1.1 Middle East & Africa 3D Printing Plastic Filament Material Sales by Country (2019-2024)
- 8.1.2 Middle East & Africa 3D Printing Plastic Filament Material Revenue by Country (2019-2024)
- 8.2 Middle East & Africa 3D Printing Plastic Filament Material Sales by Type (2019-2024)
- 8.3 Middle East & Africa 3D Printing Plastic Filament Material Sales by Application (2019-2024)
- 8.4 Egypt
- 8.5 South Africa
- 8.6 Israel
- 8.7 Turkey
- 8.8 GCC Countries

9 MARKET DRIVERS, CHALLENGES AND TRENDS

- 9.1 Market Drivers & Growth Opportunities
- 9.2 Market Challenges & Risks
- 9.3 Industry Trends

10 MANUFACTURING COST STRUCTURE ANALYSIS



- 10.1 Raw Material and Suppliers
- 10.2 Manufacturing Cost Structure Analysis of 3D Printing Plastic Filament Material
- 10.3 Manufacturing Process Analysis of 3D Printing Plastic Filament Material
- 10.4 Industry Chain Structure of 3D Printing Plastic Filament Material

11 MARKETING, DISTRIBUTORS AND CUSTOMER

- 11.1 Sales Channel
 - 11.1.1 Direct Channels
 - 11.1.2 Indirect Channels
- 11.2 3D Printing Plastic Filament Material Distributors
- 11.3 3D Printing Plastic Filament Material Customer

12 WORLD FORECAST REVIEW FOR 3D PRINTING PLASTIC FILAMENT MATERIAL BY GEOGRAPHIC REGION

- 12.1 Global 3D Printing Plastic Filament Material Market Size Forecast by Region
 - 12.1.1 Global 3D Printing Plastic Filament Material Forecast by Region (2025-2030)
- 12.1.2 Global 3D Printing Plastic Filament Material Annual Revenue Forecast by Region (2025-2030)
- 12.2 Americas Forecast by Country (2025-2030)
- 12.3 APAC Forecast by Region (2025-2030)
- 12.4 Europe Forecast by Country (2025-2030)
- 12.5 Middle East & Africa Forecast by Country (2025-2030)
- 12.6 Global 3D Printing Plastic Filament Material Forecast by Type (2025-2030)
- 12.7 Global 3D Printing Plastic Filament Material Forecast by Application (2025-2030)

13 KEY PLAYERS ANALYSIS

- 13.1 BASF
 - 13.1.1 BASF Company Information
- 13.1.2 BASF 3D Printing Plastic Filament Material Product Portfolios and Specifications
- 13.1.3 BASF 3D Printing Plastic Filament Material Sales, Revenue, Price and Gross Margin (2019-2024)
 - 13.1.4 BASF Main Business Overview
 - 13.1.5 BASF Latest Developments
- 13.2 Asahi-Kasei
 - 13.2.1 Asahi-Kasei Company Information



- 13.2.2 Asahi-Kasei 3D Printing Plastic Filament Material Product Portfolios and Specifications
- 13.2.3 Asahi-Kasei 3D Printing Plastic Filament Material Sales, Revenue, Price and Gross Margin (2019-2024)
 - 13.2.4 Asahi-Kasei Main Business Overview
 - 13.2.5 Asahi-Kasei Latest Developments
- 13.3 NatureWorks
 - 13.3.1 NatureWorks Company Information
- 13.3.2 NatureWorks 3D Printing Plastic Filament Material Product Portfolios and Specifications
- 13.3.3 NatureWorks 3D Printing Plastic Filament Material Sales, Revenue, Price and Gross Margin (2019-2024)
 - 13.3.4 NatureWorks Main Business Overview
 - 13.3.5 NatureWorks Latest Developments
- 13.4 Xtellar
- 13.4.1 Xtellar Company Information
- 13.4.2 Xtellar 3D Printing Plastic Filament Material Product Portfolios and Specifications
- 13.4.3 Xtellar 3D Printing Plastic Filament Material Sales, Revenue, Price and Gross Margin (2019-2024)
 - 13.4.4 Xtellar Main Business Overview
 - 13.4.5 Xtellar Latest Developments
- 13.5 ColorFabb
 - 13.5.1 ColorFabb Company Information
- 13.5.2 ColorFabb 3D Printing Plastic Filament Material Product Portfolios and Specifications
- 13.5.3 ColorFabb 3D Printing Plastic Filament Material Sales, Revenue, Price and Gross Margin (2019-2024)
 - 13.5.4 ColorFabb Main Business Overview
 - 13.5.5 ColorFabb Latest Developments
- 13.6 Polymaker
 - 13.6.1 Polymaker Company Information
- 13.6.2 Polymaker 3D Printing Plastic Filament Material Product Portfolios and Specifications
- 13.6.3 Polymaker 3D Printing Plastic Filament Material Sales, Revenue, Price and Gross Margin (2019-2024)
 - 13.6.4 Polymaker Main Business Overview
 - 13.6.5 Polymaker Latest Developments
- 13.7 Bambulab



- 13.7.1 Bambulab Company Information
- 13.7.2 Bambulab 3D Printing Plastic Filament Material Product Portfolios and Specifications
- 13.7.3 Bambulab 3D Printing Plastic Filament Material Sales, Revenue, Price and Gross Margin (2019-2024)
 - 13.7.4 Bambulab Main Business Overview
 - 13.7.5 Bambulab Latest Developments
- 13.8 Prusament
 - 13.8.1 Prusament Company Information
- 13.8.2 Prusament 3D Printing Plastic Filament Material Product Portfolios and Specifications
- 13.8.3 Prusament 3D Printing Plastic Filament Material Sales, Revenue, Price and Gross Margin (2019-2024)
 - 13.8.4 Prusament Main Business Overview
 - 13.8.5 Prusament Latest Developments
- 13.9 Kiyma
 - 13.9.1 Kiyma Company Information
- 13.9.2 Kiyma 3D Printing Plastic Filament Material Product Portfolios and Specifications
- 13.9.3 Kiyma 3D Printing Plastic Filament Material Sales, Revenue, Price and Gross Margin (2019-2024)
 - 13.9.4 Kiyma Main Business Overview
 - 13.9.5 Kiyma Latest Developments
- 13.10 Kexcelled
 - 13.10.1 Kexcelled Company Information
- 13.10.2 Kexcelled 3D Printing Plastic Filament Material Product Portfolios and Specifications
- 13.10.3 Kexcelled 3D Printing Plastic Filament Material Sales, Revenue, Price and Gross Margin (2019-2024)
 - 13.10.4 Kexcelled Main Business Overview
 - 13.10.5 Kexcelled Latest Developments
- 13.11 Ultimaker
 - 13.11.1 Ultimaker Company Information
- 13.11.2 Ultimaker 3D Printing Plastic Filament Material Product Portfolios and Specifications
- 13.11.3 Ultimaker 3D Printing Plastic Filament Material Sales, Revenue, Price and Gross Margin (2019-2024)
 - 13.11.4 Ultimaker Main Business Overview
 - 13.11.5 Ultimaker Latest Developments



- 13.12 Geeetech
 - 13.12.1 Geeetech Company Information
- 13.12.2 Geeetech 3D Printing Plastic Filament Material Product Portfolios and Specifications
- 13.12.3 Geeetech 3D Printing Plastic Filament Material Sales, Revenue, Price and Gross Margin (2019-2024)
 - 13.12.4 Geeetech Main Business Overview
 - 13.12.5 Geeetech Latest Developments
- 13.13 Shenzhen Creality
- 13.13.1 Shenzhen Creality Company Information
- 13.13.2 Shenzhen Creality 3D Printing Plastic Filament Material Product Portfolios and Specifications
- 13.13.3 Shenzhen Creality 3D Printing Plastic Filament Material Sales, Revenue, Price and Gross Margin (2019-2024)
 - 13.13.4 Shenzhen Creality Main Business Overview
 - 13.13.5 Shenzhen Creality Latest Developments
- 13.14 Fillamentum
 - 13.14.1 Fillamentum Company Information
- 13.14.2 Fillamentum 3D Printing Plastic Filament Material Product Portfolios and Specifications
- 13.14.3 Fillamentum 3D Printing Plastic Filament Material Sales, Revenue, Price and Gross Margin (2019-2024)
 - 13.14.4 Fillamentum Main Business Overview
 - 13.14.5 Fillamentum Latest Developments
- 13.15 Marlon Precision 3D Filament (Marlon Inc.)
 - 13.15.1 Marlon Precision 3D Filament (Marlon Inc.) Company Information
- 13.15.2 Marlon Precision 3D Filament (Marlon Inc.) 3D Printing Plastic Filament Material Product Portfolios and Specifications
- 13.15.3 Marlon Precision 3D Filament (Marlon Inc.) 3D Printing Plastic Filament Material Sales, Revenue, Price and Gross Margin (2019-2024)
 - 13.15.4 Marlon Precision 3D Filament (Marlon Inc.) Main Business Overview
 - 13.15.5 Marlon Precision 3D Filament (Marlon Inc.) Latest Developments
- 13.16 Keene Village Plastics
 - 13.16.1 Keene Village Plastics Company Information
- 13.16.2 Keene Village Plastics 3D Printing Plastic Filament Material Product Portfolios and Specifications
- 13.16.3 Keene Village Plastics 3D Printing Plastic Filament Material Sales, Revenue, Price and Gross Margin (2019-2024)
 - 13.16.4 Keene Village Plastics Main Business Overview



- 13.16.5 Keene Village Plastics Latest Developments
- 13.17 Stratasys
 - 13.17.1 Stratasys Company Information
- 13.17.2 Stratasys 3D Printing Plastic Filament Material Product Portfolios and Specifications
- 13.17.3 Stratasys 3D Printing Plastic Filament Material Sales, Revenue, Price and Gross Margin (2019-2024)
 - 13.17.4 Stratasys Main Business Overview
 - 13.17.5 Stratasys Latest Developments
- 13.18 Raise 3D
 - 13.18.1 Raise 3D Company Information
- 13.18.2 Raise 3D 3D Printing Plastic Filament Material Product Portfolios and Specifications
- 13.18.3 Raise 3D 3D Printing Plastic Filament Material Sales, Revenue, Price and Gross Margin (2019-2024)
 - 13.18.4 Raise 3D Main Business Overview
 - 13.18.5 Raise 3D Latest Developments
- 13.19 3D Systems
 - 13.19.1 3D Systems Company Information
- 13.19.2 3D Systems 3D Printing Plastic Filament Material Product Portfolios and Specifications
- 13.19.3 3D Systems 3D Printing Plastic Filament Material Sales, Revenue, Price and Gross Margin (2019-2024)
 - 13.19.4 3D Systems Main Business Overview
 - 13.19.5 3D Systems Latest Developments
- 13.20 ESUN
 - 13.20.1 ESUN Company Information
- 13.20.2 ESUN 3D Printing Plastic Filament Material Product Portfolios and Specifications
- 13.20.3 ESUN 3D Printing Plastic Filament Material Sales, Revenue, Price and Gross Margin (2019-2024)
 - 13.20.4 ESUN Main Business Overview
 - 13.20.5 ESUN Latest Developments
- 13.21 Toner Plastics
- 13.21.1 Toner Plastics Company Information
- 13.21.2 Toner Plastics 3D Printing Plastic Filament Material Product Portfolios and Specifications
- 13.21.3 Toner Plastics 3D Printing Plastic Filament Material Sales, Revenue, Price and Gross Margin (2019-2024)



13.21.4 Toner Plastics Main Business Overview

13.21.5 Toner Plastics Latest Developments

13.22 Jet

13.22.1 Jet Company Information

13.22.2 Jet 3D Printing Plastic Filament Material Product Portfolios and Specifications

13.22.3 Jet 3D Printing Plastic Filament Material Sales, Revenue, Price and Gross

Margin (2019-2024)

13.22.4 Jet Main Business Overview

13.22.5 Jet Latest Developments

13.23 Repraper

13.23.1 Repraper Company Information

13.23.2 Repraper 3D Printing Plastic Filament Material Product Portfolios and

Specifications

13.23.3 Repraper 3D Printing Plastic Filament Material Sales, Revenue, Price and

Gross Margin (2019-2024)

13.23.4 Repraper Main Business Overview

13.23.5 Repraper Latest Developments

13.24 MeltInk

13.24.1 MeltInk Company Information

13.24.2 MeltInk 3D Printing Plastic Filament Material Product Portfolios and

Specifications

13.24.3 MeltInk 3D Printing Plastic Filament Material Sales, Revenue, Price and Gross

Margin (2019-2024)

13.24.4 MeltInk Main Business Overview

13.24.5 MeltInk Latest Developments

13.25 COEX 3D

13.25.1 COEX 3D Company Information

13.25.2 COEX 3D 3D Printing Plastic Filament Material Product Portfolios and

Specifications

13.25.3 COEX 3D 3D Printing Plastic Filament Material Sales, Revenue, Price and

Gross Margin (2019-2024)

13.25.4 COEX 3D Main Business Overview

13.25.5 COEX 3D Latest Developments

13.26 MG Chemicals

13.26.1 MG Chemicals Company Information

13.26.2 MG Chemicals 3D Printing Plastic Filament Material Product Portfolios and

Specifications

13.26.3 MG Chemicals 3D Printing Plastic Filament Material Sales, Revenue, Price

and Gross Margin (2019-2024)



13.26.4 MG Chemicals Main Business Overview

13.26.5 MG Chemicals Latest Developments

13.27 ProtoPlant

13.27.1 ProtoPlant Company Information

13.27.2 ProtoPlant 3D Printing Plastic Filament Material Product Portfolios and Specifications

13.27.3 ProtoPlant 3D Printing Plastic Filament Material Sales, Revenue, Price and Gross Margin (2019-2024)

13.27.4 ProtoPlant Main Business Overview

13.27.5 ProtoPlant Latest Developments

13.28 3Dom

13.28.1 3Dom Company Information

13.28.2 3Dom 3D Printing Plastic Filament Material Product Portfolios and Specifications

13.28.3 3Dom 3D Printing Plastic Filament Material Sales, Revenue, Price and Gross Margin (2019-2024)

13.28.4 3Dom Main Business Overview

13.28.5 3Dom Latest Developments

13.29 Zortrax

13.29.1 Zortrax Company Information

13.29.2 Zortrax 3D Printing Plastic Filament Material Product Portfolios and Specifications

13.29.3 Zortrax 3D Printing Plastic Filament Material Sales, Revenue, Price and Gross Margin (2019-2024)

13.29.4 Zortrax Main Business Overview

13.29.5 Zortrax Latest Developments

13.30 Filatech

13.30.1 Filatech Company Information

13.30.2 Filatech 3D Printing Plastic Filament Material Product Portfolios and Specifications

13.30.3 Filatech 3D Printing Plastic Filament Material Sales, Revenue, Price and Gross Margin (2019-2024)

13.30.4 Filatech Main Business Overview

13.30.5 Filatech Latest Developments

13.31 MyMat

13.31.1 MyMat Company Information

13.31.2 MyMat 3D Printing Plastic Filament Material Product Portfolios and Specifications

13.31.3 MyMat 3D Printing Plastic Filament Material Sales, Revenue, Price and Gross



Margin (2019-2024)

- 13.31.4 MyMat Main Business Overview
- 13.31.5 MyMat Latest Developments
- 13.32 FormFutura
 - 13.32.1 FormFutura Company Information
- 13.32.2 FormFutura 3D Printing Plastic Filament Material Product Portfolios and Specifications
- 13.32.3 FormFutura 3D Printing Plastic Filament Material Sales, Revenue, Price and Gross Margin (2019-2024)
 - 13.32.4 FormFutura Main Business Overview
 - 13.32.5 FormFutura Latest Developments
- 13.33 Tiertime
 - 13.33.1 Tiertime Company Information
- 13.33.2 Tiertime 3D Printing Plastic Filament Material Product Portfolios and Specifications
- 13.33.3 Tiertime 3D Printing Plastic Filament Material Sales, Revenue, Price and Gross Margin (2019-2024)
 - 13.33.4 Tiertime Main Business Overview
 - 13.33.5 Tiertime Latest Developments
- 13.34 TreeD Filaments
 - 13.34.1 TreeD Filaments Company Information
- 13.34.2 TreeD Filaments 3D Printing Plastic Filament Material Product Portfolios and Specifications
- 13.34.3 TreeD Filaments 3D Printing Plastic Filament Material Sales, Revenue, Price and Gross Margin (2019-2024)
 - 13.34.4 TreeD Filaments Main Business Overview
 - 13.34.5 TreeD Filaments Latest Developments
- 13.35 Push Plastic
 - 13.35.1 Push Plastic Company Information
- 13.35.2 Push Plastic 3D Printing Plastic Filament Material Product Portfolios and Specifications
- 13.35.3 Push Plastic 3D Printing Plastic Filament Material Sales, Revenue, Price and Gross Margin (2019-2024)
 - 13.35.4 Push Plastic Main Business Overview
 - 13.35.5 Push Plastic Latest Developments
- 13.36 Real Filament
 - 13.36.1 Real Filament Company Information
- 13.36.2 Real Filament 3D Printing Plastic Filament Material Product Portfolios and Specifications



13.36.3 Real Filament 3D Printing Plastic Filament Material Sales, Revenue, Price and Gross Margin (2019-2024)

13.36.4 Real Filament Main Business Overview

13.36.5 Real Filament Latest Developments

14 RESEARCH FINDINGS AND CONCLUSION



List Of Tables

LIST OF TABLES

Table 1. 3D Printing Plastic Filament Material Annual Sales CAGR by Geographic Region (2019, 2023 & 2030) & (\$ millions)

Table 2. 3D Printing Plastic Filament Material Annual Sales CAGR by Country/Region (2019, 2023 & 2030) & (\$ millions)

Table 3. Major Players of ABS Material

Table 4. Major Players of PLA Material

Table 5. Major Players of PET Material

Table 6. Major Players of Other

Table 7. Global 3D Printing Plastic Filament Material Sales by Type (2019-2024) & (Tons)

Table 8. Global 3D Printing Plastic Filament Material Sales Market Share by Type (2019-2024)

Table 9. Global 3D Printing Plastic Filament Material Revenue by Type (2019-2024) & (\$ million)

Table 10. Global 3D Printing Plastic Filament Material Revenue Market Share by Type (2019-2024)

Table 11. Global 3D Printing Plastic Filament Material Sale Price by Type (2019-2024) & (US\$/Ton)

Table 12. Global 3D Printing Plastic Filament Material Sale by Application (2019-2024) & (Tons)

Table 13. Global 3D Printing Plastic Filament Material Sale Market Share by Application (2019-2024)

Table 14. Global 3D Printing Plastic Filament Material Revenue by Application (2019-2024) & (\$ million)

Table 15. Global 3D Printing Plastic Filament Material Revenue Market Share by Application (2019-2024)

Table 16. Global 3D Printing Plastic Filament Material Sale Price by Application (2019-2024) & (US\$/Ton)

Table 17. Global 3D Printing Plastic Filament Material Sales by Company (2019-2024) & (Tons)

Table 18. Global 3D Printing Plastic Filament Material Sales Market Share by Company (2019-2024)

Table 19. Global 3D Printing Plastic Filament Material Revenue by Company (2019-2024) & (\$ millions)

Table 20. Global 3D Printing Plastic Filament Material Revenue Market Share by



Company (2019-2024)

Table 21. Global 3D Printing Plastic Filament Material Sale Price by Company (2019-2024) & (US\$/Ton)

Table 22. Key Manufacturers 3D Printing Plastic Filament Material Producing Area Distribution and Sales Area

Table 23. Players 3D Printing Plastic Filament Material Products Offered

Table 24. 3D Printing Plastic Filament Material Concentration Ratio (CR3, CR5 and CR10) & (2019-2024)

Table 25. New Products and Potential Entrants

Table 26. Market M&A Activity & Strategy

Table 27. Global 3D Printing Plastic Filament Material Sales by Geographic Region (2019-2024) & (Tons)

Table 28. Global 3D Printing Plastic Filament Material Sales Market Share Geographic Region (2019-2024)

Table 29. Global 3D Printing Plastic Filament Material Revenue by Geographic Region (2019-2024) & (\$ millions)

Table 30. Global 3D Printing Plastic Filament Material Revenue Market Share by Geographic Region (2019-2024)

Table 31. Global 3D Printing Plastic Filament Material Sales by Country/Region (2019-2024) & (Tons)

Table 32. Global 3D Printing Plastic Filament Material Sales Market Share by Country/Region (2019-2024)

Table 33. Global 3D Printing Plastic Filament Material Revenue by Country/Region (2019-2024) & (\$ millions)

Table 34. Global 3D Printing Plastic Filament Material Revenue Market Share by Country/Region (2019-2024)

Table 35. Americas 3D Printing Plastic Filament Material Sales by Country (2019-2024) & (Tons)

Table 36. Americas 3D Printing Plastic Filament Material Sales Market Share by Country (2019-2024)

Table 37. Americas 3D Printing Plastic Filament Material Revenue by Country (2019-2024) & (\$ millions)

Table 38. Americas 3D Printing Plastic Filament Material Sales by Type (2019-2024) & (Tons)

Table 39. Americas 3D Printing Plastic Filament Material Sales by Application (2019-2024) & (Tons)

Table 40. APAC 3D Printing Plastic Filament Material Sales by Region (2019-2024) & (Tons)

Table 41. APAC 3D Printing Plastic Filament Material Sales Market Share by Region



(2019-2024)

Table 42. APAC 3D Printing Plastic Filament Material Revenue by Region (2019-2024) & (\$ millions)

Table 43. APAC 3D Printing Plastic Filament Material Sales by Type (2019-2024) & (Tons)

Table 44. APAC 3D Printing Plastic Filament Material Sales by Application (2019-2024) & (Tons)

Table 45. Europe 3D Printing Plastic Filament Material Sales by Country (2019-2024) & (Tons)

Table 46. Europe 3D Printing Plastic Filament Material Revenue by Country (2019-2024) & (\$ millions)

Table 47. Europe 3D Printing Plastic Filament Material Sales by Type (2019-2024) & (Tons)

Table 48. Europe 3D Printing Plastic Filament Material Sales by Application (2019-2024) & (Tons)

Table 49. Middle East & Africa 3D Printing Plastic Filament Material Sales by Country (2019-2024) & (Tons)

Table 50. Middle East & Africa 3D Printing Plastic Filament Material Revenue Market Share by Country (2019-2024)

Table 51. Middle East & Africa 3D Printing Plastic Filament Material Sales by Type (2019-2024) & (Tons)

Table 52. Middle East & Africa 3D Printing Plastic Filament Material Sales by Application (2019-2024) & (Tons)

Table 53. Key Market Drivers & Growth Opportunities of 3D Printing Plastic Filament Material

Table 54. Key Market Challenges & Risks of 3D Printing Plastic Filament Material

Table 55. Key Industry Trends of 3D Printing Plastic Filament Material

Table 56. 3D Printing Plastic Filament Material Raw Material

Table 57. Key Suppliers of Raw Materials

Table 58. 3D Printing Plastic Filament Material Distributors List

Table 59. 3D Printing Plastic Filament Material Customer List

Table 60. Global 3D Printing Plastic Filament Material Sales Forecast by Region (2025-2030) & (Tons)

Table 61. Global 3D Printing Plastic Filament Material Revenue Forecast by Region (2025-2030) & (\$ millions)

Table 62. Americas 3D Printing Plastic Filament Material Sales Forecast by Country (2025-2030) & (Tons)

Table 63. Americas 3D Printing Plastic Filament Material Annual Revenue Forecast by Country (2025-2030) & (\$ millions)



Table 64. APAC 3D Printing Plastic Filament Material Sales Forecast by Region (2025-2030) & (Tons)

Table 65. APAC 3D Printing Plastic Filament Material Annual Revenue Forecast by Region (2025-2030) & (\$ millions)

Table 66. Europe 3D Printing Plastic Filament Material Sales Forecast by Country (2025-2030) & (Tons)

Table 67. Europe 3D Printing Plastic Filament Material Revenue Forecast by Country (2025-2030) & (\$ millions)

Table 68. Middle East & Africa 3D Printing Plastic Filament Material Sales Forecast by Country (2025-2030) & (Tons)

Table 69. Middle East & Africa 3D Printing Plastic Filament Material Revenue Forecast by Country (2025-2030) & (\$ millions)

Table 70. Global 3D Printing Plastic Filament Material Sales Forecast by Type (2025-2030) & (Tons)

Table 71. Global 3D Printing Plastic Filament Material Revenue Forecast by Type (2025-2030) & (\$ millions)

Table 72. Global 3D Printing Plastic Filament Material Sales Forecast by Application (2025-2030) & (Tons)

Table 73. Global 3D Printing Plastic Filament Material Revenue Forecast by Application (2025-2030) & (\$ millions)

Table 74. BASF Basic Information, 3D Printing Plastic Filament Material Manufacturing Base, Sales Area and Its Competitors

Table 75. BASF 3D Printing Plastic Filament Material Product Portfolios and Specifications

Table 76. BASF 3D Printing Plastic Filament Material Sales (Tons), Revenue (\$ Million), Price (US\$/Ton) and Gross Margin (2019-2024)

Table 77. BASF Main Business

Table 78. BASF Latest Developments

Table 79. Asahi-Kasei Basic Information, 3D Printing Plastic Filament Material Manufacturing Base, Sales Area and Its Competitors

Table 80. Asahi-Kasei 3D Printing Plastic Filament Material Product Portfolios and Specifications

Table 81. Asahi-Kasei 3D Printing Plastic Filament Material Sales (Tons), Revenue (\$ Million), Price (US\$/Ton) and Gross Margin (2019-2024)

Table 82. Asahi-Kasei Main Business

Table 83. Asahi-Kasei Latest Developments

Table 84. NatureWorks Basic Information, 3D Printing Plastic Filament Material Manufacturing Base, Sales Area and Its Competitors

Table 85. NatureWorks 3D Printing Plastic Filament Material Product Portfolios and



Specifications

Table 86. NatureWorks 3D Printing Plastic Filament Material Sales (Tons), Revenue (\$ Million), Price (US\$/Ton) and Gross Margin (2019-2024)

Table 87. NatureWorks Main Business

Table 88. NatureWorks Latest Developments

Table 89. Xtellar Basic Information, 3D Printing Plastic Filament Material Manufacturing Base, Sales Area and Its Competitors

Table 90. Xtellar 3D Printing Plastic Filament Material Product Portfolios and Specifications

Table 91. Xtellar 3D Printing Plastic Filament Material Sales (Tons), Revenue (\$ Million), Price (US\$/Ton) and Gross Margin (2019-2024)

Table 92. Xtellar Main Business

Table 93. Xtellar Latest Developments

Table 94. ColorFabb Basic Information, 3D Printing Plastic Filament Material Manufacturing Base, Sales Area and Its Competitors

Table 95. ColorFabb 3D Printing Plastic Filament Material Product Portfolios and Specifications

Table 96. ColorFabb 3D Printing Plastic Filament Material Sales (Tons), Revenue (\$ Million), Price (US\$/Ton) and Gross Margin (2019-2024)

Table 97. ColorFabb Main Business

Table 98. ColorFabb Latest Developments

Table 99. Polymaker Basic Information, 3D Printing Plastic Filament Material Manufacturing Base, Sales Area and Its Competitors

Table 100. Polymaker 3D Printing Plastic Filament Material Product Portfolios and Specifications

Table 101. Polymaker 3D Printing Plastic Filament Material Sales (Tons), Revenue (\$ Million), Price (US\$/Ton) and Gross Margin (2019-2024)

Table 102. Polymaker Main Business

Table 103. Polymaker Latest Developments

Table 104. Bambulab Basic Information, 3D Printing Plastic Filament Material Manufacturing Base, Sales Area and Its Competitors

Table 105. Bambulab 3D Printing Plastic Filament Material Product Portfolios and Specifications

Table 106. Bambulab 3D Printing Plastic Filament Material Sales (Tons), Revenue (\$ Million), Price (US\$/Ton) and Gross Margin (2019-2024)

Table 107. Bambulab Main Business

Table 108. Bambulab Latest Developments

Table 109. Prusament Basic Information, 3D Printing Plastic Filament Material Manufacturing Base, Sales Area and Its Competitors



Table 110. Prusament 3D Printing Plastic Filament Material Product Portfolios and Specifications

Table 111. Prusament 3D Printing Plastic Filament Material Sales (Tons), Revenue (\$ Million), Price (US\$/Ton) and Gross Margin (2019-2024)

Table 112. Prusament Main Business

Table 113. Prusament Latest Developments

Table 114. Kiyma Basic Information, 3D Printing Plastic Filament Material

Manufacturing Base, Sales Area and Its Competitors

Table 115. Kiyma 3D Printing Plastic Filament Material Product Portfolios and Specifications

Table 116. Kiyma 3D Printing Plastic Filament Material Sales (Tons), Revenue (\$ Million), Price (US\$/Ton) and Gross Margin (2019-2024)

Table 117. Kiyma Main Business

Table 118. Kiyma Latest Developments

Table 119. Kexcelled Basic Information, 3D Printing Plastic Filament Material Manufacturing Base, Sales Area and Its Competitors

Table 120. Kexcelled 3D Printing Plastic Filament Material Product Portfolios and Specifications

Table 121. Kexcelled 3D Printing Plastic Filament Material Sales (Tons), Revenue (\$ Million), Price (US\$/Ton) and Gross Margin (2019-2024)

Table 122. Kexcelled Main Business

Table 123. Kexcelled Latest Developments

Table 124. Ultimaker Basic Information, 3D Printing Plastic Filament Material Manufacturing Base, Sales Area and Its Competitors

Table 125. Ultimaker 3D Printing Plastic Filament Material Product Portfolios and Specifications

Table 126. Ultimaker 3D Printing Plastic Filament Material Sales (Tons), Revenue (\$ Million), Price (US\$/Ton) and Gross Margin (2019-2024)

Table 127. Ultimaker Main Business

Table 128. Ultimaker Latest Developments

Table 129. Geeetech Basic Information, 3D Printing Plastic Filament Material Manufacturing Base, Sales Area and Its Competitors

Table 130. Geeetech 3D Printing Plastic Filament Material Product Portfolios and Specifications

Table 131. Geeetech 3D Printing Plastic Filament Material Sales (Tons), Revenue (\$ Million), Price (US\$/Ton) and Gross Margin (2019-2024)

Table 132. Geeetech Main Business

Table 133. Geeetech Latest Developments

Table 134. Shenzhen Creality Basic Information, 3D Printing Plastic Filament Material



Manufacturing Base, Sales Area and Its Competitors

Table 135. Shenzhen Creality 3D Printing Plastic Filament Material Product Portfolios and Specifications

Table 136. Shenzhen Creality 3D Printing Plastic Filament Material Sales (Tons),

Revenue (\$ Million), Price (US\$/Ton) and Gross Margin (2019-2024)

Table 137. Shenzhen Creality Main Business

Table 138. Shenzhen Creality Latest Developments

Table 139. Fillamentum Basic Information, 3D Printing Plastic Filament Material Manufacturing Base, Sales Area and Its Competitors

Table 140. Fillamentum 3D Printing Plastic Filament Material Product Portfolios and Specifications

Table 141. Fillamentum 3D Printing Plastic Filament Material Sales (Tons), Revenue (\$ Million), Price (US\$/Ton) and Gross Margin (2019-2024)

Table 142. Fillamentum Main Business

Table 143. Fillamentum Latest Developments

Table 144. Marlon Precision 3D Filament (Marlon Inc.) Basic Information, 3D Printing

Plastic Filament Material Manufacturing Base, Sales Area and Its Competitors

Table 145. Marlon Precision 3D Filament (Marlon Inc.) 3D Printing Plastic Filament Material Product Portfolios and Specifications

Table 146. Marlon Precision 3D Filament (Marlon Inc.) 3D Printing Plastic Filament Material Sales (Tons), Revenue (\$ Million), Price (US\$/Ton) and Gross Margin (2019-2024)

Table 147. Marlon Precision 3D Filament (Marlon Inc.) Main Business

Table 148. Marlon Precision 3D Filament (Marlon Inc.) Latest Developments

Table 149. Keene Village Plastics Basic Information, 3D Printing Plastic Filament Material Manufacturing Base, Sales Area and Its Competitors

Table 150. Keene Village Plastics 3D Printing Plastic Filament Material Product Portfolios and Specifications

Table 151. Keene Village Plastics 3D Printing Plastic Filament Material Sales (Tons), Revenue (\$ Million), Price (US\$/Ton) and Gross Margin (2019-2024)

Table 152. Keene Village Plastics Main Business

Table 153. Keene Village Plastics Latest Developments

Table 154. Stratasys Basic Information, 3D Printing Plastic Filament Material Manufacturing Base, Sales Area and Its Competitors

Table 155. Stratasys 3D Printing Plastic Filament Material Product Portfolios and Specifications

Table 156. Stratasys 3D Printing Plastic Filament Material Sales (Tons), Revenue (\$ Million), Price (US\$/Ton) and Gross Margin (2019-2024)

Table 157. Stratasys Main Business



Table 158. Stratasys Latest Developments

Table 159. Raise 3D Basic Information, 3D Printing Plastic Filament Material

Manufacturing Base, Sales Area and Its Competitors

Table 160. Raise 3D 3D Printing Plastic Filament Material Product Portfolios and **Specifications**

Table 161. Raise 3D 3D Printing Plastic Filament Material Sales (Tons), Revenue (\$

Million), Price (US\$/Ton) and Gross Margin (2019-2024)

Table 162. Raise 3D Main Business

Table 163. Raise 3D Latest Developments

Table 164. 3D Systems Basic Information, 3D Printing Plastic Filament Material

Manufacturing Base, Sales Area and Its Competitors

Table 165. 3D Systems 3D Printing Plastic Filament Material Product Portfolios and **Specifications**

Table 166. 3D Systems 3D Printing Plastic Filament Material Sales (Tons), Revenue (\$

Million), Price (US\$/Ton) and Gross Margin (2019-2024)

Table 167. 3D Systems Main Business

Table 168. 3D Systems Latest Developments

Table 169. ESUN Basic Information, 3D Printing Plastic Filament Material

Manufacturing Base, Sales Area and Its Competitors

Table 170. ESUN 3D Printing Plastic Filament Material Product Portfolios and

Specifications

Table 171. ESUN 3D Printing Plastic Filament Material Sales (Tons), Revenue (\$

Million), Price (US\$/Ton) and Gross Margin (2019-2024)

Table 172. ESUN Main Business

Table 173. ESUN Latest Developments

Table 174. Toner Plastics Basic Information, 3D Printing Plastic Filament Material

Manufacturing Base, Sales Area and Its Competitors

Table 175. Toner Plastics 3D Printing Plastic Filament Material Product Portfolios and

Specifications

Table 176. Toner Plastics 3D Printing Plastic Filament Material Sales (Tons), Revenue

(\$ Million), Price (US\$/Ton) and Gross Margin (2019-2024)

Table 177. Toner Plastics Main Business

Table 178. Toner Plastics Latest Developments

Table 179. Jet Basic Information, 3D Printing Plastic Filament Material Manufacturing

Base, Sales Area and Its Competitors

Table 180. Jet 3D Printing Plastic Filament Material Product Portfolios and

Specifications

Table 181. Jet 3D Printing Plastic Filament Material Sales (Tons), Revenue (\$ Million),

Price (US\$/Ton) and Gross Margin (2019-2024)



Table 182. Jet Main Business

Table 183. Jet Latest Developments

Table 184. Repraper Basic Information, 3D Printing Plastic Filament Material

Manufacturing Base, Sales Area and Its Competitors

Table 185. Repraper 3D Printing Plastic Filament Material Product Portfolios and Specifications

Table 186. Repraper 3D Printing Plastic Filament Material Sales (Tons), Revenue (\$

Million), Price (US\$/Ton) and Gross Margin (2019-2024)

Table 187. Repraper Main Business

Table 188. Repraper Latest Developments

Table 189. MeltInk Basic Information, 3D Printing Plastic Filament Material

Manufacturing Base, Sales Area and Its Competitors

Table 190. MeltInk 3D Printing Plastic Filament Material Product Portfolios and Specifications

Table 191. Meltlnk 3D Printing Plastic Filament Material Sales (Tons), Revenue (\$

Million), Price (US\$/Ton) and Gross Margin (2019-2024)

Table 192. MeltInk Main Business

Table 193. MeltInk Latest Developments

Table 194. COEX 3D Basic Information, 3D Printing Plastic Filament Material

Manufacturing Base, Sales Area and Its Competitors

Table 195. COEX 3D 3D Printing Plastic Filament Material Product Portfolios and Specifications

Table 196. COEX 3D 3D Printing Plastic Filament Material Sales (Tons), Revenue (\$

Million), Price (US\$/Ton) and Gross Margin (2019-2024)

Table 197. COEX 3D Main Business

Table 198. COEX 3D Latest Developments

Table 199. MG Chemicals Basic Information, 3D Printing Plastic Filament Material

Manufacturing Base, Sales Area and Its Competitors

Table 200. MG Chemicals 3D Printing Plastic Filament Material Product Portfolios and Specifications

Table 201. MG Chemicals 3D Printing Plastic Filament Material Sales (Tons), Revenue

(\$ Million), Price (US\$/Ton) and Gross Margin (2019-2024)

Table 202. MG Chemicals Main Business

Table 203. MG Chemicals Latest Developments

Table 204. ProtoPlant Basic Information, 3D Printing Plastic Filament Material

Manufacturing Base, Sales Area and Its Competitors

Table 205. ProtoPlant 3D Printing Plastic Filament Material Product Portfolios and Specifications

Table 206. ProtoPlant 3D Printing Plastic Filament Material Sales (Tons), Revenue (\$



Million), Price (US\$/Ton) and Gross Margin (2019-2024)

Table 207. ProtoPlant Main Business

Table 208. ProtoPlant Latest Developments

Table 209. 3Dom Basic Information, 3D Printing Plastic Filament Material Manufacturing

Base, Sales Area and Its Competitors

Table 210. 3Dom 3D Printing Plastic Filament Material Product Portfolios and Specifications

Table 211. 3Dom 3D Printing Plastic Filament Material Sales (Tons), Revenue (\$

Million), Price (US\$/Ton) and Gross Margin (2019-2024)

Table 212. 3Dom Main Business

Table 213. 3Dom Latest Developments

Table 214. Zortrax Basic Information, 3D Printing Plastic Filament Material

Manufacturing Base, Sales Area and Its Competitors

Table 215. Zortrax 3D Printing Plastic Filament Material Product Portfolios and Specifications

Table 216. Zortrax 3D Printing Plastic Filament Material Sales (Tons), Revenue (\$

Million), Price (US\$/Ton) and Gross Margin (2019-2024)

Table 217. Zortrax Main Business

Table 218. Zortrax Latest Developments

Table 219. Filatech Basic Information, 3D Printing Plastic Filament Material

Manufacturing Base, Sales Area and Its Competitors

Table 220. Filatech 3D Printing Plastic Filament Material Product Portfolios and Specifications

Table 221. Filatech 3D Printing Plastic Filament Material Sales (Tons), Revenue (\$

Million), Price (US\$/Ton) and Gross Margin (2019-2024)

Table 222. Filatech Main Business

Table 223. Filatech Latest Developments

Table 224. MyMat Basic Information, 3D Printing Plastic Filament Material

Manufacturing Base, Sales Area and Its Competitors

Table 225. MyMat 3D Printing Plastic Filament Material Product Portfolios and Specifications

Table 226. MyMat 3D Printing Plastic Filament Material Sales (Tons), Revenue (\$

Million), Price (US\$/Ton) and Gross Margin (2019-2024)

Table 227. MyMat Main Business

Table 228. MyMat Latest Developments

Table 229. FormFutura Basic Information, 3D Printing Plastic Filament Material

Manufacturing Base, Sales Area and Its Competitors

Table 230. FormFutura 3D Printing Plastic Filament Material Product Portfolios and Specifications



Table 231. FormFutura 3D Printing Plastic Filament Material Sales (Tons), Revenue (\$ Million), Price (US\$/Ton) and Gross Margin (2019-2024)

Table 232. FormFutura Main Business

Table 233. FormFutura Latest Developments

Table 234. Tiertime Basic Information, 3D Printing Plastic Filament Material

Manufacturing Base, Sales Area and Its Competitors

Table 235. Tiertime 3D Printing Plastic Filament Material Product Portfolios and Specifications

Table 236. Tiertime 3D Printing Plastic Filament Material Sales (Tons), Revenue (\$ Million), Price (US\$/Ton) and Gross Margin (2019-2024)

Table 237. Tiertime Main Business

Table 238. Tiertime Latest Developments

Table 239. TreeD Filaments Basic Information, 3D Printing Plastic Filament Material Manufacturing Base, Sales Area and Its Competitors

Table 240. TreeD Filaments 3D Printing Plastic Filament Material Product Portfolios and Specifications

Table 241. TreeD Filaments 3D Printing Plastic Filament Material Sales (Tons),

Revenue (\$ Million), Price (US\$/Ton) and Gross Margin (2019-2024)

Table 242. TreeD Filaments Main Business

Table 243. TreeD Filaments Latest Developments

Table 244. Push Plastic Basic Information, 3D Printing Plastic Filament Material Manufacturing Base, Sales Area and Its Competitors

Table 245. Push Plastic 3D Printing Plastic Filament Material Product Portfolios and Specifications

Table 246. Push Plastic 3D Printing Plastic Filament Material Sales (Tons), Revenue (\$ Million), Price (US\$/Ton) and Gross Margin (2019-2024)

Table 247. Push Plastic Main Business

Table 248. Push Plastic Latest Developments

Table 249. Real Filament Basic Information, 3D Printing Plastic Filament Material Manufacturing Base, Sales Area and Its Competitors

Table 250. Real Filament 3D Printing Plastic Filament Material Product Portfolios and Specifications

Table 251. Real Filament 3D Printing Plastic Filament Material Sales (Tons), Revenue (\$ Million), Price (US\$/Ton) and Gross Margin (2019-2024)

Table 252. Real Filament Main Business

Table 253. Real Filament Latest Developments



List Of Figures

LIST OF FIGURES

- Figure 1. Picture of 3D Printing Plastic Filament Material
- Figure 2. 3D Printing Plastic Filament Material Report Years Considered
- Figure 3. Research Objectives
- Figure 4. Research Methodology
- Figure 5. Research Process and Data Source
- Figure 6. Global 3D Printing Plastic Filament Material Sales Growth Rate 2019-2030 (Tons)
- Figure 7. Global 3D Printing Plastic Filament Material Revenue Growth Rate 2019-2030 (\$ millions)
- Figure 8. 3D Printing Plastic Filament Material Sales by Geographic Region (2019, 2023 & 2030) & (\$ millions)
- Figure 9. 3D Printing Plastic Filament Material Sales Market Share by Country/Region (2023)
- Figure 10. 3D Printing Plastic Filament Material Sales Market Share by Country/Region (2019, 2023 & 2030)
- Figure 11. Product Picture of ABS Material
- Figure 12. Product Picture of PLA Material
- Figure 13. Product Picture of PET Material
- Figure 14. Product Picture of Other
- Figure 15. Global 3D Printing Plastic Filament Material Sales Market Share by Type in 2023
- Figure 16. Global 3D Printing Plastic Filament Material Revenue Market Share by Type (2019-2024)
- Figure 17. 3D Printing Plastic Filament Material Consumed in Medical
- Figure 18. Global 3D Printing Plastic Filament Material Market: Medical (2019-2024) & (Tons)
- Figure 19. 3D Printing Plastic Filament Material Consumed in Automotive
- Figure 20. Global 3D Printing Plastic Filament Material Market: Automotive (2019-2024) & (Tons)
- Figure 21. 3D Printing Plastic Filament Material Consumed in Aerospace
- Figure 22. Global 3D Printing Plastic Filament Material Market: Aerospace (2019-2024) & (Tons)
- Figure 23. 3D Printing Plastic Filament Material Consumed in Manufacturing
- Figure 24. Global 3D Printing Plastic Filament Material Market: Manufacturing (2019-2024) & (Tons)



- Figure 25. 3D Printing Plastic Filament Material Consumed in Military
- Figure 26. Global 3D Printing Plastic Filament Material Market: Military (2019-2024) & (Tons)
- Figure 27. 3D Printing Plastic Filament Material Consumed in Other
- Figure 28. Global 3D Printing Plastic Filament Material Market: Other (2019-2024) & (Tons)
- Figure 29. Global 3D Printing Plastic Filament Material Sale Market Share by Application (2023)
- Figure 30. Global 3D Printing Plastic Filament Material Revenue Market Share by Application in 2023
- Figure 31. 3D Printing Plastic Filament Material Sales by Company in 2023 (Tons)
- Figure 32. Global 3D Printing Plastic Filament Material Sales Market Share by Company in 2023
- Figure 33. 3D Printing Plastic Filament Material Revenue by Company in 2023 (\$ millions)
- Figure 34. Global 3D Printing Plastic Filament Material Revenue Market Share by Company in 2023
- Figure 35. Global 3D Printing Plastic Filament Material Sales Market Share by Geographic Region (2019-2024)
- Figure 36. Global 3D Printing Plastic Filament Material Revenue Market Share by Geographic Region in 2023
- Figure 37. Americas 3D Printing Plastic Filament Material Sales 2019-2024 (Tons)
- Figure 38. Americas 3D Printing Plastic Filament Material Revenue 2019-2024 (\$ millions)
- Figure 39. APAC 3D Printing Plastic Filament Material Sales 2019-2024 (Tons)
- Figure 40. APAC 3D Printing Plastic Filament Material Revenue 2019-2024 (\$ millions)
- Figure 41. Europe 3D Printing Plastic Filament Material Sales 2019-2024 (Tons)
- Figure 42. Europe 3D Printing Plastic Filament Material Revenue 2019-2024 (\$ millions)
- Figure 43. Middle East & Africa 3D Printing Plastic Filament Material Sales 2019-2024 (Tons)
- Figure 44. Middle East & Africa 3D Printing Plastic Filament Material Revenue 2019-2024 (\$ millions)
- Figure 45. Americas 3D Printing Plastic Filament Material Sales Market Share by Country in 2023
- Figure 46. Americas 3D Printing Plastic Filament Material Revenue Market Share by Country (2019-2024)
- Figure 47. Americas 3D Printing Plastic Filament Material Sales Market Share by Type (2019-2024)
- Figure 48. Americas 3D Printing Plastic Filament Material Sales Market Share by



Application (2019-2024)

Figure 49. United States 3D Printing Plastic Filament Material Revenue Growth 2019-2024 (\$ millions)

Figure 50. Canada 3D Printing Plastic Filament Material Revenue Growth 2019-2024 (\$ millions)

Figure 51. Mexico 3D Printing Plastic Filament Material Revenue Growth 2019-2024 (\$ millions)

Figure 52. Brazil 3D Printing Plastic Filament Material Revenue Growth 2019-2024 (\$ millions)

Figure 53. APAC 3D Printing Plastic Filament Material Sales Market Share by Region in 2023

Figure 54. APAC 3D Printing Plastic Filament Material Revenue Market Share by Region (2019-2024)

Figure 55. APAC 3D Printing Plastic Filament Material Sales Market Share by Type (2019-2024)

Figure 56. APAC 3D Printing Plastic Filament Material Sales Market Share by Application (2019-2024)

Figure 57. China 3D Printing Plastic Filament Material Revenue Growth 2019-2024 (\$ millions)

Figure 58. Japan 3D Printing Plastic Filament Material Revenue Growth 2019-2024 (\$ millions)

Figure 59. South Korea 3D Printing Plastic Filament Material Revenue Growth 2019-2024 (\$ millions)

Figure 60. Southeast Asia 3D Printing Plastic Filament Material Revenue Growth 2019-2024 (\$ millions)

Figure 61. India 3D Printing Plastic Filament Material Revenue Growth 2019-2024 (\$ millions)

Figure 62. Australia 3D Printing Plastic Filament Material Revenue Growth 2019-2024 (\$ millions)

Figure 63. China Taiwan 3D Printing Plastic Filament Material Revenue Growth 2019-2024 (\$ millions)

Figure 64. Europe 3D Printing Plastic Filament Material Sales Market Share by Country in 2023

Figure 65. Europe 3D Printing Plastic Filament Material Revenue Market Share by Country (2019-2024)

Figure 66. Europe 3D Printing Plastic Filament Material Sales Market Share by Type (2019-2024)

Figure 67. Europe 3D Printing Plastic Filament Material Sales Market Share by Application (2019-2024)



- Figure 68. Germany 3D Printing Plastic Filament Material Revenue Growth 2019-2024 (\$ millions)
- Figure 69. France 3D Printing Plastic Filament Material Revenue Growth 2019-2024 (\$ millions)
- Figure 70. UK 3D Printing Plastic Filament Material Revenue Growth 2019-2024 (\$ millions)
- Figure 71. Italy 3D Printing Plastic Filament Material Revenue Growth 2019-2024 (\$ millions)
- Figure 72. Russia 3D Printing Plastic Filament Material Revenue Growth 2019-2024 (\$ millions)
- Figure 73. Middle East & Africa 3D Printing Plastic Filament Material Sales Market Share by Country (2019-2024)
- Figure 74. Middle East & Africa 3D Printing Plastic Filament Material Sales Market Share by Type (2019-2024)
- Figure 75. Middle East & Africa 3D Printing Plastic Filament Material Sales Market Share by Application (2019-2024)
- Figure 76. Egypt 3D Printing Plastic Filament Material Revenue Growth 2019-2024 (\$ millions)
- Figure 77. South Africa 3D Printing Plastic Filament Material Revenue Growth 2019-2024 (\$ millions)
- Figure 78. Israel 3D Printing Plastic Filament Material Revenue Growth 2019-2024 (\$ millions)
- Figure 79. Turkey 3D Printing Plastic Filament Material Revenue Growth 2019-2024 (\$ millions)
- Figure 80. GCC Countries 3D Printing Plastic Filament Material Revenue Growth 2019-2024 (\$ millions)
- Figure 81. Manufacturing Cost Structure Analysis of 3D Printing Plastic Filament Material in 2023
- Figure 82. Manufacturing Process Analysis of 3D Printing Plastic Filament Material
- Figure 83. Industry Chain Structure of 3D Printing Plastic Filament Material
- Figure 84. Channels of Distribution
- Figure 85. Global 3D Printing Plastic Filament Material Sales Market Forecast by Region (2025-2030)
- Figure 86. Global 3D Printing Plastic Filament Material Revenue Market Share Forecast by Region (2025-2030)
- Figure 87. Global 3D Printing Plastic Filament Material Sales Market Share Forecast by Type (2025-2030)
- Figure 88. Global 3D Printing Plastic Filament Material Revenue Market Share Forecast by Type (2025-2030)



Figure 89. Global 3D Printing Plastic Filament Material Sales Market Share Forecast by Application (2025-2030)

Figure 90. Global 3D Printing Plastic Filament Material Revenue Market Share Forecast by Application (2025-2030)



I would like to order

Product name: Global 3D Printing Plastic Filament Material Market Growth 2024-2030

Product link: https://marketpublishers.com/r/G41607D3EE42EN.html

Price: US\$ 3,660.00 (Single User License / Electronic Delivery)

If you want to order Corporate License or Hard Copy, please, contact our Customer

Service:

info@marketpublishers.com

Payment

To pay by Credit Card (Visa, MasterCard, American Express, PayPal), please, click button on product page https://marketpublishers.com/r/G41607D3EE42EN.html

To pay by Wire Transfer, please, fill in your contact details in the form below:

First name:	
Last name:	
Email:	
Company:	
Address:	
City:	
Zip code:	
Country:	
Tel:	
Fax:	
Your message:	
	**All fields are required
	Custumer signature

Please, note that by ordering from marketpublishers.com you are agreeing to our Terms & Conditions at https://marketpublishers.com/docs/terms.html

To place an order via fax simply print this form, fill in the information below and fax the completed form to +44 20 7900 3970