

Global 3D Printing Cobalt-based Alloy Market Growth 2023-2029

https://marketpublishers.com/r/GB4FE42C083FEN.html

Date: November 2023

Pages: 106

Price: US\$ 3,660.00 (Single User License)

ID: GB4FE42C083FEN

Abstracts

The report requires updating with new data and is sent in 48 hours after order is placed.

According to our LPI (LP Information) latest study, the global 3D Printing Cobalt-based Alloy market size was valued at US\$ million in 2022. With growing demand in downstream market, the 3D Printing Cobalt-based Alloy is forecast to a readjusted size of US\$ million by 2029 with a CAGR of % during review period.

The research report highlights the growth potential of the global 3D Printing Cobalt-based Alloy market. 3D Printing Cobalt-based Alloy are expected to show stable growth in the future market. However, product differentiation, reducing costs, and supply chain optimization remain crucial for the widespread adoption of 3D Printing Cobalt-based Alloy. Market players need to invest in research and development, forge strategic partnerships, and align their offerings with evolving consumer preferences to capitalize on the immense opportunities presented by the 3D Printing Cobalt-based Alloy market.

3D printing with cobalt-based alloys involves using additive manufacturing techniques to create objects or parts using materials that are predominantly composed of cobalt. Cobalt-based alloys are known for their high strength, corrosion resistance, and excellent high-temperature properties.

Key Features:

The report on 3D Printing Cobalt-based Alloy market reflects various aspects and provide valuable insights into the industry.

Market Size and Growth: The research report provide an overview of the current size



and growth of the 3D Printing Cobalt-based Alloy market. It may include historical data, market segmentation by Type (e.g., 0-10?m, 10-30?m), and regional breakdowns.

Market Drivers and Challenges: The report can identify and analyse the factors driving the growth of the 3D Printing Cobalt-based Alloy market, such as government regulations, environmental concerns, technological advancements, and changing consumer preferences. It can also highlight the challenges faced by the industry, including infrastructure limitations, range anxiety, and high upfront costs.

Competitive Landscape: The research report provides analysis of the competitive landscape within the 3D Printing Cobalt-based Alloy market. It includes profiles of key players, their market share, strategies, and product offerings. The report can also highlight emerging players and their potential impact on the market.

Technological Developments: The research report can delve into the latest technological developments in the 3D Printing Cobalt-based Alloy industry. This include advancements in 3D Printing Cobalt-based Alloy technology, 3D Printing Cobalt-based Alloy new entrants, 3D Printing Cobalt-based Alloy new investment, and other innovations that are shaping the future of 3D Printing Cobalt-based Alloy.

Downstream Procumbent Preference: The report can shed light on customer procumbent behaviour and adoption trends in the 3D Printing Cobalt-based Alloy market. It includes factors influencing customer ' purchasing decisions, preferences for 3D Printing Cobalt-based Alloy product.

Government Policies and Incentives: The research report analyse the impact of government policies and incentives on the 3D Printing Cobalt-based Alloy market. This may include an assessment of regulatory frameworks, subsidies, tax incentives, and other measures aimed at promoting 3D Printing Cobalt-based Alloy market. The report also evaluates the effectiveness of these policies in driving market growth.

Environmental Impact and Sustainability: The research report assess the environmental impact and sustainability aspects of the 3D Printing Cobalt-based Alloy market.

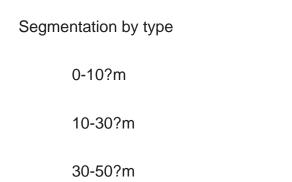
Market Forecasts and Future Outlook: Based on the analysis conducted, the research report provide market forecasts and outlook for the 3D Printing Cobalt-based Alloy industry. This includes projections of market size, growth rates, regional trends, and predictions on technological advancements and policy developments.



Recommendations and Opportunities: The report conclude with recommendations for industry stakeholders, policymakers, and investors. It highlights potential opportunities for market players to capitalize on emerging trends, overcome challenges, and contribute to the growth and development of the 3D Printing Cobalt-based Alloy market.

Market Segmentation:

3D Printing Cobalt-based Alloy market is split by Type and by Application. For the period 2018-2029, the growth among segments provides accurate calculations and forecasts for consumption value by Type, and by Application in terms of volume and value.



Segmentation by application

50-150?m

Aerospace	
Automotive	
Medical	
Mold	

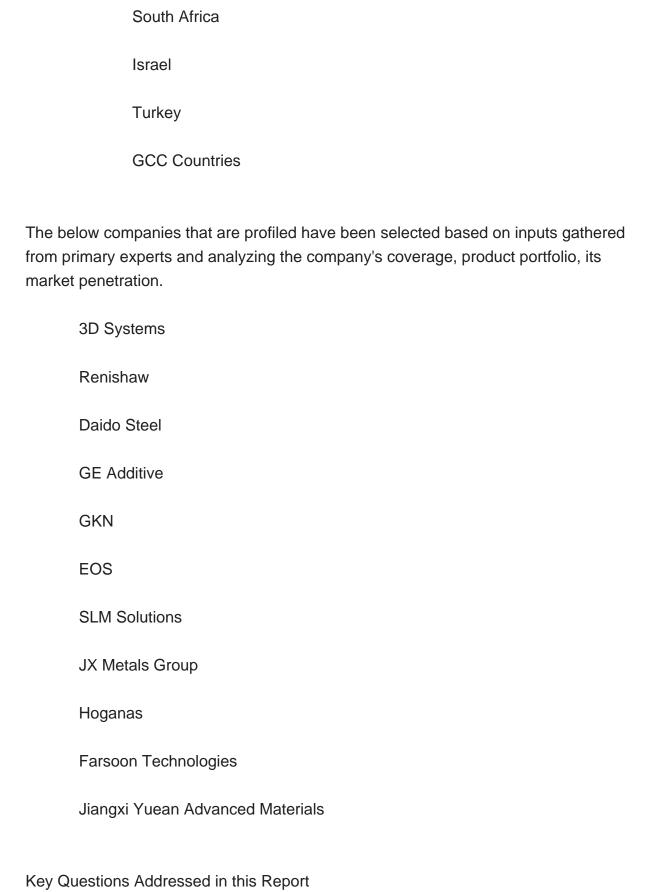
Others

This report also splits the market by region:



Americas **United States** Canada Mexico Brazil **APAC** China Japan Korea Southeast Asia India Australia Europe Germany France UK Italy Russia Middle East & Africa Egypt







What is the 10-year outlook for the global 3D Printing Cobalt-based Alloy market?

What factors are driving 3D Printing Cobalt-based Alloy market growth, globally and by region?

Which technologies are poised for the fastest growth by market and region?

How do 3D Printing Cobalt-based Alloy market opportunities vary by end market size?

How does 3D Printing Cobalt-based Alloy break out type, application?



Contents

The report requires updating with new data and is sent in 48 hours after order is placed.

According to our LPI (LP Information) latest study, the global 3D Printing Cobalt-based Alloy market size was valued at US\$ million in 2022. With growing demand in downstream market, the 3D Printing Cobalt-based Alloy is forecast to a readjusted size of US\$ million by 2029 with a CAGR of % during review period.

The research report highlights the growth potential of the global 3D Printing Cobalt-based Alloy market. 3D Printing Cobalt-based Alloy are expected to show stable growth in the future market. However, product differentiation, reducing costs, and supply chain optimization remain crucial for the widespread adoption of 3D Printing Cobalt-based Alloy. Market players need to invest in research and development, forge strategic partnerships, and align their offerings with evolving consumer preferences to capitalize on the immense opportunities presented by the 3D Printing Cobalt-based Alloy market.

3D printing with cobalt-based alloys involves using additive manufacturing techniques to create objects or parts using materials that are predominantly composed of cobalt. Cobalt-based alloys are known for their high strength, corrosion resistance, and excellent high-temperature properties.

Key Features:

The report on 3D Printing Cobalt-based Alloy market reflects various aspects and provide valuable insights into the industry.

Market Size and Growth: The research report provide an overview of the current size and growth of the 3D Printing Cobalt-based Alloy market. It may include historical data, market segmentation by Type (e.g., 0-10?m, 10-30?m), and regional breakdowns.

Market Drivers and Challenges: The report can identify and analyse the factors driving the growth of the 3D Printing Cobalt-based Alloy market, such as government regulations, environmental concerns, technological advancements, and changing consumer preferences. It can also highlight the challenges faced by the industry, including infrastructure limitations, range anxiety, and high upfront costs.

Competitive Landscape: The research report provides analysis of the competitive



landscape within the 3D Printing Cobalt-based Alloy market. It includes profiles of key players, their market share, strategies, and product offerings. The report can also highlight emerging players and their potential impact on the market.

Technological Developments: The research report can delve into the latest technological developments in the 3D Printing Cobalt-based Alloy industry. This include advancements in 3D Printing Cobalt-based Alloy technology, 3D Printing Cobalt-based Alloy new entrants, 3D Printing Cobalt-based Alloy new investment, and other innovations that are shaping the future of 3D Printing Cobalt-based Alloy.

Downstream Procumbent Preference: The report can shed light on customer procumbent behaviour and adoption trends in the 3D Printing Cobalt-based Alloy market. It includes factors influencing customer ' purchasing decisions, preferences for 3D Printing Cobalt-based Alloy product.

Government Policies and Incentives: The research report analyse the impact of government policies and incentives on the 3D Printing Cobalt-based Alloy market. This may include an assessment of regulatory frameworks, subsidies, tax incentives, and other measures aimed at promoting 3D Printing Cobalt-based Alloy market. The report also evaluates the effectiveness of these policies in driving market growth.

Environmental Impact and Sustainability: The research report assess the environmental impact and sustainability aspects of the 3D Printing Cobalt-based Alloy market.

Market Forecasts and Future Outlook: Based on the analysis conducted, the research report provide market forecasts and outlook for the 3D Printing Cobalt-based Alloy industry. This includes projections of market size, growth rates, regional trends, and predictions on technological advancements and policy developments.

Recommendations and Opportunities: The report conclude with recommendations for industry stakeholders, policymakers, and investors. It highlights potential opportunities for market players to capitalize on emerging trends, overcome challenges, and contribute to the growth and development of the 3D Printing Cobalt-based Alloy market.

Market Segmentation:

3D Printing Cobalt-based Alloy market is split by Type and by Application. For the period 2018-2029, the growth among segments provides accurate calculations and forecasts for consumption value by Type, and by Application in terms of volume and



value.			
Segmentation by type			
0-10?m			
10-30?m			
30-50?m			
50-150?m			
Segmentation by application			
Aerospace			
Automotive			
Medical			
Mold			
Others			
This report also splits the market by region:			
Americas			
United States			
Canada			
Mexico			
Brazil			
ΔΡΔ			

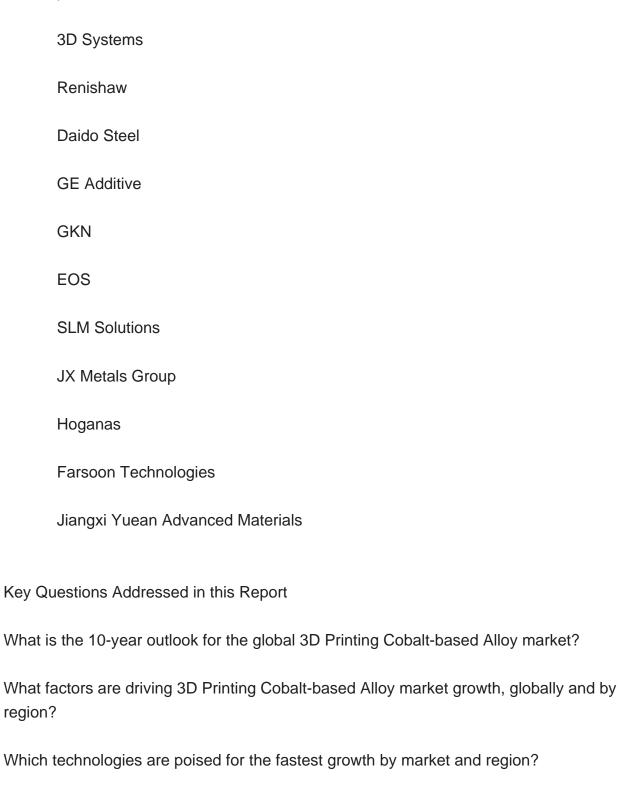


	China	
	Japan	
	Korea	
	Southeast Asia	
	India	
	Australia	
Europe		
	Germany	
	France	
	UK	
	Italy	
	Russia	
Middl	e East & Africa	
	Egypt	
	South Africa	
	Israel	
	Turkey	
	GCC Countries	

The below companies that are profiled have been selected based on inputs gathered



from primary experts and analyzing the company's coverage, product portfolio, its market penetration.



How do 3D Printing Cobalt-based Alloy market opportunities vary by end market size?

How does 3D Printing Cobalt-based Alloy break out type, application?



List Of Tables

LIST OF TABLES

Table 1. 3D Printing Cobalt-based Alloy Annual Sales CAGR by Geographic Region (2018, 2022 & 2029) & (\$ millions)

Table 2. 3D Printing Cobalt-based Alloy Annual Sales CAGR by Country/Region (2018, 2022 & 2029) & (\$ millions)

Table 3. Major Players of 0-10?m

Table 4. Major Players of 10-30?m

Table 5. Major Players of 30-50?m

Table 6. Major Players of 50-150?m

Table 7. Global 3D Printing Cobalt-based Alloy Sales by Type (2018-2023) & (Tons)

Table 8. Global 3D Printing Cobalt-based Alloy Sales Market Share by Type (2018-2023)

Table 9. Global 3D Printing Cobalt-based Alloy Revenue by Type (2018-2023) & (\$ million)

Table 10. Global 3D Printing Cobalt-based Alloy Revenue Market Share by Type (2018-2023)

Table 11. Global 3D Printing Cobalt-based Alloy Sale Price by Type (2018-2023) & (US\$/Ton)

Table 12. Global 3D Printing Cobalt-based Alloy Sales by Application (2018-2023) & (Tons)

Table 13. Global 3D Printing Cobalt-based Alloy Sales Market Share by Application (2018-2023)

Table 14. Global 3D Printing Cobalt-based Alloy Revenue by Application (2018-2023)

Table 15. Global 3D Printing Cobalt-based Alloy Revenue Market Share by Application (2018-2023)

Table 16. Global 3D Printing Cobalt-based Alloy Sale Price by Application (2018-2023) & (US\$/Ton)

Table 17. Global 3D Printing Cobalt-based Alloy Sales by Company (2018-2023) & (Tons)

Table 18. Global 3D Printing Cobalt-based Alloy Sales Market Share by Company (2018-2023)

Table 19. Global 3D Printing Cobalt-based Alloy Revenue by Company (2018-2023) (\$ Millions)

Table 20. Global 3D Printing Cobalt-based Alloy Revenue Market Share by Company (2018-2023)

Table 21. Global 3D Printing Cobalt-based Alloy Sale Price by Company (2018-2023) &



(US\$/Ton)

Table 22. Key Manufacturers 3D Printing Cobalt-based Alloy Producing Area Distribution and Sales Area

Table 23. Players 3D Printing Cobalt-based Alloy Products Offered

Table 24. 3D Printing Cobalt-based Alloy Concentration Ratio (CR3, CR5 and CR10) & (2018-2023)

Table 25. New Products and Potential Entrants

Table 26. Mergers & Acquisitions, Expansion

Table 27. Global 3D Printing Cobalt-based Alloy Sales by Geographic Region (2018-2023) & (Tons)

Table 28. Global 3D Printing Cobalt-based Alloy Sales Market Share Geographic Region (2018-2023)

Table 29. Global 3D Printing Cobalt-based Alloy Revenue by Geographic Region (2018-2023) & (\$ millions)

Table 30. Global 3D Printing Cobalt-based Alloy Revenue Market Share by Geographic Region (2018-2023)

Table 31. Global 3D Printing Cobalt-based Alloy Sales by Country/Region (2018-2023) & (Tons)

Table 32. Global 3D Printing Cobalt-based Alloy Sales Market Share by Country/Region (2018-2023)

Table 33. Global 3D Printing Cobalt-based Alloy Revenue by Country/Region (2018-2023) & (\$ millions)

Table 34. Global 3D Printing Cobalt-based Alloy Revenue Market Share by Country/Region (2018-2023)

Table 35. Americas 3D Printing Cobalt-based Alloy Sales by Country (2018-2023) & (Tons)

Table 36. Americas 3D Printing Cobalt-based Alloy Sales Market Share by Country (2018-2023)

Table 37. Americas 3D Printing Cobalt-based Alloy Revenue by Country (2018-2023) & (\$ Millions)

Table 38. Americas 3D Printing Cobalt-based Alloy Revenue Market Share by Country (2018-2023)

Table 39. Americas 3D Printing Cobalt-based Alloy Sales by Type (2018-2023) & (Tons)

Table 40. Americas 3D Printing Cobalt-based Alloy Sales by Application (2018-2023) & (Tons)

Table 41. APAC 3D Printing Cobalt-based Alloy Sales by Region (2018-2023) & (Tons)

Table 42. APAC 3D Printing Cobalt-based Alloy Sales Market Share by Region (2018-2023)

Table 43. APAC 3D Printing Cobalt-based Alloy Revenue by Region (2018-2023) & (\$



Millions)

Table 44. APAC 3D Printing Cobalt-based Alloy Revenue Market Share by Region (2018-2023)

Table 45. APAC 3D Printing Cobalt-based Alloy Sales by Type (2018-2023) & (Tons)

Table 46. APAC 3D Printing Cobalt-based Alloy Sales by Application (2018-2023) & (Tons)

Table 47. Europe 3D Printing Cobalt-based Alloy Sales by Country (2018-2023) & (Tons)

Table 48. Europe 3D Printing Cobalt-based Alloy Sales Market Share by Country (2018-2023)

Table 49. Europe 3D Printing Cobalt-based Alloy Revenue by Country (2018-2023) & (\$ Millions)

Table 50. Europe 3D Printing Cobalt-based Alloy Revenue Market Share by Country (2018-2023)

Table 51. Europe 3D Printing Cobalt-based Alloy Sales by Type (2018-2023) & (Tons)

Table 52. Europe 3D Printing Cobalt-based Alloy Sales by Application (2018-2023) & (Tons)

Table 53. Middle East & Africa 3D Printing Cobalt-based Alloy Sales by Country (2018-2023) & (Tons)

Table 54. Middle East & Africa 3D Printing Cobalt-based Alloy Sales Market Share by Country (2018-2023)

Table 55. Middle East & Africa 3D Printing Cobalt-based Alloy Revenue by Country (2018-2023) & (\$ Millions)

Table 56. Middle East & Africa 3D Printing Cobalt-based Alloy Revenue Market Share by Country (2018-2023)

Table 57. Middle East & Africa 3D Printing Cobalt-based Alloy Sales by Type (2018-2023) & (Tons)

Table 58. Middle East & Africa 3D Printing Cobalt-based Alloy Sales by Application (2018-2023) & (Tons)

Table 59. Key Market Drivers & Growth Opportunities of 3D Printing Cobalt-based Alloy

Table 60. Key Market Challenges & Risks of 3D Printing Cobalt-based Alloy

Table 61. Key Industry Trends of 3D Printing Cobalt-based Alloy

Table 62. 3D Printing Cobalt-based Alloy Raw Material

Table 63. Key Suppliers of Raw Materials

Table 64. 3D Printing Cobalt-based Alloy Distributors List

Table 65. 3D Printing Cobalt-based Alloy Customer List

Table 66. Global 3D Printing Cobalt-based Alloy Sales Forecast by Region (2024-2029) & (Tons)

Table 67. Global 3D Printing Cobalt-based Alloy Revenue Forecast by Region



(2024-2029) & (\$ millions)

Table 68. Americas 3D Printing Cobalt-based Alloy Sales Forecast by Country (2024-2029) & (Tons)

Table 69. Americas 3D Printing Cobalt-based Alloy Revenue Forecast by Country (2024-2029) & (\$ millions)

Table 70. APAC 3D Printing Cobalt-based Alloy Sales Forecast by Region (2024-2029) & (Tons)

Table 71. APAC 3D Printing Cobalt-based Alloy Revenue Forecast by Region (2024-2029) & (\$ millions)

Table 72. Europe 3D Printing Cobalt-based Alloy Sales Forecast by Country (2024-2029) & (Tons)

Table 73. Europe 3D Printing Cobalt-based Alloy Revenue Forecast by Country (2024-2029) & (\$ millions)

Table 74. Middle East & Africa 3D Printing Cobalt-based Alloy Sales Forecast by Country (2024-2029) & (Tons)

Table 75. Middle East & Africa 3D Printing Cobalt-based Alloy Revenue Forecast by Country (2024-2029) & (\$ millions)

Table 76. Global 3D Printing Cobalt-based Alloy Sales Forecast by Type (2024-2029) & (Tons)

Table 77. Global 3D Printing Cobalt-based Alloy Revenue Forecast by Type (2024-2029) & (\$ Millions)

Table 78. Global 3D Printing Cobalt-based Alloy Sales Forecast by Application (2024-2029) & (Tons)

Table 79. Global 3D Printing Cobalt-based Alloy Revenue Forecast by Application (2024-2029) & (\$ Millions)

Table 80. 3D Systems Basic Information, 3D Printing Cobalt-based Alloy Manufacturing Base, Sales Area and Its Competitors

Table 81. 3D Systems 3D Printing Cobalt-based Alloy Product Portfolios and Specifications

Table 82. 3D Systems 3D Printing Cobalt-based Alloy Sales (Tons), Revenue (\$ Million), Price (US\$/Ton) and Gross Margin (2018-2023)

Table 83. 3D Systems Main Business

Table 84. 3D Systems Latest Developments

Table 85. Renishaw Basic Information, 3D Printing Cobalt-based Alloy Manufacturing Base, Sales Area and Its Competitors

Table 86. Renishaw 3D Printing Cobalt-based Alloy Product Portfolios and Specifications

Table 87. Renishaw 3D Printing Cobalt-based Alloy Sales (Tons), Revenue (\$ Million), Price (US\$/Ton) and Gross Margin (2018-2023)



Table 88. Renishaw Main Business

Table 89. Renishaw Latest Developments

Table 90. Daido Steel Basic Information, 3D Printing Cobalt-based Alloy Manufacturing

Base, Sales Area and Its Competitors

Table 91. Daido Steel 3D Printing Cobalt-based Alloy Product Portfolios and Specifications

Table 92. Daido Steel 3D Printing Cobalt-based Alloy Sales (Tons), Revenue (\$ Million),

Price (US\$/Ton) and Gross Margin (2018-2023)

Table 93. Daido Steel Main Business

Table 94. Daido Steel Latest Developments

Table 95. GE Additive Basic Information, 3D Printing Cobalt-based Alloy Manufacturing

Base, Sales Area and Its Competitors

Table 96. GE Additive 3D Printing Cobalt-based Alloy Product Portfolios and

Specifications

Table 97. GE Additive 3D Printing Cobalt-based Alloy Sales (Tons), Revenue (\$

Million), Price (US\$/Ton) and Gross Margin (2018-2023)

Table 98. GE Additive Main Business

Table 99. GE Additive Latest Developments

Table 100. GKN Basic Information, 3D Printing Cobalt-based Alloy Manufacturing Base,

Sales Area and Its Competitors

Table 101. GKN 3D Printing Cobalt-based Alloy Product Portfolios and Specifications

Table 102. GKN 3D Printing Cobalt-based Alloy Sales (Tons), Revenue (\$ Million),

Price (US\$/Ton) and Gross Margin (2018-2023)

Table 103. GKN Main Business

Table 104. GKN Latest Developments

Table 105. EOS Basic Information, 3D Printing Cobalt-based Alloy Manufacturing Base,

Sales Area and Its Competitors

Table 106. EOS 3D Printing Cobalt-based Alloy Product Portfolios and Specifications

Table 107. EOS 3D Printing Cobalt-based Alloy Sales (Tons), Revenue (\$ Million), Price

(US\$/Ton) and Gross Margin (2018-2023)

Table 108. EOS Main Business

Table 109. EOS Latest Developments

Table 110. SLM Solutions Basic Information, 3D Printing Cobalt-based Alloy

Manufacturing Base, Sales Area and Its Competitors

Table 111. SLM Solutions 3D Printing Cobalt-based Alloy Product Portfolios and

Specifications

Table 112. SLM Solutions 3D Printing Cobalt-based Alloy Sales (Tons), Revenue (\$

Million), Price (US\$/Ton) and Gross Margin (2018-2023)

Table 113. SLM Solutions Main Business



Table 114. SLM Solutions Latest Developments

Table 115. JX Metals Group Basic Information, 3D Printing Cobalt-based Alloy

Manufacturing Base, Sales Area and Its Competitors

Table 116. JX Metals Group 3D Printing Cobalt-based Alloy Product Portfolios and Specifications

Table 117. JX Metals Group 3D Printing Cobalt-based Alloy Sales (Tons), Revenue (\$ Million), Price (US\$/Ton) and Gross Margin (2018-2023)

Table 118. JX Metals Group Main Business

Table 119. JX Metals Group Latest Developments

Table 120. Hoganas Basic Information, 3D Printing Cobalt-based Alloy Manufacturing

Base, Sales Area and Its Competitors

Table 121. Hoganas 3D Printing Cobalt-based Alloy Product Portfolios and Specifications

Table 122. Hoganas 3D Printing Cobalt-based Alloy Sales (Tons), Revenue (\$ Million),

Price (US\$/Ton) and Gross Margin (2018-2023)

Table 123. Hoganas Main Business

Table 124. Hoganas Latest Developments

Table 125. Farsoon Technologies Basic Information, 3D Printing Cobalt-based Alloy

Manufacturing Base, Sales Area and Its Competitors

Table 126. Farsoon Technologies 3D Printing Cobalt-based Alloy Product Portfolios and Specifications

Table 127. Farsoon Technologies 3D Printing Cobalt-based Alloy Sales (Tons),

Revenue (\$ Million), Price (US\$/Ton) and Gross Margin (2018-2023)

Table 128. Farsoon Technologies Main Business

Table 129. Farsoon Technologies Latest Developments

Table 130. Jiangxi Yuean Advanced Materials Basic Information, 3D Printing Cobalt-

based Alloy Manufacturing Base, Sales Area and Its Competitors

Table 131. Jiangxi Yuean Advanced Materials 3D Printing Cobalt-based Alloy Product Portfolios and Specifications

Table 132. Jiangxi Yuean Advanced Materials 3D Printing Cobalt-based Alloy Sales

(Tons), Revenue (\$ Million), Price (US\$/Ton) and Gross Margin (2018-2023)

Table 133. Jiangxi Yuean Advanced Materials Main Business

Table 134. Jiangxi Yuean Advanced Materials Latest Developments



List Of Figures

LIST OF FIGURES

- Figure 1. Picture of 3D Printing Cobalt-based Alloy
- Figure 2. 3D Printing Cobalt-based Alloy Report Years Considered
- Figure 3. Research Objectives
- Figure 4. Research Methodology
- Figure 5. Research Process and Data Source
- Figure 6. Global 3D Printing Cobalt-based Alloy Sales Growth Rate 2018-2029 (Tons)
- Figure 7. Global 3D Printing Cobalt-based Alloy Revenue Growth Rate 2018-2029 (\$ Millions)
- Figure 8. 3D Printing Cobalt-based Alloy Sales by Region (2018, 2022 & 2029) & (\$ Millions)
- Figure 9. Product Picture of 0-10?m
- Figure 10. Product Picture of 10-30?m
- Figure 11. Product Picture of 30-50?m
- Figure 12. Product Picture of 50-150?m
- Figure 13. Global 3D Printing Cobalt-based Alloy Sales Market Share by Type in 2022
- Figure 14. Global 3D Printing Cobalt-based Alloy Revenue Market Share by Type (2018-2023)
- Figure 15. 3D Printing Cobalt-based Alloy Consumed in Aerospace
- Figure 16. Global 3D Printing Cobalt-based Alloy Market: Aerospace (2018-2023) & (Tons)
- Figure 17. 3D Printing Cobalt-based Alloy Consumed in Automotive
- Figure 18. Global 3D Printing Cobalt-based Alloy Market: Automotive (2018-2023) & (Tons)
- Figure 19. 3D Printing Cobalt-based Alloy Consumed in Medical
- Figure 20. Global 3D Printing Cobalt-based Alloy Market: Medical (2018-2023) & (Tons)
- Figure 21. 3D Printing Cobalt-based Alloy Consumed in Mold
- Figure 22. Global 3D Printing Cobalt-based Alloy Market: Mold (2018-2023) & (Tons)
- Figure 23. 3D Printing Cobalt-based Alloy Consumed in Others
- Figure 24. Global 3D Printing Cobalt-based Alloy Market: Others (2018-2023) & (Tons)
- Figure 25. Global 3D Printing Cobalt-based Alloy Sales Market Share by Application (2022)
- Figure 26. Global 3D Printing Cobalt-based Alloy Revenue Market Share by Application in 2022
- Figure 27. 3D Printing Cobalt-based Alloy Sales Market by Company in 2022 (Tons)
- Figure 28. Global 3D Printing Cobalt-based Alloy Sales Market Share by Company in



2022

Figure 29. 3D Printing Cobalt-based Alloy Revenue Market by Company in 2022 (\$ Million)

Figure 30. Global 3D Printing Cobalt-based Alloy Revenue Market Share by Company in 2022

Figure 31. Global 3D Printing Cobalt-based Alloy Sales Market Share by Geographic Region (2018-2023)

Figure 32. Global 3D Printing Cobalt-based Alloy Revenue Market Share by Geographic Region in 2022

Figure 33. Americas 3D Printing Cobalt-based Alloy Sales 2018-2023 (Tons)

Figure 34. Americas 3D Printing Cobalt-based Alloy Revenue 2018-2023 (\$ Millions)

Figure 35. APAC 3D Printing Cobalt-based Alloy Sales 2018-2023 (Tons)

Figure 36. APAC 3D Printing Cobalt-based Alloy Revenue 2018-2023 (\$ Millions)

Figure 37. Europe 3D Printing Cobalt-based Alloy Sales 2018-2023 (Tons)

Figure 38. Europe 3D Printing Cobalt-based Alloy Revenue 2018-2023 (\$ Millions)

Figure 39. Middle East & Africa 3D Printing Cobalt-based Alloy Sales 2018-2023 (Tons)

Figure 40. Middle East & Africa 3D Printing Cobalt-based Alloy Revenue 2018-2023 (\$ Millions)

Figure 41. Americas 3D Printing Cobalt-based Alloy Sales Market Share by Country in 2022

Figure 42. Americas 3D Printing Cobalt-based Alloy Revenue Market Share by Country in 2022

Figure 43. Americas 3D Printing Cobalt-based Alloy Sales Market Share by Type (2018-2023)

Figure 44. Americas 3D Printing Cobalt-based Alloy Sales Market Share by Application (2018-2023)

Figure 45. United States 3D Printing Cobalt-based Alloy Revenue Growth 2018-2023 (\$ Millions)

Figure 46. Canada 3D Printing Cobalt-based Alloy Revenue Growth 2018-2023 (\$ Millions)

Figure 47. Mexico 3D Printing Cobalt-based Alloy Revenue Growth 2018-2023 (\$ Millions)

Figure 48. Brazil 3D Printing Cobalt-based Alloy Revenue Growth 2018-2023 (\$ Millions)

Figure 49. APAC 3D Printing Cobalt-based Alloy Sales Market Share by Region in 2022 Figure 50. APAC 3D Printing Cobalt-based Alloy Revenue Market Share by Regions in 2022

Figure 51. APAC 3D Printing Cobalt-based Alloy Sales Market Share by Type (2018-2023)



- Figure 52. APAC 3D Printing Cobalt-based Alloy Sales Market Share by Application (2018-2023)
- Figure 53. China 3D Printing Cobalt-based Alloy Revenue Growth 2018-2023 (\$ Millions)
- Figure 54. Japan 3D Printing Cobalt-based Alloy Revenue Growth 2018-2023 (\$ Millions)
- Figure 55. South Korea 3D Printing Cobalt-based Alloy Revenue Growth 2018-2023 (\$ Millions)
- Figure 56. Southeast Asia 3D Printing Cobalt-based Alloy Revenue Growth 2018-2023 (\$ Millions)
- Figure 57. India 3D Printing Cobalt-based Alloy Revenue Growth 2018-2023 (\$ Millions)
- Figure 58. Australia 3D Printing Cobalt-based Alloy Revenue Growth 2018-2023 (\$ Millions)
- Figure 59. China Taiwan 3D Printing Cobalt-based Alloy Revenue Growth 2018-2023 (\$ Millions)
- Figure 60. Europe 3D Printing Cobalt-based Alloy Sales Market Share by Country in 2022
- Figure 61. Europe 3D Printing Cobalt-based Alloy Revenue Market Share by Country in 2022
- Figure 62. Europe 3D Printing Cobalt-based Alloy Sales Market Share by Type (2018-2023)
- Figure 63. Europe 3D Printing Cobalt-based Alloy Sales Market Share by Application (2018-2023)
- Figure 64. Germany 3D Printing Cobalt-based Alloy Revenue Growth 2018-2023 (\$ Millions)
- Figure 65. France 3D Printing Cobalt-based Alloy Revenue Growth 2018-2023 (\$ Millions)
- Figure 66. UK 3D Printing Cobalt-based Alloy Revenue Growth 2018-2023 (\$ Millions)
- Figure 67. Italy 3D Printing Cobalt-based Alloy Revenue Growth 2018-2023 (\$ Millions)
- Figure 68. Russia 3D Printing Cobalt-based Alloy Revenue Growth 2018-2023 (\$ Millions)
- Figure 69. Middle East & Africa 3D Printing Cobalt-based Alloy Sales Market Share by Country in 2022
- Figure 70. Middle East & Africa 3D Printing Cobalt-based Alloy Revenue Market Share by Country in 2022
- Figure 71. Middle East & Africa 3D Printing Cobalt-based Alloy Sales Market Share by Type (2018-2023)
- Figure 72. Middle East & Africa 3D Printing Cobalt-based Alloy Sales Market Share by Application (2018-2023)



- Figure 73. Egypt 3D Printing Cobalt-based Alloy Revenue Growth 2018-2023 (\$ Millions)
- Figure 74. South Africa 3D Printing Cobalt-based Alloy Revenue Growth 2018-2023 (\$ Millions)
- Figure 75. Israel 3D Printing Cobalt-based Alloy Revenue Growth 2018-2023 (\$ Millions)
- Figure 76. Turkey 3D Printing Cobalt-based Alloy Revenue Growth 2018-2023 (\$ Millions)
- Figure 77. GCC Country 3D Printing Cobalt-based Alloy Revenue Growth 2018-2023 (\$ Millions)
- Figure 78. Manufacturing Cost Structure Analysis of 3D Printing Cobalt-based Alloy in 2022
- Figure 79. Manufacturing Process Analysis of 3D Printing Cobalt-based Alloy
- Figure 80. Industry Chain Structure of 3D Printing Cobalt-based Alloy
- Figure 81. Channels of Distribution
- Figure 82. Global 3D Printing Cobalt-based Alloy Sales Market Forecast by Region (2024-2029)
- Figure 83. Global 3D Printing Cobalt-based Alloy Revenue Market Share Forecast by Region (2024-2029)
- Figure 84. Global 3D Printing Cobalt-based Alloy Sales Market Share Forecast by Type (2024-2029)
- Figure 85. Global 3D Printing Cobalt-based Alloy Revenue Market Share Forecast by Type (2024-2029)
- Figure 86. Global 3D Printing Cobalt-based Alloy Sales Market Share Forecast by Application (2024-2029)
- Figure 87. Global 3D Printing Cobalt-based Alloy Revenue Market Share Forecast by Application (2024-2029)



I would like to order

Product name: Global 3D Printing Cobalt-based Alloy Market Growth 2023-2029

Product link: https://marketpublishers.com/r/GB4FE42C083FEN.html

Price: US\$ 3,660.00 (Single User License / Electronic Delivery)

If you want to order Corporate License or Hard Copy, please, contact our Customer

Service:

info@marketpublishers.com

Payment

To pay by Credit Card (Visa, MasterCard, American Express, PayPal), please, click button on product page https://marketpublishers.com/r/GB4FE42C083FEN.html

To pay by Wire Transfer, please, fill in your contact details in the form below:

First name:		
Last name:		
Email:		
Company:		
Address:		
City:		
Zip code:		
Country:		
Tel:		
Fax:		
Your message:		
	**All fields are required	
	Custumer signature	

Please, note that by ordering from marketpublishers.com you are agreeing to our Terms & Conditions at https://marketpublishers.com/docs/terms.html

To place an order via fax simply print this form, fill in the information below and fax the completed form to +44 20 7900 3970