

Global 3D Printer Copper Alloy Nozzle Market Growth 2023-2029

https://marketpublishers.com/r/G47D56CAD58FEN.html

Date: November 2023

Pages: 162

Price: US\$ 3,660.00 (Single User License)

ID: G47D56CAD58FEN

Abstracts

The report requires updating with new data and is sent in 48 hours after order is placed.

According to our LPI (LP Information) latest study, the global 3D Printer Copper Alloy Nozzle market size was valued at US\$ million in 2022. With growing demand in downstream market, the 3D Printer Copper Alloy Nozzle is forecast to a readjusted size of US\$ million by 2029 with a CAGR of % during review period.

The research report highlights the growth potential of the global 3D Printer Copper Alloy Nozzle market. 3D Printer Copper Alloy Nozzle are expected to show stable growth in the future market. However, product differentiation, reducing costs, and supply chain optimization remain crucial for the widespread adoption of 3D Printer Copper Alloy Nozzle. Market players need to invest in research and development, forge strategic partnerships, and align their offerings with evolving consumer preferences to capitalize on the immense opportunities presented by the 3D Printer Copper Alloy Nozzle market.

A 3D printer copper alloy nozzle is a component used in 3D printing machines to extrude molten filament material onto the build surface. It is made from a copper alloy, which is a mixture of copper and other elements to enhance its properties. Copper alloys are commonly used in nozzle manufacturing due to their high thermal conductivity, which helps in efficient heat transfer and filament melting.

Key Features:

The report on 3D Printer Copper Alloy Nozzle market reflects various aspects and provide valuable insights into the industry.



Market Size and Growth: The research report provide an overview of the current size and growth of the 3D Printer Copper Alloy Nozzle market. It may include historical data, market segmentation by Type (e.g., 0.2mm, 0.4mm), and regional breakdowns.

Market Drivers and Challenges: The report can identify and analyse the factors driving the growth of the 3D Printer Copper Alloy Nozzle market, such as government regulations, environmental concerns, technological advancements, and changing consumer preferences. It can also highlight the challenges faced by the industry, including infrastructure limitations, range anxiety, and high upfront costs.

Competitive Landscape: The research report provides analysis of the competitive landscape within the 3D Printer Copper Alloy Nozzle market. It includes profiles of key players, their market share, strategies, and product offerings. The report can also highlight emerging players and their potential impact on the market.

Technological Developments: The research report can delve into the latest technological developments in the 3D Printer Copper Alloy Nozzle industry. This include advancements in 3D Printer Copper Alloy Nozzle technology, 3D Printer Copper Alloy Nozzle new entrants, 3D Printer Copper Alloy Nozzle new investment, and other innovations that are shaping the future of 3D Printer Copper Alloy Nozzle.

Downstream Procumbent Preference: The report can shed light on customer procumbent behaviour and adoption trends in the 3D Printer Copper Alloy Nozzle market. It includes factors influencing customer ' purchasing decisions, preferences for 3D Printer Copper Alloy Nozzle product.

Government Policies and Incentives: The research report analyse the impact of government policies and incentives on the 3D Printer Copper Alloy Nozzle market. This may include an assessment of regulatory frameworks, subsidies, tax incentives, and other measures aimed at promoting 3D Printer Copper Alloy Nozzle market. The report also evaluates the effectiveness of these policies in driving market growth.

Environmental Impact and Sustainability: The research report assess the environmental impact and sustainability aspects of the 3D Printer Copper Alloy Nozzle market.


Market Forecasts and Future Outlook: Based on the analysis conducted, the research report provide market forecasts and outlook for the 3D Printer Copper Alloy Nozzle industry. This includes projections of market size, growth rates, regional trends, and predictions on technological advancements and policy developments.



Recommendations and Opportunities: The report conclude with recommendations for industry stakeholders, policymakers, and investors. It highlights potential opportunities for market players to capitalize on emerging trends, overcome challenges, and contribute to the growth and development of the 3D Printer Copper Alloy Nozzle market.

Market Segmentation:

3D Printer Copper Alloy Nozzle market is split by Type and by Application. For the period 2018-2029, the growth among segments provides accurate calculations and forecasts for consumption value by Type, and by Application in terms of volume and value.



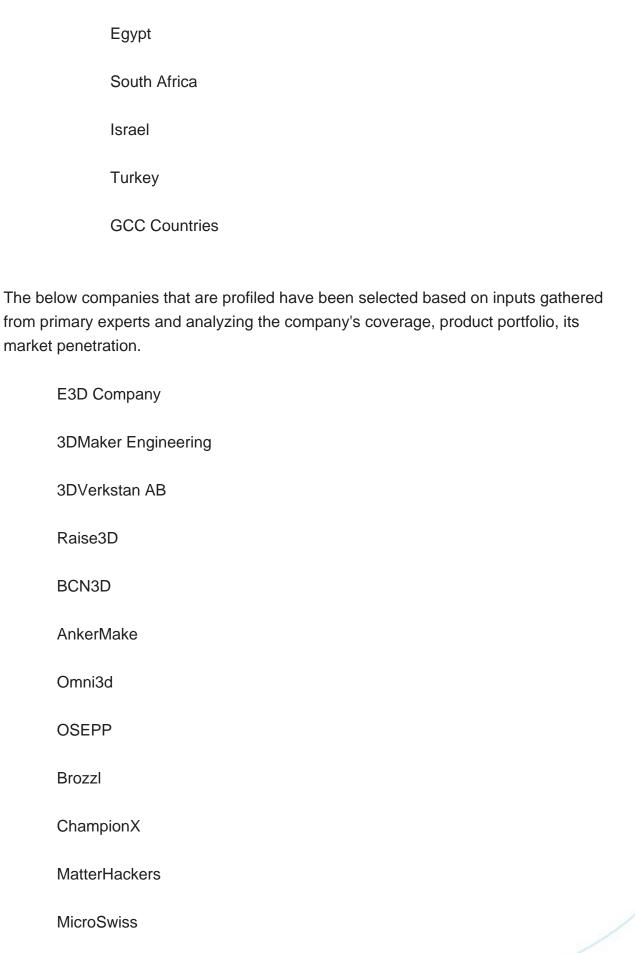


This report also splits the market by region:

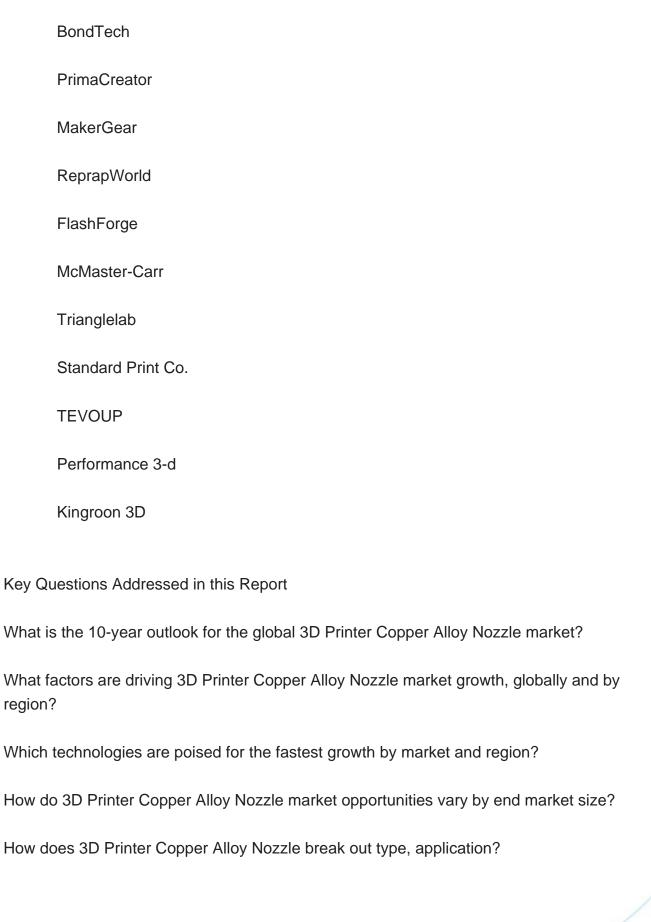
Americas		
	United States	
	Canada	
	Mexico	
	Brazil	
APAC		
	China	
	Japan	
	Korea	
	Southeast Asia	
	India	
	Australia	
Europe		
	Germany	
	France	
	UK	
	Italy	
	Russia	

Middle East & Africa











Contents

1 SCOPE OF THE REPORT

- 1.1 Market Introduction
- 1.2 Years Considered
- 1.3 Research Objectives
- 1.4 Market Research Methodology
- 1.5 Research Process and Data Source
- 1.6 Economic Indicators
- 1.7 Currency Considered
- 1.8 Market Estimation Caveats

2 EXECUTIVE SUMMARY

- 2.1 World Market Overview
- 2.1.1 Global 3D Printer Copper Alloy Nozzle Annual Sales 2018-2029
- 2.1.2 World Current & Future Analysis for 3D Printer Copper Alloy Nozzle by Geographic Region, 2018, 2022 & 2029
- 2.1.3 World Current & Future Analysis for 3D Printer Copper Alloy Nozzle by Country/Region, 2018, 2022 & 2029
- 2.2 3D Printer Copper Alloy Nozzle Segment by Type
 - 2.2.1 0.2mm
 - 2.2.2 0.4mm
 - 2.2.3 0.6mm
 - 2.2.4 0.8mm
 - 2.2.5 Others
- 2.3 3D Printer Copper Alloy Nozzle Sales by Type
 - 2.3.1 Global 3D Printer Copper Alloy Nozzle Sales Market Share by Type (2018-2023)
- 2.3.2 Global 3D Printer Copper Alloy Nozzle Revenue and Market Share by Type (2018-2023)
 - 2.3.3 Global 3D Printer Copper Alloy Nozzle Sale Price by Type (2018-2023)
- 2.4 3D Printer Copper Alloy Nozzle Segment by Application
 - 2.4.1 Industrial
 - 2.4.2 Medical
 - 2.4.3 Aerospace
 - 2.4.4 Automotive
 - 2.4.5 Others
- 2.5 3D Printer Copper Alloy Nozzle Sales by Application



- 2.5.1 Global 3D Printer Copper Alloy Nozzle Sale Market Share by Application (2018-2023)
- 2.5.2 Global 3D Printer Copper Alloy Nozzle Revenue and Market Share by Application (2018-2023)
 - 2.5.3 Global 3D Printer Copper Alloy Nozzle Sale Price by Application (2018-2023)

3 GLOBAL 3D PRINTER COPPER ALLOY NOZZLE BY COMPANY

- 3.1 Global 3D Printer Copper Alloy Nozzle Breakdown Data by Company
 - 3.1.1 Global 3D Printer Copper Alloy Nozzle Annual Sales by Company (2018-2023)
- 3.1.2 Global 3D Printer Copper Alloy Nozzle Sales Market Share by Company (2018-2023)
- 3.2 Global 3D Printer Copper Alloy Nozzle Annual Revenue by Company (2018-2023)
 - 3.2.1 Global 3D Printer Copper Alloy Nozzle Revenue by Company (2018-2023)
- 3.2.2 Global 3D Printer Copper Alloy Nozzle Revenue Market Share by Company (2018-2023)
- 3.3 Global 3D Printer Copper Alloy Nozzle Sale Price by Company
- 3.4 Key Manufacturers 3D Printer Copper Alloy Nozzle Producing Area Distribution, Sales Area, Product Type
 - 3.4.1 Key Manufacturers 3D Printer Copper Alloy Nozzle Product Location Distribution
 - 3.4.2 Players 3D Printer Copper Alloy Nozzle Products Offered
- 3.5 Market Concentration Rate Analysis
 - 3.5.1 Competition Landscape Analysis
- 3.5.2 Concentration Ratio (CR3, CR5 and CR10) & (2018-2023)
- 3.6 New Products and Potential Entrants
- 3.7 Mergers & Acquisitions, Expansion

4 WORLD HISTORIC REVIEW FOR 3D PRINTER COPPER ALLOY NOZZLE BY GEOGRAPHIC REGION

- 4.1 World Historic 3D Printer Copper Alloy Nozzle Market Size by Geographic Region (2018-2023)
- 4.1.1 Global 3D Printer Copper Alloy Nozzle Annual Sales by Geographic Region (2018-2023)
- 4.1.2 Global 3D Printer Copper Alloy Nozzle Annual Revenue by Geographic Region (2018-2023)
- 4.2 World Historic 3D Printer Copper Alloy Nozzle Market Size by Country/Region (2018-2023)
- 4.2.1 Global 3D Printer Copper Alloy Nozzle Annual Sales by Country/Region



(2018-2023)

- 4.2.2 Global 3D Printer Copper Alloy Nozzle Annual Revenue by Country/Region (2018-2023)
- 4.3 Americas 3D Printer Copper Alloy Nozzle Sales Growth
- 4.4 APAC 3D Printer Copper Alloy Nozzle Sales Growth
- 4.5 Europe 3D Printer Copper Alloy Nozzle Sales Growth
- 4.6 Middle East & Africa 3D Printer Copper Alloy Nozzle Sales Growth

5 AMERICAS

- 5.1 Americas 3D Printer Copper Alloy Nozzle Sales by Country
 - 5.1.1 Americas 3D Printer Copper Alloy Nozzle Sales by Country (2018-2023)
 - 5.1.2 Americas 3D Printer Copper Alloy Nozzle Revenue by Country (2018-2023)
- 5.2 Americas 3D Printer Copper Alloy Nozzle Sales by Type
- 5.3 Americas 3D Printer Copper Alloy Nozzle Sales by Application
- 5.4 United States
- 5.5 Canada
- 5.6 Mexico
- 5.7 Brazil

6 APAC

- 6.1 APAC 3D Printer Copper Alloy Nozzle Sales by Region
- 6.1.1 APAC 3D Printer Copper Alloy Nozzle Sales by Region (2018-2023)
- 6.1.2 APAC 3D Printer Copper Alloy Nozzle Revenue by Region (2018-2023)
- 6.2 APAC 3D Printer Copper Alloy Nozzle Sales by Type
- 6.3 APAC 3D Printer Copper Alloy Nozzle Sales by Application
- 6.4 China
- 6.5 Japan
- 6.6 South Korea
- 6.7 Southeast Asia
- 6.8 India
- 6.9 Australia
- 6.10 China Taiwan

7 EUROPE

- 7.1 Europe 3D Printer Copper Alloy Nozzle by Country
 - 7.1.1 Europe 3D Printer Copper Alloy Nozzle Sales by Country (2018-2023)



- 7.1.2 Europe 3D Printer Copper Alloy Nozzle Revenue by Country (2018-2023)
- 7.2 Europe 3D Printer Copper Alloy Nozzle Sales by Type
- 7.3 Europe 3D Printer Copper Alloy Nozzle Sales by Application
- 7.4 Germany
- 7.5 France
- 7.6 UK
- 7.7 Italy
- 7.8 Russia

8 MIDDLE EAST & AFRICA

- 8.1 Middle East & Africa 3D Printer Copper Alloy Nozzle by Country
- 8.1.1 Middle East & Africa 3D Printer Copper Alloy Nozzle Sales by Country (2018-2023)
- 8.1.2 Middle East & Africa 3D Printer Copper Alloy Nozzle Revenue by Country (2018-2023)
- 8.2 Middle East & Africa 3D Printer Copper Alloy Nozzle Sales by Type
- 8.3 Middle East & Africa 3D Printer Copper Alloy Nozzle Sales by Application
- 8.4 Egypt
- 8.5 South Africa
- 8.6 Israel
- 8.7 Turkey
- 8.8 GCC Countries

9 MARKET DRIVERS, CHALLENGES AND TRENDS

- 9.1 Market Drivers & Growth Opportunities
- 9.2 Market Challenges & Risks
- 9.3 Industry Trends

10 MANUFACTURING COST STRUCTURE ANALYSIS

- 10.1 Raw Material and Suppliers
- 10.2 Manufacturing Cost Structure Analysis of 3D Printer Copper Alloy Nozzle
- 10.3 Manufacturing Process Analysis of 3D Printer Copper Alloy Nozzle
- 10.4 Industry Chain Structure of 3D Printer Copper Alloy Nozzle

11 MARKETING, DISTRIBUTORS AND CUSTOMER



- 11.1 Sales Channel
 - 11.1.1 Direct Channels
 - 11.1.2 Indirect Channels
- 11.2 3D Printer Copper Alloy Nozzle Distributors
- 11.3 3D Printer Copper Alloy Nozzle Customer

12 WORLD FORECAST REVIEW FOR 3D PRINTER COPPER ALLOY NOZZLE BY GEOGRAPHIC REGION

- 12.1 Global 3D Printer Copper Alloy Nozzle Market Size Forecast by Region
 - 12.1.1 Global 3D Printer Copper Alloy Nozzle Forecast by Region (2024-2029)
- 12.1.2 Global 3D Printer Copper Alloy Nozzle Annual Revenue Forecast by Region (2024-2029)
- 12.2 Americas Forecast by Country
- 12.3 APAC Forecast by Region
- 12.4 Europe Forecast by Country
- 12.5 Middle East & Africa Forecast by Country
- 12.6 Global 3D Printer Copper Alloy Nozzle Forecast by Type
- 12.7 Global 3D Printer Copper Alloy Nozzle Forecast by Application

13 KEY PLAYERS ANALYSIS

- 13.1 E3D Company
 - 13.1.1 E3D Company Company Information
- 13.1.2 E3D Company 3D Printer Copper Alloy Nozzle Product Portfolios and Specifications
- 13.1.3 E3D Company 3D Printer Copper Alloy Nozzle Sales, Revenue, Price and Gross Margin (2018-2023)
 - 13.1.4 E3D Company Main Business Overview
 - 13.1.5 E3D Company Latest Developments
- 13.2 3DMaker Engineering
 - 13.2.1 3DMaker Engineering Company Information
- 13.2.2 3DMaker Engineering 3D Printer Copper Alloy Nozzle Product Portfolios and Specifications
- 13.2.3 3DMaker Engineering 3D Printer Copper Alloy Nozzle Sales, Revenue, Price and Gross Margin (2018-2023)
 - 13.2.4 3DMaker Engineering Main Business Overview
 - 13.2.5 3DMaker Engineering Latest Developments
- 13.3 3DVerkstan AB



- 13.3.1 3DVerkstan AB Company Information
- 13.3.2 3DVerkstan AB 3D Printer Copper Alloy Nozzle Product Portfolios and Specifications
- 13.3.3 3DVerkstan AB 3D Printer Copper Alloy Nozzle Sales, Revenue, Price and Gross Margin (2018-2023)
 - 13.3.4 3DVerkstan AB Main Business Overview
 - 13.3.5 3DVerkstan AB Latest Developments
- 13.4 Raise3D
 - 13.4.1 Raise3D Company Information
 - 13.4.2 Raise3D 3D Printer Copper Alloy Nozzle Product Portfolios and Specifications
- 13.4.3 Raise3D 3D Printer Copper Alloy Nozzle Sales, Revenue, Price and Gross Margin (2018-2023)
 - 13.4.4 Raise3D Main Business Overview
 - 13.4.5 Raise3D Latest Developments
- 13.5 BCN3D
 - 13.5.1 BCN3D Company Information
 - 13.5.2 BCN3D 3D Printer Copper Alloy Nozzle Product Portfolios and Specifications
- 13.5.3 BCN3D 3D Printer Copper Alloy Nozzle Sales, Revenue, Price and Gross Margin (2018-2023)
 - 13.5.4 BCN3D Main Business Overview
 - 13.5.5 BCN3D Latest Developments
- 13.6 AnkerMake
 - 13.6.1 AnkerMake Company Information
- 13.6.2 AnkerMake 3D Printer Copper Alloy Nozzle Product Portfolios and Specifications
- 13.6.3 AnkerMake 3D Printer Copper Alloy Nozzle Sales, Revenue, Price and Gross Margin (2018-2023)
 - 13.6.4 AnkerMake Main Business Overview
 - 13.6.5 AnkerMake Latest Developments
- 13.7 Omni3d
 - 13.7.1 Omni3d Company Information
- 13.7.2 Omni3d 3D Printer Copper Alloy Nozzle Product Portfolios and Specifications
- 13.7.3 Omni3d 3D Printer Copper Alloy Nozzle Sales, Revenue, Price and Gross Margin (2018-2023)
 - 13.7.4 Omni3d Main Business Overview
 - 13.7.5 Omni3d Latest Developments
- **13.8 OSEPP**
 - 13.8.1 OSEPP Company Information
 - 13.8.2 OSEPP 3D Printer Copper Alloy Nozzle Product Portfolios and Specifications



- 13.8.3 OSEPP 3D Printer Copper Alloy Nozzle Sales, Revenue, Price and Gross Margin (2018-2023)
 - 13.8.4 OSEPP Main Business Overview
 - 13.8.5 OSEPP Latest Developments
- 13.9 Brozzl
 - 13.9.1 Brozzl Company Information
 - 13.9.2 Brozzl 3D Printer Copper Alloy Nozzle Product Portfolios and Specifications
- 13.9.3 Brozzl 3D Printer Copper Alloy Nozzle Sales, Revenue, Price and Gross Margin (2018-2023)
 - 13.9.4 Brozzl Main Business Overview
 - 13.9.5 Brozzl Latest Developments
- 13.10 ChampionX
- 13.10.1 ChampionX Company Information
- 13.10.2 ChampionX 3D Printer Copper Alloy Nozzle Product Portfolios and Specifications
- 13.10.3 ChampionX 3D Printer Copper Alloy Nozzle Sales, Revenue, Price and Gross Margin (2018-2023)
 - 13.10.4 ChampionX Main Business Overview
 - 13.10.5 ChampionX Latest Developments
- 13.11 MatterHackers
 - 13.11.1 MatterHackers Company Information
- 13.11.2 MatterHackers 3D Printer Copper Alloy Nozzle Product Portfolios and Specifications
- 13.11.3 MatterHackers 3D Printer Copper Alloy Nozzle Sales, Revenue, Price and Gross Margin (2018-2023)
 - 13.11.4 MatterHackers Main Business Overview
 - 13.11.5 MatterHackers Latest Developments
- 13.12 MicroSwiss
 - 13.12.1 MicroSwiss Company Information
- 13.12.2 MicroSwiss 3D Printer Copper Alloy Nozzle Product Portfolios and Specifications
- 13.12.3 MicroSwiss 3D Printer Copper Alloy Nozzle Sales, Revenue, Price and Gross Margin (2018-2023)
 - 13.12.4 MicroSwiss Main Business Overview
 - 13.12.5 MicroSwiss Latest Developments
- 13.13 BondTech
 - 13.13.1 BondTech Company Information
- 13.13.2 BondTech 3D Printer Copper Alloy Nozzle Product Portfolios and Specifications



- 13.13.3 BondTech 3D Printer Copper Alloy Nozzle Sales, Revenue, Price and Gross Margin (2018-2023)
 - 13.13.4 BondTech Main Business Overview
 - 13.13.5 BondTech Latest Developments
- 13.14 PrimaCreator
 - 13.14.1 PrimaCreator Company Information
- 13.14.2 PrimaCreator 3D Printer Copper Alloy Nozzle Product Portfolios and Specifications
- 13.14.3 PrimaCreator 3D Printer Copper Alloy Nozzle Sales, Revenue, Price and Gross Margin (2018-2023)
 - 13.14.4 PrimaCreator Main Business Overview
 - 13.14.5 PrimaCreator Latest Developments
- 13.15 MakerGear
 - 13.15.1 MakerGear Company Information
- 13.15.2 MakerGear 3D Printer Copper Alloy Nozzle Product Portfolios and Specifications
- 13.15.3 MakerGear 3D Printer Copper Alloy Nozzle Sales, Revenue, Price and Gross Margin (2018-2023)
 - 13.15.4 MakerGear Main Business Overview
 - 13.15.5 MakerGear Latest Developments
- 13.16 ReprapWorld
 - 13.16.1 ReprapWorld Company Information
- 13.16.2 ReprapWorld 3D Printer Copper Alloy Nozzle Product Portfolios and Specifications
- 13.16.3 ReprapWorld 3D Printer Copper Alloy Nozzle Sales, Revenue, Price and Gross Margin (2018-2023)
 - 13.16.4 ReprapWorld Main Business Overview
 - 13.16.5 ReprapWorld Latest Developments
- 13.17 FlashForge
 - 13.17.1 FlashForge Company Information
- 13.17.2 FlashForge 3D Printer Copper Alloy Nozzle Product Portfolios and Specifications
- 13.17.3 FlashForge 3D Printer Copper Alloy Nozzle Sales, Revenue, Price and Gross Margin (2018-2023)
 - 13.17.4 FlashForge Main Business Overview
 - 13.17.5 FlashForge Latest Developments
- 13.18 McMaster-Carr
 - 13.18.1 McMaster-Carr Company Information
- 13.18.2 McMaster-Carr 3D Printer Copper Alloy Nozzle Product Portfolios and



Specifications

- 13.18.3 McMaster-Carr 3D Printer Copper Alloy Nozzle Sales, Revenue, Price and Gross Margin (2018-2023)
 - 13.18.4 McMaster-Carr Main Business Overview
 - 13.18.5 McMaster-Carr Latest Developments
- 13.19 Trianglelab
 - 13.19.1 Trianglelab Company Information
- 13.19.2 Trianglelab 3D Printer Copper Alloy Nozzle Product Portfolios and Specifications
- 13.19.3 Trianglelab 3D Printer Copper Alloy Nozzle Sales, Revenue, Price and Gross Margin (2018-2023)
 - 13.19.4 Trianglelab Main Business Overview
 - 13.19.5 Trianglelab Latest Developments
- 13.20 Standard Print Co.
 - 13.20.1 Standard Print Co. Company Information
- 13.20.2 Standard Print Co. 3D Printer Copper Alloy Nozzle Product Portfolios and Specifications
- 13.20.3 Standard Print Co. 3D Printer Copper Alloy Nozzle Sales, Revenue, Price and Gross Margin (2018-2023)
 - 13.20.4 Standard Print Co. Main Business Overview
 - 13.20.5 Standard Print Co. Latest Developments
- **13.21 TEVOUP**
 - 13.21.1 TEVOUP Company Information
- 13.21.2 TEVOUP 3D Printer Copper Alloy Nozzle Product Portfolios and Specifications
- 13.21.3 TEVOUP 3D Printer Copper Alloy Nozzle Sales, Revenue, Price and Gross Margin (2018-2023)
 - 13.21.4 TEVOUP Main Business Overview
 - 13.21.5 TEVOUP Latest Developments
- 13.22 Performance 3-d
 - 13.22.1 Performance 3-d Company Information
- 13.22.2 Performance 3-d 3D Printer Copper Alloy Nozzle Product Portfolios and Specifications
- 13.22.3 Performance 3-d 3D Printer Copper Alloy Nozzle Sales, Revenue, Price and Gross Margin (2018-2023)
 - 13.22.4 Performance 3-d Main Business Overview
 - 13.22.5 Performance 3-d Latest Developments
- 13.23 Kingroon 3D
- 13.23.1 Kingroon 3D Company Information
- 13.23.2 Kingroon 3D 3D Printer Copper Alloy Nozzle Product Portfolios and



Specifications

13.23.3 Kingroon 3D 3D Printer Copper Alloy Nozzle Sales, Revenue, Price and Gross Margin (2018-2023)

13.23.4 Kingroon 3D Main Business Overview

13.23.5 Kingroon 3D Latest Developments

14 RESEARCH FINDINGS AND CONCLUSION



List Of Tables

LIST OF TABLES

Table 1. 3D Printer Copper Alloy Nozzle Annual Sales CAGR by Geographic Region (2018, 2022 & 2029) & (\$ millions)

Table 2. 3D Printer Copper Alloy Nozzle Annual Sales CAGR by Country/Region (2018, 2022 & 2029) & (\$ millions)

Table 3. Major Players of 0.2mm

Table 4. Major Players of 0.4mm

Table 5. Major Players of 0.6mm

Table 6. Major Players of 0.8mm

Table 7. Major Players of Others

Table 8. Global 3D Printer Copper Alloy Nozzle Sales by Type (2018-2023) & (K Units)

Table 9. Global 3D Printer Copper Alloy Nozzle Sales Market Share by Type (2018-2023)

Table 10. Global 3D Printer Copper Alloy Nozzle Revenue by Type (2018-2023) & (\$million)

Table 11. Global 3D Printer Copper Alloy Nozzle Revenue Market Share by Type (2018-2023)

Table 12. Global 3D Printer Copper Alloy Nozzle Sale Price by Type (2018-2023) & (US\$/Unit)

Table 13. Global 3D Printer Copper Alloy Nozzle Sales by Application (2018-2023) & (K Units)

Table 14. Global 3D Printer Copper Alloy Nozzle Sales Market Share by Application (2018-2023)

Table 15. Global 3D Printer Copper Alloy Nozzle Revenue by Application (2018-2023)

Table 16. Global 3D Printer Copper Alloy Nozzle Revenue Market Share by Application (2018-2023)

Table 17. Global 3D Printer Copper Alloy Nozzle Sale Price by Application (2018-2023) & (US\$/Unit)

Table 18. Global 3D Printer Copper Alloy Nozzle Sales by Company (2018-2023) & (K Units)

Table 19. Global 3D Printer Copper Alloy Nozzle Sales Market Share by Company (2018-2023)

Table 20. Global 3D Printer Copper Alloy Nozzle Revenue by Company (2018-2023) (\$ Millions)

Table 21. Global 3D Printer Copper Alloy Nozzle Revenue Market Share by Company (2018-2023)



Table 22. Global 3D Printer Copper Alloy Nozzle Sale Price by Company (2018-2023) & (US\$/Unit)

Table 23. Key Manufacturers 3D Printer Copper Alloy Nozzle Producing Area Distribution and Sales Area

Table 24. Players 3D Printer Copper Alloy Nozzle Products Offered

Table 25. 3D Printer Copper Alloy Nozzle Concentration Ratio (CR3, CR5 and CR10) & (2018-2023)

Table 26. New Products and Potential Entrants

Table 27. Mergers & Acquisitions, Expansion

Table 28. Global 3D Printer Copper Alloy Nozzle Sales by Geographic Region (2018-2023) & (K Units)

Table 29. Global 3D Printer Copper Alloy Nozzle Sales Market Share Geographic Region (2018-2023)

Table 30. Global 3D Printer Copper Alloy Nozzle Revenue by Geographic Region (2018-2023) & (\$ millions)

Table 31. Global 3D Printer Copper Alloy Nozzle Revenue Market Share by Geographic Region (2018-2023)

Table 32. Global 3D Printer Copper Alloy Nozzle Sales by Country/Region (2018-2023) & (K Units)

Table 33. Global 3D Printer Copper Alloy Nozzle Sales Market Share by Country/Region (2018-2023)

Table 34. Global 3D Printer Copper Alloy Nozzle Revenue by Country/Region (2018-2023) & (\$ millions)

Table 35. Global 3D Printer Copper Alloy Nozzle Revenue Market Share by Country/Region (2018-2023)

Table 36. Americas 3D Printer Copper Alloy Nozzle Sales by Country (2018-2023) & (K Units)

Table 37. Americas 3D Printer Copper Alloy Nozzle Sales Market Share by Country (2018-2023)

Table 38. Americas 3D Printer Copper Alloy Nozzle Revenue by Country (2018-2023) & (\$ Millions)

Table 39. Americas 3D Printer Copper Alloy Nozzle Revenue Market Share by Country (2018-2023)

Table 40. Americas 3D Printer Copper Alloy Nozzle Sales by Type (2018-2023) & (K Units)

Table 41. Americas 3D Printer Copper Alloy Nozzle Sales by Application (2018-2023) & (K Units)

Table 42. APAC 3D Printer Copper Alloy Nozzle Sales by Region (2018-2023) & (K Units)



Table 43. APAC 3D Printer Copper Alloy Nozzle Sales Market Share by Region (2018-2023)

Table 44. APAC 3D Printer Copper Alloy Nozzle Revenue by Region (2018-2023) & (\$ Millions)

Table 45. APAC 3D Printer Copper Alloy Nozzle Revenue Market Share by Region (2018-2023)

Table 46. APAC 3D Printer Copper Alloy Nozzle Sales by Type (2018-2023) & (K Units)

Table 47. APAC 3D Printer Copper Alloy Nozzle Sales by Application (2018-2023) & (K Units)

Table 48. Europe 3D Printer Copper Alloy Nozzle Sales by Country (2018-2023) & (K Units)

Table 49. Europe 3D Printer Copper Alloy Nozzle Sales Market Share by Country (2018-2023)

Table 50. Europe 3D Printer Copper Alloy Nozzle Revenue by Country (2018-2023) & (\$ Millions)

Table 51. Europe 3D Printer Copper Alloy Nozzle Revenue Market Share by Country (2018-2023)

Table 52. Europe 3D Printer Copper Alloy Nozzle Sales by Type (2018-2023) & (K Units)

Table 53. Europe 3D Printer Copper Alloy Nozzle Sales by Application (2018-2023) & (K Units)

Table 54. Middle East & Africa 3D Printer Copper Alloy Nozzle Sales by Country (2018-2023) & (K Units)

Table 55. Middle East & Africa 3D Printer Copper Alloy Nozzle Sales Market Share by Country (2018-2023)

Table 56. Middle East & Africa 3D Printer Copper Alloy Nozzle Revenue by Country (2018-2023) & (\$ Millions)

Table 57. Middle East & Africa 3D Printer Copper Alloy Nozzle Revenue Market Share by Country (2018-2023)

Table 58. Middle East & Africa 3D Printer Copper Alloy Nozzle Sales by Type (2018-2023) & (K Units)

Table 59. Middle East & Africa 3D Printer Copper Alloy Nozzle Sales by Application (2018-2023) & (K Units)

Table 60. Key Market Drivers & Growth Opportunities of 3D Printer Copper Alloy Nozzle

Table 61. Key Market Challenges & Risks of 3D Printer Copper Alloy Nozzle

Table 62. Key Industry Trends of 3D Printer Copper Alloy Nozzle

Table 63. 3D Printer Copper Alloy Nozzle Raw Material

Table 64. Key Suppliers of Raw Materials

Table 65. 3D Printer Copper Alloy Nozzle Distributors List



Table 66. 3D Printer Copper Alloy Nozzle Customer List

Table 67. Global 3D Printer Copper Alloy Nozzle Sales Forecast by Region (2024-2029) & (K Units)

Table 68. Global 3D Printer Copper Alloy Nozzle Revenue Forecast by Region (2024-2029) & (\$ millions)

Table 69. Americas 3D Printer Copper Alloy Nozzle Sales Forecast by Country (2024-2029) & (K Units)

Table 70. Americas 3D Printer Copper Alloy Nozzle Revenue Forecast by Country (2024-2029) & (\$ millions)

Table 71. APAC 3D Printer Copper Alloy Nozzle Sales Forecast by Region (2024-2029) & (K Units)

Table 72. APAC 3D Printer Copper Alloy Nozzle Revenue Forecast by Region (2024-2029) & (\$ millions)

Table 73. Europe 3D Printer Copper Alloy Nozzle Sales Forecast by Country (2024-2029) & (K Units)

Table 74. Europe 3D Printer Copper Alloy Nozzle Revenue Forecast by Country (2024-2029) & (\$ millions)

Table 75. Middle East & Africa 3D Printer Copper Alloy Nozzle Sales Forecast by Country (2024-2029) & (K Units)

Table 76. Middle East & Africa 3D Printer Copper Alloy Nozzle Revenue Forecast by Country (2024-2029) & (\$ millions)

Table 77. Global 3D Printer Copper Alloy Nozzle Sales Forecast by Type (2024-2029) & (K Units)

Table 78. Global 3D Printer Copper Alloy Nozzle Revenue Forecast by Type (2024-2029) & (\$ Millions)

Table 79. Global 3D Printer Copper Alloy Nozzle Sales Forecast by Application (2024-2029) & (K Units)

Table 80. Global 3D Printer Copper Alloy Nozzle Revenue Forecast by Application (2024-2029) & (\$ Millions)

Table 81. E3D Company Basic Information, 3D Printer Copper Alloy Nozzle Manufacturing Base, Sales Area and Its Competitors

Table 82. E3D Company 3D Printer Copper Alloy Nozzle Product Portfolios and Specifications

Table 83. E3D Company 3D Printer Copper Alloy Nozzle Sales (K Units), Revenue (\$ Million), Price (US\$/Unit) and Gross Margin (2018-2023)

Table 84. E3D Company Main Business

Table 85. E3D Company Latest Developments

Table 86. 3DMaker Engineering Basic Information, 3D Printer Copper Alloy Nozzle Manufacturing Base, Sales Area and Its Competitors



Table 87. 3DMaker Engineering 3D Printer Copper Alloy Nozzle Product Portfolios and Specifications

Table 88. 3DMaker Engineering 3D Printer Copper Alloy Nozzle Sales (K Units),

Revenue (\$ Million), Price (US\$/Unit) and Gross Margin (2018-2023)

Table 89. 3DMaker Engineering Main Business

Table 90. 3DMaker Engineering Latest Developments

Table 91. 3DVerkstan AB Basic Information, 3D Printer Copper Alloy Nozzle

Manufacturing Base, Sales Area and Its Competitors

Table 92. 3DVerkstan AB 3D Printer Copper Alloy Nozzle Product Portfolios and Specifications

Table 93. 3DVerkstan AB 3D Printer Copper Alloy Nozzle Sales (K Units), Revenue (\$ Million), Price (US\$/Unit) and Gross Margin (2018-2023)

Table 94. 3DVerkstan AB Main Business

Table 95. 3DVerkstan AB Latest Developments

Table 96. Raise3D Basic Information, 3D Printer Copper Alloy Nozzle Manufacturing

Base, Sales Area and Its Competitors

Table 97. Raise3D 3D Printer Copper Alloy Nozzle Product Portfolios and Specifications

Table 98. Raise3D 3D Printer Copper Alloy Nozzle Sales (K Units), Revenue (\$ Million),

Price (US\$/Unit) and Gross Margin (2018-2023)

Table 99. Raise3D Main Business

Table 100. Raise3D Latest Developments

Table 101. BCN3D Basic Information, 3D Printer Copper Alloy Nozzle Manufacturing

Base, Sales Area and Its Competitors

Table 102. BCN3D 3D Printer Copper Alloy Nozzle Product Portfolios and

Specifications

Table 103. BCN3D 3D Printer Copper Alloy Nozzle Sales (K Units), Revenue (\$ Million),

Price (US\$/Unit) and Gross Margin (2018-2023)

Table 104. BCN3D Main Business

Table 105. BCN3D Latest Developments

Table 106. AnkerMake Basic Information, 3D Printer Copper Alloy Nozzle

Manufacturing Base, Sales Area and Its Competitors

Table 107. AnkerMake 3D Printer Copper Alloy Nozzle Product Portfolios and Specifications

T. I. 400 A. I. M. I. OD.

Table 108. AnkerMake 3D Printer Copper Alloy Nozzle Sales (K Units), Revenue (\$

Million), Price (US\$/Unit) and Gross Margin (2018-2023)

Table 109. AnkerMake Main Business

Table 110. AnkerMake Latest Developments

Table 111. Omni3d Basic Information, 3D Printer Copper Alloy Nozzle Manufacturing

Base, Sales Area and Its Competitors



Table 112. Omni3d 3D Printer Copper Alloy Nozzle Product Portfolios and Specifications

Table 113. Omni3d 3D Printer Copper Alloy Nozzle Sales (K Units), Revenue (\$

Million), Price (US\$/Unit) and Gross Margin (2018-2023)

Table 114. Omni3d Main Business

Table 115. Omni3d Latest Developments

Table 116. OSEPP Basic Information, 3D Printer Copper Alloy Nozzle Manufacturing

Base, Sales Area and Its Competitors

Table 117. OSEPP 3D Printer Copper Alloy Nozzle Product Portfolios and

Specifications

Table 118. OSEPP 3D Printer Copper Alloy Nozzle Sales (K Units), Revenue (\$ Million),

Price (US\$/Unit) and Gross Margin (2018-2023)

Table 119. OSEPP Main Business

Table 120. OSEPP Latest Developments

Table 121. Brozzl Basic Information, 3D Printer Copper Alloy Nozzle Manufacturing

Base, Sales Area and Its Competitors

Table 122. Brozzl 3D Printer Copper Alloy Nozzle Product Portfolios and Specifications

Table 123. Brozzl 3D Printer Copper Alloy Nozzle Sales (K Units), Revenue (\$ Million),

Price (US\$/Unit) and Gross Margin (2018-2023)

Table 124. Brozzl Main Business

Table 125. Brozzl Latest Developments

Table 126. ChampionX Basic Information, 3D Printer Copper Alloy Nozzle

Manufacturing Base, Sales Area and Its Competitors

Table 127. ChampionX 3D Printer Copper Alloy Nozzle Product Portfolios and

Specifications

Table 128. ChampionX 3D Printer Copper Alloy Nozzle Sales (K Units), Revenue (\$

Million), Price (US\$/Unit) and Gross Margin (2018-2023)

Table 129. ChampionX Main Business

Table 130. ChampionX Latest Developments

Table 131. MatterHackers Basic Information, 3D Printer Copper Alloy Nozzle

Manufacturing Base, Sales Area and Its Competitors

Table 132. MatterHackers 3D Printer Copper Alloy Nozzle Product Portfolios and

Specifications

Table 133. MatterHackers 3D Printer Copper Alloy Nozzle Sales (K Units), Revenue (\$

Million), Price (US\$/Unit) and Gross Margin (2018-2023)

Table 134. MatterHackers Main Business

Table 135. MatterHackers Latest Developments

Table 136. MicroSwiss Basic Information, 3D Printer Copper Alloy Nozzle

Manufacturing Base, Sales Area and Its Competitors



Table 137. MicroSwiss 3D Printer Copper Alloy Nozzle Product Portfolios and Specifications

Table 138. MicroSwiss 3D Printer Copper Alloy Nozzle Sales (K Units), Revenue (\$ Million), Price (US\$/Unit) and Gross Margin (2018-2023)

Table 139. MicroSwiss Main Business

Table 140. MicroSwiss Latest Developments

Table 141. BondTech Basic Information, 3D Printer Copper Alloy Nozzle Manufacturing

Base, Sales Area and Its Competitors

Table 142. BondTech 3D Printer Copper Alloy Nozzle Product Portfolios and Specifications

Table 143. BondTech 3D Printer Copper Alloy Nozzle Sales (K Units), Revenue (\$

Million), Price (US\$/Unit) and Gross Margin (2018-2023)

Table 144. BondTech Main Business

Table 145. BondTech Latest Developments

Table 146. PrimaCreator Basic Information, 3D Printer Copper Alloy Nozzle

Manufacturing Base, Sales Area and Its Competitors

Table 147. PrimaCreator 3D Printer Copper Alloy Nozzle Product Portfolios and Specifications

Table 148. PrimaCreator 3D Printer Copper Alloy Nozzle Sales (K Units), Revenue (\$

Million), Price (US\$/Unit) and Gross Margin (2018-2023)

Table 149. PrimaCreator Main Business

Table 150. PrimaCreator Latest Developments

Table 151. MakerGear Basic Information, 3D Printer Copper Alloy Nozzle

Manufacturing Base, Sales Area and Its Competitors

Table 152. MakerGear 3D Printer Copper Alloy Nozzle Product Portfolios and Specifications

Table 153. MakerGear 3D Printer Copper Alloy Nozzle Sales (K Units), Revenue (\$

Million), Price (US\$/Unit) and Gross Margin (2018-2023)

Table 154. MakerGear Main Business

Table 155. MakerGear Latest Developments

Table 156. ReprapWorld Basic Information, 3D Printer Copper Alloy Nozzle

Manufacturing Base, Sales Area and Its Competitors

Table 157. ReprapWorld 3D Printer Copper Alloy Nozzle Product Portfolios and Specifications

Table 158. ReprapWorld 3D Printer Copper Alloy Nozzle Sales (K Units), Revenue (\$

Million), Price (US\$/Unit) and Gross Margin (2018-2023)

Table 159. ReprapWorld Main Business

Table 160. ReprapWorld Latest Developments

Table 161. FlashForge Basic Information, 3D Printer Copper Alloy Nozzle



Manufacturing Base, Sales Area and Its Competitors

Table 162. FlashForge 3D Printer Copper Alloy Nozzle Product Portfolios and Specifications

Table 163. FlashForge 3D Printer Copper Alloy Nozzle Sales (K Units), Revenue (\$ Million), Price (US\$/Unit) and Gross Margin (2018-2023)

Table 164. FlashForge Main Business

Table 165. FlashForge Latest Developments

Table 166. McMaster-Carr Basic Information, 3D Printer Copper Alloy Nozzle

Manufacturing Base, Sales Area and Its Competitors

Table 167. McMaster-Carr 3D Printer Copper Alloy Nozzle Product Portfolios and Specifications

Table 168. McMaster-Carr 3D Printer Copper Alloy Nozzle Sales (K Units), Revenue (\$ Million), Price (US\$/Unit) and Gross Margin (2018-2023)

Table 169. McMaster-Carr Main Business

Table 170. McMaster-Carr Latest Developments

Table 171. Trianglelab Basic Information, 3D Printer Copper Alloy Nozzle Manufacturing Base, Sales Area and Its Competitors

Table 172. Trianglelab 3D Printer Copper Alloy Nozzle Product Portfolios and Specifications

Table 173. Trianglelab 3D Printer Copper Alloy Nozzle Sales (K Units), Revenue (\$ Million), Price (US\$/Unit) and Gross Margin (2018-2023)

Table 174. Trianglelab Main Business

Table 175. Trianglelab Latest Developments

Table 176. Standard Print Co. Basic Information, 3D Printer Copper Alloy Nozzle Manufacturing Base, Sales Area and Its Competitors

Table 177. Standard Print Co. 3D Printer Copper Alloy Nozzle Product Portfolios and Specifications

Table 178. Standard Print Co. 3D Printer Copper Alloy Nozzle Sales (K Units), Revenue (\$ Million), Price (US\$/Unit) and Gross Margin (2018-2023)

Table 179. Standard Print Co. Main Business

Table 180. Standard Print Co. Latest Developments

Table 181. TEVOUP Basic Information, 3D Printer Copper Alloy Nozzle Manufacturing Base, Sales Area and Its Competitors

Table 182. TEVOUP 3D Printer Copper Alloy Nozzle Product Portfolios and Specifications

Table 183. TEVOUP 3D Printer Copper Alloy Nozzle Sales (K Units), Revenue (\$ Million), Price (US\$/Unit) and Gross Margin (2018-2023)

Table 184. TEVOUP Main Business

Table 185. TEVOUP Latest Developments



Table 186. Performance 3-d Basic Information, 3D Printer Copper Alloy Nozzle Manufacturing Base, Sales Area and Its Competitors

Table 187. Performance 3-d 3D Printer Copper Alloy Nozzle Product Portfolios and Specifications

Table 188. Performance 3-d 3D Printer Copper Alloy Nozzle Sales (K Units), Revenue (\$ Million), Price (US\$/Unit) and Gross Margin (2018-2023)

Table 189. Performance 3-d Main Business

Table 190. Performance 3-d Latest Developments

Table 191. Kingroon 3D Basic Information, 3D Printer Copper Alloy Nozzle

Manufacturing Base, Sales Area and Its Competitors

Table 192. Kingroon 3D 3D Printer Copper Alloy Nozzle Product Portfolios and Specifications

Table 193. Kingroon 3D 3D Printer Copper Alloy Nozzle Sales (K Units), Revenue (\$ Million), Price (US\$/Unit) and Gross Margin (2018-2023)

Table 194. Kingroon 3D Main Business

Table 195. Kingroon 3D Latest Developments



List Of Figures

LIST OF FIGURES

- Figure 1. Picture of 3D Printer Copper Alloy Nozzle
- Figure 2. 3D Printer Copper Alloy Nozzle Report Years Considered
- Figure 3. Research Objectives
- Figure 4. Research Methodology
- Figure 5. Research Process and Data Source
- Figure 6. Global 3D Printer Copper Alloy Nozzle Sales Growth Rate 2018-2029 (K Units)
- Figure 7. Global 3D Printer Copper Alloy Nozzle Revenue Growth Rate 2018-2029 (\$ Millions)
- Figure 8. 3D Printer Copper Alloy Nozzle Sales by Region (2018, 2022 & 2029) & (\$ Millions)
- Figure 9. Product Picture of 0.2mm
- Figure 10. Product Picture of 0.4mm
- Figure 11. Product Picture of 0.6mm
- Figure 12. Product Picture of 0.8mm
- Figure 13. Product Picture of Others
- Figure 14. Global 3D Printer Copper Alloy Nozzle Sales Market Share by Type in 2022
- Figure 15. Global 3D Printer Copper Alloy Nozzle Revenue Market Share by Type (2018-2023)
- Figure 16. 3D Printer Copper Alloy Nozzle Consumed in Industrial
- Figure 17. Global 3D Printer Copper Alloy Nozzle Market: Industrial (2018-2023) & (K Units)
- Figure 18. 3D Printer Copper Alloy Nozzle Consumed in Medical
- Figure 19. Global 3D Printer Copper Alloy Nozzle Market: Medical (2018-2023) & (K Units)
- Figure 20. 3D Printer Copper Alloy Nozzle Consumed in Aerospace
- Figure 21. Global 3D Printer Copper Alloy Nozzle Market: Aerospace (2018-2023) & (K Units)
- Figure 22. 3D Printer Copper Alloy Nozzle Consumed in Automotive
- Figure 23. Global 3D Printer Copper Alloy Nozzle Market: Automotive (2018-2023) & (K Units)
- Figure 24. 3D Printer Copper Alloy Nozzle Consumed in Others
- Figure 25. Global 3D Printer Copper Alloy Nozzle Market: Others (2018-2023) & (K Units)
- Figure 26. Global 3D Printer Copper Alloy Nozzle Sales Market Share by Application



(2022)

Figure 27. Global 3D Printer Copper Alloy Nozzle Revenue Market Share by Application in 2022

Figure 28. 3D Printer Copper Alloy Nozzle Sales Market by Company in 2022 (K Units)

Figure 29. Global 3D Printer Copper Alloy Nozzle Sales Market Share by Company in 2022

Figure 30. 3D Printer Copper Alloy Nozzle Revenue Market by Company in 2022 (\$ Million)

Figure 31. Global 3D Printer Copper Alloy Nozzle Revenue Market Share by Company in 2022

Figure 32. Global 3D Printer Copper Alloy Nozzle Sales Market Share by Geographic Region (2018-2023)

Figure 33. Global 3D Printer Copper Alloy Nozzle Revenue Market Share by Geographic Region in 2022

Figure 34. Americas 3D Printer Copper Alloy Nozzle Sales 2018-2023 (K Units)

Figure 35. Americas 3D Printer Copper Alloy Nozzle Revenue 2018-2023 (\$ Millions)

Figure 36. APAC 3D Printer Copper Alloy Nozzle Sales 2018-2023 (K Units)

Figure 37. APAC 3D Printer Copper Alloy Nozzle Revenue 2018-2023 (\$ Millions)

Figure 38. Europe 3D Printer Copper Alloy Nozzle Sales 2018-2023 (K Units)

Figure 39. Europe 3D Printer Copper Alloy Nozzle Revenue 2018-2023 (\$ Millions)

Figure 40. Middle East & Africa 3D Printer Copper Alloy Nozzle Sales 2018-2023 (K Units)

Figure 41. Middle East & Africa 3D Printer Copper Alloy Nozzle Revenue 2018-2023 (\$ Millions)

Figure 42. Americas 3D Printer Copper Alloy Nozzle Sales Market Share by Country in 2022

Figure 43. Americas 3D Printer Copper Alloy Nozzle Revenue Market Share by Country in 2022

Figure 44. Americas 3D Printer Copper Alloy Nozzle Sales Market Share by Type (2018-2023)

Figure 45. Americas 3D Printer Copper Alloy Nozzle Sales Market Share by Application (2018-2023)

Figure 46. United States 3D Printer Copper Alloy Nozzle Revenue Growth 2018-2023 (\$ Millions)

Figure 47. Canada 3D Printer Copper Alloy Nozzle Revenue Growth 2018-2023 (\$ Millions)

Figure 48. Mexico 3D Printer Copper Alloy Nozzle Revenue Growth 2018-2023 (\$ Millions)

Figure 49. Brazil 3D Printer Copper Alloy Nozzle Revenue Growth 2018-2023 (\$



Millions)

Figure 50. APAC 3D Printer Copper Alloy Nozzle Sales Market Share by Region in 2022

Figure 51. APAC 3D Printer Copper Alloy Nozzle Revenue Market Share by Regions in 2022

Figure 52. APAC 3D Printer Copper Alloy Nozzle Sales Market Share by Type (2018-2023)

Figure 53. APAC 3D Printer Copper Alloy Nozzle Sales Market Share by Application (2018-2023)

Figure 54. China 3D Printer Copper Alloy Nozzle Revenue Growth 2018-2023 (\$ Millions)

Figure 55. Japan 3D Printer Copper Alloy Nozzle Revenue Growth 2018-2023 (\$ Millions)

Figure 56. South Korea 3D Printer Copper Alloy Nozzle Revenue Growth 2018-2023 (\$ Millions)

Figure 57. Southeast Asia 3D Printer Copper Alloy Nozzle Revenue Growth 2018-2023 (\$ Millions)

Figure 58. India 3D Printer Copper Alloy Nozzle Revenue Growth 2018-2023 (\$ Millions)

Figure 59. Australia 3D Printer Copper Alloy Nozzle Revenue Growth 2018-2023 (\$ Millions)

Figure 60. China Taiwan 3D Printer Copper Alloy Nozzle Revenue Growth 2018-2023 (\$ Millions)

Figure 61. Europe 3D Printer Copper Alloy Nozzle Sales Market Share by Country in 2022

Figure 62. Europe 3D Printer Copper Alloy Nozzle Revenue Market Share by Country in 2022

Figure 63. Europe 3D Printer Copper Alloy Nozzle Sales Market Share by Type (2018-2023)

Figure 64. Europe 3D Printer Copper Alloy Nozzle Sales Market Share by Application (2018-2023)

Figure 65. Germany 3D Printer Copper Alloy Nozzle Revenue Growth 2018-2023 (\$ Millions)

Figure 66. France 3D Printer Copper Alloy Nozzle Revenue Growth 2018-2023 (\$ Millions)

Figure 67. UK 3D Printer Copper Alloy Nozzle Revenue Growth 2018-2023 (\$ Millions)

Figure 68. Italy 3D Printer Copper Alloy Nozzle Revenue Growth 2018-2023 (\$ Millions)

Figure 69. Russia 3D Printer Copper Alloy Nozzle Revenue Growth 2018-2023 (\$ Millions)



- Figure 70. Middle East & Africa 3D Printer Copper Alloy Nozzle Sales Market Share by Country in 2022
- Figure 71. Middle East & Africa 3D Printer Copper Alloy Nozzle Revenue Market Share by Country in 2022
- Figure 72. Middle East & Africa 3D Printer Copper Alloy Nozzle Sales Market Share by Type (2018-2023)
- Figure 73. Middle East & Africa 3D Printer Copper Alloy Nozzle Sales Market Share by Application (2018-2023)
- Figure 74. Egypt 3D Printer Copper Alloy Nozzle Revenue Growth 2018-2023 (\$ Millions)
- Figure 75. South Africa 3D Printer Copper Alloy Nozzle Revenue Growth 2018-2023 (\$ Millions)
- Figure 76. Israel 3D Printer Copper Alloy Nozzle Revenue Growth 2018-2023 (\$ Millions)
- Figure 77. Turkey 3D Printer Copper Alloy Nozzle Revenue Growth 2018-2023 (\$ Millions)
- Figure 78. GCC Country 3D Printer Copper Alloy Nozzle Revenue Growth 2018-2023 (\$ Millions)
- Figure 79. Manufacturing Cost Structure Analysis of 3D Printer Copper Alloy Nozzle in 2022
- Figure 80. Manufacturing Process Analysis of 3D Printer Copper Alloy Nozzle
- Figure 81. Industry Chain Structure of 3D Printer Copper Alloy Nozzle
- Figure 82. Channels of Distribution
- Figure 83. Global 3D Printer Copper Alloy Nozzle Sales Market Forecast by Region (2024-2029)
- Figure 84. Global 3D Printer Copper Alloy Nozzle Revenue Market Share Forecast by Region (2024-2029)
- Figure 85. Global 3D Printer Copper Alloy Nozzle Sales Market Share Forecast by Type (2024-2029)
- Figure 86. Global 3D Printer Copper Alloy Nozzle Revenue Market Share Forecast by Type (2024-2029)
- Figure 87. Global 3D Printer Copper Alloy Nozzle Sales Market Share Forecast by Application (2024-2029)
- Figure 88. Global 3D Printer Copper Alloy Nozzle Revenue Market Share Forecast by Application (2024-2029)



I would like to order

Product name: Global 3D Printer Copper Alloy Nozzle Market Growth 2023-2029

Product link: https://marketpublishers.com/r/G47D56CAD58FEN.html

Price: US\$ 3,660.00 (Single User License / Electronic Delivery)

If you want to order Corporate License or Hard Copy, please, contact our Customer

Service:

info@marketpublishers.com

Payment

To pay by Credit Card (Visa, MasterCard, American Express, PayPal), please, click button on product page https://marketpublishers.com/r/G47D56CAD58FEN.html

To pay by Wire Transfer, please, fill in your contact details in the form below:

First name:	
Last name:	
Email:	
Company:	
Address:	
City:	
Zip code:	
Country:	
Tel:	
Fax:	
Your message:	
	**All fields are required
	Custumer signature

Please, note that by ordering from marketpublishers.com you are agreeing to our Terms & Conditions at https://marketpublishers.com/docs/terms.html

To place an order via fax simply print this form, fill in the information below and fax the completed form to +44 20 7900 3970