

Global 3D Laser Profile Sensor Market Growth 2024-2030

https://marketpublishers.com/r/G8983DD2BFD2EN.html

Date: January 2024

Pages: 112

Price: US\$ 3,660.00 (Single User License)

ID: G8983DD2BFD2EN

Abstracts

The report requires updating with new data and is sent in 48 hours after order is placed.

According to our LPI (LP Information) latest study, the global 3D Laser Profile Sensor market size was valued at US\$ million in 2023. With growing demand in downstream market, the 3D Laser Profile Sensor is forecast to a readjusted size of US\$ million by 2030 with a CAGR of % during review period.

The research report highlights the growth potential of the global 3D Laser Profile Sensor market. 3D Laser Profile Sensor are expected to show stable growth in the future market. However, product differentiation, reducing costs, and supply chain optimization remain crucial for the widespread adoption of 3D Laser Profile Sensor. Market players need to invest in research and development, forge strategic partnerships, and align their offerings with evolving consumer preferences to capitalize on the immense opportunities presented by the 3D Laser Profile Sensor market.

The 3D laser profile sensor adopts the principle of laser triangle reflection to collect the two-dimensional profile information of the surface of different materials. Through a special lens group, the laser beam is magnified to form a static laser line and projected onto the surface of the object to be measured. The surface forms diffuse reflection, and the reflected light passes through the transmissive optical system and is projected onto the sensitive photosensitive matrix. In addition to the distance information (Z-axis) from the sensor to the measured surface, the controller can also calculate the image information and convert it into a two-dimensional coordinate system with the laser line centered on the sensor. The profiler measures and outputs two-dimensional coordinate values. By moving the object to be measured or the profiler detector, a three-dimensional measurement value can be obtained.



At present, the major manufacturers in the Chinese market include Keyence, Cognex, Leisho Optoelectronics, Hikvision Robotics, LMI Technologies, Micro-Epsilon, Teledyna DALSA, Vision Components, Qingbo Optoelectronics, Bozhida, etc. The top ten manufacturers share the ratio exceeds 67%. Keyence, Cognex, and Leisho Optoelectronics accounted for the top three shares of the Chinese market. Keyence occupies approximately 22% of the Chinese market, and Cognex and Leisho Optoelectronics account for approximately 9% and 7%, respectively.

From the maximum measurement range of the product, 3D laser profile sensors can be divided into 800 mm, etc, of which 50 ~ 200 mm dominates the market, accounting for about 35% of the total market share. From an application perspective, the 3C industry accounts for the largest market share, followed by the automotive industry and the semiconductor industry.

Key Features:

The report on 3D Laser Profile Sensor market reflects various aspects and provide valuable insights into the industry.

Market Size and Growth: The research report provide an overview of the current size and growth of the 3D Laser Profile Sensor market. It may include historical data, market segmentation by Maximum Measuring Range (e.g.,

Market Drivers and Challenges: The report can identify and analyse the factors driving the growth of the 3D Laser Profile Sensor market, such as government regulations, environmental concerns, technological advancements, and changing consumer preferences. It can also highlight the challenges faced by the industry, including infrastructure limitations, range anxiety, and high upfront costs.

Competitive Landscape: The research report provides analysis of the competitive landscape within the 3D Laser Profile Sensor market. It includes profiles of key players, their market share, strategies, and product offerings. The report can also highlight emerging players and their potential impact on the market.

Technological Developments: The research report can delve into the latest technological developments in the 3D Laser Profile Sensor industry. This include advancements in 3D Laser Profile Sensor technology, 3D Laser Profile Sensor new entrants, 3D Laser Profile Sensor new investment, and other innovations that are shaping the future of 3D Laser Profile Sensor.



Downstream Procumbent Preference: The report can shed light on customer procumbent behaviour and adoption trends in the 3D Laser Profile Sensor market. It includes factors influencing customer 'purchasing decisions, preferences for 3D Laser Profile Sensor product.

Government Policies and Incentives: The research report analyse the impact of government policies and incentives on the 3D Laser Profile Sensor market. This may include an assessment of regulatory frameworks, subsidies, tax incentives, and other measures aimed at promoting 3D Laser Profile Sensor market. The report also evaluates the effectiveness of these policies in driving market growth.

Environmental Impact and Sustainability: The research report assess the environmental impact and sustainability aspects of the 3D Laser Profile Sensor market.

Market Forecasts and Future Outlook: Based on the analysis conducted, the research report provide market forecasts and outlook for the 3D Laser Profile Sensor industry. This includes projections of market size, growth rates, regional trends, and predictions on technological advancements and policy developments.

Recommendations and Opportunities: The report conclude with recommendations for industry stakeholders, policymakers, and investors. It highlights potential opportunities for market players to capitalize on emerging trends, overcome challenges, and contribute to the growth and development of the 3D Laser Profile Sensor market.

Market Segmentation:

3D Laser Profile Sensor market is split by Maximum Measuring Range and by Application. For the period 2019-2030, the growth among segments provides accurate calculations and forecasts for consumption value by Maximum Measuring Range, and by Application in terms of volume and value.

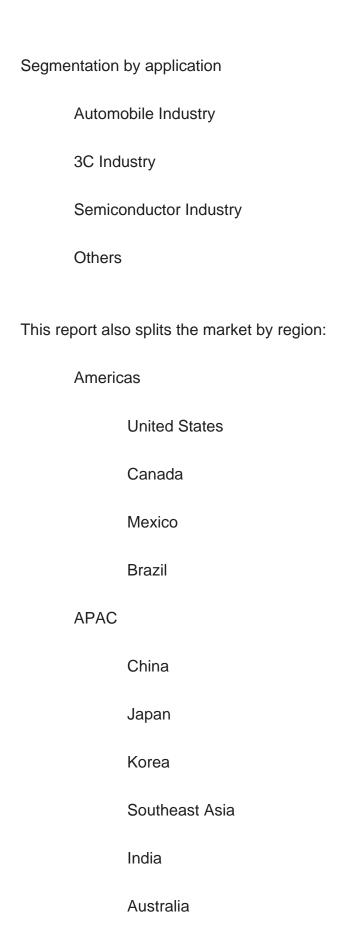
Segmentation by maximum measuring range

50 ~ 200 mm

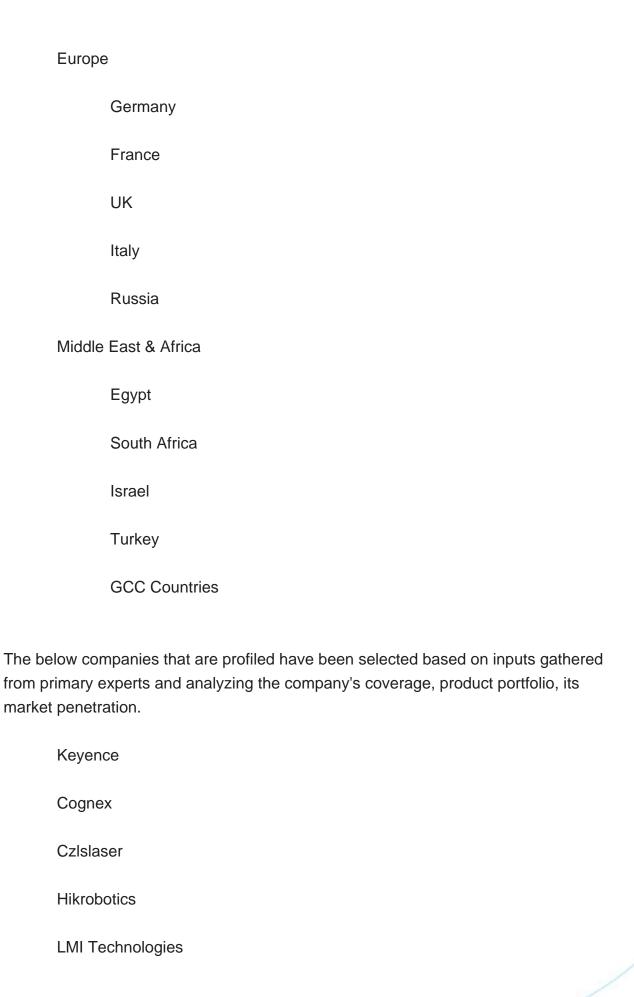
200 ~ 800 mm

> 800 mm

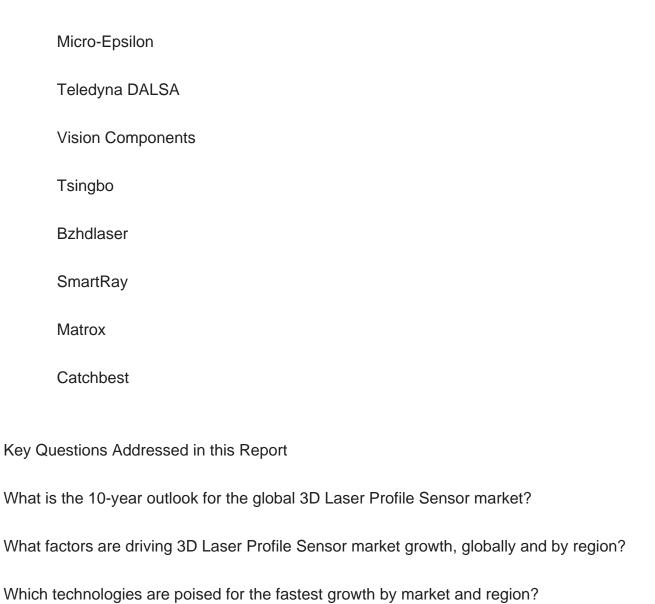












How do 3D Laser Profile Sensor market opportunities vary by end market size?

How does 3D Laser Profile Sensor break out maximum measuring range, application?



Contents

1 SCOPE OF THE REPORT

- 1.1 Market Introduction
- 1.2 Years Considered
- 1.3 Research Objectives
- 1.4 Market Research Methodology
- 1.5 Research Process and Data Source
- 1.6 Economic Indicators
- 1.7 Currency Considered
- 1.8 Market Estimation Caveats

2 EXECUTIVE SUMMARY

- 2.1 World Market Overview
 - 2.1.1 Global 3D Laser Profile Sensor Annual Sales 2019-2030
- 2.1.2 World Current & Future Analysis for 3D Laser Profile Sensor by Geographic Region, 2019, 2023 & 2030
- 2.1.3 World Current & Future Analysis for 3D Laser Profile Sensor by Country/Region, 2019, 2023 & 2030
- 2.2 3D Laser Profile Sensor Segment by Maximum Measuring Range
 - 2.2.1 2.2.2 50 ~ 200 mm
 - 2.2.3 200 ~ 800 mm
 - 2.2.4 > 800 mm
- 2.3 3D Laser Profile Sensor Sales by Maximum Measuring Range
- 2.3.1 Global 3D Laser Profile Sensor Sales Market Share by Maximum Measuring Range (2019-2024)
- 2.3.2 Global 3D Laser Profile Sensor Revenue and Market Share by Maximum Measuring Range (2019-2024)
- 2.3.3 Global 3D Laser Profile Sensor Sale Price by Maximum Measuring Range (2019-2024)
- 2.4 3D Laser Profile Sensor Segment by Application
 - 2.4.1 Automobile Industry
 - 2.4.2 3C Industry
 - 2.4.3 Semiconductor Industry
 - 2.4.4 Others
- 2.5 3D Laser Profile Sensor Sales by Application
 - 2.5.1 Global 3D Laser Profile Sensor Sale Market Share by Application (2019-2024)



- 2.5.2 Global 3D Laser Profile Sensor Revenue and Market Share by Application (2019-2024)
- 2.5.3 Global 3D Laser Profile Sensor Sale Price by Application (2019-2024)

3 GLOBAL 3D LASER PROFILE SENSOR BY COMPANY

- 3.1 Global 3D Laser Profile Sensor Breakdown Data by Company
 - 3.1.1 Global 3D Laser Profile Sensor Annual Sales by Company (2019-2024)
- 3.1.2 Global 3D Laser Profile Sensor Sales Market Share by Company (2019-2024)
- 3.2 Global 3D Laser Profile Sensor Annual Revenue by Company (2019-2024)
 - 3.2.1 Global 3D Laser Profile Sensor Revenue by Company (2019-2024)
- 3.2.2 Global 3D Laser Profile Sensor Revenue Market Share by Company (2019-2024)
- 3.3 Global 3D Laser Profile Sensor Sale Price by Company
- 3.4 Key Manufacturers 3D Laser Profile Sensor Producing Area Distribution, Sales Area, Product Type
 - 3.4.1 Key Manufacturers 3D Laser Profile Sensor Product Location Distribution
 - 3.4.2 Players 3D Laser Profile Sensor Products Offered
- 3.5 Market Concentration Rate Analysis
 - 3.5.1 Competition Landscape Analysis
 - 3.5.2 Concentration Ratio (CR3, CR5 and CR10) & (2019-2024)
- 3.6 New Products and Potential Entrants
- 3.7 Mergers & Acquisitions, Expansion

4 WORLD HISTORIC REVIEW FOR 3D LASER PROFILE SENSOR BY GEOGRAPHIC REGION

- 4.1 World Historic 3D Laser Profile Sensor Market Size by Geographic Region (2019-2024)
 - 4.1.1 Global 3D Laser Profile Sensor Annual Sales by Geographic Region (2019-2024)
- 4.1.2 Global 3D Laser Profile Sensor Annual Revenue by Geographic Region (2019-2024)
- 4.2 World Historic 3D Laser Profile Sensor Market Size by Country/Region (2019-2024)
 - 4.2.1 Global 3D Laser Profile Sensor Annual Sales by Country/Region (2019-2024)
- 4.2.2 Global 3D Laser Profile Sensor Annual Revenue by Country/Region (2019-2024)
- 4.3 Americas 3D Laser Profile Sensor Sales Growth
- 4.4 APAC 3D Laser Profile Sensor Sales Growth
- 4.5 Europe 3D Laser Profile Sensor Sales Growth
- 4.6 Middle East & Africa 3D Laser Profile Sensor Sales Growth



5 AMERICAS

- 5.1 Americas 3D Laser Profile Sensor Sales by Country
 - 5.1.1 Americas 3D Laser Profile Sensor Sales by Country (2019-2024)
 - 5.1.2 Americas 3D Laser Profile Sensor Revenue by Country (2019-2024)
- 5.2 Americas 3D Laser Profile Sensor Sales by Maximum Measuring Range
- 5.3 Americas 3D Laser Profile Sensor Sales by Application
- 5.4 United States
- 5.5 Canada
- 5.6 Mexico
- 5.7 Brazil

6 APAC

- 6.1 APAC 3D Laser Profile Sensor Sales by Region
 - 6.1.1 APAC 3D Laser Profile Sensor Sales by Region (2019-2024)
 - 6.1.2 APAC 3D Laser Profile Sensor Revenue by Region (2019-2024)
- 6.2 APAC 3D Laser Profile Sensor Sales by Maximum Measuring Range
- 6.3 APAC 3D Laser Profile Sensor Sales by Application
- 6.4 China
- 6.5 Japan
- 6.6 South Korea
- 6.7 Southeast Asia
- 6.8 India
- 6.9 Australia
- 6.10 China Taiwan

7 EUROPE

- 7.1 Europe 3D Laser Profile Sensor by Country
 - 7.1.1 Europe 3D Laser Profile Sensor Sales by Country (2019-2024)
 - 7.1.2 Europe 3D Laser Profile Sensor Revenue by Country (2019-2024)
- 7.2 Europe 3D Laser Profile Sensor Sales by Maximum Measuring Range
- 7.3 Europe 3D Laser Profile Sensor Sales by Application
- 7.4 Germany
- 7.5 France
- 7.6 UK
- 7.7 Italy



7.8 Russia

8 MIDDLE EAST & AFRICA

- 8.1 Middle East & Africa 3D Laser Profile Sensor by Country
 - 8.1.1 Middle East & Africa 3D Laser Profile Sensor Sales by Country (2019-2024)
- 8.1.2 Middle East & Africa 3D Laser Profile Sensor Revenue by Country (2019-2024)
- 8.2 Middle East & Africa 3D Laser Profile Sensor Sales by Maximum Measuring Range
- 8.3 Middle East & Africa 3D Laser Profile Sensor Sales by Application
- 8.4 Egypt
- 8.5 South Africa
- 8.6 Israel
- 8.7 Turkey
- 8.8 GCC Countries

9 MARKET DRIVERS, CHALLENGES AND TRENDS

- 9.1 Market Drivers & Growth Opportunities
- 9.2 Market Challenges & Risks
- 9.3 Industry Trends

10 MANUFACTURING COST STRUCTURE ANALYSIS

- 10.1 Raw Material and Suppliers
- 10.2 Manufacturing Cost Structure Analysis of 3D Laser Profile Sensor
- 10.3 Manufacturing Process Analysis of 3D Laser Profile Sensor
- 10.4 Industry Chain Structure of 3D Laser Profile Sensor

11 MARKETING, DISTRIBUTORS AND CUSTOMER

- 11.1 Sales Channel
 - 11.1.1 Direct Channels
 - 11.1.2 Indirect Channels
- 11.2 3D Laser Profile Sensor Distributors
- 11.3 3D Laser Profile Sensor Customer

12 WORLD FORECAST REVIEW FOR 3D LASER PROFILE SENSOR BY GEOGRAPHIC REGION



- 12.1 Global 3D Laser Profile Sensor Market Size Forecast by Region
 - 12.1.1 Global 3D Laser Profile Sensor Forecast by Region (2025-2030)
- 12.1.2 Global 3D Laser Profile Sensor Annual Revenue Forecast by Region (2025-2030)
- 12.2 Americas Forecast by Country
- 12.3 APAC Forecast by Region
- 12.4 Europe Forecast by Country
- 12.5 Middle East & Africa Forecast by Country
- 12.6 Global 3D Laser Profile Sensor Forecast by Maximum Measuring Range
- 12.7 Global 3D Laser Profile Sensor Forecast by Application

13 KEY PLAYERS ANALYSIS

- 13.1 Keyence
 - 13.1.1 Keyence Company Information
 - 13.1.2 Keyence 3D Laser Profile Sensor Product Portfolios and Specifications
- 13.1.3 Keyence 3D Laser Profile Sensor Sales, Revenue, Price and Gross Margin (2019-2024)
 - 13.1.4 Keyence Main Business Overview
 - 13.1.5 Keyence Latest Developments
- 13.2 Cognex
 - 13.2.1 Cognex Company Information
 - 13.2.2 Cognex 3D Laser Profile Sensor Product Portfolios and Specifications
- 13.2.3 Cognex 3D Laser Profile Sensor Sales, Revenue, Price and Gross Margin (2019-2024)
 - 13.2.4 Cognex Main Business Overview
 - 13.2.5 Cognex Latest Developments
- 13.3 Czlslaser
 - 13.3.1 Czlslaser Company Information
 - 13.3.2 Czlslaser 3D Laser Profile Sensor Product Portfolios and Specifications
- 13.3.3 Czlslaser 3D Laser Profile Sensor Sales, Revenue, Price and Gross Margin (2019-2024)
 - 13.3.4 Czlslaser Main Business Overview
 - 13.3.5 Czlslaser Latest Developments
- 13.4 Hikrobotics
 - 13.4.1 Hikrobotics Company Information
 - 13.4.2 Hikrobotics 3D Laser Profile Sensor Product Portfolios and Specifications
- 13.4.3 Hikrobotics 3D Laser Profile Sensor Sales, Revenue, Price and Gross Margin (2019-2024)



- 13.4.4 Hikrobotics Main Business Overview
- 13.4.5 Hikrobotics Latest Developments
- 13.5 LMI Technologies
 - 13.5.1 LMI Technologies Company Information
 - 13.5.2 LMI Technologies 3D Laser Profile Sensor Product Portfolios and Specifications
- 13.5.3 LMI Technologies 3D Laser Profile Sensor Sales, Revenue, Price and Gross Margin (2019-2024)
 - 13.5.4 LMI Technologies Main Business Overview
 - 13.5.5 LMI Technologies Latest Developments
- 13.6 Micro-Epsilon
 - 13.6.1 Micro-Epsilon Company Information
 - 13.6.2 Micro-Epsilon 3D Laser Profile Sensor Product Portfolios and Specifications
- 13.6.3 Micro-Epsilon 3D Laser Profile Sensor Sales, Revenue, Price and Gross Margin (2019-2024)
 - 13.6.4 Micro-Epsilon Main Business Overview
 - 13.6.5 Micro-Epsilon Latest Developments
- 13.7 Teledyna DALSA
 - 13.7.1 Teledyna DALSA Company Information
 - 13.7.2 Teledyna DALSA 3D Laser Profile Sensor Product Portfolios and Specifications
- 13.7.3 Teledyna DALSA 3D Laser Profile Sensor Sales, Revenue, Price and Gross Margin (2019-2024)
 - 13.7.4 Teledyna DALSA Main Business Overview
 - 13.7.5 Teledyna DALSA Latest Developments
- 13.8 Vision Components
 - 13.8.1 Vision Components Company Information
- 13.8.2 Vision Components 3D Laser Profile Sensor Product Portfolios and

Specifications

- 13.8.3 Vision Components 3D Laser Profile Sensor Sales, Revenue, Price and Gross Margin (2019-2024)
 - 13.8.4 Vision Components Main Business Overview
 - 13.8.5 Vision Components Latest Developments
- 13.9 Tsingbo
 - 13.9.1 Tsingbo Company Information
 - 13.9.2 Tsingbo 3D Laser Profile Sensor Product Portfolios and Specifications
- 13.9.3 Tsingbo 3D Laser Profile Sensor Sales, Revenue, Price and Gross Margin (2019-2024)
 - 13.9.4 Tsingbo Main Business Overview
- 13.9.5 Tsingbo Latest Developments
- 13.10 Bzhdlaser



- 13.10.1 Bzhdlaser Company Information
- 13.10.2 Bzhdlaser 3D Laser Profile Sensor Product Portfolios and Specifications
- 13.10.3 Bzhdlaser 3D Laser Profile Sensor Sales, Revenue, Price and Gross Margin (2019-2024)
 - 13.10.4 Bzhdlaser Main Business Overview
 - 13.10.5 Bzhdlaser Latest Developments
- 13.11 SmartRay
 - 13.11.1 SmartRay Company Information
- 13.11.2 SmartRay 3D Laser Profile Sensor Product Portfolios and Specifications
- 13.11.3 SmartRay 3D Laser Profile Sensor Sales, Revenue, Price and Gross Margin (2019-2024)
 - 13.11.4 SmartRay Main Business Overview
 - 13.11.5 SmartRay Latest Developments
- 13.12 Matrox
 - 13.12.1 Matrox Company Information
 - 13.12.2 Matrox 3D Laser Profile Sensor Product Portfolios and Specifications
- 13.12.3 Matrox 3D Laser Profile Sensor Sales, Revenue, Price and Gross Margin (2019-2024)
 - 13.12.4 Matrox Main Business Overview
 - 13.12.5 Matrox Latest Developments
- 13.13 Catchbest
 - 13.13.1 Catchbest Company Information
 - 13.13.2 Catchbest 3D Laser Profile Sensor Product Portfolios and Specifications
- 13.13.3 Catchbest 3D Laser Profile Sensor Sales, Revenue, Price and Gross Margin (2019-2024)
 - 13.13.4 Catchbest Main Business Overview
 - 13.13.5 Catchbest Latest Developments

14 RESEARCH FINDINGS AND CONCLUSION



List Of Tables

LIST OF TABLES

Table 1. 3D Laser Profile Sensor Annual Sales CAGR by Geographic Region (2019, 2023 & 2030) & (\$ millions)

Table 2. 3D Laser Profile Sensor Annual Sales CAGR by Country/Region (2019, 2023 & 2030) & (\$ millions)

Table 3. Major Players of Table 4. Major Players of 50 ~ 200 mm

Table 5. Major Players of 200 ~ 800 mm

Table 6. Major Players of > 800 mm

Table 7. Global 3D Laser Profile Sensor Sales by Maximum Measuring Range (2019-2024) & (Units)

Table 8. Global 3D Laser Profile Sensor Sales Market Share by Maximum Measuring Range (2019-2024)

Table 9. Global 3D Laser Profile Sensor Revenue by Maximum Measuring Range (2019-2024) & (\$ million)

Table 10. Global 3D Laser Profile Sensor Revenue Market Share by Maximum Measuring Range (2019-2024)

Table 11. Global 3D Laser Profile Sensor Sale Price by Maximum Measuring Range (2019-2024) & (US\$/Unit)

Table 12. Global 3D Laser Profile Sensor Sales by Application (2019-2024) & (Units)

Table 13. Global 3D Laser Profile Sensor Sales Market Share by Application (2019-2024)

Table 14. Global 3D Laser Profile Sensor Revenue by Application (2019-2024)

Table 15. Global 3D Laser Profile Sensor Revenue Market Share by Application (2019-2024)

Table 16. Global 3D Laser Profile Sensor Sale Price by Application (2019-2024) & (US\$/Unit)

Table 17. Global 3D Laser Profile Sensor Sales by Company (2019-2024) & (Units)

Table 18. Global 3D Laser Profile Sensor Sales Market Share by Company (2019-2024)

Table 19. Global 3D Laser Profile Sensor Revenue by Company (2019-2024) (\$ Millions)

Table 20. Global 3D Laser Profile Sensor Revenue Market Share by Company (2019-2024)

Table 21. Global 3D Laser Profile Sensor Sale Price by Company (2019-2024) & (US\$/Unit)

Table 22. Key Manufacturers 3D Laser Profile Sensor Producing Area Distribution and Sales Area



- Table 23. Players 3D Laser Profile Sensor Products Offered
- Table 24. 3D Laser Profile Sensor Concentration Ratio (CR3, CR5 and CR10) & (2019-2024)
- Table 25. New Products and Potential Entrants
- Table 26. Mergers & Acquisitions, Expansion
- Table 27. Global 3D Laser Profile Sensor Sales by Geographic Region (2019-2024) & (Units)
- Table 28. Global 3D Laser Profile Sensor Sales Market Share Geographic Region (2019-2024)
- Table 29. Global 3D Laser Profile Sensor Revenue by Geographic Region (2019-2024) & (\$ millions)
- Table 30. Global 3D Laser Profile Sensor Revenue Market Share by Geographic Region (2019-2024)
- Table 31. Global 3D Laser Profile Sensor Sales by Country/Region (2019-2024) & (Units)
- Table 32. Global 3D Laser Profile Sensor Sales Market Share by Country/Region (2019-2024)
- Table 33. Global 3D Laser Profile Sensor Revenue by Country/Region (2019-2024) & (\$ millions)
- Table 34. Global 3D Laser Profile Sensor Revenue Market Share by Country/Region (2019-2024)
- Table 35. Americas 3D Laser Profile Sensor Sales by Country (2019-2024) & (Units)
- Table 36. Americas 3D Laser Profile Sensor Sales Market Share by Country (2019-2024)
- Table 37. Americas 3D Laser Profile Sensor Revenue by Country (2019-2024) & (\$ Millions)
- Table 38. Americas 3D Laser Profile Sensor Revenue Market Share by Country (2019-2024)
- Table 39. Americas 3D Laser Profile Sensor Sales by Type (2019-2024) & (Units)
- Table 40. Americas 3D Laser Profile Sensor Sales by Application (2019-2024) & (Units)
- Table 41. APAC 3D Laser Profile Sensor Sales by Region (2019-2024) & (Units)
- Table 42. APAC 3D Laser Profile Sensor Sales Market Share by Region (2019-2024)
- Table 43. APAC 3D Laser Profile Sensor Revenue by Region (2019-2024) & (\$ Millions)
- Table 44. APAC 3D Laser Profile Sensor Revenue Market Share by Region (2019-2024)
- Table 45. APAC 3D Laser Profile Sensor Sales by Maximum Measuring Range (2019-2024) & (Units)
- Table 46. APAC 3D Laser Profile Sensor Sales by Application (2019-2024) & (Units)
- Table 47. Europe 3D Laser Profile Sensor Sales by Country (2019-2024) & (Units)



- Table 48. Europe 3D Laser Profile Sensor Sales Market Share by Country (2019-2024)
- Table 49. Europe 3D Laser Profile Sensor Revenue by Country (2019-2024) & (\$ Millions)
- Table 50. Europe 3D Laser Profile Sensor Revenue Market Share by Country (2019-2024)
- Table 51. Europe 3D Laser Profile Sensor Sales by Type (2019-2024) & (Units)
- Table 52. Europe 3D Laser Profile Sensor Sales by Application (2019-2024) & (Units)
- Table 53. Middle East & Africa 3D Laser Profile Sensor Sales by Country (2019-2024) & (Units)
- Table 54. Middle East & Africa 3D Laser Profile Sensor Sales Market Share by Country (2019-2024)
- Table 55. Middle East & Africa 3D Laser Profile Sensor Revenue by Country (2019-2024) & (\$ Millions)
- Table 56. Middle East & Africa 3D Laser Profile Sensor Revenue Market Share by Country (2019-2024)
- Table 57. Middle East & Africa 3D Laser Profile Sensor Sales by Maximum Measuring Range (2019-2024) & (Units)
- Table 58. Middle East & Africa 3D Laser Profile Sensor Sales by Application (2019-2024) & (Units)
- Table 59. Key Market Drivers & Growth Opportunities of 3D Laser Profile Sensor
- Table 60. Key Market Challenges & Risks of 3D Laser Profile Sensor
- Table 61. Key Industry Trends of 3D Laser Profile Sensor
- Table 62. 3D Laser Profile Sensor Raw Material
- Table 63. Key Suppliers of Raw Materials
- Table 64. 3D Laser Profile Sensor Distributors List
- Table 65. 3D Laser Profile Sensor Customer List
- Table 66. Global 3D Laser Profile Sensor Sales Forecast by Region (2025-2030) & (Units)
- Table 67. Global 3D Laser Profile Sensor Revenue Forecast by Region (2025-2030) & (\$ millions)
- Table 68. Americas 3D Laser Profile Sensor Sales Forecast by Country (2025-2030) & (Units)
- Table 69. Americas 3D Laser Profile Sensor Revenue Forecast by Country (2025-2030) & (\$ millions)
- Table 70. APAC 3D Laser Profile Sensor Sales Forecast by Region (2025-2030) & (Units)
- Table 71. APAC 3D Laser Profile Sensor Revenue Forecast by Region (2025-2030) & (\$ millions)
- Table 72. Europe 3D Laser Profile Sensor Sales Forecast by Country (2025-2030) &



(Units)

Table 73. Europe 3D Laser Profile Sensor Revenue Forecast by Country (2025-2030) & (\$ millions)

Table 74. Middle East & Africa 3D Laser Profile Sensor Sales Forecast by Country (2025-2030) & (Units)

Table 75. Middle East & Africa 3D Laser Profile Sensor Revenue Forecast by Country (2025-2030) & (\$ millions)

Table 76. Global 3D Laser Profile Sensor Sales Forecast by Maximum Measuring Range (2025-2030) & (Units)

Table 77. Global 3D Laser Profile Sensor Revenue Forecast by Maximum Measuring Range (2025-2030) & (\$ Millions)

Table 78. Global 3D Laser Profile Sensor Sales Forecast by Application (2025-2030) & (Units)

Table 79. Global 3D Laser Profile Sensor Revenue Forecast by Application (2025-2030) & (\$ Millions)

Table 80. Keyence Basic Information, 3D Laser Profile Sensor Manufacturing Base, Sales Area and Its Competitors

Table 81. Keyence 3D Laser Profile Sensor Product Portfolios and Specifications

Table 82. Keyence 3D Laser Profile Sensor Sales (Units), Revenue (\$ Million), Price (US\$/Unit) and Gross Margin (2019-2024)

Table 83. Keyence Main Business

Table 84. Keyence Latest Developments

Table 85. Cognex Basic Information, 3D Laser Profile Sensor Manufacturing Base, Sales Area and Its Competitors

Table 86. Cognex 3D Laser Profile Sensor Product Portfolios and Specifications

Table 87. Cognex 3D Laser Profile Sensor Sales (Units), Revenue (\$ Million), Price (US\$/Unit) and Gross Margin (2019-2024)

Table 88. Cognex Main Business

Table 89. Cognex Latest Developments

Table 90. Czlslaser Basic Information, 3D Laser Profile Sensor Manufacturing Base, Sales Area and Its Competitors

Table 91. Czlslaser 3D Laser Profile Sensor Product Portfolios and Specifications

Table 92. Czlslaser 3D Laser Profile Sensor Sales (Units), Revenue (\$ Million), Price (US\$/Unit) and Gross Margin (2019-2024)

Table 93. Czlslaser Main Business

Table 94. Czlslaser Latest Developments

Table 95. Hikrobotics Basic Information, 3D Laser Profile Sensor Manufacturing Base, Sales Area and Its Competitors

Table 96. Hikrobotics 3D Laser Profile Sensor Product Portfolios and Specifications



Table 97. Hikrobotics 3D Laser Profile Sensor Sales (Units), Revenue (\$ Million), Price (US\$/Unit) and Gross Margin (2019-2024)

Table 98. Hikrobotics Main Business

Table 99. Hikrobotics Latest Developments

Table 100. LMI Technologies Basic Information, 3D Laser Profile Sensor Manufacturing

Base, Sales Area and Its Competitors

Table 101. LMI Technologies 3D Laser Profile Sensor Product Portfolios and Specifications

Table 102. LMI Technologies 3D Laser Profile Sensor Sales (Units), Revenue (\$

Million), Price (US\$/Unit) and Gross Margin (2019-2024)

Table 103. LMI Technologies Main Business

Table 104. LMI Technologies Latest Developments

Table 105. Micro-Epsilon Basic Information, 3D Laser Profile Sensor Manufacturing

Base, Sales Area and Its Competitors

Table 106. Micro-Epsilon 3D Laser Profile Sensor Product Portfolios and Specifications

Table 107. Micro-Epsilon 3D Laser Profile Sensor Sales (Units), Revenue (\$ Million),

Price (US\$/Unit) and Gross Margin (2019-2024)

Table 108. Micro-Epsilon Main Business

Table 109. Micro-Epsilon Latest Developments

Table 110. Teledyna DALSA Basic Information, 3D Laser Profile Sensor Manufacturing

Base, Sales Area and Its Competitors

Table 111. Teledyna DALSA 3D Laser Profile Sensor Product Portfolios and Specifications

Table 112. Teledyna DALSA 3D Laser Profile Sensor Sales (Units), Revenue (\$

Million), Price (US\$/Unit) and Gross Margin (2019-2024)

Table 113. Teledyna DALSA Main Business

Table 114. Teledyna DALSA Latest Developments

Table 115. Vision Components Basic Information, 3D Laser Profile Sensor

Manufacturing Base, Sales Area and Its Competitors

Table 116. Vision Components 3D Laser Profile Sensor Product Portfolios and Specifications

Table 117. Vision Components 3D Laser Profile Sensor Sales (Units), Revenue (\$

Million), Price (US\$/Unit) and Gross Margin (2019-2024)

Table 118. Vision Components Main Business

Table 119. Vision Components Latest Developments

Table 120. Tsingbo Basic Information, 3D Laser Profile Sensor Manufacturing Base,

Sales Area and Its Competitors

Table 121. Tsingbo 3D Laser Profile Sensor Product Portfolios and Specifications

Table 122. Tsingbo 3D Laser Profile Sensor Sales (Units), Revenue (\$ Million), Price



(US\$/Unit) and Gross Margin (2019-2024)

Table 123. Tsingbo Main Business

Table 124. Tsingbo Latest Developments

Table 125. Bzhdlaser Basic Information, 3D Laser Profile Sensor Manufacturing Base,

Sales Area and Its Competitors

Table 126. Bzhdlaser 3D Laser Profile Sensor Product Portfolios and Specifications

Table 127. Bzhdlaser 3D Laser Profile Sensor Sales (Units), Revenue (\$ Million), Price

(US\$/Unit) and Gross Margin (2019-2024)

Table 128. Bzhdlaser Main Business

Table 129. Bzhdlaser Latest Developments

Table 130. SmartRay Basic Information, 3D Laser Profile Sensor Manufacturing Base,

Sales Area and Its Competitors

Table 131. SmartRay 3D Laser Profile Sensor Product Portfolios and Specifications

Table 132. SmartRay 3D Laser Profile Sensor Sales (Units), Revenue (\$ Million), Price

(US\$/Unit) and Gross Margin (2019-2024)

Table 133. SmartRay Main Business

Table 134. SmartRay Latest Developments

Table 135. Matrox Basic Information, 3D Laser Profile Sensor Manufacturing Base,

Sales Area and Its Competitors

Table 136. Matrox 3D Laser Profile Sensor Product Portfolios and Specifications

Table 137. Matrox 3D Laser Profile Sensor Sales (Units), Revenue (\$ Million), Price

(US\$/Unit) and Gross Margin (2019-2024)

Table 138. Matrox Main Business

Table 139. Matrox Latest Developments

Table 140. Catchbest Basic Information, 3D Laser Profile Sensor Manufacturing Base,

Sales Area and Its Competitors

Table 141. Catchbest 3D Laser Profile Sensor Product Portfolios and Specifications

Table 142. Catchbest 3D Laser Profile Sensor Sales (Units), Revenue (\$ Million), Price

(US\$/Unit) and Gross Margin (2019-2024)

Table 143. Catchbest Main Business

Table 144. Catchbest Latest Developments



List Of Figures

LIST OF FIGURES

- Figure 1. Picture of 3D Laser Profile Sensor
- Figure 2. 3D Laser Profile Sensor Report Years Considered
- Figure 3. Research Objectives
- Figure 4. Research Methodology
- Figure 5. Research Process and Data Source
- Figure 6. Global 3D Laser Profile Sensor Sales Growth Rate 2019-2030 (Units)
- Figure 7. Global 3D Laser Profile Sensor Revenue Growth Rate 2019-2030 (\$ Millions)
- Figure 8. 3D Laser Profile Sensor Sales by Region (2019, 2023 & 2030) & (\$ Millions)
- Figure 9. Product Picture of Figure 10. Product Picture of 50 ~ 200 mm
- Figure 11. Product Picture of 200 ~ 800 mm
- Figure 12. Product Picture of > 800 mm
- Figure 13. Global 3D Laser Profile Sensor Sales Market Share by Maximum Measuring Range in 2023
- Figure 14. Global 3D Laser Profile Sensor Revenue Market Share by Maximum Measuring Range (2019-2024)
- Figure 15. 3D Laser Profile Sensor Consumed in Automobile Industry
- Figure 16. Global 3D Laser Profile Sensor Market: Automobile Industry (2019-2024) & (Units)
- Figure 17. 3D Laser Profile Sensor Consumed in 3C Industry
- Figure 18. Global 3D Laser Profile Sensor Market: 3C Industry (2019-2024) & (Units)
- Figure 19. 3D Laser Profile Sensor Consumed in Semiconductor Industry
- Figure 20. Global 3D Laser Profile Sensor Market: Semiconductor Industry (2019-2024) & (Units)
- Figure 21. 3D Laser Profile Sensor Consumed in Others
- Figure 22. Global 3D Laser Profile Sensor Market: Others (2019-2024) & (Units)
- Figure 23. Global 3D Laser Profile Sensor Sales Market Share by Application (2023)
- Figure 24. Global 3D Laser Profile Sensor Revenue Market Share by Application in 2023
- Figure 25. 3D Laser Profile Sensor Sales Market by Company in 2023 (Units)
- Figure 26. Global 3D Laser Profile Sensor Sales Market Share by Company in 2023
- Figure 27. 3D Laser Profile Sensor Revenue Market by Company in 2023 (\$ Million)
- Figure 28. Global 3D Laser Profile Sensor Revenue Market Share by Company in 2023
- Figure 29. Global 3D Laser Profile Sensor Sales Market Share by Geographic Region (2019-2024)
- Figure 30. Global 3D Laser Profile Sensor Revenue Market Share by Geographic



Region in 2023

- Figure 31. Americas 3D Laser Profile Sensor Sales 2019-2024 (Units)
- Figure 32. Americas 3D Laser Profile Sensor Revenue 2019-2024 (\$ Millions)
- Figure 33. APAC 3D Laser Profile Sensor Sales 2019-2024 (Units)
- Figure 34. APAC 3D Laser Profile Sensor Revenue 2019-2024 (\$ Millions)
- Figure 35. Europe 3D Laser Profile Sensor Sales 2019-2024 (Units)
- Figure 36. Europe 3D Laser Profile Sensor Revenue 2019-2024 (\$ Millions)
- Figure 37. Middle East & Africa 3D Laser Profile Sensor Sales 2019-2024 (Units)
- Figure 38. Middle East & Africa 3D Laser Profile Sensor Revenue 2019-2024 (\$ Millions)
- Figure 39. Americas 3D Laser Profile Sensor Sales Market Share by Country in 2023
- Figure 40. Americas 3D Laser Profile Sensor Revenue Market Share by Country in 2023
- Figure 41. Americas 3D Laser Profile Sensor Sales Market Share by Maximum Measuring Range (2019-2024)
- Figure 42. Americas 3D Laser Profile Sensor Sales Market Share by Application (2019-2024)
- Figure 43. United States 3D Laser Profile Sensor Revenue Growth 2019-2024 (\$ Millions)
- Figure 44. Canada 3D Laser Profile Sensor Revenue Growth 2019-2024 (\$ Millions)
- Figure 45. Mexico 3D Laser Profile Sensor Revenue Growth 2019-2024 (\$ Millions)
- Figure 46. Brazil 3D Laser Profile Sensor Revenue Growth 2019-2024 (\$ Millions)
- Figure 47. APAC 3D Laser Profile Sensor Sales Market Share by Region in 2023
- Figure 48. APAC 3D Laser Profile Sensor Revenue Market Share by Regions in 2023
- Figure 49. APAC 3D Laser Profile Sensor Sales Market Share by Maximum Measuring Range (2019-2024)
- Figure 50. APAC 3D Laser Profile Sensor Sales Market Share by Application (2019-2024)
- Figure 51. China 3D Laser Profile Sensor Revenue Growth 2019-2024 (\$ Millions)
- Figure 52. Japan 3D Laser Profile Sensor Revenue Growth 2019-2024 (\$ Millions)
- Figure 53. South Korea 3D Laser Profile Sensor Revenue Growth 2019-2024 (\$ Millions)
- Figure 54. Southeast Asia 3D Laser Profile Sensor Revenue Growth 2019-2024 (\$ Millions)
- Figure 55. India 3D Laser Profile Sensor Revenue Growth 2019-2024 (\$ Millions)
- Figure 56. Australia 3D Laser Profile Sensor Revenue Growth 2019-2024 (\$ Millions)
- Figure 57. China Taiwan 3D Laser Profile Sensor Revenue Growth 2019-2024 (\$ Millions)
- Figure 58. Europe 3D Laser Profile Sensor Sales Market Share by Country in 2023



Figure 59. Europe 3D Laser Profile Sensor Revenue Market Share by Country in 2023

Figure 60. Europe 3D Laser Profile Sensor Sales Market Share by Maximum Measuring Range (2019-2024)

Figure 61. Europe 3D Laser Profile Sensor Sales Market Share by Application (2019-2024)

Figure 62. Germany 3D Laser Profile Sensor Revenue Growth 2019-2024 (\$ Millions)

Figure 63. France 3D Laser Profile Sensor Revenue Growth 2019-2024 (\$ Millions)

Figure 64. UK 3D Laser Profile Sensor Revenue Growth 2019-2024 (\$ Millions)

Figure 65. Italy 3D Laser Profile Sensor Revenue Growth 2019-2024 (\$ Millions)

Figure 66. Russia 3D Laser Profile Sensor Revenue Growth 2019-2024 (\$ Millions)

Figure 67. Middle East & Africa 3D Laser Profile Sensor Sales Market Share by Country in 2023

Figure 68. Middle East & Africa 3D Laser Profile Sensor Revenue Market Share by Country in 2023

Figure 69. Middle East & Africa 3D Laser Profile Sensor Sales Market Share by Maximum Measuring Range (2019-2024)

Figure 70. Middle East & Africa 3D Laser Profile Sensor Sales Market Share by Application (2019-2024)

Figure 71. Egypt 3D Laser Profile Sensor Revenue Growth 2019-2024 (\$ Millions)

Figure 72. South Africa 3D Laser Profile Sensor Revenue Growth 2019-2024 (\$ Millions)

Figure 73. Israel 3D Laser Profile Sensor Revenue Growth 2019-2024 (\$ Millions)

Figure 74. Turkey 3D Laser Profile Sensor Revenue Growth 2019-2024 (\$ Millions)

Figure 75. GCC Country 3D Laser Profile Sensor Revenue Growth 2019-2024 (\$ Millions)

Figure 76. Manufacturing Cost Structure Analysis of 3D Laser Profile Sensor in 2023

Figure 77. Manufacturing Process Analysis of 3D Laser Profile Sensor

Figure 78. Industry Chain Structure of 3D Laser Profile Sensor

Figure 79. Channels of Distribution

Figure 80. Global 3D Laser Profile Sensor Sales Market Forecast by Region (2025-2030)

Figure 81. Global 3D Laser Profile Sensor Revenue Market Share Forecast by Region (2025-2030)

Figure 82. Global 3D Laser Profile Sensor Sales Market Share Forecast by Maximum Measuring Range (2025-2030)

Figure 83. Global 3D Laser Profile Sensor Revenue Market Share Forecast by Maximum Measuring Range (2025-2030)

Figure 84. Global 3D Laser Profile Sensor Sales Market Share Forecast by Application (2025-2030)



Figure 85. Global 3D Laser Profile Sensor Revenue Market Share Forecast by Application (2025-2030)



I would like to order

Product name: Global 3D Laser Profile Sensor Market Growth 2024-2030

Product link: https://marketpublishers.com/r/G8983DD2BFD2EN.html

Price: US\$ 3,660.00 (Single User License / Electronic Delivery)

If you want to order Corporate License or Hard Copy, please, contact our Customer

Service:

info@marketpublishers.com

Payment

To pay by Credit Card (Visa, MasterCard, American Express, PayPal), please, click button on product page https://marketpublishers.com/r/G8983DD2BFD2EN.html

To pay by Wire Transfer, please, fill in your contact details in the form below:

First name:	
Last name:	
Email:	
Company:	
Address:	
City:	
Zip code:	
Country:	
Tel:	
Fax:	
Your message:	
	**All fields are required
	Custumer signature

Please, note that by ordering from marketpublishers.com you are agreeing to our Terms & Conditions at https://marketpublishers.com/docs/terms.html

To place an order via fax simply print this form, fill in the information below and fax the completed form to +44 20 7900 3970