

Global 3D Laser Engraving Machine Market Growth 2024-2030

https://marketpublishers.com/r/G0ABEE3D6412EN.html

Date: June 2024

Pages: 115

Price: US\$ 3,660.00 (Single User License)

ID: G0ABEE3D6412EN

Abstracts

The report requires updating with new data and is sent in 48 hours after order is placed.

According to our LPI (LP Information) latest study, the global 3D Laser Engraving Machine market size was valued at US\$ million in 2023. With growing demand in downstream market, the 3D Laser Engraving Machine is forecast to a readjusted size of US\$ million by 2030 with a CAGR of % during review period.

The research report highlights the growth potential of the global 3D Laser Engraving Machine market. 3D Laser Engraving Machine are expected to show stable growth in the future market. However, product differentiation, reducing costs, and supply chain optimization remain crucial for the widespread adoption of 3D Laser Engraving Machine. Market players need to invest in research and development, forge strategic partnerships, and align their offerings with evolving consumer preferences to capitalize on the immense opportunities presented by the 3D Laser Engraving Machine market.

Laser engraving is the practice of using lasers to engrave an object.

Key Features:

The report on 3D Laser Engraving Machine market reflects various aspects and provide valuable insights into the industry.

Market Size and Growth: The research report provide an overview of the current size and growth of the 3D Laser Engraving Machine market. It may include historical data, market segmentation by Type (e.g., Fiber Laser, UV Laser), and regional breakdowns.



Market Drivers and Challenges: The report can identify and analyse the factors driving the growth of the 3D Laser Engraving Machine market, such as government regulations, environmental concerns, technological advancements, and changing consumer preferences. It can also highlight the challenges faced by the industry, including infrastructure limitations, range anxiety, and high upfront costs.

Competitive Landscape: The research report provides analysis of the competitive landscape within the 3D Laser Engraving Machine market. It includes profiles of key players, their market share, strategies, and product offerings. The report can also highlight emerging players and their potential impact on the market.

Technological Developments: The research report can delve into the latest technological developments in the 3D Laser Engraving Machine industry. This include advancements in 3D Laser Engraving Machine technology, 3D Laser Engraving Machine new entrants, 3D Laser Engraving Machine new investment, and other innovations that are shaping the future of 3D Laser Engraving Machine.

Downstream Procumbent Preference: The report can shed light on customer procumbent behaviour and adoption trends in the 3D Laser Engraving Machine market. It includes factors influencing customer 'purchasing decisions, preferences for 3D Laser Engraving Machine product.

Government Policies and Incentives: The research report analyse the impact of government policies and incentives on the 3D Laser Engraving Machine market. This may include an assessment of regulatory frameworks, subsidies, tax incentives, and other measures aimed at promoting 3D Laser Engraving Machine market. The report also evaluates the effectiveness of these policies in driving market growth.

Environmental Impact and Sustainability: The research report assess the environmental impact and sustainability aspects of the 3D Laser Engraving Machine market.

Market Forecasts and Future Outlook: Based on the analysis conducted, the research report provide market forecasts and outlook for the 3D Laser Engraving Machine industry. This includes projections of market size, growth rates, regional trends, and predictions on technological advancements and policy developments.

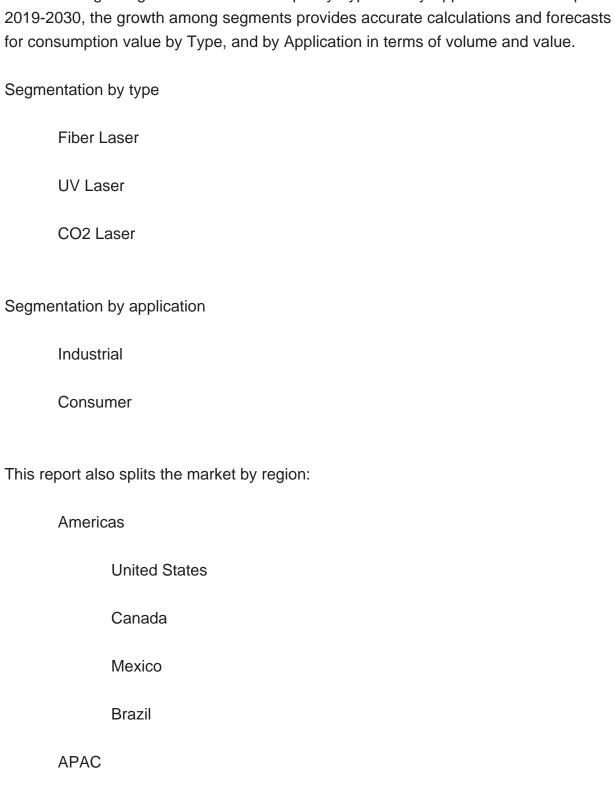
Recommendations and Opportunities: The report conclude with recommendations for industry stakeholders, policymakers, and investors. It highlights potential opportunities for market players to capitalize on emerging trends, overcome challenges, and



contribute to the growth and development of the 3D Laser Engraving Machine market.

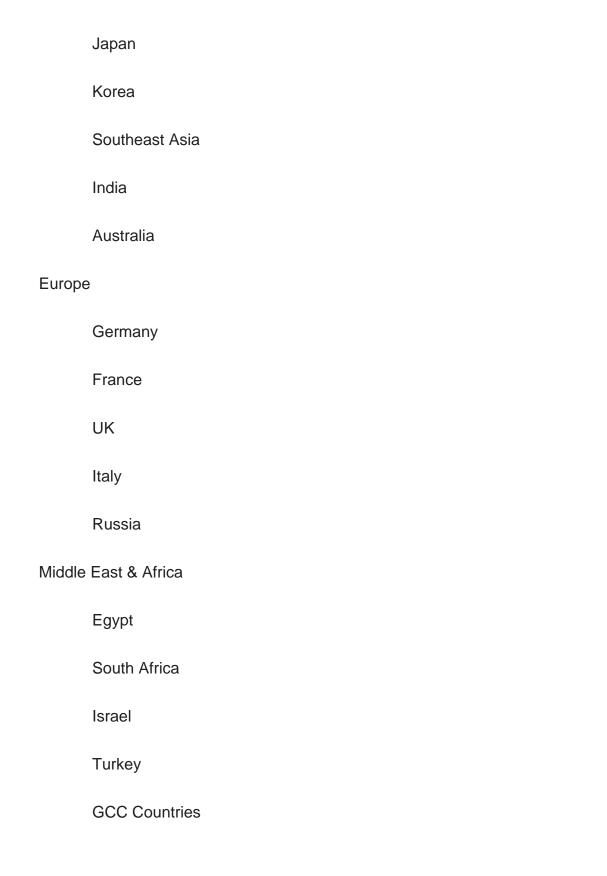
Market Segmentation:

3D Laser Engraving Machine market is split by Type and by Application. For the period



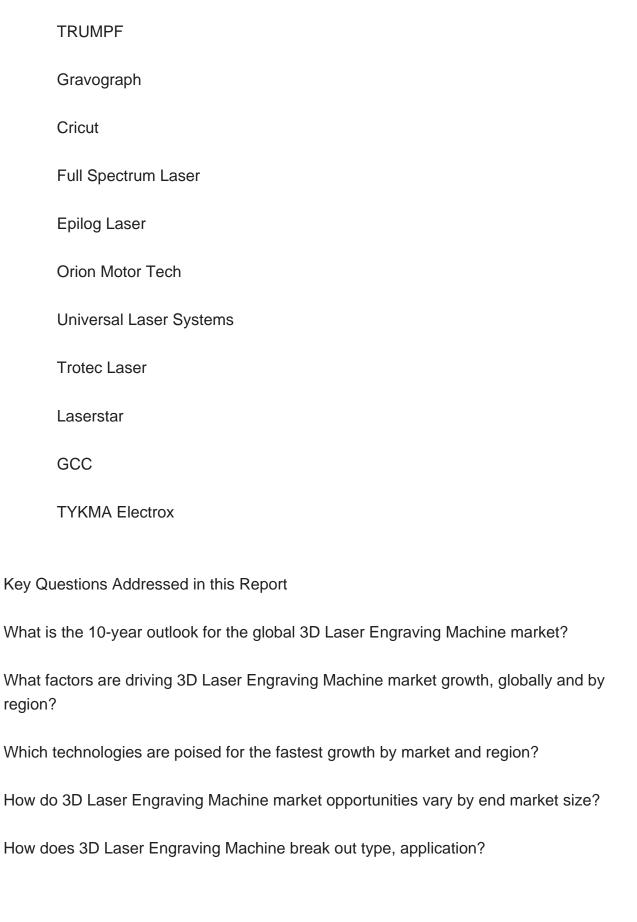
China





The below companies that are profiled have been selected based on inputs gathered from primary experts and analyzing the company's coverage, product portfolio, its market penetration.







Contents

1 SCOPE OF THE REPORT

- 1.1 Market Introduction
- 1.2 Years Considered
- 1.3 Research Objectives
- 1.4 Market Research Methodology
- 1.5 Research Process and Data Source
- 1.6 Economic Indicators
- 1.7 Currency Considered
- 1.8 Market Estimation Caveats

2 EXECUTIVE SUMMARY

- 2.1 World Market Overview
- 2.1.1 Global 3D Laser Engraving Machine Annual Sales 2019-2030
- 2.1.2 World Current & Future Analysis for 3D Laser Engraving Machine by Geographic Region, 2019, 2023 & 2030
- 2.1.3 World Current & Future Analysis for 3D Laser Engraving Machine by Country/Region, 2019, 2023 & 2030
- 2.2 3D Laser Engraving Machine Segment by Type
 - 2.2.1 Fiber Laser
 - 2.2.2 UV Laser
 - 2.2.3 CO2 Laser
- 2.3 3D Laser Engraving Machine Sales by Type
 - 2.3.1 Global 3D Laser Engraving Machine Sales Market Share by Type (2019-2024)
- 2.3.2 Global 3D Laser Engraving Machine Revenue and Market Share by Type (2019-2024)
 - 2.3.3 Global 3D Laser Engraving Machine Sale Price by Type (2019-2024)
- 2.4 3D Laser Engraving Machine Segment by Application
 - 2.4.1 Industrial
 - 2.4.2 Consumer
- 2.5 3D Laser Engraving Machine Sales by Application
- 2.5.1 Global 3D Laser Engraving Machine Sale Market Share by Application (2019-2024)
- 2.5.2 Global 3D Laser Engraving Machine Revenue and Market Share by Application (2019-2024)
- 2.5.3 Global 3D Laser Engraving Machine Sale Price by Application (2019-2024)



3 GLOBAL 3D LASER ENGRAVING MACHINE BY COMPANY

- 3.1 Global 3D Laser Engraving Machine Breakdown Data by Company
 - 3.1.1 Global 3D Laser Engraving Machine Annual Sales by Company (2019-2024)
- 3.1.2 Global 3D Laser Engraving Machine Sales Market Share by Company (2019-2024)
- 3.2 Global 3D Laser Engraving Machine Annual Revenue by Company (2019-2024)
 - 3.2.1 Global 3D Laser Engraving Machine Revenue by Company (2019-2024)
- 3.2.2 Global 3D Laser Engraving Machine Revenue Market Share by Company (2019-2024)
- 3.3 Global 3D Laser Engraving Machine Sale Price by Company
- 3.4 Key Manufacturers 3D Laser Engraving Machine Producing Area Distribution, Sales Area, Product Type
- 3.4.1 Key Manufacturers 3D Laser Engraving Machine Product Location Distribution
- 3.4.2 Players 3D Laser Engraving Machine Products Offered
- 3.5 Market Concentration Rate Analysis
 - 3.5.1 Competition Landscape Analysis
 - 3.5.2 Concentration Ratio (CR3, CR5 and CR10) & (2019-2024)
- 3.6 New Products and Potential Entrants
- 3.7 Mergers & Acquisitions, Expansion

4 WORLD HISTORIC REVIEW FOR 3D LASER ENGRAVING MACHINE BY GEOGRAPHIC REGION

- 4.1 World Historic 3D Laser Engraving Machine Market Size by Geographic Region (2019-2024)
- 4.1.1 Global 3D Laser Engraving Machine Annual Sales by Geographic Region (2019-2024)
- 4.1.2 Global 3D Laser Engraving Machine Annual Revenue by Geographic Region (2019-2024)
- 4.2 World Historic 3D Laser Engraving Machine Market Size by Country/Region (2019-2024)
- 4.2.1 Global 3D Laser Engraving Machine Annual Sales by Country/Region (2019-2024)
- 4.2.2 Global 3D Laser Engraving Machine Annual Revenue by Country/Region (2019-2024)
- 4.3 Americas 3D Laser Engraving Machine Sales Growth
- 4.4 APAC 3D Laser Engraving Machine Sales Growth



- 4.5 Europe 3D Laser Engraving Machine Sales Growth
- 4.6 Middle East & Africa 3D Laser Engraving Machine Sales Growth

5 AMERICAS

- 5.1 Americas 3D Laser Engraving Machine Sales by Country
 - 5.1.1 Americas 3D Laser Engraving Machine Sales by Country (2019-2024)
- 5.1.2 Americas 3D Laser Engraving Machine Revenue by Country (2019-2024)
- 5.2 Americas 3D Laser Engraving Machine Sales by Type
- 5.3 Americas 3D Laser Engraving Machine Sales by Application
- 5.4 United States
- 5.5 Canada
- 5.6 Mexico
- 5.7 Brazil

6 APAC

- 6.1 APAC 3D Laser Engraving Machine Sales by Region
 - 6.1.1 APAC 3D Laser Engraving Machine Sales by Region (2019-2024)
 - 6.1.2 APAC 3D Laser Engraving Machine Revenue by Region (2019-2024)
- 6.2 APAC 3D Laser Engraving Machine Sales by Type
- 6.3 APAC 3D Laser Engraving Machine Sales by Application
- 6.4 China
- 6.5 Japan
- 6.6 South Korea
- 6.7 Southeast Asia
- 6.8 India
- 6.9 Australia
- 6.10 China Taiwan

7 EUROPE

- 7.1 Europe 3D Laser Engraving Machine by Country
- 7.1.1 Europe 3D Laser Engraving Machine Sales by Country (2019-2024)
- 7.1.2 Europe 3D Laser Engraving Machine Revenue by Country (2019-2024)
- 7.2 Europe 3D Laser Engraving Machine Sales by Type
- 7.3 Europe 3D Laser Engraving Machine Sales by Application
- 7.4 Germany
- 7.5 France



- 7.6 UK
- 7.7 Italy
- 7.8 Russia

8 MIDDLE EAST & AFRICA

- 8.1 Middle East & Africa 3D Laser Engraving Machine by Country
 - 8.1.1 Middle East & Africa 3D Laser Engraving Machine Sales by Country (2019-2024)
- 8.1.2 Middle East & Africa 3D Laser Engraving Machine Revenue by Country (2019-2024)
- 8.2 Middle East & Africa 3D Laser Engraving Machine Sales by Type
- 8.3 Middle East & Africa 3D Laser Engraving Machine Sales by Application
- 8.4 Egypt
- 8.5 South Africa
- 8.6 Israel
- 8.7 Turkey
- 8.8 GCC Countries

9 MARKET DRIVERS, CHALLENGES AND TRENDS

- 9.1 Market Drivers & Growth Opportunities
- 9.2 Market Challenges & Risks
- 9.3 Industry Trends

10 MANUFACTURING COST STRUCTURE ANALYSIS

- 10.1 Raw Material and Suppliers
- 10.2 Manufacturing Cost Structure Analysis of 3D Laser Engraving Machine
- 10.3 Manufacturing Process Analysis of 3D Laser Engraving Machine
- 10.4 Industry Chain Structure of 3D Laser Engraving Machine

11 MARKETING, DISTRIBUTORS AND CUSTOMER

- 11.1 Sales Channel
 - 11.1.1 Direct Channels
 - 11.1.2 Indirect Channels
- 11.2 3D Laser Engraving Machine Distributors
- 11.3 3D Laser Engraving Machine Customer



12 WORLD FORECAST REVIEW FOR 3D LASER ENGRAVING MACHINE BY GEOGRAPHIC REGION

- 12.1 Global 3D Laser Engraving Machine Market Size Forecast by Region
 - 12.1.1 Global 3D Laser Engraving Machine Forecast by Region (2025-2030)
- 12.1.2 Global 3D Laser Engraving Machine Annual Revenue Forecast by Region (2025-2030)
- 12.2 Americas Forecast by Country
- 12.3 APAC Forecast by Region
- 12.4 Europe Forecast by Country
- 12.5 Middle East & Africa Forecast by Country
- 12.6 Global 3D Laser Engraving Machine Forecast by Type
- 12.7 Global 3D Laser Engraving Machine Forecast by Application

13 KEY PLAYERS ANALYSIS

- **13.1 TRUMPF**
 - 13.1.1 TRUMPF Company Information
- 13.1.2 TRUMPF 3D Laser Engraving Machine Product Portfolios and Specifications
- 13.1.3 TRUMPF 3D Laser Engraving Machine Sales, Revenue, Price and Gross Margin (2019-2024)
 - 13.1.4 TRUMPF Main Business Overview
 - 13.1.5 TRUMPF Latest Developments
- 13.2 Gravograph
 - 13.2.1 Gravograph Company Information
 - 13.2.2 Gravograph 3D Laser Engraving Machine Product Portfolios and Specifications
- 13.2.3 Gravograph 3D Laser Engraving Machine Sales, Revenue, Price and Gross Margin (2019-2024)
 - 13.2.4 Gravograph Main Business Overview
 - 13.2.5 Gravograph Latest Developments
- 13.3 Cricut
- 13.3.1 Cricut Company Information
- 13.3.2 Cricut 3D Laser Engraving Machine Product Portfolios and Specifications
- 13.3.3 Cricut 3D Laser Engraving Machine Sales, Revenue, Price and Gross Margin (2019-2024)
 - 13.3.4 Cricut Main Business Overview
 - 13.3.5 Cricut Latest Developments
- 13.4 Full Spectrum Laser
- 13.4.1 Full Spectrum Laser Company Information



- 13.4.2 Full Spectrum Laser 3D Laser Engraving Machine Product Portfolios and Specifications
- 13.4.3 Full Spectrum Laser 3D Laser Engraving Machine Sales, Revenue, Price and Gross Margin (2019-2024)
 - 13.4.4 Full Spectrum Laser Main Business Overview
 - 13.4.5 Full Spectrum Laser Latest Developments
- 13.5 Epilog Laser
 - 13.5.1 Epilog Laser Company Information
 - 13.5.2 Epilog Laser 3D Laser Engraving Machine Product Portfolios and Specifications
- 13.5.3 Epilog Laser 3D Laser Engraving Machine Sales, Revenue, Price and Gross Margin (2019-2024)
 - 13.5.4 Epilog Laser Main Business Overview
 - 13.5.5 Epilog Laser Latest Developments
- 13.6 Orion Motor Tech
 - 13.6.1 Orion Motor Tech Company Information
- 13.6.2 Orion Motor Tech 3D Laser Engraving Machine Product Portfolios and Specifications
- 13.6.3 Orion Motor Tech 3D Laser Engraving Machine Sales, Revenue, Price and Gross Margin (2019-2024)
 - 13.6.4 Orion Motor Tech Main Business Overview
 - 13.6.5 Orion Motor Tech Latest Developments
- 13.7 Universal Laser Systems
 - 13.7.1 Universal Laser Systems Company Information
- 13.7.2 Universal Laser Systems 3D Laser Engraving Machine Product Portfolios and Specifications
- 13.7.3 Universal Laser Systems 3D Laser Engraving Machine Sales, Revenue, Price and Gross Margin (2019-2024)
 - 13.7.4 Universal Laser Systems Main Business Overview
 - 13.7.5 Universal Laser Systems Latest Developments
- 13.8 Trotec Laser
 - 13.8.1 Trotec Laser Company Information
 - 13.8.2 Trotec Laser 3D Laser Engraving Machine Product Portfolios and Specifications
- 13.8.3 Trotec Laser 3D Laser Engraving Machine Sales, Revenue, Price and Gross Margin (2019-2024)
 - 13.8.4 Trotec Laser Main Business Overview
 - 13.8.5 Trotec Laser Latest Developments
- 13.9 Laserstar
 - 13.9.1 Laserstar Company Information
- 13.9.2 Laserstar 3D Laser Engraving Machine Product Portfolios and Specifications



- 13.9.3 Laserstar 3D Laser Engraving Machine Sales, Revenue, Price and Gross Margin (2019-2024)
 - 13.9.4 Laserstar Main Business Overview
 - 13.9.5 Laserstar Latest Developments
- 13.10 GCC
- 13.10.1 GCC Company Information
- 13.10.2 GCC 3D Laser Engraving Machine Product Portfolios and Specifications
- 13.10.3 GCC 3D Laser Engraving Machine Sales, Revenue, Price and Gross Margin (2019-2024)
 - 13.10.4 GCC Main Business Overview
 - 13.10.5 GCC Latest Developments
- 13.11 TYKMA Electrox
 - 13.11.1 TYKMA Electrox Company Information
- 13.11.2 TYKMA Electrox 3D Laser Engraving Machine Product Portfolios and Specifications
- 13.11.3 TYKMA Electrox 3D Laser Engraving Machine Sales, Revenue, Price and Gross Margin (2019-2024)
 - 13.11.4 TYKMA Electrox Main Business Overview
 - 13.11.5 TYKMA Electrox Latest Developments

14 RESEARCH FINDINGS AND CONCLUSION



List Of Tables

LIST OF TABLES

Table 1. 3D Laser Engraving Machine Annual Sales CAGR by Geographic Region (2019, 2023 & 2030) & (\$ millions)

Table 2. 3D Laser Engraving Machine Annual Sales CAGR by Country/Region (2019, 2023 & 2030) & (\$ millions)

Table 3. Major Players of Fiber Laser

Table 4. Major Players of UV Laser

Table 5. Major Players of CO2 Laser

Table 6. Global 3D Laser Engraving Machine Sales by Type (2019-2024) & (K Units)

Table 7. Global 3D Laser Engraving Machine Sales Market Share by Type (2019-2024)

Table 8. Global 3D Laser Engraving Machine Revenue by Type (2019-2024) & (\$million)

Table 9. Global 3D Laser Engraving Machine Revenue Market Share by Type (2019-2024)

Table 10. Global 3D Laser Engraving Machine Sale Price by Type (2019-2024) & (US\$/Unit)

Table 11. Global 3D Laser Engraving Machine Sales by Application (2019-2024) & (K Units)

Table 12. Global 3D Laser Engraving Machine Sales Market Share by Application (2019-2024)

Table 13. Global 3D Laser Engraving Machine Revenue by Application (2019-2024)

Table 14. Global 3D Laser Engraving Machine Revenue Market Share by Application (2019-2024)

Table 15. Global 3D Laser Engraving Machine Sale Price by Application (2019-2024) & (US\$/Unit)

Table 16. Global 3D Laser Engraving Machine Sales by Company (2019-2024) & (K Units)

Table 17. Global 3D Laser Engraving Machine Sales Market Share by Company (2019-2024)

Table 18. Global 3D Laser Engraving Machine Revenue by Company (2019-2024) (\$ Millions)

Table 19. Global 3D Laser Engraving Machine Revenue Market Share by Company (2019-2024)

Table 20. Global 3D Laser Engraving Machine Sale Price by Company (2019-2024) & (US\$/Unit)

Table 21. Key Manufacturers 3D Laser Engraving Machine Producing Area Distribution



and Sales Area

Table 22. Players 3D Laser Engraving Machine Products Offered

Table 23. 3D Laser Engraving Machine Concentration Ratio (CR3, CR5 and CR10) & (2019-2024)

Table 24. New Products and Potential Entrants

Table 25. Mergers & Acquisitions, Expansion

Table 26. Global 3D Laser Engraving Machine Sales by Geographic Region (2019-2024) & (K Units)

Table 27. Global 3D Laser Engraving Machine Sales Market Share Geographic Region (2019-2024)

Table 28. Global 3D Laser Engraving Machine Revenue by Geographic Region (2019-2024) & (\$ millions)

Table 29. Global 3D Laser Engraving Machine Revenue Market Share by Geographic Region (2019-2024)

Table 30. Global 3D Laser Engraving Machine Sales by Country/Region (2019-2024) & (K Units)

Table 31. Global 3D Laser Engraving Machine Sales Market Share by Country/Region (2019-2024)

Table 32. Global 3D Laser Engraving Machine Revenue by Country/Region (2019-2024) & (\$ millions)

Table 33. Global 3D Laser Engraving Machine Revenue Market Share by Country/Region (2019-2024)

Table 34. Americas 3D Laser Engraving Machine Sales by Country (2019-2024) & (K Units)

Table 35. Americas 3D Laser Engraving Machine Sales Market Share by Country (2019-2024)

Table 36. Americas 3D Laser Engraving Machine Revenue by Country (2019-2024) & (\$ Millions)

Table 37. Americas 3D Laser Engraving Machine Revenue Market Share by Country (2019-2024)

Table 38. Americas 3D Laser Engraving Machine Sales by Type (2019-2024) & (K Units)

Table 39. Americas 3D Laser Engraving Machine Sales by Application (2019-2024) & (K Units)

Table 40. APAC 3D Laser Engraving Machine Sales by Region (2019-2024) & (K Units)

Table 41. APAC 3D Laser Engraving Machine Sales Market Share by Region (2019-2024)

Table 42. APAC 3D Laser Engraving Machine Revenue by Region (2019-2024) & (\$ Millions)



- Table 43. APAC 3D Laser Engraving Machine Revenue Market Share by Region (2019-2024)
- Table 44. APAC 3D Laser Engraving Machine Sales by Type (2019-2024) & (K Units)
- Table 45. APAC 3D Laser Engraving Machine Sales by Application (2019-2024) & (K Units)
- Table 46. Europe 3D Laser Engraving Machine Sales by Country (2019-2024) & (K Units)
- Table 47. Europe 3D Laser Engraving Machine Sales Market Share by Country (2019-2024)
- Table 48. Europe 3D Laser Engraving Machine Revenue by Country (2019-2024) & (\$ Millions)
- Table 49. Europe 3D Laser Engraving Machine Revenue Market Share by Country (2019-2024)
- Table 50. Europe 3D Laser Engraving Machine Sales by Type (2019-2024) & (K Units)
- Table 51. Europe 3D Laser Engraving Machine Sales by Application (2019-2024) & (K Units)
- Table 52. Middle East & Africa 3D Laser Engraving Machine Sales by Country (2019-2024) & (K Units)
- Table 53. Middle East & Africa 3D Laser Engraving Machine Sales Market Share by Country (2019-2024)
- Table 54. Middle East & Africa 3D Laser Engraving Machine Revenue by Country (2019-2024) & (\$ Millions)
- Table 55. Middle East & Africa 3D Laser Engraving Machine Revenue Market Share by Country (2019-2024)
- Table 56. Middle East & Africa 3D Laser Engraving Machine Sales by Type (2019-2024) & (K Units)
- Table 57. Middle East & Africa 3D Laser Engraving Machine Sales by Application (2019-2024) & (K Units)
- Table 58. Key Market Drivers & Growth Opportunities of 3D Laser Engraving Machine
- Table 59. Key Market Challenges & Risks of 3D Laser Engraving Machine
- Table 60. Key Industry Trends of 3D Laser Engraving Machine
- Table 61. 3D Laser Engraving Machine Raw Material
- Table 62. Key Suppliers of Raw Materials
- Table 63. 3D Laser Engraving Machine Distributors List
- Table 64. 3D Laser Engraving Machine Customer List
- Table 65. Global 3D Laser Engraving Machine Sales Forecast by Region (2025-2030) & (K Units)
- Table 66. Global 3D Laser Engraving Machine Revenue Forecast by Region (2025-2030) & (\$ millions)



Table 67. Americas 3D Laser Engraving Machine Sales Forecast by Country (2025-2030) & (K Units)

Table 68. Americas 3D Laser Engraving Machine Revenue Forecast by Country (2025-2030) & (\$ millions)

Table 69. APAC 3D Laser Engraving Machine Sales Forecast by Region (2025-2030) & (K Units)

Table 70. APAC 3D Laser Engraving Machine Revenue Forecast by Region (2025-2030) & (\$ millions)

Table 71. Europe 3D Laser Engraving Machine Sales Forecast by Country (2025-2030) & (K Units)

Table 72. Europe 3D Laser Engraving Machine Revenue Forecast by Country (2025-2030) & (\$ millions)

Table 73. Middle East & Africa 3D Laser Engraving Machine Sales Forecast by Country (2025-2030) & (K Units)

Table 74. Middle East & Africa 3D Laser Engraving Machine Revenue Forecast by Country (2025-2030) & (\$ millions)

Table 75. Global 3D Laser Engraving Machine Sales Forecast by Type (2025-2030) & (K Units)

Table 76. Global 3D Laser Engraving Machine Revenue Forecast by Type (2025-2030) & (\$ Millions)

Table 77. Global 3D Laser Engraving Machine Sales Forecast by Application (2025-2030) & (K Units)

Table 78. Global 3D Laser Engraving Machine Revenue Forecast by Application (2025-2030) & (\$ Millions)

Table 79. TRUMPF Basic Information, 3D Laser Engraving Machine Manufacturing Base, Sales Area and Its Competitors

Table 80. TRUMPF 3D Laser Engraving Machine Product Portfolios and Specifications

Table 81. TRUMPF 3D Laser Engraving Machine Sales (K Units), Revenue (\$ Million),

Price (US\$/Unit) and Gross Margin (2019-2024)

Table 82. TRUMPF Main Business

Table 83. TRUMPF Latest Developments

Table 84. Gravograph Basic Information, 3D Laser Engraving Machine Manufacturing Base, Sales Area and Its Competitors

Table 85. Gravograph 3D Laser Engraving Machine Product Portfolios and Specifications

Table 86. Gravograph 3D Laser Engraving Machine Sales (K Units), Revenue (\$ Million), Price (US\$/Unit) and Gross Margin (2019-2024)

Table 87. Gravograph Main Business

Table 88. Gravograph Latest Developments



Table 89. Cricut Basic Information, 3D Laser Engraving Machine Manufacturing Base, Sales Area and Its Competitors

Table 90. Cricut 3D Laser Engraving Machine Product Portfolios and Specifications

Table 91. Cricut 3D Laser Engraving Machine Sales (K Units), Revenue (\$ Million),

Price (US\$/Unit) and Gross Margin (2019-2024)

Table 92. Cricut Main Business

Table 93. Cricut Latest Developments

Table 94. Full Spectrum Laser Basic Information, 3D Laser Engraving Machine Manufacturing Base, Sales Area and Its Competitors

Table 95. Full Spectrum Laser 3D Laser Engraving Machine Product Portfolios and Specifications

Table 96. Full Spectrum Laser 3D Laser Engraving Machine Sales (K Units), Revenue (\$ Million), Price (US\$/Unit) and Gross Margin (2019-2024)

Table 97. Full Spectrum Laser Main Business

Table 98. Full Spectrum Laser Latest Developments

Table 99. Epilog Laser Basic Information, 3D Laser Engraving Machine Manufacturing Base, Sales Area and Its Competitors

Table 100. Epilog Laser 3D Laser Engraving Machine Product Portfolios and Specifications

Table 101. Epilog Laser 3D Laser Engraving Machine Sales (K Units), Revenue (\$ Million), Price (US\$/Unit) and Gross Margin (2019-2024)

Table 102. Epilog Laser Main Business

Table 103. Epilog Laser Latest Developments

Table 104. Orion Motor Tech Basic Information, 3D Laser Engraving Machine Manufacturing Base, Sales Area and Its Competitors

Table 105. Orion Motor Tech 3D Laser Engraving Machine Product Portfolios and Specifications

Table 106. Orion Motor Tech 3D Laser Engraving Machine Sales (K Units), Revenue (\$ Million), Price (US\$/Unit) and Gross Margin (2019-2024)

Table 107. Orion Motor Tech Main Business

Table 108. Orion Motor Tech Latest Developments

Table 109. Universal Laser Systems Basic Information, 3D Laser Engraving Machine Manufacturing Base, Sales Area and Its Competitors

Table 110. Universal Laser Systems 3D Laser Engraving Machine Product Portfolios and Specifications

Table 111. Universal Laser Systems 3D Laser Engraving Machine Sales (K Units),

Revenue (\$ Million), Price (US\$/Unit) and Gross Margin (2019-2024)

Table 112. Universal Laser Systems Main Business

Table 113. Universal Laser Systems Latest Developments



Table 114. Trotec Laser Basic Information, 3D Laser Engraving Machine Manufacturing Base, Sales Area and Its Competitors

Table 115. Trotec Laser 3D Laser Engraving Machine Product Portfolios and Specifications

Table 116. Trotec Laser 3D Laser Engraving Machine Sales (K Units), Revenue (\$ Million), Price (US\$/Unit) and Gross Margin (2019-2024)

Table 117. Trotec Laser Main Business

Table 118. Trotec Laser Latest Developments

Table 119. Laserstar Basic Information, 3D Laser Engraving Machine Manufacturing

Base, Sales Area and Its Competitors

Table 120. Laserstar 3D Laser Engraving Machine Product Portfolios and Specifications

Table 121. Laserstar 3D Laser Engraving Machine Sales (K Units), Revenue (\$ Million),

Price (US\$/Unit) and Gross Margin (2019-2024)

Table 122. Laserstar Main Business

Table 123. Laserstar Latest Developments

Table 124. GCC Basic Information, 3D Laser Engraving Machine Manufacturing Base,

Sales Area and Its Competitors

Table 125. GCC 3D Laser Engraving Machine Product Portfolios and Specifications

Table 126. GCC 3D Laser Engraving Machine Sales (K Units), Revenue (\$ Million),

Price (US\$/Unit) and Gross Margin (2019-2024)

Table 127. GCC Main Business

Table 128. GCC Latest Developments

Table 129. TYKMA Electrox Basic Information, 3D Laser Engraving Machine

Manufacturing Base, Sales Area and Its Competitors

Table 130. TYKMA Electrox 3D Laser Engraving Machine Product Portfolios and Specifications

Table 131. TYKMA Electrox 3D Laser Engraving Machine Sales (K Units), Revenue (\$ Million), Price (US\$/Unit) and Gross Margin (2019-2024)

Table 132. TYKMA Electrox Main Business

Table 133. TYKMA Electrox Latest Developments



List Of Figures

LIST OF FIGURES

- Figure 1. Picture of 3D Laser Engraving Machine
- Figure 2. 3D Laser Engraving Machine Report Years Considered
- Figure 3. Research Objectives
- Figure 4. Research Methodology
- Figure 5. Research Process and Data Source
- Figure 6. Global 3D Laser Engraving Machine Sales Growth Rate 2019-2030 (K Units)
- Figure 7. Global 3D Laser Engraving Machine Revenue Growth Rate 2019-2030 (\$ Millions)
- Figure 8. 3D Laser Engraving Machine Sales by Region (2019, 2023 & 2030) & (\$ Millions)
- Figure 9. Product Picture of Fiber Laser
- Figure 10. Product Picture of UV Laser
- Figure 11. Product Picture of CO2 Laser
- Figure 12. Global 3D Laser Engraving Machine Sales Market Share by Type in 2023
- Figure 13. Global 3D Laser Engraving Machine Revenue Market Share by Type (2019-2024)
- Figure 14. 3D Laser Engraving Machine Consumed in Industrial
- Figure 15. Global 3D Laser Engraving Machine Market: Industrial (2019-2024) & (K Units)
- Figure 16. 3D Laser Engraving Machine Consumed in Consumer
- Figure 17. Global 3D Laser Engraving Machine Market: Consumer (2019-2024) & (K Units)
- Figure 18. Global 3D Laser Engraving Machine Sales Market Share by Application (2023)
- Figure 19. Global 3D Laser Engraving Machine Revenue Market Share by Application in 2023
- Figure 20. 3D Laser Engraving Machine Sales Market by Company in 2023 (K Units)
- Figure 21. Global 3D Laser Engraving Machine Sales Market Share by Company in 2023
- Figure 22. 3D Laser Engraving Machine Revenue Market by Company in 2023 (\$ Million)
- Figure 23. Global 3D Laser Engraving Machine Revenue Market Share by Company in 2023
- Figure 24. Global 3D Laser Engraving Machine Sales Market Share by Geographic Region (2019-2024)



- Figure 25. Global 3D Laser Engraving Machine Revenue Market Share by Geographic Region in 2023
- Figure 26. Americas 3D Laser Engraving Machine Sales 2019-2024 (K Units)
- Figure 27. Americas 3D Laser Engraving Machine Revenue 2019-2024 (\$ Millions)
- Figure 28. APAC 3D Laser Engraving Machine Sales 2019-2024 (K Units)
- Figure 29. APAC 3D Laser Engraving Machine Revenue 2019-2024 (\$ Millions)
- Figure 30. Europe 3D Laser Engraving Machine Sales 2019-2024 (K Units)
- Figure 31. Europe 3D Laser Engraving Machine Revenue 2019-2024 (\$ Millions)
- Figure 32. Middle East & Africa 3D Laser Engraving Machine Sales 2019-2024 (K Units)
- Figure 33. Middle East & Africa 3D Laser Engraving Machine Revenue 2019-2024 (\$ Millions)
- Figure 34. Americas 3D Laser Engraving Machine Sales Market Share by Country in 2023
- Figure 35. Americas 3D Laser Engraving Machine Revenue Market Share by Country in 2023
- Figure 36. Americas 3D Laser Engraving Machine Sales Market Share by Type (2019-2024)
- Figure 37. Americas 3D Laser Engraving Machine Sales Market Share by Application (2019-2024)
- Figure 38. United States 3D Laser Engraving Machine Revenue Growth 2019-2024 (\$ Millions)
- Figure 39. Canada 3D Laser Engraving Machine Revenue Growth 2019-2024 (\$ Millions)
- Figure 40. Mexico 3D Laser Engraving Machine Revenue Growth 2019-2024 (\$ Millions)
- Figure 41. Brazil 3D Laser Engraving Machine Revenue Growth 2019-2024 (\$ Millions)
- Figure 42. APAC 3D Laser Engraving Machine Sales Market Share by Region in 2023
- Figure 43. APAC 3D Laser Engraving Machine Revenue Market Share by Regions in 2023
- Figure 44. APAC 3D Laser Engraving Machine Sales Market Share by Type (2019-2024)
- Figure 45. APAC 3D Laser Engraving Machine Sales Market Share by Application (2019-2024)
- Figure 46. China 3D Laser Engraving Machine Revenue Growth 2019-2024 (\$ Millions)
- Figure 47. Japan 3D Laser Engraving Machine Revenue Growth 2019-2024 (\$ Millions)
- Figure 48. South Korea 3D Laser Engraving Machine Revenue Growth 2019-2024 (\$ Millions)
- Figure 49. Southeast Asia 3D Laser Engraving Machine Revenue Growth 2019-2024 (\$ Millions)



- Figure 50. India 3D Laser Engraving Machine Revenue Growth 2019-2024 (\$ Millions)
- Figure 51. Australia 3D Laser Engraving Machine Revenue Growth 2019-2024 (\$ Millions)
- Figure 52. China Taiwan 3D Laser Engraving Machine Revenue Growth 2019-2024 (\$ Millions)
- Figure 53. Europe 3D Laser Engraving Machine Sales Market Share by Country in 2023
- Figure 54. Europe 3D Laser Engraving Machine Revenue Market Share by Country in 2023
- Figure 55. Europe 3D Laser Engraving Machine Sales Market Share by Type (2019-2024)
- Figure 56. Europe 3D Laser Engraving Machine Sales Market Share by Application (2019-2024)
- Figure 57. Germany 3D Laser Engraving Machine Revenue Growth 2019-2024 (\$ Millions)
- Figure 58. France 3D Laser Engraving Machine Revenue Growth 2019-2024 (\$ Millions)
- Figure 59. UK 3D Laser Engraving Machine Revenue Growth 2019-2024 (\$ Millions)
- Figure 60. Italy 3D Laser Engraving Machine Revenue Growth 2019-2024 (\$ Millions)
- Figure 61. Russia 3D Laser Engraving Machine Revenue Growth 2019-2024 (\$ Millions)
- Figure 62. Middle East & Africa 3D Laser Engraving Machine Sales Market Share by Country in 2023
- Figure 63. Middle East & Africa 3D Laser Engraving Machine Revenue Market Share by Country in 2023
- Figure 64. Middle East & Africa 3D Laser Engraving Machine Sales Market Share by Type (2019-2024)
- Figure 65. Middle East & Africa 3D Laser Engraving Machine Sales Market Share by Application (2019-2024)
- Figure 66. Egypt 3D Laser Engraving Machine Revenue Growth 2019-2024 (\$ Millions)
- Figure 67. South Africa 3D Laser Engraving Machine Revenue Growth 2019-2024 (\$ Millions)
- Figure 68. Israel 3D Laser Engraving Machine Revenue Growth 2019-2024 (\$ Millions)
- Figure 69. Turkey 3D Laser Engraving Machine Revenue Growth 2019-2024 (\$ Millions)
- Figure 70. GCC Country 3D Laser Engraving Machine Revenue Growth 2019-2024 (\$ Millions)
- Figure 71. Manufacturing Cost Structure Analysis of 3D Laser Engraving Machine in 2023
- Figure 72. Manufacturing Process Analysis of 3D Laser Engraving Machine
- Figure 73. Industry Chain Structure of 3D Laser Engraving Machine
- Figure 74. Channels of Distribution



Figure 75. Global 3D Laser Engraving Machine Sales Market Forecast by Region (2025-2030)

Figure 76. Global 3D Laser Engraving Machine Revenue Market Share Forecast by Region (2025-2030)

Figure 77. Global 3D Laser Engraving Machine Sales Market Share Forecast by Type (2025-2030)

Figure 78. Global 3D Laser Engraving Machine Revenue Market Share Forecast by Type (2025-2030)

Figure 79. Global 3D Laser Engraving Machine Sales Market Share Forecast by Application (2025-2030)

Figure 80. Global 3D Laser Engraving Machine Revenue Market Share Forecast by Application (2025-2030)



I would like to order

Product name: Global 3D Laser Engraving Machine Market Growth 2024-2030

Product link: https://marketpublishers.com/r/G0ABEE3D6412EN.html

Price: US\$ 3,660.00 (Single User License / Electronic Delivery)

If you want to order Corporate License or Hard Copy, please, contact our Customer

Service:

info@marketpublishers.com

Payment

First name:

To pay by Credit Card (Visa, MasterCard, American Express, PayPal), please, click button on product page https://marketpublishers.com/r/G0ABEE3D6412EN.html

To pay by Wire Transfer, please, fill in your contact details in the form below:

Last name:	
Email:	
Company:	
Address:	
City:	
Zip code:	
Country:	
Tel:	
Fax:	
Your message:	
	**All fields are required
	Custumer signature
	Custumer signature

Please, note that by ordering from marketpublishers.com you are agreeing to our Terms & Conditions at https://marketpublishers.com/docs/terms.html

To place an order via fax simply print this form, fill in the information below and fax the completed form to +44 20 7900 3970