

Global 2,4,6-Tris (Dimethylaminomethyl) Phenol Market Growth 2023-2029

https://marketpublishers.com/r/GE729B9283E7EN.html

Date: March 2023

Pages: 110

Price: US\$ 3,660.00 (Single User License)

ID: GE729B9283E7EN

Abstracts

The report requires updating with new data and is sent in 48 hours after order is placed.

2,4,6-Tris(Dimethylaminomethyl)Phenol is an amber to reddish brown liquid with an amine odor. The density is less than water. Vapor is heavier than air. It is corrosive to eyes, skin, mouth, stomach and throat. The vapor may irritate the eyes and corrode the upper respiratory tract. Widely used in industry and chemical industry

LPI (LP Information)' newest research report, the "2,4,6-Tris (Dimethylaminomethyl) Phenol Industry Forecast" looks at past sales and reviews total world 2,4,6-Tris (Dimethylaminomethyl) Phenol sales in 2022, providing a comprehensive analysis by region and market sector of projected 2,4,6-Tris (Dimethylaminomethyl) Phenol sales for 2023 through 2029. With 2,4,6-Tris (Dimethylaminomethyl) Phenol sales broken down by region, market sector and sub-sector, this report provides a detailed analysis in US\$ millions of the world 2,4,6-Tris (Dimethylaminomethyl) Phenol industry.

This Insight Report provides a comprehensive analysis of the global 2,4,6-Tris (Dimethylaminomethyl) Phenol landscape and highlights key trends related to product segmentation, company formation, revenue, and market share, latest development, and M&A activity. This report also analyzes the strategies of leading global companies with a focus on 2,4,6-Tris (Dimethylaminomethyl) Phenol portfolios and capabilities, market entry strategies, market positions, and geographic footprints, to better understand these firms' unique position in an accelerating global 2,4,6-Tris (Dimethylaminomethyl) Phenol market.

This Insight Report evaluates the key market trends, drivers, and affecting factors shaping the global outlook for 2,4,6-Tris (Dimethylaminomethyl) Phenol and breaks



down the forecast by type, by application, geography, and market size to highlight emerging pockets of opportunity. With a transparent methodology based on hundreds of bottom-up qualitative and quantitative market inputs, this study forecast offers a highly nuanced view of the current state and future trajectory in the global 2,4,6-Tris (Dimethylaminomethyl) Phenol.

The global 2,4,6-Tris (Dimethylaminomethyl) Phenol market size is projected to grow from US\$ million in 2022 to US\$ million in 2029; it is expected to grow at a CAGR of % from 2023 to 2029.

United States market for 2,4,6-Tris (Dimethylaminomethyl) Phenol is estimated to increase from US\$ million in 2022 to US\$ million by 2029, at a CAGR of % from 2023 through 2029.

China market for 2,4,6-Tris (Dimethylaminomethyl) Phenol is estimated to increase from US\$ million in 2022 to US\$ million by 2029, at a CAGR of % from 2023 through 2029.

Europe market for 2,4,6-Tris (Dimethylaminomethyl) Phenol is estimated to increase from US\$ million in 2022 to US\$ million by 2029, at a CAGR of % from 2023 through 2029.

Global key 2,4,6-Tris (Dimethylaminomethyl) Phenol players cover Warshel, Hunan Huateng Pharmaceutical, J&K Scientific, Changzhou Huimei Chemical, Atul Ltd, BLD Pharmatech Ltd, HiMedia, Aceto and Frontier Specialty Chemicals, etc. In terms of revenue, the global two largest companies occupied for a share nearly % in 2022.

This report presents a comprehensive overview, market shares, and growth opportunities of 2,4,6-Tris (Dimethylaminomethyl) Phenol market by product type, application, key manufacturers and key regions and countries.

Market Segmentation:

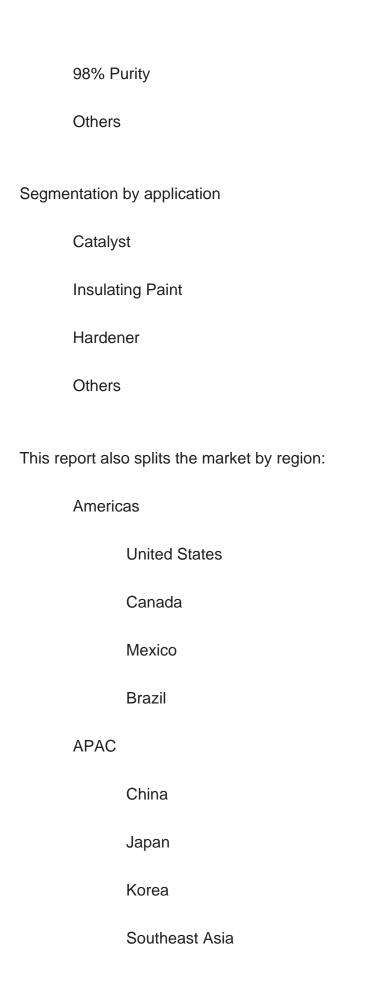
Segmentation by type

80% Purity

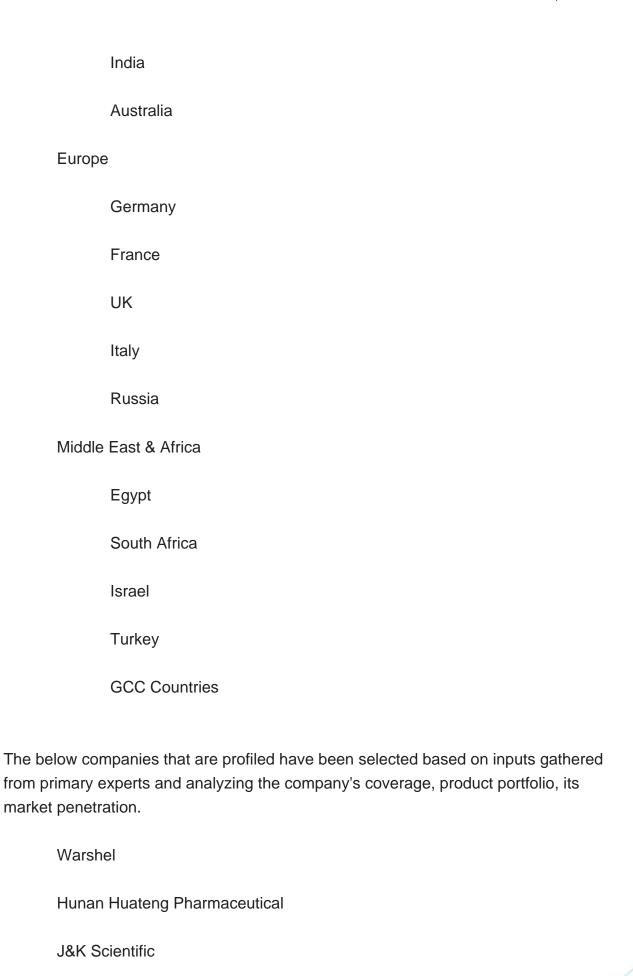
95% Purity

96% Purity

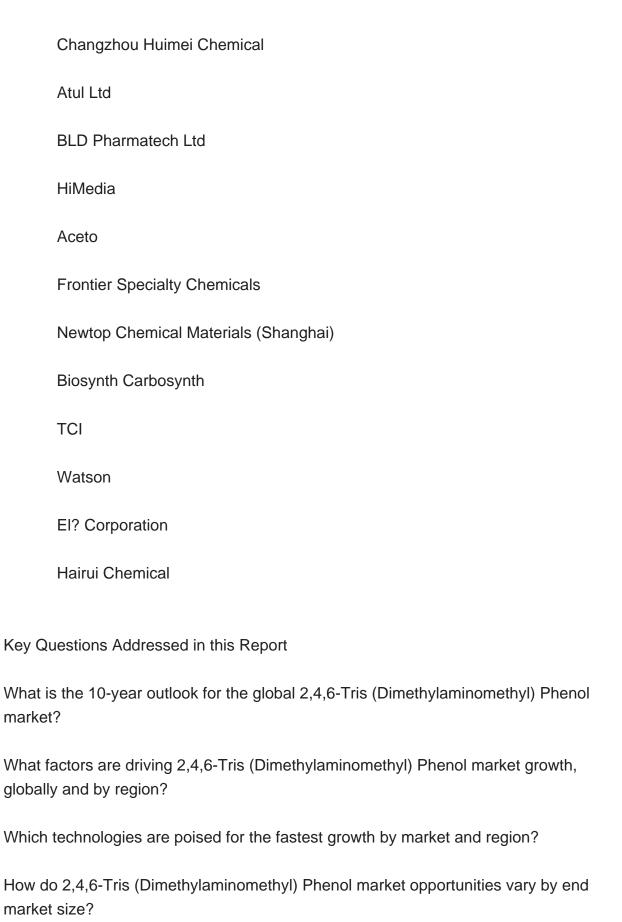












Global 2,4,6-Tris (Dimethylaminomethyl) Phenol Market Growth 2023-2029

How does 2,4,6-Tris (Dimethylaminomethyl) Phenol break out type, application?



What are the influences of COVID-19 and Russia-Ukraine war?



Contents

1 SCOPE OF THE REPORT

- 1.1 Market Introduction
- 1.2 Years Considered
- 1.3 Research Objectives
- 1.4 Market Research Methodology
- 1.5 Research Process and Data Source
- 1.6 Economic Indicators
- 1.7 Currency Considered
- 1.8 Market Estimation Caveats

2 EXECUTIVE SUMMARY

- 2.1 World Market Overview
 - 2.1.1 Global 2,4,6-Tris (Dimethylaminomethyl) Phenol Annual Sales 2018-2029
- 2.1.2 World Current & Future Analysis for 2,4,6-Tris (Dimethylaminomethyl) Phenol by Geographic Region, 2018, 2022 & 2029
- 2.1.3 World Current & Future Analysis for 2,4,6-Tris (Dimethylaminomethyl) Phenol by Country/Region, 2018, 2022 & 2029
- 2.2 2,4,6-Tris (Dimethylaminomethyl) Phenol Segment by Type
 - 2.2.1 80% Purity
 - 2.2.2 95% Purity
 - 2.2.3 96% Purity
 - 2.2.4 98% Purity
 - 2.2.5 Others
- 2.3 2,4,6-Tris (Dimethylaminomethyl) Phenol Sales by Type
- 2.3.1 Global 2,4,6-Tris (Dimethylaminomethyl) Phenol Sales Market Share by Type (2018-2023)
- 2.3.2 Global 2,4,6-Tris (Dimethylaminomethyl) Phenol Revenue and Market Share by Type (2018-2023)
 - 2.3.3 Global 2,4,6-Tris (Dimethylaminomethyl) Phenol Sale Price by Type (2018-2023)
- 2.4 2,4,6-Tris (Dimethylaminomethyl) Phenol Segment by Application
 - 2.4.1 Catalyst
 - 2.4.2 Insulating Paint
 - 2.4.3 Hardener
 - 2.4.4 Others
- 2.5 2,4,6-Tris (Dimethylaminomethyl) Phenol Sales by Application



- 2.5.1 Global 2,4,6-Tris (Dimethylaminomethyl) Phenol Sale Market Share by Application (2018-2023)
- 2.5.2 Global 2,4,6-Tris (Dimethylaminomethyl) Phenol Revenue and Market Share by Application (2018-2023)
- 2.5.3 Global 2,4,6-Tris (Dimethylaminomethyl) Phenol Sale Price by Application (2018-2023)

3 GLOBAL 2,4,6-TRIS (DIMETHYLAMINOMETHYL) PHENOL BY COMPANY

- 3.1 Global 2,4,6-Tris (Dimethylaminomethyl) Phenol Breakdown Data by Company
- 3.1.1 Global 2,4,6-Tris (Dimethylaminomethyl) Phenol Annual Sales by Company (2018-2023)
- 3.1.2 Global 2,4,6-Tris (Dimethylaminomethyl) Phenol Sales Market Share by Company (2018-2023)
- 3.2 Global 2,4,6-Tris (Dimethylaminomethyl) Phenol Annual Revenue by Company (2018-2023)
- 3.2.1 Global 2,4,6-Tris (Dimethylaminomethyl) Phenol Revenue by Company (2018-2023)
- 3.2.2 Global 2,4,6-Tris (Dimethylaminomethyl) Phenol Revenue Market Share by Company (2018-2023)
- 3.3 Global 2.4.6-Tris (Dimethylaminomethyl) Phenol Sale Price by Company
- 3.4 Key Manufacturers 2,4,6-Tris (Dimethylaminomethyl) Phenol Producing Area Distribution, Sales Area, Product Type
- 3.4.1 Key Manufacturers 2,4,6-Tris (Dimethylaminomethyl) Phenol Product Location Distribution
- 3.4.2 Players 2,4,6-Tris (Dimethylaminomethyl) Phenol Products Offered
- 3.5 Market Concentration Rate Analysis
 - 3.5.1 Competition Landscape Analysis
 - 3.5.2 Concentration Ratio (CR3, CR5 and CR10) & (2018-2023)
- 3.6 New Products and Potential Entrants
- 3.7 Mergers & Acquisitions, Expansion

4 WORLD HISTORIC REVIEW FOR 2,4,6-TRIS (DIMETHYLAMINOMETHYL) PHENOL BY GEOGRAPHIC REGION

- 4.1 World Historic 2,4,6-Tris (Dimethylaminomethyl) Phenol Market Size by Geographic Region (2018-2023)
- 4.1.1 Global 2,4,6-Tris (Dimethylaminomethyl) Phenol Annual Sales by Geographic Region (2018-2023)



- 4.1.2 Global 2,4,6-Tris (Dimethylaminomethyl) Phenol Annual Revenue by Geographic Region (2018-2023)
- 4.2 World Historic 2,4,6-Tris (Dimethylaminomethyl) Phenol Market Size by Country/Region (2018-2023)
- 4.2.1 Global 2,4,6-Tris (Dimethylaminomethyl) Phenol Annual Sales by Country/Region (2018-2023)
- 4.2.2 Global 2,4,6-Tris (Dimethylaminomethyl) Phenol Annual Revenue by Country/Region (2018-2023)
- 4.3 Americas 2,4,6-Tris (Dimethylaminomethyl) Phenol Sales Growth
- 4.4 APAC 2,4,6-Tris (Dimethylaminomethyl) Phenol Sales Growth
- 4.5 Europe 2,4,6-Tris (Dimethylaminomethyl) Phenol Sales Growth
- 4.6 Middle East & Africa 2,4,6-Tris (Dimethylaminomethyl) Phenol Sales Growth

5 AMERICAS

- 5.1 Americas 2,4,6-Tris (Dimethylaminomethyl) Phenol Sales by Country
- 5.1.1 Americas 2,4,6-Tris (Dimethylaminomethyl) Phenol Sales by Country (2018-2023)
- 5.1.2 Americas 2,4,6-Tris (Dimethylaminomethyl) Phenol Revenue by Country (2018-2023)
- 5.2 Americas 2,4,6-Tris (Dimethylaminomethyl) Phenol Sales by Type
- 5.3 Americas 2,4,6-Tris (Dimethylaminomethyl) Phenol Sales by Application
- 5.4 United States
- 5.5 Canada
- 5.6 Mexico
- 5.7 Brazil

6 APAC

- 6.1 APAC 2,4,6-Tris (Dimethylaminomethyl) Phenol Sales by Region
- 6.1.1 APAC 2,4,6-Tris (Dimethylaminomethyl) Phenol Sales by Region (2018-2023)
- 6.1.2 APAC 2,4,6-Tris (Dimethylaminomethyl) Phenol Revenue by Region (2018-2023)
- 6.2 APAC 2,4,6-Tris (Dimethylaminomethyl) Phenol Sales by Type
- 6.3 APAC 2,4,6-Tris (Dimethylaminomethyl) Phenol Sales by Application
- 6.4 China
- 6.5 Japan
- 6.6 South Korea
- 6.7 Southeast Asia
- 6.8 India



- 6.9 Australia
- 6.10 China Taiwan

7 EUROPE

- 7.1 Europe 2,4,6-Tris (Dimethylaminomethyl) Phenol by Country
 - 7.1.1 Europe 2,4,6-Tris (Dimethylaminomethyl) Phenol Sales by Country (2018-2023)
- 7.1.2 Europe 2,4,6-Tris (Dimethylaminomethyl) Phenol Revenue by Country (2018-2023)
- 7.2 Europe 2,4,6-Tris (Dimethylaminomethyl) Phenol Sales by Type
- 7.3 Europe 2,4,6-Tris (Dimethylaminomethyl) Phenol Sales by Application
- 7.4 Germany
- 7.5 France
- 7.6 UK
- 7.7 Italy
- 7.8 Russia

8 MIDDLE EAST & AFRICA

- 8.1 Middle East & Africa 2,4,6-Tris (Dimethylaminomethyl) Phenol by Country
- 8.1.1 Middle East & Africa 2,4,6-Tris (Dimethylaminomethyl) Phenol Sales by Country (2018-2023)
- 8.1.2 Middle East & Africa 2,4,6-Tris (Dimethylaminomethyl) Phenol Revenue by Country (2018-2023)
- 8.2 Middle East & Africa 2,4,6-Tris (Dimethylaminomethyl) Phenol Sales by Type
- 8.3 Middle East & Africa 2,4,6-Tris (Dimethylaminomethyl) Phenol Sales by Application
- 8.4 Egypt
- 8.5 South Africa
- 8.6 Israel
- 8.7 Turkey
- 8.8 GCC Countries

9 MARKET DRIVERS, CHALLENGES AND TRENDS

- 9.1 Market Drivers & Growth Opportunities
- 9.2 Market Challenges & Risks
- 9.3 Industry Trends

10 MANUFACTURING COST STRUCTURE ANALYSIS



- 10.1 Raw Material and Suppliers
- 10.2 Manufacturing Cost Structure Analysis of 2,4,6-Tris (Dimethylaminomethyl) Phenol
- 10.3 Manufacturing Process Analysis of 2,4,6-Tris (Dimethylaminomethyl) Phenol
- 10.4 Industry Chain Structure of 2,4,6-Tris (Dimethylaminomethyl) Phenol

11 MARKETING, DISTRIBUTORS AND CUSTOMER

- 11.1 Sales Channel
 - 11.1.1 Direct Channels
 - 11.1.2 Indirect Channels
- 11.2 2,4,6-Tris (Dimethylaminomethyl) Phenol Distributors
- 11.3 2,4,6-Tris (Dimethylaminomethyl) Phenol Customer

12 WORLD FORECAST REVIEW FOR 2,4,6-TRIS (DIMETHYLAMINOMETHYL) PHENOL BY GEOGRAPHIC REGION

- 12.1 Global 2,4,6-Tris (Dimethylaminomethyl) Phenol Market Size Forecast by Region 12.1.1 Global 2,4,6-Tris (Dimethylaminomethyl) Phenol Forecast by Region (2024-2029)
- 12.1.2 Global 2,4,6-Tris (Dimethylaminomethyl) Phenol Annual Revenue Forecast by Region (2024-2029)
- 12.2 Americas Forecast by Country
- 12.3 APAC Forecast by Region
- 12.4 Europe Forecast by Country
- 12.5 Middle East & Africa Forecast by Country
- 12.6 Global 2,4,6-Tris (Dimethylaminomethyl) Phenol Forecast by Type
- 12.7 Global 2,4,6-Tris (Dimethylaminomethyl) Phenol Forecast by Application

13 KEY PLAYERS ANALYSIS

- 13.1 Warshel
 - 13.1.1 Warshel Company Information
- 13.1.2 Warshel 2,4,6-Tris (Dimethylaminomethyl) Phenol Product Portfolios and Specifications
- 13.1.3 Warshel 2,4,6-Tris (Dimethylaminomethyl) Phenol Sales, Revenue, Price and Gross Margin (2018-2023)
 - 13.1.4 Warshel Main Business Overview
 - 13.1.5 Warshel Latest Developments



- 13.2 Hunan Huateng Pharmaceutical
 - 13.2.1 Hunan Huateng Pharmaceutical Company Information
- 13.2.2 Hunan Huateng Pharmaceutical 2,4,6-Tris (Dimethylaminomethyl) Phenol Product Portfolios and Specifications
- 13.2.3 Hunan Huateng Pharmaceutical 2,4,6-Tris (Dimethylaminomethyl) Phenol Sales, Revenue, Price and Gross Margin (2018-2023)
 - 13.2.4 Hunan Huateng Pharmaceutical Main Business Overview
 - 13.2.5 Hunan Huateng Pharmaceutical Latest Developments
- 13.3 J&K Scientific
 - 13.3.1 J&K Scientific Company Information
- 13.3.2 J&K Scientific 2,4,6-Tris (Dimethylaminomethyl) Phenol Product Portfolios and Specifications
- 13.3.3 J&K Scientific 2,4,6-Tris (Dimethylaminomethyl) Phenol Sales, Revenue, Price and Gross Margin (2018-2023)
 - 13.3.4 J&K Scientific Main Business Overview
 - 13.3.5 J&K Scientific Latest Developments
- 13.4 Changzhou Huimei Chemical
 - 13.4.1 Changzhou Huimei Chemical Company Information
- 13.4.2 Changzhou Huimei Chemical 2,4,6-Tris (Dimethylaminomethyl) Phenol Product Portfolios and Specifications
- 13.4.3 Changzhou Huimei Chemical 2,4,6-Tris (Dimethylaminomethyl) Phenol Sales, Revenue, Price and Gross Margin (2018-2023)
 - 13.4.4 Changzhou Huimei Chemical Main Business Overview
 - 13.4.5 Changzhou Huimei Chemical Latest Developments
- 13.5 Atul Ltd
 - 13.5.1 Atul Ltd Company Information
- 13.5.2 Atul Ltd 2,4,6-Tris (Dimethylaminomethyl) Phenol Product Portfolios and Specifications
- 13.5.3 Atul Ltd 2,4,6-Tris (Dimethylaminomethyl) Phenol Sales, Revenue, Price and Gross Margin (2018-2023)
 - 13.5.4 Atul Ltd Main Business Overview
 - 13.5.5 Atul Ltd Latest Developments
- 13.6 BLD Pharmatech Ltd
 - 13.6.1 BLD Pharmatech Ltd Company Information
- 13.6.2 BLD Pharmatech Ltd 2,4,6-Tris (Dimethylaminomethyl) Phenol Product
- Portfolios and Specifications
- 13.6.3 BLD Pharmatech Ltd 2,4,6-Tris (Dimethylaminomethyl) Phenol Sales, Revenue, Price and Gross Margin (2018-2023)
 - 13.6.4 BLD Pharmatech Ltd Main Business Overview



- 13.6.5 BLD Pharmatech Ltd Latest Developments
- 13.7 HiMedia
 - 13.7.1 HiMedia Company Information
- 13.7.2 HiMedia 2,4,6-Tris (Dimethylaminomethyl) Phenol Product Portfolios and Specifications
- 13.7.3 HiMedia 2,4,6-Tris (Dimethylaminomethyl) Phenol Sales, Revenue, Price and Gross Margin (2018-2023)
 - 13.7.4 HiMedia Main Business Overview
 - 13.7.5 HiMedia Latest Developments
- 13.8 Aceto
 - 13.8.1 Aceto Company Information
- 13.8.2 Aceto 2,4,6-Tris (Dimethylaminomethyl) Phenol Product Portfolios and Specifications
- 13.8.3 Aceto 2,4,6-Tris (Dimethylaminomethyl) Phenol Sales, Revenue, Price and Gross Margin (2018-2023)
 - 13.8.4 Aceto Main Business Overview
 - 13.8.5 Aceto Latest Developments
- 13.9 Frontier Specialty Chemicals
 - 13.9.1 Frontier Specialty Chemicals Company Information
- 13.9.2 Frontier Specialty Chemicals 2,4,6-Tris (Dimethylaminomethyl) Phenol Product Portfolios and Specifications
- 13.9.3 Frontier Specialty Chemicals 2,4,6-Tris (Dimethylaminomethyl) Phenol Sales, Revenue, Price and Gross Margin (2018-2023)
 - 13.9.4 Frontier Specialty Chemicals Main Business Overview
 - 13.9.5 Frontier Specialty Chemicals Latest Developments
- 13.10 Newtop Chemical Materials (Shanghai)
 - 13.10.1 Newtop Chemical Materials (Shanghai) Company Information
 - 13.10.2 Newtop Chemical Materials (Shanghai) 2,4,6-Tris (Dimethylaminomethyl)
- Phenol Product Portfolios and Specifications
- 13.10.3 Newtop Chemical Materials (Shanghai) 2,4,6-Tris (Dimethylaminomethyl)
- Phenol Sales, Revenue, Price and Gross Margin (2018-2023)
 - 13.10.4 Newtop Chemical Materials (Shanghai) Main Business Overview
 - 13.10.5 Newtop Chemical Materials (Shanghai) Latest Developments
- 13.11 Biosynth Carbosynth
 - 13.11.1 Biosynth Carbosynth Company Information
- 13.11.2 Biosynth Carbosynth 2,4,6-Tris (Dimethylaminomethyl) Phenol Product Portfolios and Specifications
- 13.11.3 Biosynth Carbosynth 2,4,6-Tris (Dimethylaminomethyl) Phenol Sales, Revenue, Price and Gross Margin (2018-2023)



- 13.11.4 Biosynth Carbosynth Main Business Overview
- 13.11.5 Biosynth Carbosynth Latest Developments
- 13.12 TCI
 - 13.12.1 TCI Company Information
- 13.12.2 TCI 2,4,6-Tris (Dimethylaminomethyl) Phenol Product Portfolios and Specifications
- 13.12.3 TCI 2,4,6-Tris (Dimethylaminomethyl) Phenol Sales, Revenue, Price and Gross Margin (2018-2023)
 - 13.12.4 TCI Main Business Overview
 - 13.12.5 TCI Latest Developments
- 13.13 Watson
 - 13.13.1 Watson Company Information
- 13.13.2 Watson 2,4,6-Tris (Dimethylaminomethyl) Phenol Product Portfolios and Specifications
- 13.13.3 Watson 2,4,6-Tris (Dimethylaminomethyl) Phenol Sales, Revenue, Price and Gross Margin (2018-2023)
 - 13.13.4 Watson Main Business Overview
 - 13.13.5 Watson Latest Developments
- 13.14 EI? Corporation
 - 13.14.1 EI? Corporation Company Information
- 13.14.2 El? Corporation 2,4,6-Tris (Dimethylaminomethyl) Phenol Product Portfolios and Specifications
- 13.14.3 El? Corporation 2,4,6-Tris (Dimethylaminomethyl) Phenol Sales, Revenue, Price and Gross Margin (2018-2023)
 - 13.14.4 EI? Corporation Main Business Overview
 - 13.14.5 EI? Corporation Latest Developments
- 13.15 Hairui Chemical
 - 13.15.1 Hairui Chemical Company Information
- 13.15.2 Hairui Chemical 2,4,6-Tris (Dimethylaminomethyl) Phenol Product Portfolios and Specifications
- 13.15.3 Hairui Chemical 2,4,6-Tris (Dimethylaminomethyl) Phenol Sales, Revenue, Price and Gross Margin (2018-2023)
 - 13.15.4 Hairui Chemical Main Business Overview
 - 13.15.5 Hairui Chemical Latest Developments

14 RESEARCH FINDINGS AND CONCLUSION



List Of Tables

LIST OF TABLES

Table 1. 2,4,6-Tris (Dimethylaminomethyl) Phenol Annual Sales CAGR by Geographic Region (2018, 2022 & 2029) & (\$ millions)

Table 2. 2,4,6-Tris (Dimethylaminomethyl) Phenol Annual Sales CAGR by

Country/Region (2018, 2022 & 2029) & (\$ millions)

Table 3. Major Players of 80% Purity

Table 4. Major Players of 95% Purity

Table 5. Major Players of 96% Purity

Table 6. Major Players of 98% Purity

Table 7. Major Players of Others

Table 8. Global 2,4,6-Tris (Dimethylaminomethyl) Phenol Sales by Type (2018-2023) & (Kiloton)

Table 9. Global 2,4,6-Tris (Dimethylaminomethyl) Phenol Sales Market Share by Type (2018-2023)

Table 10. Global 2,4,6-Tris (Dimethylaminomethyl) Phenol Revenue by Type (2018-2023) & (\$ million)

Table 11. Global 2,4,6-Tris (Dimethylaminomethyl) Phenol Revenue Market Share by Type (2018-2023)

Table 12. Global 2,4,6-Tris (Dimethylaminomethyl) Phenol Sale Price by Type (2018-2023) & (US\$/Ton)

Table 13. Global 2,4,6-Tris (Dimethylaminomethyl) Phenol Sales by Application (2018-2023) & (Kiloton)

Table 14. Global 2,4,6-Tris (Dimethylaminomethyl) Phenol Sales Market Share by Application (2018-2023)

Table 15. Global 2,4,6-Tris (Dimethylaminomethyl) Phenol Revenue by Application (2018-2023)

Table 16. Global 2,4,6-Tris (Dimethylaminomethyl) Phenol Revenue Market Share by Application (2018-2023)

Table 17. Global 2,4,6-Tris (Dimethylaminomethyl) Phenol Sale Price by Application (2018-2023) & (US\$/Ton)

Table 18. Global 2,4,6-Tris (Dimethylaminomethyl) Phenol Sales by Company (2018-2023) & (Kiloton)

Table 19. Global 2,4,6-Tris (Dimethylaminomethyl) Phenol Sales Market Share by Company (2018-2023)

Table 20. Global 2,4,6-Tris (Dimethylaminomethyl) Phenol Revenue by Company (2018-2023) (\$ Millions)



- Table 21. Global 2,4,6-Tris (Dimethylaminomethyl) Phenol Revenue Market Share by Company (2018-2023)
- Table 22. Global 2,4,6-Tris (Dimethylaminomethyl) Phenol Sale Price by Company (2018-2023) & (US\$/Ton)
- Table 23. Key Manufacturers 2,4,6-Tris (Dimethylaminomethyl) Phenol Producing Area Distribution and Sales Area
- Table 24. Players 2,4,6-Tris (Dimethylaminomethyl) Phenol Products Offered
- Table 25. 2,4,6-Tris (Dimethylaminomethyl) Phenol Concentration Ratio (CR3, CR5 and CR10) & (2018-2023)
- Table 26. New Products and Potential Entrants
- Table 27. Mergers & Acquisitions, Expansion
- Table 28. Global 2,4,6-Tris (Dimethylaminomethyl) Phenol Sales by Geographic Region (2018-2023) & (Kiloton)
- Table 29. Global 2,4,6-Tris (Dimethylaminomethyl) Phenol Sales Market Share Geographic Region (2018-2023)
- Table 30. Global 2,4,6-Tris (Dimethylaminomethyl) Phenol Revenue by Geographic Region (2018-2023) & (\$ millions)
- Table 31. Global 2,4,6-Tris (Dimethylaminomethyl) Phenol Revenue Market Share by Geographic Region (2018-2023)
- Table 32. Global 2,4,6-Tris (Dimethylaminomethyl) Phenol Sales by Country/Region (2018-2023) & (Kiloton)
- Table 33. Global 2,4,6-Tris (Dimethylaminomethyl) Phenol Sales Market Share by Country/Region (2018-2023)
- Table 34. Global 2,4,6-Tris (Dimethylaminomethyl) Phenol Revenue by Country/Region (2018-2023) & (\$ millions)
- Table 35. Global 2,4,6-Tris (Dimethylaminomethyl) Phenol Revenue Market Share by Country/Region (2018-2023)
- Table 36. Americas 2,4,6-Tris (Dimethylaminomethyl) Phenol Sales by Country (2018-2023) & (Kiloton)
- Table 37. Americas 2,4,6-Tris (Dimethylaminomethyl) Phenol Sales Market Share by Country (2018-2023)
- Table 38. Americas 2,4,6-Tris (Dimethylaminomethyl) Phenol Revenue by Country (2018-2023) & (\$ Millions)
- Table 39. Americas 2,4,6-Tris (Dimethylaminomethyl) Phenol Revenue Market Share by Country (2018-2023)
- Table 40. Americas 2,4,6-Tris (Dimethylaminomethyl) Phenol Sales by Type (2018-2023) & (Kiloton)
- Table 41. Americas 2,4,6-Tris (Dimethylaminomethyl) Phenol Sales by Application (2018-2023) & (Kiloton)



Table 42. APAC 2,4,6-Tris (Dimethylaminomethyl) Phenol Sales by Region (2018-2023) & (Kiloton)

Table 43. APAC 2,4,6-Tris (Dimethylaminomethyl) Phenol Sales Market Share by Region (2018-2023)

Table 44. APAC 2,4,6-Tris (Dimethylaminomethyl) Phenol Revenue by Region (2018-2023) & (\$ Millions)

Table 45. APAC 2,4,6-Tris (Dimethylaminomethyl) Phenol Revenue Market Share by Region (2018-2023)

Table 46. APAC 2,4,6-Tris (Dimethylaminomethyl) Phenol Sales by Type (2018-2023) & (Kiloton)

Table 47. APAC 2,4,6-Tris (Dimethylaminomethyl) Phenol Sales by Application (2018-2023) & (Kiloton)

Table 48. Europe 2,4,6-Tris (Dimethylaminomethyl) Phenol Sales by Country (2018-2023) & (Kiloton)

Table 49. Europe 2,4,6-Tris (Dimethylaminomethyl) Phenol Sales Market Share by Country (2018-2023)

Table 50. Europe 2,4,6-Tris (Dimethylaminomethyl) Phenol Revenue by Country (2018-2023) & (\$ Millions)

Table 51. Europe 2,4,6-Tris (Dimethylaminomethyl) Phenol Revenue Market Share by Country (2018-2023)

Table 52. Europe 2,4,6-Tris (Dimethylaminomethyl) Phenol Sales by Type (2018-2023) & (Kiloton)

Table 53. Europe 2,4,6-Tris (Dimethylaminomethyl) Phenol Sales by Application (2018-2023) & (Kiloton)

Table 54. Middle East & Africa 2,4,6-Tris (Dimethylaminomethyl) Phenol Sales by Country (2018-2023) & (Kiloton)

Table 55. Middle East & Africa 2,4,6-Tris (Dimethylaminomethyl) Phenol Sales Market Share by Country (2018-2023)

Table 56. Middle East & Africa 2,4,6-Tris (Dimethylaminomethyl) Phenol Revenue by Country (2018-2023) & (\$ Millions)

Table 57. Middle East & Africa 2,4,6-Tris (Dimethylaminomethyl) Phenol Revenue Market Share by Country (2018-2023)

Table 58. Middle East & Africa 2,4,6-Tris (Dimethylaminomethyl) Phenol Sales by Type (2018-2023) & (Kiloton)

Table 59. Middle East & Africa 2,4,6-Tris (Dimethylaminomethyl) Phenol Sales by Application (2018-2023) & (Kiloton)

Table 60. Key Market Drivers & Growth Opportunities of 2,4,6-Tris (Dimethylaminomethyl) Phenol

Table 61. Key Market Challenges & Risks of 2,4,6-Tris (Dimethylaminomethyl) Phenol



Table 62. Key Industry Trends of 2,4,6-Tris (Dimethylaminomethyl) Phenol

Table 63. 2,4,6-Tris (Dimethylaminomethyl) Phenol Raw Material

Table 64. Key Suppliers of Raw Materials

Table 65. 2,4,6-Tris (Dimethylaminomethyl) Phenol Distributors List

Table 66. 2,4,6-Tris (Dimethylaminomethyl) Phenol Customer List

Table 67. Global 2,4,6-Tris (Dimethylaminomethyl) Phenol Sales Forecast by Region (2024-2029) & (Kiloton)

Table 68. Global 2,4,6-Tris (Dimethylaminomethyl) Phenol Revenue Forecast by Region (2024-2029) & (\$ millions)

Table 69. Americas 2,4,6-Tris (Dimethylaminomethyl) Phenol Sales Forecast by Country (2024-2029) & (Kiloton)

Table 70. Americas 2,4,6-Tris (Dimethylaminomethyl) Phenol Revenue Forecast by Country (2024-2029) & (\$ millions)

Table 71. APAC 2,4,6-Tris (Dimethylaminomethyl) Phenol Sales Forecast by Region (2024-2029) & (Kiloton)

Table 72. APAC 2,4,6-Tris (Dimethylaminomethyl) Phenol Revenue Forecast by Region (2024-2029) & (\$ millions)

Table 73. Europe 2,4,6-Tris (Dimethylaminomethyl) Phenol Sales Forecast by Country (2024-2029) & (Kiloton)

Table 74. Europe 2,4,6-Tris (Dimethylaminomethyl) Phenol Revenue Forecast by Country (2024-2029) & (\$ millions)

Table 75. Middle East & Africa 2,4,6-Tris (Dimethylaminomethyl) Phenol Sales Forecast by Country (2024-2029) & (Kiloton)

Table 76. Middle East & Africa 2,4,6-Tris (Dimethylaminomethyl) Phenol Revenue Forecast by Country (2024-2029) & (\$ millions)

Table 77. Global 2,4,6-Tris (Dimethylaminomethyl) Phenol Sales Forecast by Type (2024-2029) & (Kiloton)

Table 78. Global 2,4,6-Tris (Dimethylaminomethyl) Phenol Revenue Forecast by Type (2024-2029) & (\$ Millions)

Table 79. Global 2,4,6-Tris (Dimethylaminomethyl) Phenol Sales Forecast by Application (2024-2029) & (Kiloton)

Table 80. Global 2,4,6-Tris (Dimethylaminomethyl) Phenol Revenue Forecast by Application (2024-2029) & (\$ Millions)

Table 81. Warshel Basic Information, 2,4,6-Tris (Dimethylaminomethyl) Phenol Manufacturing Base, Sales Area and Its Competitors

Table 82. Warshel 2,4,6-Tris (Dimethylaminomethyl) Phenol Product Portfolios and Specifications

Table 83. Warshel 2,4,6-Tris (Dimethylaminomethyl) Phenol Sales (Kiloton), Revenue (\$ Million), Price (US\$/Ton) and Gross Margin (2018-2023)



Table 84. Warshel Main Business

Table 85. Warshel Latest Developments

Table 86. Hunan Huateng Pharmaceutical Basic Information, 2,4,6-Tris

(Dimethylaminomethyl) Phenol Manufacturing Base, Sales Area and Its Competitors

Table 87. Hunan Huateng Pharmaceutical 2,4,6-Tris (Dimethylaminomethyl) Phenol

Product Portfolios and Specifications

Table 88. Hunan Huateng Pharmaceutical 2,4,6-Tris (Dimethylaminomethyl) Phenol

Sales (Kiloton), Revenue (\$ Million), Price (US\$/Ton) and Gross Margin (2018-2023)

Table 89. Hunan Huateng Pharmaceutical Main Business

Table 90. Hunan Huateng Pharmaceutical Latest Developments

Table 91. J&K Scientific Basic Information, 2,4,6-Tris (Dimethylaminomethyl) Phenol

Manufacturing Base, Sales Area and Its Competitors

Table 92. J&K Scientific 2,4,6-Tris (Dimethylaminomethyl) Phenol Product Portfolios and Specifications

Table 93. J&K Scientific 2,4,6-Tris (Dimethylaminomethyl) Phenol Sales (Kiloton),

Revenue (\$ Million), Price (US\$/Ton) and Gross Margin (2018-2023)

Table 94. J&K Scientific Main Business

Table 95. J&K Scientific Latest Developments

Table 96. Changzhou Huimei Chemical Basic Information, 2,4,6-Tris

(Dimethylaminomethyl) Phenol Manufacturing Base, Sales Area and Its Competitors

Table 97. Changzhou Huimei Chemical 2,4,6-Tris (Dimethylaminomethyl) Phenol

Product Portfolios and Specifications

Table 98. Changzhou Huimei Chemical 2,4,6-Tris (Dimethylaminomethyl) Phenol Sales

(Kiloton), Revenue (\$ Million), Price (US\$/Ton) and Gross Margin (2018-2023)

Table 99. Changzhou Huimei Chemical Main Business

Table 100. Changzhou Huimei Chemical Latest Developments

Table 101. Atul Ltd Basic Information, 2,4,6-Tris (Dimethylaminomethyl) Phenol

Manufacturing Base, Sales Area and Its Competitors

Table 102. Atul Ltd 2,4,6-Tris (Dimethylaminomethyl) Phenol Product Portfolios and Specifications

Table 103. Atul Ltd 2,4,6-Tris (Dimethylaminomethyl) Phenol Sales (Kiloton), Revenue

(\$ Million), Price (US\$/Ton) and Gross Margin (2018-2023)

Table 104. Atul Ltd Main Business

Table 105. Atul Ltd Latest Developments

Table 106. BLD Pharmatech Ltd Basic Information, 2,4,6-Tris (Dimethylaminomethyl)

Phenol Manufacturing Base, Sales Area and Its Competitors

Table 107. BLD Pharmatech Ltd 2,4,6-Tris (Dimethylaminomethyl) Phenol Product

Portfolios and Specifications

Table 108. BLD Pharmatech Ltd 2,4,6-Tris (Dimethylaminomethyl) Phenol Sales



(Kiloton), Revenue (\$ Million), Price (US\$/Ton) and Gross Margin (2018-2023)

Table 109. BLD Pharmatech Ltd Main Business

Table 110. BLD Pharmatech Ltd Latest Developments

Table 111. HiMedia Basic Information, 2,4,6-Tris (Dimethylaminomethyl) Phenol

Manufacturing Base, Sales Area and Its Competitors

Table 112. HiMedia 2,4,6-Tris (Dimethylaminomethyl) Phenol Product Portfolios and Specifications

Table 113. HiMedia 2,4,6-Tris (Dimethylaminomethyl) Phenol Sales (Kiloton), Revenue (\$ Million), Price (US\$/Ton) and Gross Margin (2018-2023)

Table 114. HiMedia Main Business

Table 115. HiMedia Latest Developments

Table 116. Aceto Basic Information, 2,4,6-Tris (Dimethylaminomethyl) Phenol

Manufacturing Base, Sales Area and Its Competitors

Table 117. Aceto 2,4,6-Tris (Dimethylaminomethyl) Phenol Product Portfolios and Specifications

Table 118. Aceto 2,4,6-Tris (Dimethylaminomethyl) Phenol Sales (Kiloton), Revenue (\$ Million), Price (US\$/Ton) and Gross Margin (2018-2023)

Table 119. Aceto Main Business

Table 120. Aceto Latest Developments

Table 121. Frontier Specialty Chemicals Basic Information, 2,4,6-Tris

(Dimethylaminomethyl) Phenol Manufacturing Base, Sales Area and Its Competitors

Table 122. Frontier Specialty Chemicals 2,4,6-Tris (Dimethylaminomethyl) Phenol Product Portfolios and Specifications

Table 123. Frontier Specialty Chemicals 2,4,6-Tris (Dimethylaminomethyl) Phenol Sales (Kiloton), Revenue (\$ Million), Price (US\$/Ton) and Gross Margin (2018-2023)

Table 124. Frontier Specialty Chemicals Main Business

Table 125. Frontier Specialty Chemicals Latest Developments

Table 126. Newtop Chemical Materials (Shanghai) Basic Information, 2,4,6-Tris

(Dimethylaminomethyl) Phenol Manufacturing Base, Sales Area and Its Competitors

Table 127. Newtop Chemical Materials (Shanghai) 2,4,6-Tris (Dimethylaminomethyl)

Phenol Product Portfolios and Specifications

Table 128. Newtop Chemical Materials (Shanghai) 2,4,6-Tris (Dimethylaminomethyl) Phenol Sales (Kiloton), Revenue (\$ Million), Price (US\$/Ton) and Gross Margin (2018-2023)

Table 129. Newtop Chemical Materials (Shanghai) Main Business

Table 130. Newtop Chemical Materials (Shanghai) Latest Developments

Table 131. Biosynth Carbosynth Basic Information, 2,4,6-Tris (Dimethylaminomethyl)

Phenol Manufacturing Base, Sales Area and Its Competitors

Table 132. Biosynth Carbosynth 2,4,6-Tris (Dimethylaminomethyl) Phenol Product



Portfolios and Specifications

Table 133. Biosynth Carbosynth 2,4,6-Tris (Dimethylaminomethyl) Phenol Sales

(Kiloton), Revenue (\$ Million), Price (US\$/Ton) and Gross Margin (2018-2023)

Table 134. Biosynth Carbosynth Main Business

Table 135. Biosynth Carbosynth Latest Developments

Table 136. TCI Basic Information, 2,4,6-Tris (Dimethylaminomethyl) Phenol

Manufacturing Base, Sales Area and Its Competitors

Table 137. TCI 2,4,6-Tris (Dimethylaminomethyl) Phenol Product Portfolios and Specifications

Table 138. TCI 2,4,6-Tris (Dimethylaminomethyl) Phenol Sales (Kiloton), Revenue (\$ Million), Price (US\$/Ton) and Gross Margin (2018-2023)

Table 139, TCI Main Business

Table 140. TCI Latest Developments

Table 141. Watson Basic Information, 2,4,6-Tris (Dimethylaminomethyl) Phenol

Manufacturing Base, Sales Area and Its Competitors

Table 142. Watson 2,4,6-Tris (Dimethylaminomethyl) Phenol Product Portfolios and Specifications

Table 143. Watson 2,4,6-Tris (Dimethylaminomethyl) Phenol Sales (Kiloton), Revenue (\$ Million), Price (US\$/Ton) and Gross Margin (2018-2023)

Table 144. Watson Main Business

Table 145. Watson Latest Developments

Table 146. El? Corporation Basic Information, 2,4,6-Tris (Dimethylaminomethyl) Phenol Manufacturing Base, Sales Area and Its Competitors

Table 147. El? Corporation 2,4,6-Tris (Dimethylaminomethyl) Phenol Product Portfolios and Specifications

Table 148. El? Corporation 2,4,6-Tris (Dimethylaminomethyl) Phenol Sales (Kiloton),

Revenue (\$ Million), Price (US\$/Ton) and Gross Margin (2018-2023)

Table 149. El? Corporation Main Business

Table 150. El? Corporation Latest Developments

Table 151. Hairui Chemical Basic Information, 2,4,6-Tris (Dimethylaminomethyl) Phenol Manufacturing Base, Sales Area and Its Competitors

Table 152. Hairui Chemical 2,4,6-Tris (Dimethylaminomethyl) Phenol Product Portfolios and Specifications

Table 153. Hairui Chemical 2,4,6-Tris (Dimethylaminomethyl) Phenol Sales (Kiloton),

Revenue (\$ Million), Price (US\$/Ton) and Gross Margin (2018-2023)

Table 154. Hairui Chemical Main Business

Table 155. Hairui Chemical Latest Developments



List Of Figures

LIST OF FIGURES

- Figure 1. Picture of 2,4,6-Tris (Dimethylaminomethyl) Phenol
- Figure 2. 2,4,6-Tris (Dimethylaminomethyl) Phenol Report Years Considered
- Figure 3. Research Objectives
- Figure 4. Research Methodology
- Figure 5. Research Process and Data Source
- Figure 6. Global 2,4,6-Tris (Dimethylaminomethyl) Phenol Sales Growth Rate 2018-2029 (Kiloton)
- Figure 7. Global 2,4,6-Tris (Dimethylaminomethyl) Phenol Revenue Growth Rate 2018-2029 (\$ Millions)
- Figure 8. 2,4,6-Tris (Dimethylaminomethyl) Phenol Sales by Region (2018, 2022 & 2029) & (\$ Millions)
- Figure 9. Product Picture of 80% Purity
- Figure 10. Product Picture of 95% Purity
- Figure 11. Product Picture of 96% Purity
- Figure 12. Product Picture of 98% Purity
- Figure 13. Product Picture of Others
- Figure 14. Global 2,4,6-Tris (Dimethylaminomethyl) Phenol Sales Market Share by Type in 2022
- Figure 15. Global 2,4,6-Tris (Dimethylaminomethyl) Phenol Revenue Market Share by Type (2018-2023)
- Figure 16. 2,4,6-Tris (Dimethylaminomethyl) Phenol Consumed in Catalyst
- Figure 17. Global 2,4,6-Tris (Dimethylaminomethyl) Phenol Market: Catalyst (2018-2023) & (Kiloton)
- Figure 18. 2,4,6-Tris (Dimethylaminomethyl) Phenol Consumed in Insulating Paint
- Figure 19. Global 2,4,6-Tris (Dimethylaminomethyl) Phenol Market: Insulating Paint (2018-2023) & (Kiloton)
- Figure 20. 2,4,6-Tris (Dimethylaminomethyl) Phenol Consumed in Hardener
- Figure 21. Global 2,4,6-Tris (Dimethylaminomethyl) Phenol Market: Hardener (2018-2023) & (Kiloton)
- Figure 22. 2,4,6-Tris (Dimethylaminomethyl) Phenol Consumed in Others
- Figure 23. Global 2,4,6-Tris (Dimethylaminomethyl) Phenol Market: Others (2018-2023) & (Kiloton)
- Figure 24. Global 2,4,6-Tris (Dimethylaminomethyl) Phenol Sales Market Share by Application (2022)
- Figure 25. Global 2,4,6-Tris (Dimethylaminomethyl) Phenol Revenue Market Share by



Application in 2022

Figure 26. 2,4,6-Tris (Dimethylaminomethyl) Phenol Sales Market by Company in 2022 (Kiloton)

Figure 27. Global 2,4,6-Tris (Dimethylaminomethyl) Phenol Sales Market Share by Company in 2022

Figure 28. 2,4,6-Tris (Dimethylaminomethyl) Phenol Revenue Market by Company in 2022 (\$ Million)

Figure 29. Global 2,4,6-Tris (Dimethylaminomethyl) Phenol Revenue Market Share by Company in 2022

Figure 30. Global 2,4,6-Tris (Dimethylaminomethyl) Phenol Sales Market Share by Geographic Region (2018-2023)

Figure 31. Global 2,4,6-Tris (Dimethylaminomethyl) Phenol Revenue Market Share by Geographic Region in 2022

Figure 32. Americas 2,4,6-Tris (Dimethylaminomethyl) Phenol Sales 2018-2023 (Kiloton)

Figure 33. Americas 2,4,6-Tris (Dimethylaminomethyl) Phenol Revenue 2018-2023 (\$ Millions)

Figure 34. APAC 2,4,6-Tris (Dimethylaminomethyl) Phenol Sales 2018-2023 (Kiloton)

Figure 35. APAC 2,4,6-Tris (Dimethylaminomethyl) Phenol Revenue 2018-2023 (\$ Millions)

Figure 36. Europe 2,4,6-Tris (Dimethylaminomethyl) Phenol Sales 2018-2023 (Kiloton)

Figure 37. Europe 2,4,6-Tris (Dimethylaminomethyl) Phenol Revenue 2018-2023 (\$ Millions)

Figure 38. Middle East & Africa 2,4,6-Tris (Dimethylaminomethyl) Phenol Sales 2018-2023 (Kiloton)

Figure 39. Middle East & Africa 2,4,6-Tris (Dimethylaminomethyl) Phenol Revenue 2018-2023 (\$ Millions)

Figure 40. Americas 2,4,6-Tris (Dimethylaminomethyl) Phenol Sales Market Share by Country in 2022

Figure 41. Americas 2,4,6-Tris (Dimethylaminomethyl) Phenol Revenue Market Share by Country in 2022

Figure 42. Americas 2,4,6-Tris (Dimethylaminomethyl) Phenol Sales Market Share by Type (2018-2023)

Figure 43. Americas 2,4,6-Tris (Dimethylaminomethyl) Phenol Sales Market Share by Application (2018-2023)

Figure 44. United States 2,4,6-Tris (Dimethylaminomethyl) Phenol Revenue Growth 2018-2023 (\$ Millions)

Figure 45. Canada 2,4,6-Tris (Dimethylaminomethyl) Phenol Revenue Growth 2018-2023 (\$ Millions)



Figure 46. Mexico 2,4,6-Tris (Dimethylaminomethyl) Phenol Revenue Growth 2018-2023 (\$ Millions)

Figure 47. Brazil 2,4,6-Tris (Dimethylaminomethyl) Phenol Revenue Growth 2018-2023 (\$ Millions)

Figure 48. APAC 2,4,6-Tris (Dimethylaminomethyl) Phenol Sales Market Share by Region in 2022

Figure 49. APAC 2,4,6-Tris (Dimethylaminomethyl) Phenol Revenue Market Share by Regions in 2022

Figure 50. APAC 2,4,6-Tris (Dimethylaminomethyl) Phenol Sales Market Share by Type (2018-2023)

Figure 51. APAC 2,4,6-Tris (Dimethylaminomethyl) Phenol Sales Market Share by Application (2018-2023)

Figure 52. China 2,4,6-Tris (Dimethylaminomethyl) Phenol Revenue Growth 2018-2023 (\$ Millions)

Figure 53. Japan 2,4,6-Tris (Dimethylaminomethyl) Phenol Revenue Growth 2018-2023 (\$ Millions)

Figure 54. South Korea 2,4,6-Tris (Dimethylaminomethyl) Phenol Revenue Growth 2018-2023 (\$ Millions)

Figure 55. Southeast Asia 2,4,6-Tris (Dimethylaminomethyl) Phenol Revenue Growth 2018-2023 (\$ Millions)

Figure 56. India 2,4,6-Tris (Dimethylaminomethyl) Phenol Revenue Growth 2018-2023 (\$ Millions)

Figure 57. Australia 2,4,6-Tris (Dimethylaminomethyl) Phenol Revenue Growth 2018-2023 (\$ Millions)

Figure 58. China Taiwan 2,4,6-Tris (Dimethylaminomethyl) Phenol Revenue Growth 2018-2023 (\$ Millions)

Figure 59. Europe 2,4,6-Tris (Dimethylaminomethyl) Phenol Sales Market Share by Country in 2022

Figure 60. Europe 2,4,6-Tris (Dimethylaminomethyl) Phenol Revenue Market Share by Country in 2022

Figure 61. Europe 2,4,6-Tris (Dimethylaminomethyl) Phenol Sales Market Share by Type (2018-2023)

Figure 62. Europe 2,4,6-Tris (Dimethylaminomethyl) Phenol Sales Market Share by Application (2018-2023)

Figure 63. Germany 2,4,6-Tris (Dimethylaminomethyl) Phenol Revenue Growth 2018-2023 (\$ Millions)

Figure 64. France 2,4,6-Tris (Dimethylaminomethyl) Phenol Revenue Growth 2018-2023 (\$ Millions)

Figure 65. UK 2,4,6-Tris (Dimethylaminomethyl) Phenol Revenue Growth 2018-2023 (\$



Millions)

Figure 66. Italy 2,4,6-Tris (Dimethylaminomethyl) Phenol Revenue Growth 2018-2023 (\$ Millions)

Figure 67. Russia 2,4,6-Tris (Dimethylaminomethyl) Phenol Revenue Growth 2018-2023 (\$ Millions)

Figure 68. Middle East & Africa 2,4,6-Tris (Dimethylaminomethyl) Phenol Sales Market Share by Country in 2022

Figure 69. Middle East & Africa 2,4,6-Tris (Dimethylaminomethyl) Phenol Revenue Market Share by Country in 2022

Figure 70. Middle East & Africa 2,4,6-Tris (Dimethylaminomethyl) Phenol Sales Market Share by Type (2018-2023)

Figure 71. Middle East & Africa 2,4,6-Tris (Dimethylaminomethyl) Phenol Sales Market Share by Application (2018-2023)

Figure 72. Egypt 2,4,6-Tris (Dimethylaminomethyl) Phenol Revenue Growth 2018-2023 (\$ Millions)

Figure 73. South Africa 2,4,6-Tris (Dimethylaminomethyl) Phenol Revenue Growth 2018-2023 (\$ Millions)

Figure 74. Israel 2,4,6-Tris (Dimethylaminomethyl) Phenol Revenue Growth 2018-2023 (\$ Millions)

Figure 75. Turkey 2,4,6-Tris (Dimethylaminomethyl) Phenol Revenue Growth 2018-2023 (\$ Millions)

Figure 76. GCC Country 2,4,6-Tris (Dimethylaminomethyl) Phenol Revenue Growth 2018-2023 (\$ Millions)

Figure 77. Manufacturing Cost Structure Analysis of 2,4,6-Tris (Dimethylaminomethyl) Phenol in 2022

Figure 78. Manufacturing Process Analysis of 2,4,6-Tris (Dimethylaminomethyl) Phenol

Figure 79. Industry Chain Structure of 2,4,6-Tris (Dimethylaminomethyl) Phenol

Figure 80. Channels of Distribution

Figure 81. Global 2,4,6-Tris (Dimethylaminomethyl) Phenol Sales Market Forecast by Region (2024-2029)

Figure 82. Global 2,4,6-Tris (Dimethylaminomethyl) Phenol Revenue Market Share Forecast by Region (2024-2029)

Figure 83. Global 2,4,6-Tris (Dimethylaminomethyl) Phenol Sales Market Share Forecast by Type (2024-2029)

Figure 84. Global 2,4,6-Tris (Dimethylaminomethyl) Phenol Revenue Market Share Forecast by Type (2024-2029)

Figure 85. Global 2,4,6-Tris (Dimethylaminomethyl) Phenol Sales Market Share Forecast by Application (2024-2029)

Figure 86. Global 2,4,6-Tris (Dimethylaminomethyl) Phenol Revenue Market Share



Forecast by Application (2024-2029)



I would like to order

Product name: Global 2,4,6-Tris (Dimethylaminomethyl) Phenol Market Growth 2023-2029

Product link: https://marketpublishers.com/r/GE729B9283E7EN.html

Price: US\$ 3,660.00 (Single User License / Electronic Delivery)

If you want to order Corporate License or Hard Copy, please, contact our Customer

Service:

info@marketpublishers.com

Payment

To pay by Credit Card (Visa, MasterCard, American Express, PayPal), please, click button on product page https://marketpublishers.com/r/GE729B9283E7EN.html

To pay by Wire Transfer, please, fill in your contact details in the form below:

First name:	
Last name:	
Email:	
Company:	
Address:	
City:	
Zip code:	
Country:	
Tel:	
Fax:	
Your message:	
	**All fields are required
	Custumer signature

Please, note that by ordering from marketpublishers.com you are agreeing to our Terms & Conditions at https://marketpublishers.com/docs/terms.html

To place an order via fax simply print this form, fill in the information below and fax the completed form to +44 20 7900 3970